

Impact of altitude on spring macroinvertebrates and water quality in South West region of Cameroon

Sylvie Belengfe Chinche, Christophe Piscart, Pascale Mbanga Medjo, Ernest Koji, Raoul Polycarpe Tuekam Kayo, Serge Hubert Zebaze Togouet

▶ To cite this version:

Sylvie Belengfe Chinche, Christophe Piscart, Pascale Mbanga Medjo, Ernest Koji, Raoul Polycarpe Tuekam Kayo, et al.. Impact of altitude on spring macroinvertebrates and water quality in South West region of Cameroon. International Journal of Limnology, 2023, 59, pp.10. 10.1051/limn/2023010. hal-04247014

HAL Id: hal-04247014

https://hal.science/hal-04247014

Submitted on 17 Oct 2023

HAL is a multi-disciplinary open access archive for the deposit and dissemination of scientific research documents, whether they are published or not. The documents may come from teaching and research institutions in France or abroad, or from public or private research centers.

L'archive ouverte pluridisciplinaire **HAL**, est destinée au dépôt et à la diffusion de documents scientifiques de niveau recherche, publiés ou non, émanant des établissements d'enseignement et de recherche français ou étrangers, des laboratoires publics ou privés.



Special Issue - Advances in freshwater ecology in Sub-Saharan Africa

Research article Open 3 Access

Impact of altitude on spring macroinvertebrates and water quality in South West region of Cameroon

Sylvie Belengfe Chinche¹, Christophe Piscart², Pascale Mbanga Medjo¹, Ernest Koji³, Raoul Polycarpe Tuekam Kayo⁴ and Serge Hubert Zebaze Togouet^{5,*}

- ¹ University of Buea, Department of Fisheries and Aquatic Resources Management, P. O. Box 63, Buea-Cameroon
- ² Univ Rennes, CNRS, ECOBIO UMR 6553, 35000, Rennes, France
- ³ University of Douala, Laboratory of Animal Biology and Physiology
- ⁴ University of Bamenda, Department of Zoology
- ⁵ University of Yaounde I, Laboratory of Hydrobiology and Environment, BP 812-237

Received: 30 September 2022; Accepted: 8 September 2023

Abstract – We evaluated the impact of altitude on the biodiversity and water quality of 13 springs located from 82 to 1,189 m a.s.l. on Mount Cameroon. The springs were of good chemical and ecological quality whatever the altitude. The analysis of the physicochemical variables showed low temperature levels (19.50±2.09 °C), high turbidity (13.0±7.17 FTU), and an acceptable mineralization level (324.95±260.0 μS/cm), with high amounts of phosphate nutrients (0.83±0.47 mg/L). We observed a strong seasonal effect, with a decrease in temperature and nutrient content during the dry season whereas pH and dissolved oxygen increased. A total of 10,265 organisms, distributed into 56 families, were collected. They mostly included insects (47.8%), closely followed by Arachnida (34.8%). Only two stygobite taxa were recorded, namely Darwinulidae and Stenasellidae. Total diversity slightly decreased with altitude, especially during the dry season. Despite lower temperature and more oxygen at higher altitudes, diversity, including EPT did not increase. Therefore, African fauna are less sensitive to rising temperature than the faunas of other areas of the world. This result may be explained either by the fact that African species are better adapted to warm, low-oxygen waters than species from other parts of the world, or by the absence of refuges in Mount Cameroon that are home to temperature-sensitive species. Consequently, the impact of climate change on aquatic macroinvertebrates in tropical Africa could be reduced.

Keywords: Biodiversity / Central Africa / elevation gradient / groundwater / temperature

1 Introduction

Climate change, along with the related increase in global temperature, has been reported to have diverse impacts on the physiology, fecundity, growth and biodiversity of animals (Parmesan and Yohe, 2003; Pörtner and Farrell, 2008; IPCC, 2014). Species replacement patterns can be observed in response to climate change (Parmesan and Yohe, 2003), reflecting a latitudinal and altitudinal thermal gradient (Somero, 2010). A powerful approach to predict how global warming will affect species distribution and abundance consists in studying their distribution along an altitudinal gradient (Van der Putten *et al.*, 2010).

The distribution of organisms along altitudinal gradients has been studied for many groups of animals in Europe

(Bottazzi et al. 2011: Von Fumetti et al., 2017: Claret and Marmonier, 2019). Although the general pattern is a decrease in taxon richness at higher altitudes, this decrease is not necessarily uniform or similar for all groups of organisms, especially for insects and crustaceans (Rahbek, 1995). However, in tropical freshwaters, especially in Africa, the consequences of temperature change along elevation gradient still remain unclear. Although no strong climate change temperature rise is predicted in tropical freshwaters, uncertainties in the models and spatial heterogeneity are still too high to exclude any risk for tropical regions (Scholze et al., 2006; Schuol et al., 2008). Concerning the impact of water temperature, studies in Ecuador and Brazil have shown that physicochemical variables such as temperature and oxygen influence macroinvertebrate diversity along an altitudinal gradient (Jacobsen, 2003; Henriques and Nessimian, 2010). The temperature gradient may alter community composition. It may also have a significant impact on animal physiology,

^{*}Corresponding author: zebasehu@yahoo.fr

which may change in order to respond to injuries resulting from temperature variation (Dehedin *et al.*, 2013; Cottin *et al.*, 2015). This relationship between water temperature and fauna is particularly true in tropical Africa where water temperature ranges are lower than in temperate areas. As a consequence, species living in a more stable environment in Africa might be less adapted to changing temperature than species living in a highly fluctuating environment (Cottin *et al.*, 2015). Therefore, it is crucial to improve our knowledge on the effects of elevation-related temperature gradients on those ecosystems.

We are aware that temperature is not the only factor influenced by elevation gradient. Several environmental constraints change with elevation, such as ultraviolet radiations, nutrient availability, riparian vegetation and the chemical composition of the water. It is noteworthy however that they are directly linked to physical elevation above the sea level (e.g., temperature, oxygen) and to local characteristics (e.g., geology, land use) (Körner, 2007). In addition, freshwater ecosystems are facing many challenges such as anthropogenic stressors stemming from the population increase, urbanization, livestock, watering, and commercial agriculture, especially in Africa where water monitoring is absent and waste water treatment is very rare (Lekan, 2001). These activities have led to an increase in pollutants in freshwaters, which affect the water quality and in turn influence the resilience of freshwater ecosystems (Chinche et al., 2019; Zébazé Togouetet al., 2011).

As resurgences of groundwater, springs are good models for studying the impact of altitudinal gradients because they are more stable throughout the year compared to running waters; they harbor both epigean and groundwater fauna exhibiting different sensitivity levels to thermal (Issartel et al., 2005) and chemical (Maazouzi et al., 2016; Marmonier et al., 2018) gradients. Moreover, in countries where less than 50% of the population have access to potable water, many people use groundwater for their daily needs without taking its quality into account (Nola et al., 1998). In a context of climate change and rising water usage (e.g., irrigation, drinking water), the quality of spring waters represents an important challenge for human populations. No study on the effect of altitude and physicochemical parameters on spring biodiversity has been carried out in Africa altogether, or more particularly in Cameroon.

In this context, the objectives of this study were to answer two questions: does altitudinal gradient have an impact on the spring water quality and the structure of macroinvertebrate assemblages at the interface between groundwater and surface water in Africa? Does this effect change during the wet and dry seasons? To answer these questions, we monitored thirteen springs along an altitudinal gradient on Mount Cameroon (Cameroon) ranging from 82 to 1,189 m a.s.l.

2 Materials and methods

2.1 Study area

Mount Cameroon is one of the highest mountains in Africa, peaking at 4,040 m. It is situated in Fako division (Fig. 1). The division harbors all the major terrestrial ecosystems including rain forest, mountain forest, savanna, semi-arid, arid and

freshwater ecosystems with their associated biodiversity (Ngwa et al., 2001). The vegetation shows that 80% of the forest land has been converted to oil palm, rubber and banana plantations by the Cameroon Development Corporation (CDC), and only a few patches of secondary forests are still remaining (Buh Wung, 2009).

The climate of this region is characterized by two main seasons, *i.e.*, the dry season and rainy/wet season. The dry season extends from mid-November to mid-March, with temperature ranging between 27 and 33 °C. The rainy season extends from mid-March to mid-November, with temperature ranging from 19 to 28 °C (Olivry, 1986).

Thirteen springs along an altitudinal gradient ranging from 82 to 1,189 m a.s.l. were sampled seasonally (six in Buea, four in Ekona, and three in Owe). Two sampling campaigns were led at each site at the beginning and at the end of each season in 2017. Samplings were made in November and February for the dry season, and in May and August for the rainy season.

2.2 Water sampling and measurements of physicochemical variables

Water was directly collected at each site in 1,000 mL polyethylene bottles, without producing bubbles. All samples were transported to the laboratory in a cooler containing ice for analysis. The water physicochemical parameters were measured according to the standard methods described by the American Public Health Association (APHA) (1998) and Rodier et al. (2009). Water temperature (°C), pH, dissolved oxygen (% sat), electrical conductivity (µS/cm) and total dissolved solids (mg/L) were measured in situ using a mercury thermometer, a HACH HQ 11d pH meter, a HACH HQ 30d Flexi oximeter and a HACH HQ 14d portable conductometer, respectively. Salinity (PSU) was measured using a HANNA HI 9829 portable multiparameter. Turbidity (FTU), water color (Pt-Co unit), nitrates (mg/L), nitrites (mg/L), ammonium (mg/ L), orthophosphate (mg/L), Ca and Mg Hardness (mg/L) were measured using a HACH DR/2010 spectrophotometer in the laboratory. Bicarbonate (mg/L) was fixed in the field and titrated in the laboratory together with alkalinity (mg/L).

2.3 Fauna sampling and identification

The organisms were collected by passive direct filtration using a sieve (150 μ m mesh size, 5 to 8 cm diameter) for one to two hours and the spring water was later filtered at the source. The substrate at the source was disturbed on the same surface (0.25 m²) with the hand for a period of 1 min after every 15 min to put organisms in suspension with the net facing upstream so as to increase the chances of capturing the organisms. The samples containing organisms were directly fixed in 96° ethanol and brought back to the laboratory for sorting, identification and counting. Sorting and counting were carried out using a Wild M5 binocular magnifying stereomicroscope and an Ivymen R system optical microscope. Taxonomic identification was done based on identification keys published by Tachet *et al.* (2010), Moisan (2010) and Pountougnigni *et al.* (2021).

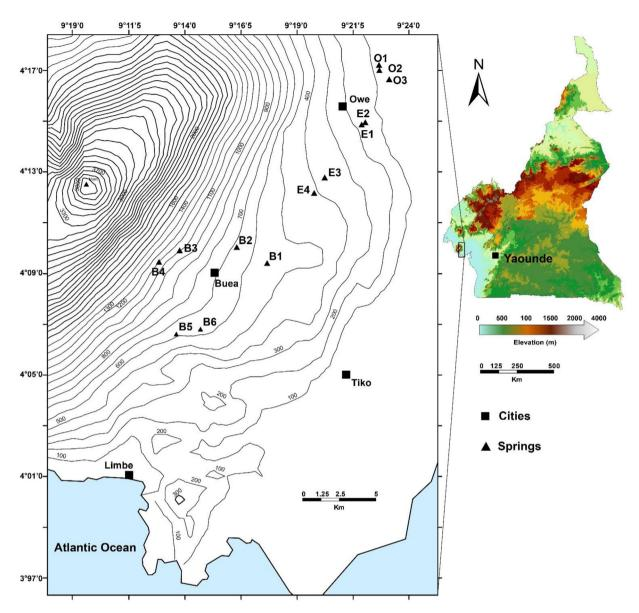


Fig 1. Localization of the sampling sites. Curves indicate 100 m contour lines of Mount Cameroon.

2.4 Data analysis

The correlations between physicochemical parameters were studied using a principal component analysis (PCA) on the basis of the environmental variables measured at each station throughout the study period. PERMANOVAs were used to test the responses of the physicochemical parameters (with Euclidian distance as a similarity measure) or of the faunal assemblages (with Bray-Curtis similarity index) to the factors 'site' and 'season' using Primer 6 software (PRIMER-E). Between-season differences were compared statistically for each environmental parameter using Wilcoxon's matched pairs test. The analysis was carried out using the program Statistica 7 (StatSoft).

Taxonomic richness, richness in Ephemeroptera, Plecoptera, Trichoptera and Coleopteran (EPTC) and Shannon & Weaver's diversity index were calculated using the faunal list of each site and for each sampling date in order to study the

effects of site and season. Correlations between each physicochemical variables and faunal taxonomic richness were determined by Spearman correlation tests. A two-way ANOVA was performed to test the variability of the indices across sites and seasons, and Tukey's HSD test was used for pairwise comparisons. The analysis was carried out using the program Statistica 7 (StatSoft).

A distance-based redundancy analysis (db-RDA) was used to detect linear relationships between physicochemical parameters and faunal assemblages (Legendre and Anderson, 1999). Prior to similarity matrix calculations, macroinvertebrate abundance matrix was ln (x+1) transformed to reduce the weight of superabundant taxa upon the analysis. The similarity matrix, calculated using Bray Curtis distances, was used as the input of a principal coordinates analysis (PCoA). The result was a set of principal coordinates representing similarity in a Euclidean space, which is appropriate for analysis using standard RDA. A significant impact of each physicochemical factor was

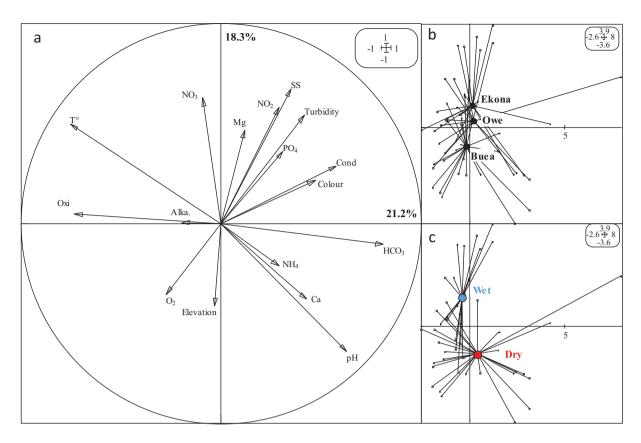


Fig 2. Results of the principal component analysis (PCA) of the environmental parameters of 13 springs. (a) Correlation circle showing correlations among the 17 environmental parameters (Oxi: oxidability, Alka: alkalinity). (b) Distribution of the barycentres of each site (black circles); solid lines link the springs at each season to the corresponding sites. (c) Distribution of the barycentres of each season.

detected by distance-based analysis on linear modelling applied with a backward procedure using the DistLM function in Primer 6 software (PRIMER-ETM).

3 Results

3.1 Variation of physicochemical parameters

The PERMANOVA showed a weak site effect (Fig. 2a, P=0.060) but a strong season effect (Fig. 2b, P=0.001), without any interaction between the two factors (P = 0.501). The first two components (PC1 and PC2) of the PCA depicted only 39.5% of the total variance of environmental parameters. PC1 was mainly explained by a high concentration of HCO₃ (18.3%), low temperature (15.7%) and oxidability (14.9%). PC2 was mainly supported by suspended solids (14.5%), pH (13.2%), nitrite (12.7%), and nitrate (10.9%) (Fig. 2a). The three sites were distributed along PC2, with the springs of Buea at the highest altitude (Fig. 2b). The season effect (Fig. 2c) was also depicted along PC2. Elevation was significantly and negatively correlated with temperature (P=0.0005) and electrical conductivity (P = 0.031) but was not correlated to any other physico-chemical parameters, even by considering each season independently (P-values > 0.106). However, eight physicochemical parameters varied significantly between the dry and wet seasons (Tab. 1). Temperature (P < 0.001), nitrite (P < 0.001), Mg hardness (P = 0.006), salinity (P = 0.019), and total hardness (P=0.046) decreased during the dry season, whereas pH (P<0.001), HCO₃ (P<0.001) and O₂ (P=0.002) increased.

3.2 Biodiversity in the studied springs

A total of 10,264 organisms (6,631 in the wet season and 3,634 in the dry season) were collected throughout the sampling period, distributed into 11 classes, and 56 families. Insects were in the highest numbers (4,904; 47.8%), followed by Arachnida (3,568; 34.8%) (Fig. 3). Only two families of groundwater invertebrates were found at Buea (Darwinulidae) and Owe (Stenasellidae).

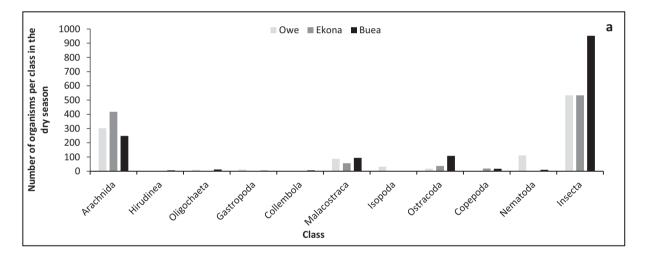
PERMANOVA did not highlight a strong site effect ($P\!=\!0.059$) or any season effect ($P\!=\!0.184$) on the invertebrate community composition. Taxonomic diversity (Fig. 4a) ranged from 1 at spring B2 to 19 at spring O2 and changed significantly between sites ($F_{2,46}\!=\!5.7$, $P\!=\!0.006$), but remained similar between seasons ($F_{1,46}\!=\!0.028$, $P\!=\!0.867$). However, the Shannon diversity index (Fig. 4b) significantly varied between sites ($F_{2,46}\!=\!3.49$, $P\!=\!0.039$) and increased during the wet season ($F_{1,46}\!=\!4.84$, $P\!=\!0.033$).

3.3 Relationships between macroinvertebrate communities and altitude

Taxonomic richness and Shannon diversity or EPTC richness decreased significantly (P=0.213, P=0.324 and

Table 1. Mean values (±SD) of environmental parameters during the dry and wet seasons in Owe, Ekona and Buea.

	Buea Ekona		cona	Owe		
Parameters	Dry	Wet	Dry	Wet	Dry	Wet
Altitude (m)	789 ± 240	789 ± 240	274 ± 138	274 ± 138	91 ± 7	91 ± 7
Temperature (°C)	20.2 ± 1.6	17.9 ± 3.1	22.5 ± 0.4	20.1 ± 1.8	22.9 ± 0.4	15.2 ± 0.1
Susp. solids (mg/L)	7.2 ± 2.4	10.6 ± 5.8	9.6 ± 4.8	12.8 ± 5.2	7.7 ± 5.5	11.8 ± 2.1
Turbidity (FTU)	9.7 ± 4.9	16.3 ± 8	15 ± 5.9	16.9 ± 6.3	14.7 ± 5.8	11.7 ± 3.3
Elec. cond. (μS/cm)	194 ± 77	456 ± 404	300 ± 20	300 ± 22	440 ± 399	179 ± 48
Salinity (PSU)	0.07 ± 0.026	0.1 ± 0.05	0.15 ± 0.01	0.15 ± 0.01	0.07 ± 0.04	0.08 ± 0.03
pH (CU)	7.5 ± 0.3	6.6 ± 0.2	7 ± 0.4	6.3 ± 0.1	7.5 ± 0.1	6.6 ± 0
Dissolved O ₂ (% sat)	74.5 ± 5.9	61.6 ± 1.8	70.6 ± 8.5	61.2 ± 3.3	70.6 ± 3.8	62.7 ± 1.9
Dissolved CO ₂ (mg/L)	3.7 ± 2.0	0.3 ± 0.1	10.5 ± 5.4	0.4 ± 0.1	9.3 ± 7.9	0.2 ± 0.1
Nitrate (mg/L)	0.29 ± 0.18	0.48 ± 0.44	0.4 ± 0.27	0.96 ± 0.89	0.4 ± 0.09	0.83 ± 0.38
Nitrite (mg/L)	0.005 ± 0.01	0.032 ± 0.02	0.007 ± 0.01	0.032 ± 0.03	0.015 ± 0.01	0.043 ± 0.04
Ammonium (mg/L)	0.01 ± 0.004	0.003 ± 0.004	0.14 ± 0.39	0.003 ± 0.005	0.37 ± 0.22	0.004 ± 0.006
Orthophosphates (mg/L)	0.57 ± 0.19	1.1 ± 0.54	1.3 ± 0.97	1.85 ± 0.38	0.41 ± 0.06	0.5 ± 0.14
Alkalinity (mg/L)	5.7 ± 2.1	5.2 ± 1.2	5 ± 1.4	7.5 ± 5.3	4.7 ± 2.1	6.3 ± 3.2
Total hardness (mg/L)	41 ± 11	72 ± 49	35 ± 18	163 ± 121	64 ± 8	79 ± 72



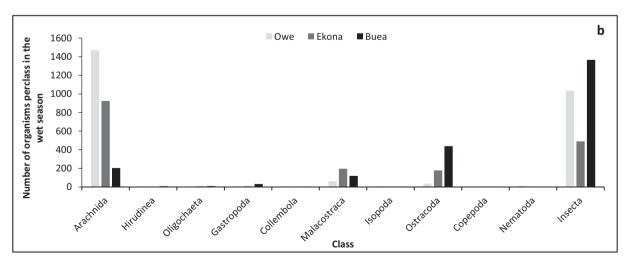


Fig 3. Distribution of the different classes of macroinvertebrates collected in springs in the dry season (a) and the wet season (b).

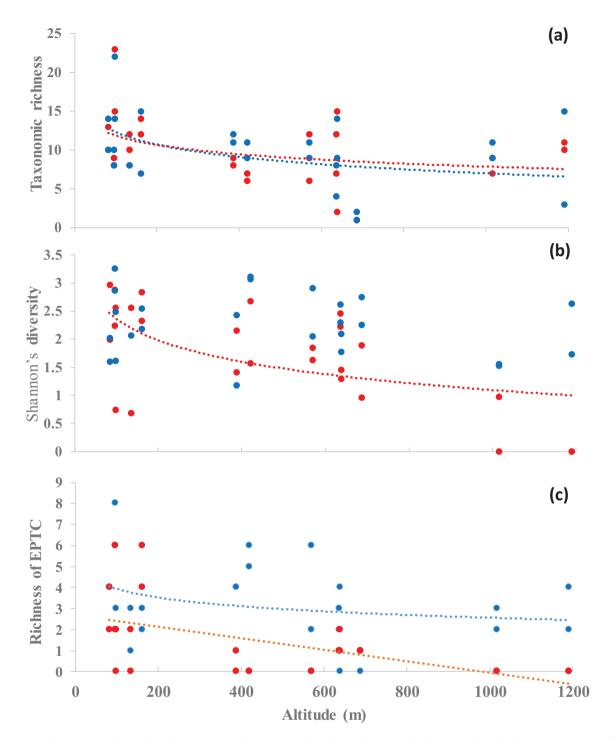


Fig. 4. Altitude-dependent variation of species richness during the wet (blue dots) and dry (red dots) seasons (a), of Shannon & Weaver's diversity index for seasons (b), and richness of EPTC (c) throughout the study period. Dotted lines indicated significant Pearson correlations (P < 0.05).

P=0.224, respectively) with increasing altitude (Figs. 4a, b, c). However, the decrease of the Shannon diversity index and EPTC richness were much sharper during the dry season (Figs. 4b and 4c, respectively).

Four families (Cyprididae, Psychodidae, Simulidae and Tipulidae) were positively correlated with altitude (Tab. 2), while five others were negatively correlated

(Baetidae, Coenagrionidae, Limnesiidae, Stenasellidae, and Tetragnathidae).

The first two axes of the dbRDA showed that the physicochemical parameters explained almost 31% of the fauna distribution (Fig. 5). Among these parameters, only altitude (P=0.001) and water temperature (P=0.05) were significantly correlated with the faunal assemblages.

Table 2. Significant Pearson's correlations (r) coefficient of determination (R^2) between altitude and abundance of macroinvertebrate families.

Family	r	R^2	P
Baetidae	-0.635	0.43	0.007
Coenogrionidae	-0.467	0.28	0.031
Cyprididae	0.556	0.34	0.018
Limnesiidae	-0.635	0.43	0.007
Psychodidae	0.581	0.34	0.018
Simulidae	0.616	0.38	0.012
Stenasellidae	-0.358	0.23	0.049
Tetragnathidae	-0.433	0.25	0.041
Tipulidae	0.571	0.33	0.020

4 Discussion

4.1 Physicochemical characteristics of the studied springs

The overall water quality of the springs was good in all sites and ranged within the standards of the World Health Organization (WHO, 2017) for almost all parameters and all over the year, even though a few values tended to increase during the rainy season. However, some parameters exceeded suitable limits. Turbidity values (13.8 \pm 10 FTU) were higher than the recommended 5 FTU. These high values could be due to (1) the open nature of most of the springs, (2) the presence of trees, herbs and shrubs whose leaves can fall in the springs, and (3) the high temperature that promoted the development of phytoplankton. Turbidity also tended to increase by 30% during the rainy season, highlighting significant runoff caused by rainfall (Ioryue et al., 2018). The average concentration of orthophosphates was high in all springs, especially at Ekona $(1.58 \pm 1.6 \,\mathrm{mg.\,L^{-1}})$. These very high values were also associated to strong seasonal variability; a peak usually occurred in May, the first sampling time-point in the rainy season, characterized by strong modifications of the spring environment resulting from the dry-to-wet season transition. In this part of Africa, groundwaters generally contain high amounts of phosphorus, partly due to geology (Nana Nkemegni et al., 2015). However, the strong seasonal variability was also probably partly related to human activities and runoff following heavy rains. The sampling points were close to farmlands where cocoa, plantain and other crops were grown. Zébazé Togouet et al. (2011) demonstrated that the high percentages of orthophosphates mostly came from agricultural fertilizers and fecal pollution. They could also result from the daily activities carried out in most of these springs, e.g., bathing or washing of clothes, as all these activities require detergents (Behailu et al., 2018).

4.2 Spring biodiversity

Springs can be considered as ecotones, which are characterized by a mixture of groundwater and surface water species (Cantonati *et al.*, 2020). Natural springs host a variety of species, including taxa that dwell exclusively in the spring mouth – known as crenobionts (Cantonati *et al.*, 2012) –,

generalist species that colonise the spring from the surface water (Bottazzi et al., 2011), and others that colonise it from the underlying aquifer (Stoch et al., 2016). The total numbers of taxa sampled in the springs of Mount Cameroon (2 to 30) were relatively low, and the highest mean taxonomic richness (19 ± 5.7) was recorded in spring O2 near Owe. This relatively low diversity stood within a similar range as mountainous springs in Europe (Pešić et al., 2016; Claret and Marmonier, 2019; Pascual et al., 2020), but remained lower than diversity in springs of the volcanic Taranaki mountains in New-Zealand (around 37 taxa in Barquín and Death, 2006). Our study confirms that diversity in springs is high in Africa, especially as our level of identification (mainly at the family level) was higher than in the previously cited studies. The invertebrate community was largely dominated by epigean species, and only two families of stygobite invertebrates were found. The highest number of epigean organisms recorded in the springs could be due to their open nature and to the presence of a water bed during both the rainy and dry seasons which favored the establishment of epigean benthic macroinvertebrates. A previous study on macroinvertebrate from wells in Cameroon (Nana Nkemigni et al., 2015) already highlighted that open wells are colonized by a more diverse fauna, mainly epigean. Taxonomic groups may vary in their sensitivity to certain physicochemical variables and groundwater inputs (Martin and Brunke, 2012; Cantonati et al., 2020). Differing sensitivity levels might explain the dominance of insects in freshwater, slightly acidic volcanic springs (Glazier, 1991). Very high proportions of aquatic insects in acidic tropical streams are widely observed in this part of Africa (Zébazé et al., 2009; Fugère et al., 2018; Ngoay-Kossy et al., 2018) compared with temperate European (Martin and Brunke, 2012; Claret and Marmonier, 2019) and North-American (Glazier, 1991) springs with higher ionic concentration (mainly Ca and Mg) where the proportions of crustaceans and molluses can be much higher (Gibert and Culver, 2009). In our study, only a few groundwater crustaceans belonging to the families Darwinulidae (Ostracoda) and Stenasellidae (Isopoda) were collected. Darwinulidae were sampled at one site near Buea, whereas Stenasellidae were found in springs near Owe. Previous studies in this part of Cameroon already highlighted very low proportion of groundwater invertebrates, even in wells (Nana Nkemegni et al., 2015; Chinche et al., 2019). The very low ionic concentrations in groundwater may explain on

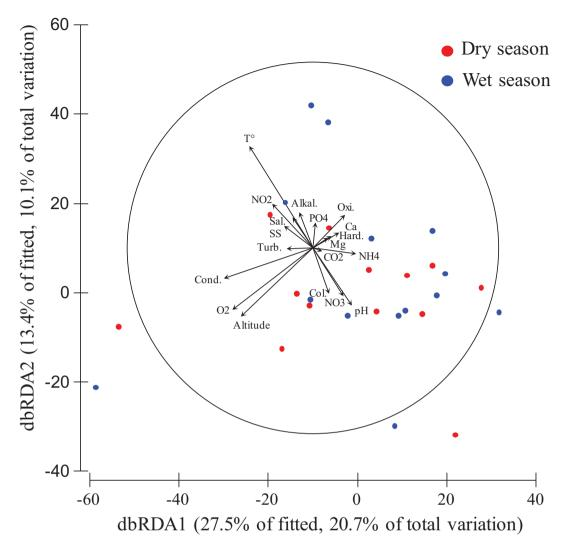


Fig 5. Distance-based redundancy analysis (dbRDA) plot of Distance-based linear modeling (DistLM) results in 2-dimensional space for environmental variables and macroinvertebrate community in dry and wet seasons. The length and direction of the vectors represent the strength and direction of the relationship (Alkal., alkalinity; Col., water color; Cond., electrical conductivity; Hard., hardness; Oxy., oxydability; Turb., turbidity).

one side the lack of groundwater crustacean representing almost a half of groundwater species worldwide (Gibert and Culver, 2009) and, on another side, the fractured nature of aquifers of Mount Cameroon could explain the strong spatial heterogeneity between springs even very close from each other (Pountougnigni et al., 2021). The absence of groundwater invertebrates in springs is common and can be explained by their high sensitivity to predation by epigean predators in surface waters (Manenti and Pezzoli, 2019) or by their sensitivity to ultra-violet light (Manenti and Barzaghi, 2021). Another possibility is an unsuited sampling effort to catch groundwater fauna. The abundance of groundwater invertebrates greatly fluctuates over time (Lou and Bloomfield, 2012), even at a daily scale (Alqaragholi et al., 2021) and oven locally (Pountougnigni et al., 2021). Our sampling methodology with only four samplings a year was likely not sufficient for groundwater fauna.

The overall taxonomic richness of the springs remained stable across the seasons, and faunal assemblages were not affected by the season. This result may be explained by the combination of two factors: (1) our study sites were located in a tropical region with lower seasonal variation than in temperate regions, and (2) most springs had greater physical and chemical stability than higher-order streams (Glazier, 1991). Nana Nkemegni *et al.* (2015) found low but significant seasonal variation in wells closed to our study area with a decrease in diversity during the wet season. However, faunal assemblages in wells strongly differ from assemblages in springs, where diversity is much higher and the proportion of crustaceans — the most affected taxon in Nana Nkemegni's study — is much lower.

4.3 Relationship between altitude, physicochemical parameters and biodiversity

The altitudinal gradient of the springs along Mount Cameroon went along with relatively few significant changes in physicochemical parameters; changes were season-dependent. Only salinity was negatively correlated with altitude throughout the year, and other varying factors (temperature, pH and oxidability) were only correlated with altitude during the rainy season. The decrease in salinity may be explained by the fact that saline water influences (e.g., sea sprays, saline water intrusion in coastal aquifers) are greater at low altitudes and close to the sea. Gonfiantini et al. (2001) observed humid air masses coming from the ocean that climbed up along the slopes of Mount Cameroon and produced rainfall that decreased with increasing altitude and distance from the sea. Moreover, the contribution of groundwater to the springs decreases with altitude, while the proportion of rainwater – which is less salted - increases (Abass et al., 2017). A decrease of the water ionic content along an altitudinal gradient has already been observed (e.g., Von Fumetti et al., 2017; Claret and Marmonier, 2019). Even if other factors such as ionic composition (Ca and Mg hardness) did not highlight a similar dilution pattern, their low concentrations in this volcanic area and the strong correlation between site variability may explain the lack of statistical differences. The temperature decrease in relation to altitude is largely documented under temperate climate in European (Claret and Marmonier, 2019) and North American springs (Schenk et al., 2018). Similar patterns are also observed in rainwater in tropical regions on Mount Cameroon and also in South America (Gonfiantini et al., 2001). However, this expected pattern was only partially validated in our study site because the decrease in temperature with altitude was only observed during the rainy season. The higher variation in temperature during the rainy season is congruent with the previous hypothesis of an increased proportion of rainwater in spring water. The rainwater temperature is more sensitive than groundwater inputs to air temperature decrease with altitude because groundwater inputs are more thermally stable over time (Kaandorp et al., 2019). Contrary to salinity and temperature, the pH of spring water was positively correlated with altitude. We do not have a clear explanation for such a gradient, which could be explained by many geological, physical or biological factors. However, the range of variation was tiny (less than $+0.3 \,\mathrm{pH}$ unit for $1,000 \,\mathrm{m}$ of altitude) compared with a seasonal variation of ± 0.85 .

Contrary to physicochemical parameters, faunal assemblages reacted strongly to the altitudinal gradient. Diversity is supposed to decrease along elevation gradients because of climatic constraints (temperature, duration of sub-zero temperatures) (Claret and Marmonier, 2019; Pascual et al., 2020). This impact generally results from the exclusion of species on the basis of their biological and ecophysiological characteristics (Milner et al., 2001). We observed a similar trend in the springs located on the slopes of Mount Cameroon, with a 50% decrease of taxonomic richness along the 1,200 m altitudinal gradient. Insects generally dominated at high altitudes while water mites dominated at low altitudes. The dominance of water mites at low altitudes can be explained by several factors, other than their thermal preferences (Di-Sabatino et al., 2000). Spring substrates also strongly affect species composition (von Fumetti et al., 2017). The springs of Mount Cameroon have relatively similar substrate compositions and are largely dominated by organic substrates, favourable to water mites (von Fumetti *et al.*, 2017). For the other groups, the abundances of most insect and crustacean groups decreased along the altitudinal gradient (e.g., EPTC, Gastropoda or Isopoda) or remained similar. Finally, only 4 families increased with altitude, *i.e.*, three Dipteran families (Psychodidae, Simulidae and Tipulidae) and one Ostracod family (Cyprididae). These families are characterized by high dispersal capacities and their tolerance to dryness, which is most frequent in altitudinal springs (Amundrud and Srivastava, 2015). Altitude also had a negative effect on groundwater taxa, which were found only at altitudes lower than 600 m a.s.l.

5 Conclusion

The springs of Mount Cameroon are of good chemical and ecological quality, whatever the altitude. This result is important because water from these springs is used by local people for different purposes, especially as drinking water, and the water is used without prior treatment. Biodiversity decreased with altitude, as observed in temperate climates around the world. Despite lower temperature and more oxygen at higher altitudes, biodiversity did not increase. Therefore, the African fauna reacts similarly to the faunas of other areas in the world. However, the lack of knowledge on African invertebrates precluded identification at a lower taxonomic level than the family level of typical crenal species in higher-altitude springs. Surprisingly enough, EPT richness did not increase at high altitudes compared to other insects, perhaps because of continuous dry weather conditions that promote short-life species like Dipterans or species able to withstand dryness like Cyprididae. African species appear to be well adapted to warm and poorly oxygenated water compared to species in other parts of the world.

References

Abass G, Adomako D, Anornu G, Ganyaglo S, Stigter T, Fianko J, Rai S, Ako A. 2017. δ18O and δ2H characteristics of rainwater, groundwater and springs in a mountainous region of Ghana: implication with respect to groundwater recharge and circulation. *Sust Wat Res Manage* 3: 413–429.

Alqaragholi S, Kanoua W, Göbel P. 2021. Comparative investigation of aquatic invertebrates in springs in münsterland area (Western Germany). *Water* 13: 359.

Amundrud S, Srivastava D. 2015. Drought sensitivity predicts habitat size sensitivity in an aquatic ecosystem. *Ecology* 96: 1957–1965.

APHA (American Public Health Agency). 1998. Standard methods for examination of water and waste water. In: APHA-AWWA-WPCF (éds.), Pennsylvania, Washington DC., p. 1150.

Barquín J, Death R. 2006. Spatial patterns of macroinvertebrate diversity in New Zealand springbrooks and rhithral streams. *J North Am Benthol Soc* 25: 768–786.

Behailu T, Badessa T, Tewodros B. 2018. Analysis of physical and chemical parameters in ground water consumed within Konso area, Southwestern Ethiopia. *Afr J Environ Sci Technol* 12: 106–114.

Bottazzi E, Bruno M, Pieri V, Di Sabatino A, Silveri L, Carolli M, Rossetti G. 2011. Spatial and seasonal distribution of invertebrates in Northern Apennine rheocrene springs. *J Limnol* 70: 77–92.

- Buh Wung G. 2009. Geographic information systems-based demarcation of risk zones: the case of Limbe sub-Division-Cameroon. *Jamba: J Disaster Risk Stud* 2: 1–19.
- Cantonati M, Füreder L, Gerecke R, Jütner I, Cox E. 2012. Crenic habitats, hotspots for freshwater biodiversity conservation: toward an understanding of their ecology. *Freshw Sci* 31: 463–480.
- Cantonati M, Poikane S, Pringle C, Stevens L, Turak E, Heino J, Richardson J, Bolpagni R, Borrini A, Cid N, Čtvrtlíková M, Galassi D, Hájek M, Hawes I, Levkov Z, Naselli-Flores L, Saber A, Cicco M, Fiasca B, Hamilton P, Kubečka J, Segadelli S, Znachor P. 2020. Characteristics, main impacts, and stewardship of natural and artificial freshwater environments: consequences for biodiversity conservation. Water 12 (1): 260.
- Chinche SB, Zébazé Togouet SH, Moanono PGT, Pountougnigni OF, Tuekam Kayo RP, Fomena A. 2019. Impact of physicochemical parameters on biodiversity and groundwater quality in Tiko, Cameroon. *Int J Fish Aquat Stud* 7: 39–46.
- Claret C, Marmonier P. 2019. Relative effects of elevational and habitat constraints on alpine spring biodiversity. *Internat J Limnol* 55: 20.
- Cottin D, Foucreau N, Hervant F, Piscart C. 2015. Differential regulation of hsp70 genes in the freshwater key species *Gammarus pulex* (Crustacea, Amphipoda) exposed to thermal stress: effects of latitude and ontogeny. *J Comp Physiol* 185 (3): 303–313.
- Dehedin A, Maazouzi S, Puijalon S, Marmonier P, Piscart C. 2013. Combined effects of the water level reduction and the increase in ammonia concentrations on organic matter processing by key freshwater shredders in alluvial wetlands. *Glob Chang Biol* 19 (3): 763–774.
- Di Sabatino A, Gerecke R, Martin P. 2000. The biology and ecology of lotic water mites (Hydrachnidia). Freshw Biol 44(1): 47–62.
- Fattorini S, Lombardo P, Fiasca B, Di Cioccio A, Di Lorenzo T, Galassi D. 2017. Earthquake-related changes in species spatial niche overlaps in spring communities. *Sci Rep* 7: 443.
- Fugère V, Jacobsen D, Finestone E, Chapman L. 2018. Ecosystem structure and function of afrotropical streams with contrasting land use. Freshw Biol 63: 1498–1513.
- Gibert J, Culver DC. 2009. Assessing and conserving groundwater biodiversity: an introduction. *Freshw Biol* 54: 639–648.
- Glazier D. 1991. The fauna of North American temperate cold springs: patterns and hypotheses. Freshwat Biol 26 (3): 527–542.
- Gonfiantini R, Roche M, Olivry J, Fontes J, Zuppi G. 2001. The altitude effect on isotopic composition of tropical rains. *Chem Geol* 181 (1-4): 147–167.
- Henriques-Oliveira A,Nessimian J. 2010. Aquatic macroinvertebrate diversity and composition in streams along an altitudinal gradient in Southeastern Brazil. *Biota Neotrop* 10 (10): 115–128.
- Ioryue I, Wuana R, Augustine A. 2018. Seasonal variation in water quality parameters of river Mkomon Kwande local government area, Nigeria. *IJRRPCS* 5 (1): 42–62.
- IPCC, 2014. Climate change 2014: Synthesis Report. Contribution of Working Groups I, II and III to the Fifth Assessment Report of the Intergovernmental Panel on Climate Change [Core Writing Team, RK Pachauri, Meyer LA (eds.)]. IPCC, Geneva, Switzerland p. 151.
- Issartel J, Hervant F, Voituron Y, Renault D, Vernon P. 2005. Behavioural, ventilatory and respiratory responses of epigean and hypogean crustaceans to different temperatures. Comp Biochem Physiol A Mol Integr Physiol 141: 1–7.
- Jacobsen D. 2003. Altitudinal changes in diversity of macroinvertebrates from small streams in Ecuadorian Andes. Archeol Hydrobiol 158: 145–167.

- Kaandorp V, Doornenbal P, Kooi H, Broers H, De Louw P. 2019. Temperature buffering by groundwater in ecologically valuable lowland streams under current and future climate conditions. *J Hydrol X* 3: 100031.
- Körner C. 2007. The use of 'altitude' in ecological research. *Tree* 22 (11): 569–574.
- Lou M, Bloomfield J. 2012. Stygobitic invertebrates in groundwater a review from a hydrogeological perspective. *Freshw Biol* 5: 51–71.
- Legendre P, Anderson M. 1999. Distance-based redundancy analysis: testing multispecies responses in multifactorial ecological experiments. *Ecol Monogr* 69 (1): 1–24.
- Lekan O. 2001. Water problems in Africa how can the sciences help? *Hydrol Sci J* 46: 947–962.
- Maazouzi C, Coureau C, Piscart C, Saplairoles M, Baran N, Marmonier P. 2016. Individual and joint toxicity of the herbicide Smetolachlor and a metabolite, deethylatrazine on aquatic crustaceans: Difference between ecological groups. *Chemosphere* 165: 118–125.
- Manenti R, Barzaghi B. 2021. Diel activity of *Niphargus* amphipods in spring habitats. *Crustaceana* 94: 705–721.
- Manenti R, Pezzoli E. 2019. Think of what lies below, not only of what is visible above, or: a comprehensive zoological study of invertebrate communities of spring habitats. *Eur Zool* 86 (1): 272–279.
- Marmonier P, Maazouzi C, Baran N, Blanchet S, Ritter A, Saplairoles M, Dole-Olivier MJ, Galassi D, Eme D, Doledec S, Piscart C. 2018. Ecology-based evaluation of groundwater ecosystems under intensive agriculture: A combination of community analysis and sentinel exposure. *Sci Tot Environ* 613–614: 1353–1366.
- Martin P, Brunke M. 2012. Faunal typology of lowland springs in Northern Germany. *Freshw Sci* 31 (2): 542–562.
- Milner A, Brittain J, Castella E, Petts G. 2001. Trends of macroinvertebrate community structure in glacier-fed rivers in relation to environmental conditions: a synthesis. *Freshw Biol* 46 (12):1847.
- Moisan J. 2010. Guide d'identification des principaux Macroinvertébrés benthiques d'eau douce du Québec, surveillance volontaire des cours peu profonds, Direction du suivi de l'état de l'environnement, *Ministère du Développement Durable, de l'Environnement et des parcs*, p. 82.
- Nana Nkemegni G, Zébazé Togouet SH, Fomena A, Pountougnigni F, Piscart C. 2015. Aquatic invertebrate fauna of wells in a tropical mountain climate, Western Cameroon. Afr J Aquat Sci 40 (4): 393–401.
- Ngoay-Kossy J, Zébazé Togouet SH, Wango P, Bolevane Ouantinam F, Tchakonté S, Piscart C. 2018. Bioindicateurs des milieux aquatiques lotiques en république centrafricaine: macro-invertébrés benthiques et pression anthropique du cours d'eau NGuitto. *Rev Ecol Terre Vie* 73 (4): 603–616.
- Ngwa C, Ayonghe S, Ubangoh R. 2001. An evaluation of risk zones around Mt Cameroon based on studies of macrosiesmicity and volcanic eruptions linked to 1st March April 1999 eruption. *J Cameroon Geosci Soc* 1: 94–95.
- Nola M, Njiné T, Boutin C. 1998. Variabilité de la qualité des eaux souterraines dans quelques stations de Yaoundé (Cameroun). *Mem Biospel* 25: 183–191.
- Olivry J-C. 1986. Fleuves et rivières du Cameroun. Paris: ORSTOM, 745 p.
- Parmesan C, Yohe G. 2003. A globally coherent fingerprint of climate change impacts across natural systems. *Nature* 421: 37–42.
- Pascual R, Gomà J, Pedrocchi C, Cadiach O, García G, Solé J. 2020.
 First data on the biological richness of Mediterranean springs. *Limnetica* 39 (1): 121–139.

- Pešić V, Dmitrović D, Savić A, von Fumetti S. 2016. Studies on eucrenal-hypocrenal zonation of springs along the river main-stream: a case study of a karst canyon in Bosnia and Herzegovina. *Biologia* 71 (7): 809–817.
- Pountougnigni OF, Piscart C, Sob Nangou PB, Zébazé Togouet SH. 2021. Distribution of Stenasellidae in Africa and description of a new species of *Metastenasellus* from Cameroonian groundwaters. Subterr Biol 40: 175–194.
- Pörtner H, Farrell A. 2008. Ecology. Physiology and climate change. *Science* 322 (5902): 690–692.
- Rahbek C. 1995. The elevation gradient of species richness: a uniform pattern? *Ecography* 18 (2): 200–205.
- Rodier J, Legube B, Merletet N, Brunet R, Mialocq J, Leroy P, Houssin M. 2009. L'analyse de l'eau (Eds). Dunod, Paris, 9e édition. 1579 p.
- Schenk ER, Jenness JS, Stevens LE. 2018. Springs distribution, flow, and associated species in the Verde River Basin, Arizona. Springs Stewardship Institute Technical Report to one for the Verde. Museum of Northern Arizona, *Flagstaff*, AZ. 47 p.
- Scholze M, Knorr W, Arnell N, Prentice I. 2006. A climate-change risk analysis for world ecosystems. *PNAS* 103 (35): 13116–13120.
- Schuol J, Abbaspour K, Srinivasan R, Yang H. 2008. Estimation of freshwater availability in the West African sub-continent using the SWAT hydrologic model. *J Hydrol* 352 (1-2): 30–49.

- Somero G. 2010. The physiology of climate change: how potentials for acclimatization and genetic adaptation will determine 'winners' and 'losers'. *J Exp Biol* 213: 912–920.
- Stoch F, Barbara F, Di Lorenzo T, Porfirio S, Petitta M, Galassi D. 2016. Exploring copepod distribution patterns at three nested spatial scales in a spring system: Habitat partitioning and potential for hydrological bioindication. *J Limnol* 75 (1): 1–13.
- Tachet H, Richoux P, Bournaud M, Usseglio-Polatera P. 2010.
 Invertébrés d'eau douce : Systématique, *Biologie et Ecologie*.
 CNRS édition, Paris, France. 588 p.
- Van der Putten WH, Macel M, Visser ME. 2010. Predicting species distribution and abundance responses to climate change: why it is essential to include biotic interactions across trophic levels. Philosophical transactions of the Royal Society of London. *Biol Sci* 365 (1549): 2025–2034.
- Von Fumetti S, Bieri Wigger F, Nagel P. 2017. Temperature variability and its influence on macroinvertebrate assemblages of alpine springs. *Ecohydrology* 10 (7):e1878.
- WHO (World Health Organization). 2017. Guideline for drinking water quality 5th edn. Geneva: World Health Organization, 631 p.
- Zébazé Togouet SH, Tuekam Kayo RP, Boutin C, Nola M, Foto Menbohan S. 2011. Impact de la pression anthropique sur l'eau et la faune aquatique des puits et sources de la région de Yaoundé (Cameroun, Afrique Centrale). Bull Soc Hist Nat Toulouse 147: 27–41.

Cite this article as: Chinche SB, Piscart C, Mbanga Medjo P, Koji E, Tuekam Kayo RP, Zébasé Togouet SH. 2023. Impact of altitude on spring macroinvertebrates and water quality in South West region of Cameroon. *Int. J. Lim.* 59, 10.