

Inter-site variability in the Cape fur seal's behavioural response to boat noise exposure

Mathilde Martin, Tess Gridley, Simon Elwen, Isabelle Charrier

▶ To cite this version:

Mathilde Martin, Tess Gridley, Simon Elwen, Isabelle Charrier. Inter-site variability in the Cape fur seal's behavioural response to boat noise exposure. Marine Pollution Bulletin, In press, 196, pp.115589. 10.1016/j.marpolbul.2023.115589. hal-04235748

HAL Id: hal-04235748

https://hal.science/hal-04235748

Submitted on 11 Oct 2023

HAL is a multi-disciplinary open access archive for the deposit and dissemination of scientific research documents, whether they are published or not. The documents may come from teaching and research institutions in France or abroad, or from public or private research centers. L'archive ouverte pluridisciplinaire **HAL**, est destinée au dépôt et à la diffusion de documents scientifiques de niveau recherche, publiés ou non, émanant des établissements d'enseignement et de recherche français ou étrangers, des laboratoires publics ou privés.



Inter-site variability in the Cape fur seal's behavioural response to boat noise exposure

Mathilde Martin^{1,2}*, Tess Gridley^{2,3}, Simon Elwen^{2,3}, Isabelle Charrier¹

¹ Université Paris-Saclay, Institut des Neurosciences Paris-Saclay, Université Paris-Saclay, CNRS, 91400 Saclay, France

²Sea Search Research and Conservation NPC, Muizenberg, Cape Town, South Africa.

³Department of Botany and Zoology, Faculty of Science, Stellenbosch University, Stellenbosch, South Africa.

*Corresponding author:

Mathilde Martin,

Institut des NeuroSciences Paris-Saclay (NeuroPSI), 151 rue de la Rotonde, 91400 Saclay, FR e-mail: mathilde.martin@universite-paris-saclay.fr

1 Abstract

The impact of man-made noise on wildlife is recognised as a major global concern affecting many taxa in both terrestrial and aquatic ecosystems, with the degree of impact varying among individuals or species. Understanding the factors inducing intra-species differences in response to noise is essential for the development of adapted and effective mitigation measures. This study compares the behavioural response of Cape fur seals to boat noise exposures at two study sites showing differences in their level of exposure to anthropogenic activities, and individual composition. Increased vigilance was found for Lambert's Bay seals exposed to high noise level (70-80 dB) compared to those tested at Cape Town harbour. Comparisons with a similar study performed in Namibia were made. Intrinsic factors such as individuals' age-class, sex or arousal state as well as extrinsic factors such as the ambient noise and the nature/extent of human-seal interactions were suggested to induce such variation.

14 Keywords

Noise pollution - Cape fur seal - Playback experiment - Intra-species variation - Animal Behaviour

18 Highlights

- Cape fur seals' reaction to boat noise exposure was compared across study sites
- Multiple intrinsic and extrinsic factors could drive their behavioural response
- Individuals' age, sex and arousal state may induce behavioural inter-site variation
- Ambient noise and human-seal interactions are suggested to be influential factors

1. Introduction

Due to the continuous expansion of human activities on earth, anthropogenic noise exposure is a widespread phenomenon, involving both terrestrial and aquatic ecosystems (Buxton et al., 2017; Shannon et al., 2015). It is therefore an issue that has received great attention in the last decade. (Duarte et al., 2021; Shannon et al., 2015). Based on an extensive body of research applying both experimental and observational approaches, it is now well documented that anthropogenic noise exposure may have various negative impacts on animals ranging from behavioural modifications (e.g. alteration of anti-predator, foraging or communication-related behaviours), physical or physiological impacts (e.g. hearing ability, body condition, stress level, physical trauma), to reproductive or developmental issues (e.g. fecundity changes, egg/larval development), and even death (for reviews see Barber et al., 2010; Duarte et al., 2021; Erbe et al., 2016; Shannon et al., 2015). The effects of these impacts, alone or in combination, have critical consequences for the survival and reproduction of individuals, jeopardising the sustainability of populations and species (Barber et al., 2010).

Many factors are known to cause intra-species variations in animals' response to anthropogenic disturbance (Harding et al., 2019; Radford et al., 2015), making the interpretation of studies (and their direct application within conservation strategies) subject to limitations. First, variation in behavioural responses can be caused by extrinsic factors such as the time of day (Neo et al., 2018) or the characteristics of the habitat, i.e. urban vs. rural (Davies et al., 2017; Gentry et al., 2017) or protected vs. unprotected (Mensinger et al., 2018). Secondly, intrinsic factors such as anatomical or physiological characteristics can have a significant effect on how noise exposure impacts individuals themselves. Such variations can be the result of differences in sex (Bruintjes and Radford, 2013; Mancera et al., 2017), age-class (Casper et al., 2013; Houser et al., 2013; McClure et al., 2017), body condition (Potvin and MacDougall-Shackleton, 2015; Purser et al., 2016), hearing abilities (Radford et al., 2015) or personality (Naguib et al., 2013). As many of these intrinsic and extrinsic factors are dynamic over time, the responses of specific individuals to the same noise disturbance may also change over time: individuals may become sensitised or habituated to these stimuli (Bejder et al., 2009). When under repeated exposure, the basal or naïve response level of an individual may be progressively lowered, leading to greater tolerance of the disturbance, a process defined as 'habituation' (Bejder et al., 2009; Harding et al., 2019). On the contrary, a repeated exposure can also lead to an increase in the individual's responsiveness over time; this is defined as 'sensitisation'

(Bejder et al., 2009). For these reasons, extrapolating results obtained on a limited size group or cohort of animals could therefore lead to under- or over-estimating the effect of man-made noise exposure (or even in a broader sense, to an anthropogenic disturbance) on a particular species (Bejder et al., 2009). Despite a large number of studies assessing the impact of noise on a given species, inter-individual variation to noise impact is an aspect that is often overlooked (Harding et al., 2019). Yet, understanding how biological or environmental drivers can play a role in animals' response to anthropogenic noise should be considered in the development of mitigation strategies. This may allow policies to be adapted to populations with different life histories and living in different conditions.

Pinnipeds (seals, fur seals, sea lions and walruses) are semi-aquatic marine mammals exposed to anthropogenic noise both under water and on land due to their amphibious lifestyle. For colonial breeding pinniped species such as fur seals, the existence of different cohorts of animals (breeding animals in colony vs non-breeding animals in haul-out sites) is likely to result in different noise exposure conditions and responses between groups. In addition, as the geographical range of these species is generally wide, colonies and haul-out sites are established in very different environments with varying natural characteristics and for which the proximity and the level of exposure to human activities may differ as well. For fur seals, the time spent onshore during the breeding season is challenging as all behaviours related to reproduction and young rearing are energetically demanding. Anthropogenic disturbance during this time will therefore likely impact their fitness and breeding success.

Little is known about the effect of anthropogenic airborne noise on the behaviour and/or physiology of colonial pinnipeds on land. A few studies have assessed the effect of extreme events (such as missile or rocket launches and military explosions, Demarchi et al., 2012; Holst et al., 2011, 2005; Stewart, 1993, 1981), but to date, only two studies have investigated the effect of chronic noise exposure on land-based pinnipeds: car and/or boat motor noise on Australian (*Arctocephalus pusillus doriferus*) and Cape fur seals (*Arctocephalus pusillus pusillus*) (Martin et al., 2022; Tripovich et al., 2012). Both studies were conducted at a single study site, limiting the potential for generalisation across the species range. Further investigations are thus needed to better understand whether intra specific differences in response (e.g., noise avoidance, increase of vigilance or aggressive behaviour, decrease of resting, stress) to noise exposure exists and whether such differences relate to intrinsic or extrinsic factors (environment, prior exposure, physiological/behavioural contexts).

The Cape fur seal is distributed along the southwest and south coasts of Southern Africa, from Southern Angola to Algoa Bay in South Africa. Across this large distribution range, Cape fur seal populations are exposed to different types and levels of anthropogenic activities. This species is therefore a good model to investigate intra-species variation in responses to humanmade noise exposure. In a recent study, Martin and colleagues (2022) have evaluated the behavioural response of Cape fur seals to short-term boat motor noise exposure at Pelican Point breeding colony in Namibia. The number of seals in the focal groups was reported to decrease during the noise exposure (Martin et al., 2022). Energetically costly behaviours such as the time individuals spend awake, vigilant or in locomotion were increased to the detriment of vital activities like resting and nursing (Martin et al., 2022). The present study aimed to use the same experimental approach (playback experiments with broadcast of in-air boat motor noise) at two other sites located in South Africa: Lamberts Bay (LB, a breeding colony adjacent to a small harbour, low ambient noise) and Cape Town Harbour (CT, a haul-out site within the limits of a major commercial harbour, high ambient noise). The sites have different levels of exposure to anthropogenic activities, as well as different individual compositions (mother-pup pairs for LB vs mostly juveniles and subadult males for CT), enabling comparisons of factors that might contribute to intra-species variation in the behavioural response of Cape fur seals to boat motor noise. We expect that animals from CT already exposed to anthropogenic activities will be less impacted by our noise exposure experiments than those from LB less habituated to high level of human activities.

108

109

110

111

112

113

114

115

116

117

118

88

89

90

91

92

93

94

95

96

97

98

99

100

101

102

103

104

105

106

107

2. Materials and methods

2.1 Study sites

Playback experiments were conducted outside the breeding season, at two sites in South Africa: Lambert's Bay and Cape Town Harbour (Figure 1). At Lambert's Bay, data were collected on six days, between the 26th of April and the 1st of May 2021. Experiments at Cape Town harbour were conducted on nine days, between the 2nd and the 20th of April 2021.

The Lambert's Bay Cape fur seal breeding colony is located on Bird Island (South Africa, 32°05'18"S 18°18'03"E), a protected nature reserve about 360 meters adjacent to the small coastal town of Lambert's Bay and its associated harbour (between the two nearest points). The island has been joined to the mainland by a causeway which forms the harbour

wall. Seals are gathered in the western part of the island (ocean side), in a small area which is approximately 100 meters wide and 60 meters long, although the number of seals using the island has not been formally quantified. The eastern side of the island hosts a Cape Gannet (*Morus capensis*) colony which is the main public viewing attraction on the island and the only place the general public can access. Cape fur seals thus have very low exposure to humans on the island, there are no vehicles on the island and they only experience occasional visits from the reserve rangers on foot. The rangers gently keep the seals away from the gannets when the seals spread out too much or when there is a risk of agonistic interactions with the birds. The area is rocky and depending on the weather conditions, highly exposed to wind and swell, with waves breaking on the rocks of the island. As the colony is located in close proximity to the harbour, seals resting on land are exposed to daily passage of vessels (mostly small to medium-sized fishing vessels powered by either outboard motors or inboard diesel engines). During the time of our study, the colony was composed of mother-pup pairs (4 to 6-month old pups), as well as juveniles and subadult individuals.

At the Cape Town harbour, seals rest on two floating platforms in the Victoria Basin. The first is a wooden platform (33°54'29"S 18°25'05"E) measuring about 10 by 10 meters and that has been installed right next to the Two Oceans Aquarium for public observation of these wild Cape fur seals. The second (33°54'13" 18°25'19"E) is about 600 meters further on and is a permanent floating pontoon for boat access on which seals haul out. Around these harbour haul-out sites, seals are exposed on a daily (even hourly) basis to passing vessels ranging from small outboard powered tour ferries and launches to yachts and larger fishing vessels as well as commercial shipping in the outer reaches of the harbour. They are additionally exposed tohuman activities and noises from the land side including tourists and loud noises from the shipyards. Seals hauling-out at the harbour were only males, ranging from juvenile to full adult individuals while we carried out our study, but females can be also seen at this site.

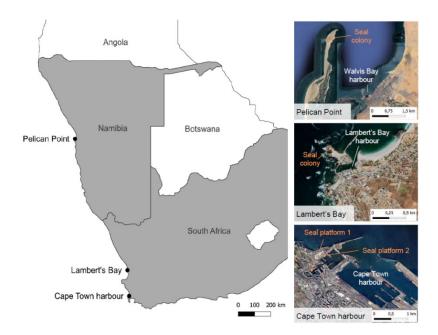


Figure1: Map of Southern Africa with locations of Lambert's Bay breeding colony and Cape Town harbour (left, Pelican Point breeding colony in which a similar study was conducted recently (Martin et al., 2022) is indicated as well). Satellite view of the three study sites (right).

2.2 Boat noise playback procedure

Since the aim of this study was to replicate an experimental study conducted on Cape fur seals in Namibia at different locations in South Africa, we used the exact same protocol as the one described by Martin *and colleagues* (2022).

Focal groups were defined as clusters of a minimum of 4 individuals positioned in close proximity to each other, within a 3 to 4 m diameter. The behaviour of all individuals had to be visible from the observer's location during the experiment. We minimised the risk of testing the same individual several times by carrying out the experiments over several days and/or at several locations (different places in the colony for Lambert's Bay and by testing the two platforms of Cape Town harbour once a day only).

The boat motor noise playback experiments were performed with the same stimulus broadcasted in Martin *and colleagues*' study (2022) in order to mimic the presence of a boat. In the present study, we used a waterproof and wireless high-powered loudspeaker (JLB Xtreme 3, 2 x 25W, frequency response: 53.5-20,000 Hz) connected to a Bluetooth sound player (Roland – R-07 RD). Received levels were as followed: 60.9-64.4 dB re $20 \mu Pa$ RMS SPL for low, 64.4-70.5 dB re $20 \mu Pa$ RMS SPL for medium and 70.5-80 dB re $20 \mu Pa$ RMS SPL for

high exposure, and were verified with a 'Testo 815' sound level meter ('A' weighting, fast response). The loudspeaker was positioned at 10 meters from the focal group and the broadcast amplitude was pre-calibrated to match the above received levels in the focal group (the range of RLs corresponds to the level received at the front and at the back of the focal group). Each focal group was exposed to only one of the three noise levels and the broadcast level was chosen randomly. We conducted a 10-min habituation period after placing the speaker at 10 m from the focal group, and each test session was composed of the same three phases: a pre-playback phase of 10 min of observation (from t₀ to t₁₀), a 2-min boat motor noise exposure (from t₁₀ to t₁₂) and a post-playback phase lasting 10 min (from t₁₂ to t₂₂) (Martin et al., 2022). At Lambert's Bay, experiments were carried out whenever possible during the day while at Cape Town Harbour, we avoided the noisy time of day (due to intense boat traffic or works on boats) and we conducted playback experiments early in the morning (between 6.30 am and 9 am) or late afternoon (after 5 pm).

2.3 Boat motor noise playback procedure and statistical analyses

The videos of the Lambert's Bay and Cape Town harbour sessions were analysed in the same way as in Martin *and colleagues*' study (2022) to investigate the same four aspects of the seal's behavioural response to the exposure of boat motor noise: avoidance of the noise source, overall behavioural response to the playback, behavioural modification during noise exposure and behavioural modification following noise exposure. Seals exposed to the boat motor noise were divided into five age/sex categories: pups (< 1-year-old), juveniles (1- to 3-year old and not sexually mature), subadult males (< 8-year-old), adult females and full adult males i.e. bulls.

Avoidance of the noise source – The number of individuals present in the focal group was noted at the start and end of each of the three phases (t₀, t₁₀, t₁₂ and t₂₂). To test whether the number of individuals varied significantly during experiments, we fitted a generalized linear mixed-effects model (GLME) assuming a Poisson error structure (as the response variable is a count). The number of individuals was set as a 'response variable' while the phase (t₀, t₁₀, t₁₂ and t₂₂), the study site (Lambert's Bay and Cape Town harbour) and the noise level (low, medium or high) were set as 'fixed effects'. In addition, playback experiment was defined as a 'random effect' to account for the fact that data are not independent (each experiment consists of monitoring one focal group over time). The model was run with the *lme4* R package (Bates et al., 2015) and p-values were obtained using the *car* package (Fox and Weisberg, 2019). The

absence of over-dispersion in the model was verified using the *performance* package (Lüdecke et al. 2021). A pairwise analysis of estimated marginal means was conducted to compare significant fixed effects using the *emmeans* package in R (Lenth, 2021). It included a Šidák correction for multiple comparisons.

Behavioural response to noise exposure — The overall response of each individual to the 2-minute boat motor noise exposure was rated on an ethological scale as follow: 0: no response, 1: eye-movement towards the noise source without change of posture, 2: prolonged look towards the noise source, change of posture (e.g. lying down to sitting) and signs of alertness, 3: slight retreat from the noise source defined as a 1-3 m movement away from the source, 4: significant retreat from the noise source defined as the individual leaves the focal group (i.e., on video, individual is out of view) (Martin et al., 2022). Individual responses were compared among study sites and noise levels through a cumulative link mixed model (CLMM) using the *ordinal* R package (Christensen, 2019). As above, the focal group was set as 'random effect'. A pairwise analysis of estimated marginal means was conducted to compare significant effects using the *emmeans* package in R (Lenth, 2021).

Behavioural modification during noise exposure – The activity budget of individuals was evaluated during the last 2 min of pre-playback and the 2 min of noise playback. The activity of each individual was point sampled once every 10 s for each 2-min period and described as: sleep, awake, vigilance, nursing, agonistic interaction, nuzzling, locomotion (Table1). In the case of coexistence between two behaviours, we prioritized vital activities. For instance, a female showing signs of vigilance while nursing her pup was assigned as nursing. Observations were converted into percentage of time spent in each activity. A linear mixed-effects model (LME) was performed with the phase, the study site and the noise level set as 'fixed effects' and the individual defined as 'random effect' for each of the seven behavioural variables reported (Martin et al., 2022). A pairwise analysis of estimated marginal means was conducted to compare pre-playback and playback values for each site and each noise level.

To investigate possible differences in seals' behavioural modification according to their age/sex category (pup, juvenile, subadult male or adult female), additional LME models were performed per study site with the phase, the noise level and the age/sex category set as 'fixed effects' for each of the seven behavioural variables and the individual was defined as a 'random effect'. LME were performed using the *lme4* package in R (Bates et al., 2015).

Activity	Description				
Sleep	A seal lying down with closed eyes				
Awake A seal sitting in a resting position and look surroundings					
Vigilance	An alert seal, sitting and looking attentively towards a				
	conspecific or the noise source				
Nursing	A suckling pup or a nursing female				
Agonistic interaction	A seal threatening a conspecific e.g. production of				
	growl(s) or bark(s), open-mouth displays, physical				
	aggression (bites)				
Nuzzling	A seal touching the muzzle or any other part of another				
	seals body, using its muzzle				
Locomotion	A seal walking or running				

Behavioural modification following noise exposure – The activity budget of individuals was compared between the 10 min of pre-playback phase and the 10 min of post-playback phase (one observation every 30 s). We used the same method as the previous section: a LME with the three 'fixed effects' and the 'random effect' for each of the seven behavioural variables considered. Differences between age/sex categories were also investigated using the same method as the previous section.

3. Results

A total of 23 sessions were carried out: 12 at Lambert's Bay and 11 at Cape Town harbour. In both study sites, four groups were exposed to a high level of noise and four to a medium level. For the low level, four experiments were performed at Lambert's and three at Cape Town harbour. At Lambert's Bay, the 12 experiments involved a total of 131 individuals present in focal groups at the time of the playback (focal group size ranged from 8 to 16 individuals). Focal groups consisted mostly of females (n=70), pups (n=30) and juveniles (n=23), with a small number of subadult males (n=8). At Cape Town harbour, a total of 99 individuals were tested during experiments and all were male. Here the focal groups, ranging in size from 4-20 individuals, consisted of mostly subadults (n=73), with some juveniles (n=25) and one adult.

Results reported no change in the number of seals in the focal group throughout each of the three playback phases (GLME; p=0.989) in both Lambert's Bay and Cape Town harbour, and for the three playback levels (GLME; no significant interactions between phase*study site, phase*noise level or phase*study site*noise level, p > 0.05 in all cases) (Figure 2). Therefore, we found no avoidance response to boat motor noise during our experiments in South Africa.

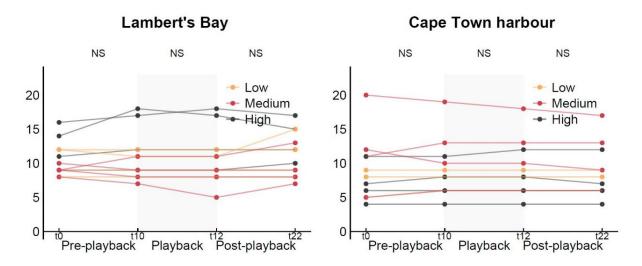


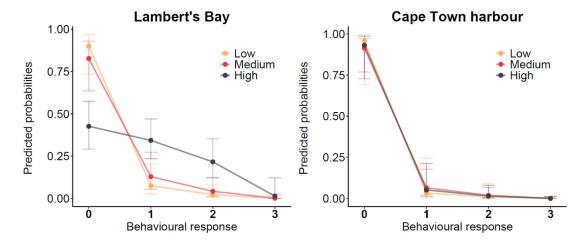
Figure 2: Number of individuals within the focal groups throughout each of the 3 playback phases for experiments conducted at Lambert's Bay and Cape Town harbour. *The significance of the results was tested using a pairwise analysis of estimated marginal means following a linear mixed effects model (NS: not significant).*

3.2 Behavioural response to noise exposure

Both the study site and the noise level had a significant effect on the behavioural response of seals (CLMM; p=0.0012 for both) but no interaction between the two variables was found (CLMM; level*study site, p=0.1030). At Lamberts Bay, seals' behaviour remained unchanged at low and medium playback levels i.e. no response, coded 0 on the ethological scale. Conversely, the high-level noise exposure elicited stronger behavioural responses: the proportion of responses 0, 1 and 2 is more similar between these 3 levels of the ethological scale, showing a net decrease in no responses (0) and an increase in the proportion of response 1 and 2 compared to the low and medium playback levels. Almost half of the seals did not react and the other half increased vigilance during high noise level exposures (look towards the loudspeaker, change of posture, sign of alertness, Figure 3). For Cape Town harbour, the

behaviour of most seals remained unchanged across playback phases for all noise levels (response 0).

Figure 3: Predicted probabilities and 95% confidence interval (from CLMM) of seals' individual behavioural responses across the four levels of the ethological scale from 0 - no response to 3 - strong responses, for experiments conducted at Lambert's Bay and Cape Town harbour, South Africa.



3.3 Behavioural modification during noise exposure

The proportion of time spent by individuals in each behavioural activity was compared between the last 2' of the pre-playback phase and the 2'-playback phase, for each level of noise exposure (low, medium and high) at Lambert's Bay and Cape Town harbour (Supplementary Fig. S1). Linear mixed-effects models revealed a significant variation in the time seals spent sleeping and vigilant between the pre-playback and the playback phase, with an effect of both the study site and the noise level (the interaction phase*study site*noise level had p = 0.042 for the activity 'sleep' and p = 0.001 for 'vigilance'). Time spent sleeping decreased by 19.9% for the high level of noise in Lambert's Bay and did not change for low and medium levels while it did not change at all for the three levels in Cape Town harbour (Table 2). Similarly, time spent vigilant increased only at Lambert's Bay during high-level exposures (+13.3%) while no change was found for low and medium levels, or for any level played at Cape Town harbour (Table 3). The five other behavioural variables ('awake', 'nursing', 'agonistic interactions', 'nuzzling' and 'locomotion') did not show any change between the two phases at both sites.

The behavioural response of individual seals during noise exposure was investigated according to their age/sex category for each study site separately because the composition of focal groups differed among sites (Table 3). Only age/sex categories with more than 10

individuals were included. For both Lambert's Bay and Cape Town harbour experiments, no effect of the age/sex category of individuals on their behavioural response during noise exposure was found for any behavioural variable (p always > 0.05 for phase*noise level*age/sex category interaction and for phase*age/sex category interaction).

Table 2: Changes in seals' activity budget between the pre-playback and the playback phases for experiments conducted at Lambert's Bay and Cape Town harbour. Stars results from pairwise analysis of estimated marginal means following a linear mixed effects model and indicate whether the activity budget is significantly different between the two phases (Significance code: 0 '***' 0.001 '**' 0.05 'NS' 1). An increase of the activity during the noise playback (PRE < PB) is indicated in dark grey and a decrease (PRE > PB) in light grey. The intensity of the variation is expressed in percentage of time spent in this activity.

		Sleep	Awake	Vigilance	Nursing	Agonistic interaction	Nuzzling	Locomotion
Lambert's Bay	Low	NS	NS	NS	NS	NS	NS	NS
	Medium	NS	NS	NS	NS	NS	NS	NS
	High	*** - 19.9%	NS	*** + 13.2 %	NS	NS	NS	NS
Cape Town harbour	Low	NS	NS	NS	NA	NS	NS	NS
	Medium	NS	NS	NS	NA	NS	NS	NS
	High	NS	NS	NS	NA	NS	NS	NS

Table 3: Summary of the number of seals included in the analysis of parts 3.3 and 3.4 of the present study, for each age/sex category and per study site. Categories with less than 10 individuals were not included in the study of seals' behavioural response per age/sex category and are indicated in grey in Table 2.

3	09	
3	10	

	Pups	Juveniles	Subadult males	Adult females			
	3.3 Behavioural modification during noise exposure						
Lambert's Bay	26	21	8	64			
Cape Town harbour	0	24	72	0			
	3.4 Behavioural modification following noise exposure						
Lambert's Bay	21	16	8	60			
Cape Town harbour	ape Town harbour		69	0			

3.4 Behavioural modification following noise exposure

Individuals were followed both during the 10 min of pre-playback and the 10 min of post-playback. Linear mixed-effects models showed no significant modification in Lambert's Bay and Cape Town harbour seals' activity budget (for the seven behavioural variables) between these two periods for all noise levels (phase*study site, phase*noise level or phase*study site*noise levels were not significant i.e. p > 0.05 in all cases).

The age/sex category had no impact on their behaviour between the two phases either (p always > 0.05 for phase*noise level*age/sex category interaction and for phase*age/sex category interaction).

4. Discussion

311

312

313

314

315

316

317

318

319

321

322

323

324

325

326

327

328

329

330

331

332

333

334

335

336

337

338

339

340

The first aim of this study was to assess the behavioural response of Cape fur seals to anthropogenic noise exposure at two study sites in South Africa and evaluate inter-site variation. Playback experiments were performed at Lambert's Bay (a breeding colony) and Cape Town harbour (a haul-out site) and three levels of noise were broadcasted to groups of seals. Four aspects of seals' behaviour were analysed: the avoidance of the exposure area, their general reaction, modifications in their activity budget during the exposure and their recovery after the exposure. In the second part of the discussion, further comparisons will be made with a similar study performed at Pelican Point breeding colony, in Namibia (Martin et al. 2022). Despite the homogeneity of the experimental method employed among the different study sites (playback procedure), the comparison of the behavioural response of Cape fur seals to noise exposure faced several limitations. Indeed, the focal groups were found to differed in their composition in individuals among the sites (majority of females and pups vs. majority of juvenile and subadult males). In addition, the nature of the site (breeding colony vs. haul-out site) led to differences in the behavioural context in which seals were tested. Finally, some factors such as ambient noise, forced us to vary the time of day at which the experiments were carried out between the sites. These limitations made it difficult to disentangle the exact causes of inter-site differences in Cape fur seals' behavioural response to boat noise exposure, but these aspects are discussed hereafter and the factors most likely to lead to differences between sites are mentioned and explained.

With regard to the comparison between Lambert's Bay and Cape Town harbour, the first analysis showed that both seals tested at LB and CT did not spatially avoid the disturbance zone during noise exposure, regardless of the broadcast noise level. At these sites, boat noise was not considered as a severe and immediate threat that would force individuals to urgently leave the area. Although individuals from both sites reacted similarly in this aspect, differences in their behavioural responses to the noise and in the modification of their activity budget were observed both between sites and within focal groups. Seals at Cape Town harbour, displayed a high threshold to noise disturbance, with no apparent behavioural changes to any received levels of engine noise. The threshold of response differed at Lambert's Bay, with changes in behaviour and activity budget indicated when the received level was considered high but not for medium or low levels. Consequently, the Lamberts Bay seals were considered more sensitive to noise disturbance compared to those in Cape Town Harbour.

341

342

343

344

345

346

347

348

349

350

351

352

353

354

355

356

357

358

359

360

361

362

363

364

365

366

367

368

369

370

371

372

373

The only significant difference in behavioural responses between the two study sites was obtained for the high level of noise. While Cape Town harbour individuals did not show any behavioural changes at this level, the Lambert's Bay seals showed greater behavioural modifications. Indeed, while less than half of the animals did not respond at all, the other half looked briefly or extensively at the noise source. Regarding their activity budget, we reported a decrease of 19.9% in time they spent sleeping and a 13.2% increase in time spent vigilant. Exposure to boat noise at high levels (70 to 80 dB re 20 µPa RMS SPL) appeared to be more threatening to the animals of Lambert's Bay colony than to those hauling-out at Cape Town harbour. Such inter-site variation may have multiple explanations as the two sites differ in many ways: one is a breeding colony and the other is a haul-out site. First, the social groups differed greatly in their composition between the two sites. At Lambert's Bay, tested animals were mainly adult females, 4-6-month old pups and juveniles whereas focal groups of Cape Town harbour were composed of only juveniles and subadult males. Age-class or sex of individuals were reported to influence the individuals' behavioural reaction to anthropogenic noise in several species such as birds (Injaian et al., 2018; McClure et al., 2017), pinnipeds (Houser et al., 2013), fishes (Bruintjes & Radford, 2013) or rodents (Avaliani et al., 2018). A second explanation would be the behavioural and/or arousal state of the tested animals, due in particular to different social contexts between the two sites. Although it was out of the breeding season (mating and pupping) and subadult males do not breed, subadult males stay in colonies and exhibit similar behaviours to that of bulls holding harems. They compete for space and engage in agonistic behaviours, with a relatively high state of arousal. This can thus impact the females'

behaviour as they are caught in these agonistic interactions and sometimes it leads to fights between females trying to protect their pup or to keep their own space in the colony. In contrast, the platforms in Cape Town port are resting places for males that come and go. Competition for space is very limited and social interactions between males can be considered as practicing breeding behaviour but without any strong aggressiveness. For instance, we have observed juvenile males trying to mount older males. The latter were moving to escape but not biting the young conspecifics. It is a behavioural response that would not happen during the breeding season. These differences in individuals' behaviours and arousal states are likely to induce differences in response to noise between sites. It can be hypothesized that because of the instability of interactions on the colony at Lambert's Bay, seals would be more reactive and alert to high-levels of disturbance. In two fish species, inter-individual variation in response to boat-noise playback was related to reproductive context (presence or absence of eggs in the nest, Bruintjes & Radford, 2013) or territorial status (resident vs intruder, Sebastianutto et al., 2011). Another potential source of behavioural differences in the response to high levels of noise is the density of seals at each site. On Cape Town seal platforms, a maximum of several dozen individuals can be found together at a time while at Lambert's Bay the total population represents several thousand individuals (Kemper et al., 2007). Group size is a factor whose effect on the response to anthropogenic noise has been demonstrated before (Filiciotto et al., 2014; Handegard et al., 2015). In fur seals, observations showed that the reaction of one or few individuals can spread to many other individuals very rapidly through allelomimetic behaviours (Martin et al., 2022). In large groups, a strong global reaction is thus expected compared to small groups.

374

375

376

377

378

379

380

381

382

383

384

385

386

387

388

389

390

391

392

393

394

395

396

397

398

399

400

401

402

403

404

405

406

The consistency in methodology between this study and the previous one at Pelican Point, Namibia (Martin et al., 2022) enables comparisons to be made between three very different colonies. At Pelican Point, Cape fur seals' behavioural response to boat-noise exposure were significantly stronger than in South Africa. At this site, no difference was observed between the three noise levels. A significant part of the tested seals exposed to noise levels ranging from 60.9 to 80 dB dB re 20 µPa RMS SPL left the exposure area during the broadcast of noise. About half of them were reported to look at the noise source and for a long duration during the 2-min playback phase. About 20% of them moved 1 to 3 meters away from the source and the same proportion clearly left the focal group area. Finally, both females and pups' activity budget (subadult males and juveniles were not considered in this analysis) were significantly modified during the playback phase: activities such as sleeping or nursing

decreased from 15.4 to 45 % (nursing was unchanged for low noise level exposures) and the time spent awake, vigilant or in locomotion increased from 2.1 to 31.2 % (Martin et al., 2022).

407

408

409

410

411

412

413

414

415

416

417

418

419

420

421

422

423

424

425

426

427

428

429

430

431

432

433

434

435

436

437

438

Pelican Point is a large breeding colony with a high abundance of individuals compared to Lambert's Bay and the size of the groups hauling-out in Cape Town harbour. Again, recent counts are lacking but the number of individuals is estimated to be around 90,000 during the breeding season (N. Dreyer, 2023, personal communication). As mentioned above, differences in animal density could be a possible explanation for such increased behavioural response there. At Pelican Point, tested groups had a similar composition to Lambert's Bay: it was mostly females with their 4-6-month old pup and few yearlings and subadult males (n=14 and 8 respectively). Intrinsic factors such as age, sex as well as reproductive context could therefore contribute to the differences in response of individuals between Cape Town harbour and Pelican Point, but are less likely to explain differences between Lambert's Bay and Pelican Point.

We suggest that additional extrinsic factors may drive intra-species differences in Cape fur seals' behavioural response to boat-noise exposure. The first concerns the level of boat motor noise – or more generally – low-frequency anthropogenic noise, to which the site is exposed on a daily basis. At Cape Town harbour, the ambient noise generated by vessels in the harbour (boat traffic and work at shipyards) is very high. Although not systematic, several measurements of ambient noise levels performed in the middle of the day (next to the platforms where the seals were tested) revealed an average level ranging from 67 to 80 dB re 20 µPa RMS SPL (measured with a 'Testo 815' sound level meter). The noise levels that were broadcast during our experiments correspond to lower or similar noise levels to which these animals are exposed on a daily basis. At Lambert's Bay, seals experience the passage of small to mediumsized fishing vessels at the edge of the colony. Exposure to boat noise is irregular as it depends on the season and relatively limited to certain hours of the day (departure and return of boats). In addition, Lambert's Bay seal colony is located on a rocky island and therefore highly exposed to low frequency noise from swell and waves breaking against the rocks. Pelican Point is the least noisy site. Although subject to daily seal-watching boat approaches, those activities occur mostly in the morning. The eastern side of the colony (where playback experiments were performed) is not exposed to breaking waves at it borders the shallow waters of the Walvis Bay lagoon. Considering this, our results support a negative relationship between ambient noise level and the intensity of seals' behavioural response to noise playback experiments. At Cape Town harbour, habituation to the high and chronic noise exposure could explain why seals did not show any behavioural response to boat motor noise playback. Seals at the other two sites with less exposure to boat noise are probably more alert when exposed to these disturbances. Such findings are consistent with other studies showing that animals from noisy areas have lower levels of response when exposed to experimental noise playback compared to individuals from quiet areas (Harding et al., 2018; Lazerte et al., 2016; Radford et al., 2016; Senzaki et al., 2018).

A key point to discuss is that the absence of seals' behavioural reaction during noise exposure at Cape Town harbour does not indicate an absence of physiological changes such as hearing damage, elevated stress hormones levels, hypertension or immune system deficiencies (Barber et al., 2010; Hammerschlag et al., 2022; Shannon et al., 2015). These impairments are very likely to cause difficulties in undertaking vital activities such as feeding (foraging rate or success) or defence against predators. It can also have negative consequences for social interactions among individuals (e.g. attraction of a sexual partner, territorial behaviour or parental care, Shannon et al., 2015) through impaired communication systems. Even in the absence of an obvious behavioural response to noise exposure, the stress induced by chronic exposure to anthropogenic noise and its consequences on individuals' fitness and survival should not be underestimated.

A final factor that may drive intra-species variation in response to anthropogenic noise in Cape fur seals is the extent and the nature of their interactions with humans. Among the three study sites, the degree of human presence is highly variable. At Cape Town harbour, seals hauling-out on platforms are constantly in close proximity to people. They are very habituated to them. Based on their behaviour, it seems that the presence of humans is not considered as an immediate threat to them, unless they get very close. Even close, seals often do not react to humans, and each morning, they can be seen being gently moved when sleeping on the docks. Conversely, seal-human interactions at Lambert's Bay are very rare. Since the access to the colony is restricted, only a few rangers or people working under permit are allowed to occasionally enter the seal colony. Regular passages of boats in the vicinity of the colony are therefore not likely to be associated with the presence of humans or threats to the seals. This would explain why their behaviour changes only for a high noise level of exposure, unusual for them at this site. A third and intermediate situation occurs at Pelican Point, central Namibia. In this breeding colony, the presence of humans occurs daily but at low levels as the peninsula is only accessible by 4x4 vehicles or by boats. Tour boats from the ocean side and kayak tours

launching from the land side approach the same areas of the colony daily and typically result in relatively low disturbance. While independent tourist vehicles are more haphazard but less well behaved. In our experience of working in the area, tourist vehicles would typically result in disruption of 2 or 3 groups per day with vehicles and people often getting too close and scaring the seals, causing stampedes of dozens to hundreds of individuals into the water. A final potential factor that may increase seals' alertness towards humans in central Namibia is the annual Cape fur seal harvest (seals are rounded up on land killed for the manufacture of fur and leather products as well as meat, oil and aphrodisiac applications using male seal genitalia, Hofmeyr, 2017; Webber, 2014). Although it does not take place at Pelican Point colony but at Cape Cross (about 150 km further north), movements of individuals between colonies are known to occur in this area (Oosthuizen, 1991). Noise generated by motor vehicles could thus be associated with the approach of humans and would be perceived as a potential threat. This hypothesis is in line with previous studies reporting that the lack of fishing pressure in marine protected area results in diminished behavioural responses to motorboat noise exposure for several fish species (Mensinger et al., 2018; Picciulin et al., 2010). As mentioned by Harding and colleagues (2019), animal responses could depend upon the level of perceived threats rather than on the level of noise. Similarly, harvest has been suggested to induce selective pressure for shyer and more vigilant individuals (Leclerc et al., 2017), and such individual behavioural traits are often heritable. It is thus possible that seals from Pelican Point even if they have not experienced directly the harvest pressure, they are descendants of individuals who did.

The present findings reinforced the idea that different populations from the same animal species may respond differently to anthropogenic disturbances depending on their life history traits and experience (Harding et al., 2019). Multiple intrinsic (such as the age or sex of individuals, their breeding status or the behavioural context) and extrinsic factors (such as the ambient noise and the extent and nature of seal-human interactions at a specific site) were suggested to play a role in the occurrence of intra-species variation in Cape fur seals' behavioural reaction to boat-noise exposure. It would be interesting to carry out further investigations at study sites that would allow better control of certain factors (such as the composition of the groups tested and the behavioural context) in order to test precisely and separately the effect of the intrinsic and extrinsic factors suggested in this study. Depending on how they interact, such factors may have synergistic or cumulative effects (as well as agonistic effects) (Harding et al., 2019).

In this study, it is suggested that some anthropogenic disturbances may modify the tolerance threshold of a species to other perturbations and thus induce negative impacts on the behaviour and physiology of individuals, affecting their long-term survival. These are important aspects to consider when establishing mitigation measures for the impact of human activities on wildlife. As far as possible, assessments of the potential effects of human activities should be evaluated on a case-by-case basis to improve the effectiveness of particular measures.

Ethical Statement

This research has been conducted under the research permits reference 'Res2020-67' from the South African Department Environment, Forestry and Fisheries (DEFF) and CN 44-87-16854 from Western Cape Nature Conservation Board. It received approval from the Research Ethics Committee: Animal Care and Use of Stellenbosch University (Protocol number ACU-2021-15015).

Funding sources

I.C. received financial support from the Centre National de la Recherche Scientifique (CNRS, France) through the MITI interdisciplinary programs. M.M. is funded by a PhD scholarship from the French Ministry of Higher Education and Research.

Acknowledgements

We acknowledge Yves Chesselet (from Lambert's Bay Bird Island Nature Reserve), Claire Taylor and Brett Glasby (from Cape Town Two Oceans Aquarium) for their valuable support and their enthusiasm for the project.

References

- Barber, J.R., Crooks, K.R., Fristrup, K.M., 2010. The costs of chronic noise exposure for terrestrial organisms. Trends Ecol. Evol. 25, 180–189. https://doi.org/10.1016/j.tree.2009.08.002
- Bates, D., Maechler, M., Bolker, B., Walker, S., 2015. Fitting Linear Mixed-Effects Models Using lme4. J. Stat. Softw. 67, 1–48. https://doi.org/doi:10.18637/jss.v067.i01
- Bejder, L., Samuels, A., Whitehead, H., Finn, H., Allen, S., 2009. Impact assessment research: Use and misuse of habituation, sensitisation and tolerance in describing wildlife responses to anthropogenic stimuli. Mar. Ecol. Prog. Ser. 395, 177–185. https://doi.org/10.3354/meps07979
- Bruintjes, R., Radford, A.N., 2013. Context-dependent impacts of anthropogenic noise on individual and social behaviour in a cooperatively breeding fish. Anim. Behav. 85, 1343–1349. https://doi.org/10.1016/j.anbehav.2013.03.025
- Buxton, R.T., Mckenna, M.F., Mennitt, D., Fristrup, K., Crooks, K., Angeloni, L., Wittemyer, G., 2017. Noise pollution is pervasive in U.S. protected areas. Science (80-.). 356, 531–533.
- Casper, B.M., Halvorsen, M.B., Matthews, F., Carlson, T.J., Popper, A.N., 2013. Recovery of barotrauma injuries resulting from exposure to pile driving sound in two sizes of hybrid striped bass. PLoS One 8, e73844. https://doi.org/10.1371/journal.pone.0073844
- Christensen, R.H.B., 2019. ordinal Regression Models for Ordinal Data. R package version 2019.12-10.
- Davies, S., Haddad, N., Ouyang, J.Q., 2017. Stressful city sounds: Glucocorticoid responses to experimental traffic noise are environmentally dependent. Biol. Lett. 13. https://doi.org/10.1098/rsbl.2017.0276
- Demarchi, M.W., Holst, M., Robichaud, D., Waters, M., MacGillivray, A.O., 2012. Responses of Steller sea lions (Eumetopias jubatus) to in-air blast noise from military explosions. Aquat. Mamm. 38, 279.
- Duarte, C.M., Chapuis, L., Collin, S.P., Costa, D.P., Devassy, R.P., Eguilluz, V.M., Erbe, C., Gordon, T.A.C., Halpern, B.S., Harding, H.R., Havlik, M.N., Meekan, M., Merchant, N.D., Miksis-Olds, J., Parsons, M., Predragovic, M., Radford, A.N., Radford, C.A., Simpson, S.D., Slabbekoorn, H., Staaterman, E.R., Van Opzeeland, I.C., Winderen, J., Zhang, X., Juanes, F., 2021. The soundscape of the Anthropocene ocean. Science (80-.). 371. https://doi.org/10.1126/science.aba4658
- Erbe, C., Reichmuth, C., Cunningham, K., Lucke, K., Dooling, R., 2016. Communication masking in marine mammals: A review and research strategy. Mar. Pollut. Bull. 103, 15–38. https://doi.org/10.1016/j.marpolbul.2015.12.007
- Fox, J., Weisberg, S., 2019. An {R} Companion to Applied Regression, Third. ed. Sage, Thousand Oaks {CA}.
- Gentry, K.E., Derryberry, E.P., Danner, R.M., Danner, J.E., Luther, D.A., 2017. Immediate signaling flexibility in response to experimental noise in urban, but not rural, white-crowned sparrows. Ecosphere 8, e01916. https://doi.org/10.1002/ecs2.1916
- Hammerschlag, N., Fallows, C., Meÿer, M., Seakamela, S.M., Orndorff, S., Kirkman, S., Kotze, D., Creel, S., 2022. Loss of an apex predator in the wild induces physiological and behavioural changes in prey. Biol. Lett. 18. https://doi.org/10.1098/rsbl.2021.0476
- Harding, H.R., Gordon, T.A.C., Eastcott, E., Simpson, S.D., Radford, A.N., 2019. Causes and consequences of intraspecific variation in animal responses to anthropogenic noise. Behav. Ecol. 30, 1501–1511. https://doi.org/10.1093/beheco/arz114
- Holst, M., Greene, C.R., Richardson, W.J., McDonald, T.L., Bay, K., Schwartz, S.J., Smith, G., 2011. Responses of pinnipeds to navy missile launches at San Nicolas Island, California. Aquat. Mamm. 37, 139–150. https://doi.org/10.1578/AM.37.2.2011.139
- Holst, M., Lawson, J.W., Richardson, W.J., Schwartz, S.J., Smith, G., 2005. Pinniped responses during navy missile launches at San Nicolas Island, California, in: Garcelon, D.K., Schwemm, C.A. (Eds.), Proceedings of the Sixth California Islands Symposium, Ventura, California, December 1 3, 2003. Arcata, CA: Institute of Wildlife Studies, pp. 477–484.
- Houser, D.S., Martin, S.W., Finneran, J.J., 2013. Behavioral responses of California sea lions to mid-frequency (3250-3450Hz) sonar signals. Mar. Environ. Res. 92, 268–278. https://doi.org/10.1016/j.marenvres.2013.10.007
- Lenth, R. V., 2021. emmeans: Estimated Marginal Means, aka Least-Squares Means. R package version 1.6.2-1.

- Lüdecke, D., Ben-Shachar, M.S., Patil, I., Waggoner, P., Makowski, D., 2021. performance: An R package for assessment, comparison and testing of statistical models. J. Open Source Softw. 6.
- Mancera, K.F., Lisle, A., Allavena, R., Phillips, C.J.C., 2017. The effects of mining machinery noise of different frequencies on the behaviour, faecal corticosterone and tissue morphology of wild mice (Mus musculus). Appl. Anim. Behav. Sci. 197, 81–89. https://doi.org/10.1016/j.applanim.2017.08.008
- Martin, M., Gridley, T., Elwen, S.H., Charrier, I., 2022. Assessment of the impact of anthropogenic airborne noise on the behaviour of Cape fur seals during the breeding season in Namibia. J. Exp. Mar. Bio. Ecol. 550, 151721. https://doi.org/10.1016/J.JEMBE.2022.151721
- McClure, C.J.W., Ware, H.E., Carlisle, J.D., Barber, J.R., 2017. Noise from a phantom road experiment alters the age structure of a community of migrating birds. Anim. Conserv. 20, 164–172. https://doi.org/10.1111/acv.12302
- Mensinger, A.F., Putland, R.L., Radford, C.A., 2018. The effect of motorboat sound on Australian snapper Pagrus auratus inside and outside a marine reserve. Ecol. Evol. 8, 6438–6448. https://doi.org/10.1002/ece3.4002
- Naguib, M., van Oers, K., Braakhuis, A., Griffioen, M., de Goede, P., Waas, J.R., 2013. Noise annoys: Effects of noise on breeding great tits depend on personality but not on noise characteristics. Anim. Behav. 85, 949–956. https://doi.org/10.1016/j.anbehav.2013.02.015
- Neo, Y.Y., Hubert, J., Bolle, L.J., Winter, H. V., Slabbekoorn, H., 2018. European seabass respond more strongly to noise exposure at night and habituate over repeated trials of sound exposure. Environ. Pollut. 239, 367–374. https://doi.org/10.1016/j.envpol.2018.04.018
- Potvin, D.A., MacDougall-Shackleton, S.A., 2015. Traffic noise affects embryo mortality and nestling growth rates in captive zebra finches. J. Exp. Zool. Part A Ecol. Genet. Physiol. 323, 722–730. https://doi.org/10.1002/jez.1965
- Purser, J., Bruintjes, R., Simpson, S.D., Radford, A.N., 2016. Condition-dependent physiological and behavioural responses to anthropogenic noise. Physiol. Behav. 155, 157–161. https://doi.org/10.1016/j.physbeh.2015.12.010
- Radford, A.N., Purser, J., Bruintjes, R., Voellmy, I.K., Everley, K.A., Wale, M.A., Holles, S., Simpson, S.D., 2015. Beyond a simple effect: Variable and changing responses to anthropogenic noise, in: Popper, A.N., Hawkins, A. (Eds.), The Effects of Noise on Aquatic Life II, Advances in Experimental Medicine and Biology. Springer Science, pp. 901–907. https://doi.org/10.1007/978-1-4939-2981-8_111
- Shannon, G., McKenna, M.F., Angeloni, L.M., Crooks, K.R., Fristrup, K.M., Brown, E., Warner, K.A., Nelson, M.D., White, C., Briggs, J., McFarland, S., Wittemyer, G., 2015. A synthesis of two decades of research documenting the effects of noise on wildlife. Biol. Rev. https://doi.org/10.1111/brv.12207
- Stewart, B.S., 1993. Behavioral and hearing responses of pinnipeds to rocket launch noise and sonic bloom. J. Acoust. Soc. Am. 94. https://doi.org/https://doi.org/10.1121/1.407787
- Stewart, B.S., 1981. Behavioural response of northern elephant seals and California sea lions on San Nicolas Island, California to loud impulse noise. J. Acoust. Soc. Am. 70. https://doi.org/https://doi.org/10.1121/1.2019078
- Tripovich, J.S., Hall-Aspland, S., Charrier, I., Arnould, J.P.Y., 2012. The behavioural response of australian fur seals to motor boat noise. PLoS One 7, 3–9. https://doi.org/10.1371/journal.pone.0037228