

Unlocking full and fast conversion in photocatalytic carbon dioxide reduction for applications in radio-carbonylation

Serena Monticelli, Alex Talbot, Philipp Gotico, Fabien Caillé, Olivier Loreau, Antonio del Vecchio, Augustin Malandain, Antoine Sallustrau, Winfried Leibl, Ally Aukauloo, et al.

▶ To cite this version:

Serena Monticelli, Alex Talbot, Philipp Gotico, Fabien Caillé, Olivier Loreau, et al.. Unlocking full and fast conversion in photocatalytic carbon dioxide reduction for applications in radio-carbonylation. Nature Communications, 2023, 14 (1), pp.4451. 10.1038/s41467-023-40136-w. hal-04231644

HAL Id: hal-04231644

https://hal.science/hal-04231644

Submitted on 6 Oct 2023

HAL is a multi-disciplinary open access archive for the deposit and dissemination of scientific research documents, whether they are published or not. The documents may come from teaching and research institutions in France or abroad, or from public or private research centers. L'archive ouverte pluridisciplinaire **HAL**, est destinée au dépôt et à la diffusion de documents scientifiques de niveau recherche, publiés ou non, émanant des établissements d'enseignement et de recherche français ou étrangers, des laboratoires publics ou privés.

nature communications



Article

https://doi.org/10.1038/s41467-023-40136-w

Unlocking full and fast conversion in photocatalytic carbon dioxide reduction for applications in radio-carbonylation

Received: 7 December 2022

Accepted: 11 July 2023

Published online: 24 July 2023

Check for updates

Serena Monticelli¹, Alex Talbot¹, Philipp Gotico $\textcircled{0}^2$, Fabien Caillé³, Olivier Loreau¹, Antonio Del Vecchio¹, Augustin Malandain¹, Antoine Sallustrau¹, Winfried Leibl $\textcircled{0}^2$, Ally Aukauloo^{2,4}, Frédéric Taran¹, Zakaria Halime $\textcircled{0}^4 \boxtimes \&$ Davide Audisio $\textcircled{0}^1 \boxtimes$

Harvesting sunlight to drive carbon dioxide (CO_2) valorisation represents an ideal concept to support a sustainable and carbon-neutral economy. While the photochemical reduction of CO_2 to carbon monoxide (CO) has emerged as a hot research topic, the full CO_2 -to-CO conversion remains an often-overlooked criterion that prevents a productive and direct valorisation of CO into high-value-added chemicals. Herein, we report a photocatalytic process that unlocks full and fast CO_2 -to-CO conversion (<10 min) and its straightforward valorisation into human health related field of radiochemistry with carbon isotopes. Guided by reaction-model-based kinetic simulations to rationalize reaction optimisations, this manifold opens new opportunities for the direct access to ^{11}C - and ^{14}C -labeled pharmaceuticals from their primary isotopic sources $[^{11}C]CO_2$ and $[^{14}C]CO_2$.

While fuel and natural gas prices have skyrocketed worldwide and global warming has alarming impact on our society and the future of our planet, the transformation of greenhouse gases into high-value molecules has become an impelling priority¹⁻³. As such, the valorisation of carbon dioxide (CO₂) and its conversion into synthetically valuable C1 building blocks represents a challenge tackled with extensive efforts by the scientific community⁴⁻⁹. CO₂ reduction to carbon monoxide (CO) is particularly appealing to support a circular and carbon-neutral economy. Among the established methodologies, electrochemical^{10,11} and photochemical (for representative reviews, see refs. 12-14) strategies for CO₂ reduction may provide a future opportunity for sustainable industrial applications. Conceptually, harvesting sunlight to drive CO2 conversion, a process often referred to as artificial photosynthesis, is highly appealing to achieve low carbon footprint. Nonetheless, gaps remain between the photoreduction of CO₂ into CO and its subsequent valorisation.

In general, carbonylation reactions require relatively high CO concentration, but the CO evolved from the photoreduction of ${\rm CO_2}$

usually does not meet such prerequisite. Furthermore, unreacted excess of CO₂ might be parasitic to the subsequent CO functionalisation with various side-reactions, such as the formation of ammonium bicarbonates/carbonate by CO2-amine reaction in metal-catalysed amino-carbonylations^{15,16}. In this context, achieving high CO₂-to-CO conversion and high purity of CO (>90%) would save additional energy-intensive purification steps. Unfortunately, completeness of CO₂-to-CO conversion is most often a neglected parameter¹⁷. Attention has been focused on the improvement of catalyst performances under high excess of CO₂, rather than on complete exhaustive CO₂ conversions. There are only limited examples in the literature where this factor has been taken into account¹⁸. He and co-workers have shown that a moderate CO₂-to-CO conversion (<10%) was observed in presence of Re(bpy)(CO)₃Cl photocatalyst¹⁹, while we failed to achieve >30% CO₂ conversion on a scale as low as 0.5 mmol²⁰. A similar outcome was encountered for the electrocatalytic reduction of CO2. In 2021, the groups of Cantat and Fontecave reported that CO₂ electroreduction, coupled with propylene oxide carbonylating thermal

¹Université Paris-Saclay, CEA, Service de Chimie Bio-organique et Marquage, DMTS, F-91191 Gif-sur-Yvette, France. ²Université Paris-Saclay, CEA, CNRS, Institute for Integrative Biology of the Cell, F-91191 Gif-sur-Yvette, France. ³Université Paris-Saclay, Inserm, CNRS, CEA, Laboratoire d'Imagerie Biomédicale Multimodale Paris-Saclay (BioMaps), F-91401 Orsay, France. ⁴Université Paris-Saclay, CNRS, Institut de chimie moléculaire et des matériaux d'Orsay, F-91400, Orsay, France. —e-mail: zakaria.halime@universite-paris-saclay.fr; davide.audisio@cea.fr

catalysis, provided the corresponding β -butyrolactone in only 1.7% yield from $\mathrm{CO_2}^{2l}$. From a societal perspective, such results rise a challenge on the future applicability of photochemical $\mathrm{CO_2}$ reduction.

Aiming to develop effective and stoichiometric functionalisation reactions using CO_2 , herein we report on a photocatalytic process that unlocks full and fast CO_2 -to-CO conversion (<10 min, at room temperature, on 0.4 mmol scale). Beside the fundamental interest of the process, the transformation has utmost implications in the field of carbon isotope radiolabeling, where [\$^{14}\mathrm{C}]CO and [\$^{11}\mathrm{C}]CO remain underexploited radioactive C1 building blocks (Fig. 1). In the process, we show the concrete application of the tandem CO_2 reduction/carbonylation on a variety of substrates, including pharmaceutically relevant bioactive compounds. The method is suitable to all carbon isotopes ($^{13}\mathrm{C}$, $^{14}\mathrm{C}$ and $^{11}\mathrm{C}$).

Results and discussion

Carbon monoxide in radiochemistry

Carbon monoxide is an excellent C1 building block in organic synthesis and carbonylation reactions are valuable tools to elaborate organic molecules^{22–26}. While [¹²C]CO is cheap and available at an industrial scale, this is not the case for its carbon-labeled isotopologues. While [¹³C]CO is the primary ¹³C source, high isotopic purity is obtained by

energy-intensive cryogenic distillation from natural CO (1.1% ¹³C abundance)²⁷. For radioactive ¹⁴C (B emitter, half-life 5730 years) and ¹¹C (β⁺ emitter, half-life 20.4 min), access to radiolabeled CO is challenging. [14C]CO is unstable and undergoes radiolysis^{28,29}, and it must be generated in or ex situ and immediately utilized. Three routes for preparing [14C]CO are described; (a) zinc-bed reduction of [14C]CO₂ at 385 °C³⁰, (b) dehydration of ¹⁴C-labeled formic acid with concentrated sulphuric acid at 70 °C31,32 and (c) ex situ decarbonylation of acid chloride using [14C]COGen (Fig. 1a)33. The thermal zinc reduction has the advantage of using directly [14C]CO2, (price: 1860 \$/mmol) as the primary source of ¹⁴C, but it has inherent safety and practical limitations. On the other hand, use of formic acid and COgen are milder and easier to implement, but require secondary 14C-reagents that are synthetized from [14C]CO₂. For short-lived ¹¹C, access to [11C]CO is mainly granted by direct reduction of [11C]CO2 by zinc (400 °C) and molybdenum (850 °C) (for recent reviews on the topic, see refs. 34,35). Due to the ¹¹C short half-life, the use of secondary formate derivatives is unsuitable, while the reduction of [11C]CO2 with silyl reagents was recently reported³⁶⁻³⁸. Additionally, in 2017 a proof-of-concept showing the use of electrochemical reduction of [11C]CO₂ was reported by Gee and Long³⁹. In light of the state-of-the-art, unlocking high conversion in the photocatalytic reduction of CO₂ would have a significant

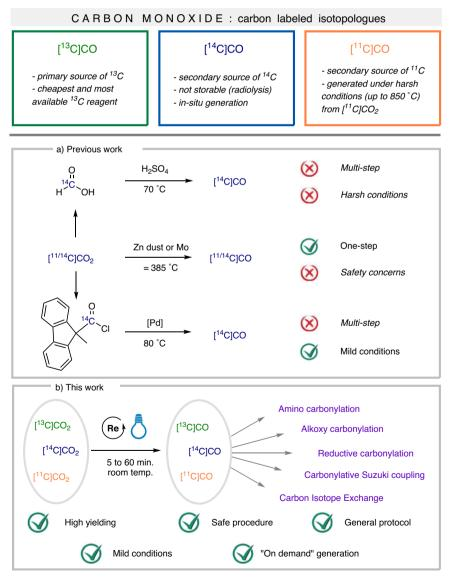


Fig. 1 | Current state-of-the-art to access carbon isotopologues of carbon monoxide. a Three general strategies for formal CO₂-to-CO reduction. b Our work and opportunities on the rapid and full CO₂-to-CO photoreduction and direct valorisation of CO.

impact on the field of CO_2 valorisation and major applications in carbon isotope chemistry.

Using transient absorption spectroscopy, we previously described the photo-induced electron transfer steps, from a ruthenium (II) trisbipyridine photosensitizer (Ru PS) to a rhenium (I) bipyridine triscarbonyl catalyst (**Re cat**)²⁰. We have shown that higher efficiencies for the photocatalytic reduction of CO2-to-CO were achieved using 1,3-dimethyl-2-phenylbenzimidazoline (BIH), as two-electron and oneproton sacrificial donor and water as additional proton source in dimethylformamide (DMF). A first proof-of-concept for the consecutive utilisation of the photo-produced [13C]CO in an aminocarbonylation reaction could be obtained. However, we clearly highlighted the importance of the often-overlooked criterion of full CO₂-to-CO conversion for this valorisation strategy, in contrast with the commonly used criterion of turnover number (TON = amount of CO/ amount of catalyst). Indeed, we found that the lower CO₂-to-amide yield was due to a low CO₂-to-CO conversion (<30%) in the first reaction (i.e., the photocatalytic reduction of CO₂ by the Re catalyst). NMR monitoring has revealed that the low yield was in part due to a concomitant formation of bicarbonate during the photocatalytic production of CO, as a result of CO2 acting also as an oxygen atom acceptor $(2 CO_2 + 2 e^- + H^+ \rightarrow CO + HCO_3^-)$. To address this issue, guided by kinetic simulations (vide infra), we performed a systematic screening of different components of the catalytic system such as solvents, proton sources and additives that may play the role of oxygen atom acceptor.

Reaction optimisation

The optimisation of the photocatalytic CO₂ reduction was performed using a two-chamber reactor system (Supplementary Table 1). The photoreduction took place in the first chamber (Ch.1), where a precise amount of stable [\frac{13}{C}]CO₂ was introduced with an RC-TRITEC carboxylation manifold, to guarantee a precise gas loading. The scale of labeled CO₂ was decided to be 0.3 and 0.4 mmol. This decision was consciously made for the application to the radioisotopes \frac{14}{C} and \frac{11}{C} for the following reasons: (a) this scale is a good compromise in terms of costs of the \frac{14}{C}-radioactive material; (b) it provides suitable amounts of labeled product for in vivo applications; (c) it limits the possible generation of long-lasting radioactive waste after the completion of the carbonylation reactions; (d) it avoids high pressure in the reactor and provides a more suitable safety profile for the implementation to radioactive carbon.

After the reduction and gas diffusion, the [13C]CO generated was systematically quantified using an established palladium-catalysed aminocarbonylation reaction in the second chamber (Ch.2; yield based on [13C]CO₂ as limiting reagent). Our initial reaction conditions utilizing **Re cat** (0.15 mol%), **Ru PS** (0.15 mol%) under blue light irradiation (Kessil A160WE Tuna Blue LED lamps, Supplementary Figs. 25 and 26), BIH and water as proton source allowed to obtain [13C]1 in a disappointing 35% yield (Fig. 2A, entry 1). Extensive optimisation pointed out the primary importance of the proton source in enhancing the efficiency of the transformation. The use of phenol revealed an improvement in comparison with the commonly used TEOA (triethanolamine) and water (Fig. 2A, entries 1-5). To our delight, by increasing the loading of **Re cat** and **Ru PS** from 0.15 mol% to 0.45 mol% (entry 8), the desired amide [13C]1 was obtained in 70% yield. In contrast, no beneficial effect was observed in presence of TEOA, under the same conditions (entry 4).

To prevent the collateral formation of HCO₃⁻, triphenylphosphine (PPh₃, 1 equiv.) was used as a potential oxygen atom acceptor^{40–43} and we were pleased to see an improvement in the yield of *ca.* 5–10% (entries 2–3, 6–7). Interestingly, PPh₃ was effective even when used in catalytic amount (10 mol%), thus disproving its role as a stoichiometric oxygen atom acceptor (entry 12). Spectro-electrochemical investigations showed no significant effect of the PPh₃ additive in the reduction

potentials of the **Re cat**, nor in the electrocatalytic reduction activity of the catalyst (Supplementary Figure 19). These results suggested that PPh₃ does not play a role in the catalytic redox cycle of **Re cat**. At present, the origin of such beneficial effect remains unclear. Additionally, we observed that the dual Ru PS - Re cat sensitised catalysis offered a tangible advantage in terms of reaction time, allowing the full conversion of [13C]CO₂ into [13C]CO within only 1h (entry 10). In absence of **Ru PS** the photoreduction was much slower (after 1 h only 40% yield of [13C]1 is observed). Finally, by adjusting the amount of phenol in solution (5.5 equiv.) and using a catalytic amount of PPh₃ (10 mol%) an overall 83% yield of [13C]1 from [13C]CO2 was achieved (entry 12). The high isotopic purity of the compound [13C]1 (97.3%) highlighted that only a negligible isotopic dilution took place in the process⁴. Control experiments performed in the absence of BIH, **Re** Cat or light irradiation highlighted no product formations (entries 29, 30, 34, Supplementary Table S1). In the absence of PPh₃, [13C]1 was observed in 45% yield under identical catalyst loading, while in 55% yield when the Ru PS-Re cat charge was increased to 0.75 mol% (entries 32, 33, Supplementary Table S1). Experiments performed by replacing the Re Cat by organic photocatalyst 4CzIPN were unsuccessful (Supplementary Table 1, entries 35-37) (for a recent review on organophotoredox catalysis, see ref. 44).

Next, we screened a series of phosphines (Fig. 2B). Electron-rich phosphines (**P4-P5**) resulted to inferior outcomes while dimeric ones (**P6-P7**) even dramatically decreased the yield. In contrast, electron-poor phosphines (**P2-P3**) behaved analogously to PPh₃. **P2** was selected for further experiments, as a good compromise between yield and cost. We then examined the impact of substituents on the proton donor (Fig. 2C): *p*-methoxyphenol gave a lower yield (56%), *p*-nitrophenol led to no conversion (possibly be explained by interference in light absorption due to the intense yellow-colored solution); while 2,4-difluorophenol was comparable with unsubstituted phenol. A control experiment using sodium phenoxide did not show any conversion and confirmed the crucial role of phenol as a proton donor.

To evaluate in real-time the effect of reaction conditions (proton sources, solvents and light intensities) on the [13C]CO production, we decided to undertake a series of pressure studies. With carbon monoxide being much less soluble than ${\rm CO_2}$ in organic solvents, the increase in pressure measured in the headspace of the manifold directly correlates to the CO2-to-CO conversion (Supplementary Fig. S10). As shown in Fig. 2D, the presence of phenol allowed reaching a plateau within only 40 min in DMF. This result shows that phenol is significantly more effective compared to other proton sources (TEOA, TFE or water, Supplementary Fig. S14). Interestingly, acetonitrile provided even better performances compared to DMF and DMSO in terms of reaction rate, as the plateau was reached within 27 min (Supplementary Fig. S15). The blue light intensity of commercially available Kessil LED lamps has been evaluated and the use of higher intensity allowed the full CO₂-to-CO conversion in only 7 min (Supplementary Fig. S16). Gas chromatography monitoring of the reaction headspace further confirmed these results (Supplementary Figs. S21 and 22). Interruption of the light irradiation by a series of dark/light cycles, showed that the catalyst is still active and the reduction proceeds after short pauses (Supplementary Fig. S11). Unfortunately, attempts to recycle the photocatalytic set-up by recharging the reactor with additional [13C]CO2 after the first run were unsuccessful.

These results revealed that a significant enhancement of the CO₂-to-CO conversion (up to 83% of [¹³C]1, over two steps) was achieved when phenol was used as a proton source instead of water (Fig. 2D). A prior electrocatalytic evaluation of the catalytic system has also shown that for a CO₂-purged DMF solution of the Re catalyst, higher catalytic rates were observed when PhOH was used instead of water (Supplementary Figs. S17 and S18). Similar observations have been reported for the electrocatalytic activity in acetonitrile solutions⁴⁵.

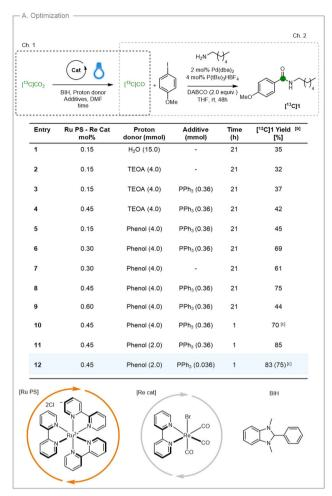
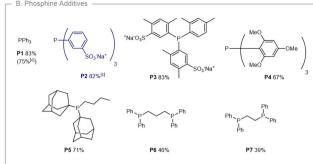


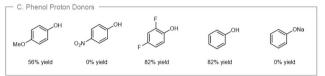
Fig. 2 | **Optimisation of the CO2-to-CO reduction coupled with aminocarbonylation. A** Optimisation of the transformation. See Supplementary Tables 1 and 2, for full experimental details. [a] Ch.1: $[^{13}\text{C}]\text{CO}_2$ (0.365 mmol), BIH (0.78 mmol); DMF, room temperature; Ch.2: 4-iodoanisole (0.724 mmol), n-hexylamine (1.45 mmol), DABCO (1.45 mmol), Pd(dba) $_2$ (2 mol%), P(tBu) $_3$ HBF $_4$ (4 mol%), THF (0.24 M), 25 °C, 48 h. [b] 14 H-NMR yields calculated using 1,3,5-trimethoxybenzene as internal standard. [c] Yield of isolated product. DMF dimethylformamide, THF tetrahydrofuran, BIH 1,3-dimethyl-2-phenylbenzimidazoline, TEOA triethanolamine, PPh $_3$ triphenylphosphine, DABCO 1,4-diazabicyclo[2.2.2]octane, Pd(dba) $_2$ Palladium(0)

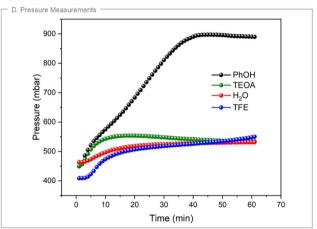
However, the effect of phenol has rarely been documented to improve the activity and CO_2 conversion efficiency of photocatalytic systems involving the Re bipyridine catalysts, where most of the studies use triethanolamine, triethylamine, or water as additives in DMF or ACN^{46-66} . From this optimisation, we found that the most important parameters to influence the CO_2 to CO conversion are the use of phenol as proton donor, the stoichiometry of phenol and the increase of the catalyst loading from 0.15 mol% to 0.45 mol%.

Mechanistic studies

To build a more comprehensive picture and to understand the origin of the beneficial effect of phenol, we combined thermodynamic data (redox potentials) obtained from electrochemical experiments and DFT calculations reported in the literature, along with known pK_a values, kinetic rate constants, and solubility constants of the gases (CO₂ and CO), to implement a reaction-model-based kinetic simulation (Supplementary pages 33–37). The relevance of these simulation results was experimentally validated by monitoring the pressure changes in the headspace during the photocatalytic reduction of CO₂, which gives a direct access to a time-resolved CO production profile (Fig. 3a).







bis(dibenzylideneacetone), P(tBu)₃HBF₄ Tri-tert-butylphosphine tetrafluoroborate. **B** Screening of phosphine additives: conditions reported in *Entry 12* (**A**) were used (0.036 mmol). **C** Screening of phenol proton donors: phosphine **P2** was used (0.036 mmol). **D** Pressure measurements relating to the rate of CO formation. Conditions: [¹³C]CO₂ (0.40 mmol), BIH (0.87 mmol); proton source (2.22 mmol); **Ru PS** (0.45 mol%); **Re cat** (0.45 mol%) in DMF. The reaction mixture was stirred at room temperature under blue light irradiation (low intensity) for 1 h. TEOA triethanolamine, TFE trifluoroethanol.

Our proposed mechanism for the photocatalytic CO₂-to-CO reduction is depicted in Fig. 3d. Using transient absorption spectroscopy, we have previously shown that the catalytically active species (**Re**⁻) is generated by two successive electron transfers²⁰. The first one comes from the reduced Ru photosensitizer (the formal Rul), to form the singly-reduced Re (Re) catalyst (Reaction 3 in Fig. 3d), and the second one from the highly reducing BI' radical (Reaction 4) formed during the photo-induced first steps (Reactions B and C)⁶⁷. The next steps (Reactions 5-11) are mainly based on reported DFT calculations^{68,69}. In Reaction 5, the catalytically active species Re⁻ is nucleophilic enough to react with CO₂ and form a **ReCO₂** intermediate which undergoes a first protonation (Reaction 6) to give ReCO₂H followed by an electron transfer step (Reaction 7) to yield ReCO₂H⁻. These last two steps are considered to be fast and precede a 'dehydroxylation' reaction, which is the rate-limiting step of the catalytic system. A proton can 'dehydroxylate' the **ReCO₂H**⁻ intermediate to form water (Reaction 8), or another CO₂ substrate can 'dehydroxylate' this intermediate to form bicarbonate (Reaction 9). We believe that the latter is the critical step for the CO₂-to-CO conversion efficiency. Indeed, in the presence of water, the carbonic acid (H₂CO₃) produced by the equilibrium between water and CO₂ (Reaction 10) can be a

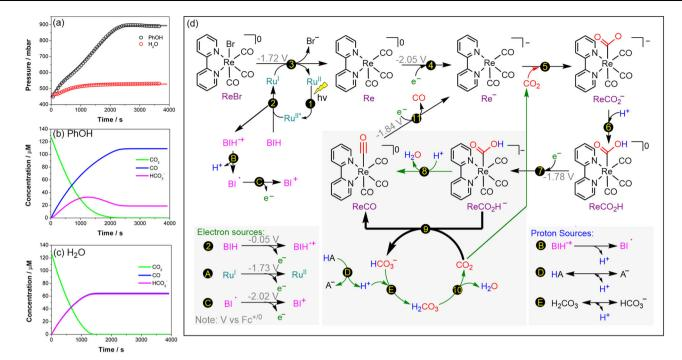


Fig. 3 | **Mechanistic investigation. a** Experimental pressure reading (circles) during the photocatalytic reduction of CO_2 to CO from Ch.1 containing 0.57 mM **Ru PS**, 0.57 mM **Re cat**, 279 mM BlH, 12.7 mM sodium phosphinidynetris(benzene sulfonate) and 712 mM phenol (or H_2O) in dimethylformamide, irradiated using a Blue LED lamp (irradiance of 117 W m⁻²). Fitted simulated pressure data (solid line) is shown based on a reaction-model-based kinetic simulation. Concentration profiles

of CO, CO₂, and HCO₃⁻ are shown based on the results of the kinetics simulation (see Supplementary pages 28–38) distinguishing the effect of adding $\bf b$ phenol or $\bf c$ water to the photocatalytic solution. $\bf d$ Proposed photocatalytic cycle for the Ru-Re bimolecular system on which the kinetic simulation is based upon. Effect of water as proton source is indicated in thick black arrows accumulating bicarbonate while the changes when phenol is used is indicated in green arrows.

source of proton (consequently producing bicarbonate as shown in Reaction E), and together with Reaction 9 can generate another equivalent of HCO₃⁻. This explains the low CO₂-to-CO conversion observed initially in presence of water because, virtually, 50% of CO₂ is converted to HCO₃⁻ (Fig. 3c). By using phenol as a proton source in the catalytic system, the HCO₃⁻ can be recycled back to H₂CO₃ (Reaction E) then to CO₂ (Reaction 10). It is worth mentioning that both the simulation and the pressure monitoring experiment show two distinct kinetic processes in presence of phenol, i.e., the first 20 min where the CO₂ originally introduced in the reaction is consumed and the second phase where the CO₂ recycled from bicarbonate is consumed (Fig. 3b). Phenol also plays a direct role as a proton donor in Reactions 8 and D, as further shown in Supplementary Fig. S24. In the absence of phenol, the concentration of the HCO₃⁻ formed in the first phase remains unchanged (Fig. 3c). In the last step (Reaction 11), one more electron transfer (possibly coming from Reaction C) is needed to release the CO and regenerate the active species Re-.

Substrate scope

Next, we attempted to apply this technology for the direct preparation of high-value ¹³C-isotopically labeled compounds exploiting the effective ex situ generation of [¹³C]CO (Fig. 4). Aminocarbonylation gives access to a straightforward synthesis of amides by using a substoichiometric amount of carbon monoxide (Fig. 4A). Combinations of (hetero)aryl iodides and alkyl amines allowed the preparation of amides containing relevant motifs, such as morpholine, piperidine and more sterically hindered adamantyl in good yields from [¹³C]CO₂ (compounds [¹³C]1-6). When higher stoichiometry of [¹³C]CO₂ was used (0.6 mmol), the isolated yield of amide [¹³C]6 increased from 53% to 65%. A visible-light-enabled aminocarbonylation of alkyl iodide was attempted, as well. This non-optimised result allowed observing the labeled amide [¹³C]3b in 18% yield in the reaction crude. Using alcohol as a nucleophilic partner, a series of ¹³C-labeled esters was synthesized.

In the two-chamber system, the coupling reaction catalyzed by Pd(dba)₂ and CataCXium-A gave lower yields when aryl bromides were used (compounds [¹³C]7-9, 27–35%)⁷⁰. On the other hand, with (hetero) aryl iodides improved yields were observed and compounds [¹³C] 10–13 could be isolated in 64 to 75% yields.

As aldehydes are versatile functional groups in organic synthesis and found even as active pharmaceutical ingredients⁷¹, we explored whether this technology could be used to access them through a reductive carbonylation. By applying a reported protocol in combination with our photoreduction, it was possible to obtain benzaldehydes **14–19** (Fig. 4C)⁷². Notwithstanding the volatility issue encountered for some products, we were able to prepare a set of aldehydes using [13C]CO as limiting reagent (compounds [13C]14-16). For compounds [13C]17-19, excess of [13C]CO was utilized in order to obtain satisfactory yields. Carbonylative Suzuki-Miyaura coupling was also explored for preparing nonsymmetrical benzophenones (Fig. 4D)⁷³. Compounds [13C]20-25 were isolated in 34 to 91% yields applying slightly modified conditions with respect to the literature. In particular, the presence of PPh₃ favored the carbonylative process, thus reducing classical noncarbonylative Suzuki-Miyaura coupling. Once more, with higher stoichiometry of [13C]CO₂ (0.6 mmol), the isolated yield of [13C]21 increased from 34% to 88%. Interestingly, the presence of aryl chlorides was tolerated under different coupling conditions (see products [13C]15 and [13C]24). When we attempted replacing aryl iodides with the corresponding aryl chlorides, no desired product was observed (see SI for details).

The emergence of Carbon Isotope Exchange (CIE)^{74,75} provided a paradigm change in the preparation of carbon-labeled molecules⁷⁶⁻⁸¹. The work by Gauthier and co-workers is particularly attractive in this area⁸². Utilizing acyl chlorides and palladium catalysis under [¹³C]CO atmosphere, the corresponding carboxylic acids were obtained without the need for time-consuming syntheses of precursors. By adapting our photocatalytic CO₂-to-CO conversion, we could directly access

I13C19, 27%; B = benzofuran-3-vl, X= Br

[13C]10, 69%; R = piperidin-1-yl, X= I

[¹³C]22, 55%

[13C]25, 49%

(X = I)

Ru (Re)

[¹³C]13, 73%

(X = I)

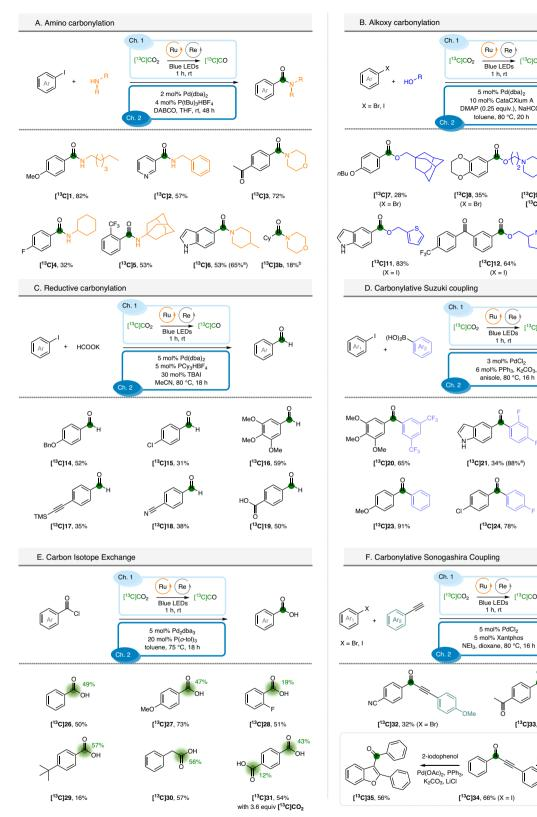


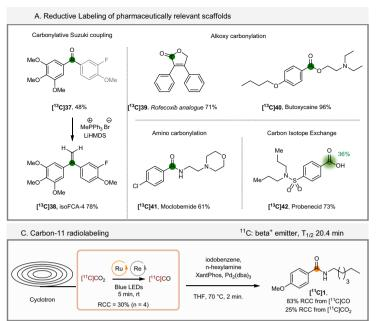
Fig. 4 | Investigation of the scope of the photocatalytic CO_2 -to-CO conversion. Green colored circles and numbers denote the positions of the carbon atoms labeled and the percent incorporation of the carbon isotope. See Supplementary pages 40-45. Conditions in Ch1, for A, B, C, E, F: [13C]CO2 (0.36 mmol), BIH (0.87 mmol, 2.4 equiv.); phenol (2.0 mmol, 5.5 equiv.); Ru PS (0.45 mol%, 1.62 μmol); Re(CO)₃(bpy)Br Re cat (0.45 mol%, 1.62 μmol), phosphine P2 (0.036 mmol, 0.1 equiv.) in ACN. Conditions in Ch1, for \mathbf{D} : [13 C]CO $_2$ (0.44 mmol), BIH (0.95 mmol, 2.12

equiv.); phenol (2.44 mmol, 5.5 equiv.); Ru PS (0.45 mol%, 1.95 μ mol); Re(CO) $_3$ (bpy) Br Re cat (0.45 mol%, 1.95 μ mol), phosphine P2 (0.044 mmol, 0.1 equiv.) in ACN. ^aConditions in Ch1: [¹³C]CO₂ (0.60 mmol), BIH (1.56 mmol, 2.60 equiv.); phenol (4.0 mmol, 6.6 equiv.); Ru PS (0.54 mol%, 3.3 μmol); Re(CO)₃(bpy)Br Re cat (0.53 mol%, 3.2 μmol), phosphine P2 (0.072 mmol, 0.12 equiv.) in ACN. bSee Supplementary page 94.

[13C]33, 32% (X = I)

PhNHNH₂

[¹³C]36, 73%



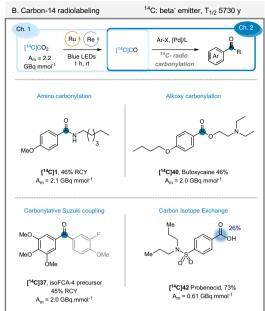


Fig. 5 | Application of the photocatalytic CO₂-to-CO conversion to ¹³C, ¹⁴C and ¹¹C carbonylation. A Labeling of pharmaceutically relevant scaffolds. B Carbon-14 radiolabeling. C Carbon-11 radiolabeling. See Supplementary pages 86–109, for

detailed conditions. Blue-colored circles and numbers denote the positions of the $\rm ^{14}C$ atoms labeled and the percent incorporation of the isotope. Orange-colored circles denote the positions of the $\rm ^{11}C$ atoms labeled.

isotopically enriched carboxylic acids (Fig. 4E). Benzoic acids [¹³C] **26–29** were isolated in moderate to good yields, in 19 to 50% isotopic enrichments (i.e., ¹³C/(¹³C+¹²C) ratios). Phenyl acetic acid [¹³C]**30** was also obtained in a similar degree of efficiency and finally, terephthalic acid [¹³C]**31** was isolated in 43% single ¹³C-labeled and 12% double ¹³C-labeled form.

Further, we wished to implement a carbonylative Sonogashira coupling protocol (Fig. 4F). This key transformation generates synthetically useful ynones, starting from aryl halides and alkynes, whose reactivity is suitable for the construction of biologically active heterocycles. In presence of a catalytic amount of PdCl₂ (5 mol%) and Xantphos (5 mol%), compounds [¹³C]32–34 were isolated in 32 to 66% yield. Ynone [¹³C]34 was further converted into the benzofuran derivative [¹³C]35, by means of an efficient *one-pot* procedure starting from *o*-iodophenol, and the pyrazole [¹³C]36, which enabled the insertion of the carbon tag in the heterocycle core.

Having established the versatility of the photocatalytic CO₂-to-CO reduction over multiple carbonylative transformations (Fig. 4), we looked into the application to the labeling of biologically active molecules. **isoFCA-4** [¹³C]38 (Fig. 5A), an antimitotic agent developed by the group of Alami⁸³, was prepared in two steps with an overall 37% yield, using a carbonylative Suzuki coupling and subsequent Wittig olefination. The Rofecoxib analogue [¹³C]39 was synthesized by an intramolecular alkoxycarbonylation in 71% yield, while the intermolecular coupling reaction allowed to isolate Butoxycaine [¹³C]40 in 96% yield and Moclobemide [¹³C]41 in 61% yield. Finally, we carried out a CIE on a Probenecid [¹³C]42 starting from the corresponding unlabeled acid with a good 36% isotopic enrichment observed.

Radiolabeling with carbon-14 and carbon-11

To assess the importance of the photocatalytic CO₂-to-CO conversion in the field of radiochemistry, we next explored its application to ¹⁴C carbonylation reactions. While this step (i.e., switching from stable labeled ¹³C to radioactive beta emitter ¹⁴C) might look trivial, the inherent electron emission of the isotope might trigger fast covalent bond cleavage (i.e., radiolysis). The fact that [¹⁴C]CO undergoes radiolysis is an emblematic example^{28,29}. Furthermore, differences in

reactivity between stable ^{12}C - and ^{14}C -labeled compounds has been reported. In 1986, Parker made the hypothesis that, "if a chemical reaction can proceed by two or more pathways, where one involves the participation of free radicals, the latter might be favored, when a high molar activity radiolabeled species is involved"⁸⁴. Consequently, the application of this photocatalytic procedure provided a high degree of uncertainty. When the standard conditions were applied to the model amide, the desired amide [^{14}C]1 could be isolated in 46% radiochemical yield (RCY) and high molar activity (A_m) of 2.1 GBq mmol $^{-1}$. This straightforward generation of [^{14}C]2O was further showcased by the preparation of Butoxycaine [^{14}C]40 and the isoFCA-4 precursor [^{14}C]37, both of them isolated in high A_m . Finally, CIE on Probenecid allowed to isolate the labeled drug [^{14}C]42 in 73% yield and 37% IE ($A_m = 0.61\,\text{GBq}\,\text{mmol}^{-1}$).

At last, a proof-of-concept on 11C-photocarbonylation was realized on a Synthra module, to demonstrate the feasibility of the automation of the reaction and, therefore, the applicability to the synthesis of radiotracers for PET imaging studies. Cyclotronproduced [11C]CO₂ was photochemically converted into [11C]CO within only 5 min under mild conditions compared to the standard methods reported in the literature³⁴, and with a conversion of 30% (n=4) comparable to the recent method described by Bongarzone et al.^{36,38,39} using the disilane strategy. The separation of [11C]CO and unreacted [11C]CO2 was easily realized by means of an Ascarite® column. Subsequent palladium-catalyzed aminocarbonylation afforded the desired compound [11C]1 in 83% conversion from [11C]CO and 25% from $[^{11}C]CO_2$ (n = 3) within only 2 min. Despite the presence of "cold" [12C]CO in the reaction mixture coming from the Re catalyst, [11C]1 was obtained in good molar activity of 30 GBq/µmol, as a consequence of the high-yielding process. These results demonstrate that the scope of this photoreduction-carbonylation process can be expanded to the preparation of ¹¹C PET tracers for in vivo imaging.

In conclusion, we have reported an effective phototocatalytic approach to enable the full CO₂-to-CO reduction within minutes and the direct use of the produced CO in different types of carbonylation reactions. The versatility of this reaction manifold has also shown its potential in the easier and straightforward preparation of radiotracers,

which is nowadays essential in the field of human health, such as diagnosis and drug and agrochemical developments. The optimisation of this transformation has been rationalized using reaction-model-based kinetic simulations implementing photophysical and electrochemical data. The overall process has allowed the labeling of a structurally diverse library of derivatives including, amides, ester, ketones, aldehydes and carboxylic acids in one single step from CO₂. This technology opens up new opportunities for the direct access to ¹¹C- and ¹⁴C-labeled pharmaceuticals from their primary isotopic sources [¹¹C]CO₂ and [¹⁴C]CO₂.

Methods

General procedure for catalytic for the [13C]CO₂ photoreduction In a two-chamber reaction, a suspension of Ru(bpy)₃Cl₂.6H₂O stock solution (1.20 mL, 1.34 mM), Re(CO)₃(bpy)Br stock solution (0.81 mL, 1.98 mM), ACN (0.8 mL), BIH (175 mg, 0.78 mmol), phosphine P2 (20.5 mg, 0.036 mmol), phenol (188 mg, 2.0 mmol) were transferred into Chamber 1 with a Pasteur pipette. The chambers were sealed with a screwcap fitted with a Teflon®. The adaptor was then connected to the RC Tritec® system. The solution in Chamber 1 was frozen with a liquid nitrogen bath and the chambers were degassed with vacuum pump connected with RC Tritec manifold for 10 min The stopcock was closed between the two chambers. [13C]CO2 (365 µmol) was then loaded into Chamber 1 using the RC Tritec® system and the stopcock was closed between Chamber 1 and the adaptor. The loaded Two-Chamber Glassware was then disconnected from the RC Tritec® system and the suspension was warmed to room temperature. Chamber 1 was placed ca. 2 cm away from a 40 W A160WE Tuna Blue Kessil® LED lamp and photo-irradiated with the lower light intensity for 1 h. The [13C]CO produced is then used in the carbonylation reaction in Chamber 2.

Data availability

All data supporting the findings of this study are available within the article and its Supplementary Information. Details about materials and methods, experimental procedures, characterization data, and NMR spectra are available in the Supplementary Information.

References

- Balch, J. K. et al. Warming weakens the night-time barrier to global fire. Nature 602, 442–448 (2022).
- Ouyang, Z. et al. Albedo changes caused by future urbanization contribute to global warming. Nat. Commun. 13, 3800 (2022).
- Carnicer, J. et al. Global warming is shifting the relationships between fire weather and realized fire-induced CO₂ emissions in Europe. Sci. Rep. 12, 10365 (2022).
- Habisreutinger, S. N., Schmidt-Mende, L. & Stolarczyk, J. K. Photocatalytic reduction of CO₂ on TiO₂ and other semiconductors. Angew. Chem. Int. Ed. 52, 7372–7408 (2013).
- White, J. L. et al. Light-driven heterogeneous reduction of carbon dioxide: photocatalysts and photoelectrodes. Chem. Rev. 115, 12888–12935 (2015).
- 6. Wang, W.-H., Himeda, Y., Muckerman, J. T., Manbeck, G. F. & Fujita, E. $\rm CO_2$ hydrogenation to formate and methanol as an alternative to photo- and electrochemical $\rm CO_2$ reduction. *Chem. Rev.* **115**, 12936–12973 (2015).
- 7. Zhang, Z. et al. Lactamization of $\rm sp^2$ C–H Bonds with $\rm CO_2$: transition-metal-free and redox-neutral. *Angew. Chem. Int. Ed.* **55**, 7068–7072 (2016).
- Song, L. et al. CO₂ = CO + [O]: recent advances in carbonylation of C-H bonds with CO₂. Chem. Commun. 56, 8355–8367 (2020).
- Song, L. et al. Catalytic lactonization of unactivated aryl C-H bonds with CO₂: experimental and computational investigation. *Org. Lett.* 20, 3776–3779 (2018).

- 10. Jin, S., Hao, Z., Zhang, K., Yan, Z. & Chen, J. Advances and challenges for the electrochemical reduction of CO_2 to CO: from fundamentals to industrialization. *Angew. Chem. Int. Ed.* **60**, 20627–20648 (2021).
- Zhao, K. & Quan, X. Carbon-based materials for electrochemical reduction of CO₂ to C₂₊ oxygenates: recent progress and remaining challenges. ACS Catal. 11, 2076–2097 (2021).
- Kumagai, H., Tamaki, Y. & Ishitani, O. Photocatalytic systems for CO₂ reduction: metal-complex photocatalysts and their hybrids with photofunctional solid materials. Acc. Chem. Res. 55, 978–990 (2022).
- Wang, Y., Chen, E. & Tang, J. Insight on reaction pathways of photocatalytic CO₂ conversion. ACS Catal. 12, 7300-7316 (2022).
- Fujita, E. Photochemical carbon dioxide reduction with metal complexes. Coord. Chem. Rev. 185-186, 373–384 (1999).
- 15. Said, R. B., Kolle, J. M., Essalah, K., Tangour, B. & Sayari, A. A unified approach to CO_2 -amine reaction mechanisms. *ACS Omega* **5**, 26125–26133 (2020).
- Spietz, T. et al. Density correlation of carbonated amine solvents for CO₂ loading determination. Asia-Pac. J. Chem. Eng. 13, e2248 (2018)
- 17. Xia, Y.-S. et al. Tandem utilization of CO_2 photoreduction products for the carbonylation of aryl iodides. *Nat. Commun.* **13**, 2964 (2022).
- 18. Sang, R. et al. A practical concept for catalytic carbonylations using carbon dioxide. *Nat. Commun.* **13**, 4432 (2022).
- He, X., Cao, Y., Lang, X.-D., Wang, N. & He, L.-N. Integrative photoreduction of CO₂ with subsequent carbonylation: photocatalysis for reductive functionalization of CO₂. ChemSusChem 11, 3382–3387 (2018).
- Gotico, P. et al. Visible-light driven reduction of CO₂ to CO and its subsequent valorization in carbonylation chemistry and ¹³C isotope labeling. ChemPhotoChem 2, 715–719 (2018).
- Ponsard, L. et al. Coupling electrocatalytic CO₂ reduction with thermocatalysis enables the formation of a lactone monomer. ChemSusChem 14, 2198–2204 (2021).
- Peng, J.-B., Wu, F.-P. & Wu, X.-F. First-row transition-metal-catalyzed carbonylative transformations of carbon electrophiles. *Chem. Rev.* 119, 2090–2127 (2019).
- Wu, L. et al. Palladium-catalyzed carbonylative transformation of C(sp³)-X bonds. ACS Catal. 4, 2977–2989 (2014).
- 24. Liu, Y., Chen, Y.-H., Yi, H. & Lei, A. An update on oxidative C-H carbonylation with CO. ACS Catal. 12, 7470–7485 (2022).
- Peng, J.-B., Geng, H.-Q. & Wu, X.-F. The chemistry of CO: carbonylation. *Chem* 5, 526–552 (2019).
- Friis, S. D., Lindhardt, A. T. & Skrydstrup, T. The development and application of two-chamber reactors and carbon monoxide precursors for safe carbonylation reactions. Acc. Chem. Res. 49, 594–605 (2016).
- 27. McInteer, B. B. Isotope separation by distillation: design of a carbon-13 plant. Sep. Sci. Technol. **15**, 491–508 (1980).
- 28. Hardy, R. J., Sheppard, J. C. & Campbell, M. J. Radiochemically ultrapure ¹⁴CO. *Int. J. Appl. Radiat. Isot.* **35**, 1071–1072 (1984).
- 29. Edwin Hargraves, H., Lashford, A. G., Rees, A. T. & Roughley, B. S. The radiolysis of [14C]carbon monoxide. *J. Label. Compd. Radiopharm.* **50**, 435–436 (2007).
- Huston, J. L. & Norris, T. H. Production of radioactive carbon monoxide and phosgene from barium carbonate. *J. Am. Chem. Soc.* 70, 1968–1969 (1948).
- Melville, D. B., Pierce, J. G. & Partridge, C. W. H. The preparation of C14-labeled biotin and a study of its stability during carbon dioxide fixation. J. Biol. Chem. 180, 299–305 (1949).
- Elmore, C. S., Dean, D. C., DeVita, R. J. & Melillo, D. G. Synthesis of two non-peptidyl GnRH receptor antagonists via [14C]carbonylation. J. Label. Compd. Radiopharm. 46, 993–1000 (2003).

- 33. Lindhardt, A. T. et al. 14-Carbon monoxide made simple—novel approach to the generation, utilization, and scrubbing of ¹⁴C-carbon monoxide. *J. Label. Compd. Radiopharm.* **55**. 411–418 (2012).
- Eriksson, J., Antoni, G., Långström, B. & Itsenko, O. The development of ¹¹C-carbonylation chemistry: a systematic view. *Nucl. Med. Biol.* 92, 115–137 (2021).
- Taddei, C. & Pike, V. W. [¹¹C]Carbon monoxide: advances in production and application to PET radiotracer development over the past 15 years. *EJNMMI Radiopharm. Chem.* 4, 25 (2019).
- Taddei, C., Bongarzone, S. & Gee, A. D. Instantaneous conversion of [¹¹C]CO₂ to [¹¹C]CO via fluoride-activated disilane species. *Chem. Eur. J.* 23, 7682–7685 (2017).
- Nordeman, P. et al. Rapid and efficient conversion of ¹¹CO₂ to ¹¹CO through silacarboxylic acids: applications in Pd-mediated carbonylations. Chem. Eur. J. 21, 17601–17604 (2015).
- Taddei, C., Bongarzone, S., Haji Dheere, A. K. & Gee, A. D. [¹¹C]CO₂ to [¹¹C]CO conversion mediated by [¹¹C]silanes: a novel route for [¹¹C] carbonylation reactions. *Chem. Commun.* 51, 11795–11797 (2015).
- 39. Anders, D. A., Bongarzone, S., Fortt, R., Gee, A. D. & Long, N. J. Electrochemical ["C]CO₂ to ["C]CO conversion for PET imaging. *Chem. Commun.* **53**, 2982–2985 (2017).
- Lee, Y.-M. et al. Direct oxygen atom transfer versus electron transfer mechanisms in the phosphine oxidation by nonheme Mn(iv)-oxo complexes. Chem. Commun. 53, 9352–9355 (2017).
- Avenier, F. et al. Photoassisted generation of a dinuclear iron(III) peroxo species and oxygen-atom transfer. *Angew. Chem. Int. Ed.* 52, 3634–3637 (2013).
- Kieber-Emmons, M. T. et al. Identification of an "end-on" nickel
 –superoxo adduct, [Ni(tmc)(O2)]⁺. J. Am. Chem. Soc. 128,
 14230–14231 (2006).
- Ison, E. A., Cessarich, J. E., Travia, N. E., Fanwick, P. E. & Abu-Omar, M. M. Synthesis of cationic rhenium(VII) oxo imido complexes and their tunability towards oxygen atom transfer. *J. Am. Chem. Soc.* 129, 1167–1178 (2007).
- Bortolato, T., Cuadros, S., Simionato, G. & Dell'Amico, L. The advent and development of organophotoredox catalysis. *Chem. Commun.* 58, 1263–1283 (2022).
- Wong, K.-Y., Chung, W.-H. & Lau, C.-P. The effect of weak Brönsted acids on the electrocatalytic reduction of carbon dioxide by a rhenium tricarbonyl bipyridyl complex. J. Electroanal. Chem. 453, 161–170 (1998).
- Hawecker, J., Lehn, J.-M. & Ziessel, R. Photochemical and electrochemical reduction of carbon dioxide to carbon monoxide mediated by (2,2'-bipyridine)tricarbonylchlororhenium(I) and related complexes as homogeneous catalysts. *Helv. Chim. Acta* 69, 1990–2012 (1986).
- Kutal, C., Corbin, A. J. & Ferraudi, G. Further studies of the photoinduced reduction of carbon dioxide mediated by tricarbonylbromo(2,2'-bipyridine)rhenium(I). Organometallics 6, 553–557 (1987).
- Lehn, J.-M. & Ziessel, R. Photochemical reduction of carbon dioxide to formate catalyzed by 2,2t-bipyridine- or 1,10-phenanthrolineruthenium(II) complexes. J. Organomet. Chem. 382, 157–173 (1990).
- Hori, H., Johnson, F. P. A., Koike, K., Ishitani, O. & Ibusuki, T. Efficient photocatalytic CO₂ reduction using [Re(bpy) (CO)₃{P(OEt)₃}]⁺.
 J. Photochem. Photobiol. A 96, 171–174 (1996).
- 50. Tsubaki, H. et al. Control of photochemical, photophysical, electrochemical, and photocatalytic properties of rhenium(I) complexes using intramolecular weak interactions between ligands. *J. Am. Chem.* Soc. **127**, 15544–15555 (2005).
- Kurz, P., Probst, B., Spingler, B. & Alberto, R. Ligand variations in [ReX(diimine)(CO)₃] complexes: effects on photocatalytic CO₂ reduction. Eur. J. Inorg. Chem. 2006, 2966–2974 (2006).

- Takeda, H., Koike, K., Inoue, H. & Ishitani, O. Development of an efficient photocatalytic system for CO₂ reduction using rhenium(I) complexes based on mechanistic studies. J. Am. Chem. Soc. 130, 2023–2031 (2008).
- Schneider, J. et al. Photochemistry and photophysics of a Pd(II) metalloporphyrin: Re(I) tricarbonyl bipyridine molecular dyad and its activity toward the photoreduction of CO₂ to CO. *Inorg. Chem.* 50, 11877–11889 (2011).
- Gholamkhass, B. et al. Architecture of supramolecular metal complexes for photocatalytic CO₂ reduction: ruthenium-rhenium biand tetranuclear complexes. *Inorg. Chem.* 44, 2326–2336 (2005).
- Sato, S., Koike, K., Inoue, H. & Ishitani, O. Highly efficient supramolecular photocatalysts for CO₂ reduction using visible light. *Photochem. Photobiol. Sci.* 6, 454–461 (2007).
- 56. Bian, Z.-Y. et al. Synthesis and properties of a novel tripodal bipyridyl ligand tb-carbinol and its Ru(II)–Re(I) trimetallic complexes: investigation of multimetallic artificial systems for photocatalytic CO₂ reduction. *Dalton Trans.* 6, 983–993 (2009).
- Koike, K., Naito, S., Sato, S., Tamaki, Y. & Ishitani, O. Architecture of supramolecular metal complexes for photocatalytic CO₂ reduction: III: effects of length of alkyl chain connecting photosensitizer to catalyst. J. Photochem. Photobiol. A 207, 109–114 (2009).
- 58. Tamaki, Y. et al. Development of highly efficient supramolecular CO₂ reduction photocatalysts with high turnover frequency and durability. *Faraday Discuss.* **155**, 115–127 (2012).
- Meister, S., Reithmeier, R. O., Ogrodnik, A. & Rieger, B. Bridging efficiency within multinuclear homogeneous catalysts in the photocatalytic reduction of carbon dioxide. *ChemCatChem* 7, 3562–3569 (2015).
- Andrade, G. A., Pistner, A. J., Yap, G. P. A., Lutterman, D. A. & Rosenthal, J. Photocatalytic conversion of CO₂ to CO using rhenium bipyridine platforms containing ancillary phenyl or BODIPY moieties. ACS Catal. 3, 1685–1692 (2013).
- Kato, E., Takeda, H., Koike, K., Ohkubo, K. & Ishitani, O. Ru(ii)-Re(i) binuclear photocatalysts connected by -CH₂XCH₂- (X = O, S, CH₂) for CO₂ reduction. *Chem. Sci.* 6, 3003–3012 (2015).
- Matlachowski, C., Braun, B., Tschierlei, S. & Schwalbe, M. Photochemical CO₂ reduction catalyzed by phenanthroline extended tetramesityl porphyrin complexes linked with a rhenium(I) tricarbonyl unit. *Inorg. Chem.* 54, 10351–10360 (2015).
- Frayne, L. et al. Photo- and electrochemical properties of a CO₂ reducing ruthenium-rhenium quaterpyridine-based catalyst. ChemPhotoChem 2, 323–331 (2018).
- 64. Cheung, P. L., Kapper, S. C., Zeng, T., Thompson, M. E. & Kubiak, C. P. Improving photocatalysis for the reduction of CO₂ through non-covalent supramolecular assembly. *J. Am. Chem. Soc.* 141, 14961–14965 (2019).
- Hameed, Y., Berro, P., Gabidullin, B. & Richeson, D. An integrated Re(i) photocatalyst/sensitizer that activates the formation of formic acid from reduction of CO₂. Chem. Commun. 55, 11041–11044 (2019).
- Liyanage, N. P. et al. Photochemical CO₂ reduction with mononuclear and dinuclear rhenium catalysts bearing a pendant anthracene chromophore. *Chem. Commun.* 55, 993–996 (2019).
- Smieja, J. M. et al. Kinetic and structural studies, origins of selectivity, and interfacial charge transfer in the artificial photosynthesis of CO. Proc. Natl Acad. Sci. USA 109, 15646–15650 (2012).
- Keith, J. A., Grice, K. A., Kubiak, C. P. & Carter, E. A. Elucidation of the selectivity of proton-dependent electrocatalytic CO₂ reduction by fac-Re(bpy)(CO)₃Cl. J. Am. Chem. Soc. 135, 15823–15829 (2013).
- Riplinger, C., Sampson, M. D., Ritzmann, A. M., Kubiak, C. P. & Carter, E. A. Mechanistic contrasts between manganese and rhenium bipyridine electrocatalysts for the reduction of carbon dioxide. J. Am. Chem. Soc. 136, 16285–16298 (2014).

- 70. Hermange, P. et al. Ex situ generation of stoichiometric and substoichiometric ¹²CO and ¹³CO and its efficient incorporation in palladium catalyzed aminocarbonylations *J. Am. Chem.* Soc. **133**, 6061–6071 (2011).
- Gampe, C. & Verma, V. A. Curse or cure? A perspective on the developability of aldehydes as active pharmaceutical ingredients. J. Med. Chem. 63, 14357–14381 (2020).
- Korsager, S., Taaning, R. H., Lindhardt, A. T. & Skrydstrup, T. Reductive carbonylation of aryl halides employing a two-chamber reactor: a protocol for the synthesis of aryl aldehydes including ¹³C-and D-isotope labeling. J. Org. Chem. 78, 6112–6120 (2013).
- He, X., Cao, Y., Lang, X.-D., Wang, N. & He, L.-N. Integrative photoreduction of CO₂ with subsequent carbonylation: photocatalysis for reductive functionalization of CO₂. ChemSusChem 11, 3382–3387 (2018).
- Babin, V., Taran, F. & Audisio, D. Late-stage carbon-14 labeling and isotope exchange: emerging opportunities and future challenges. JACS Au 2, 1234–1251 (2022).
- Labiche, A., Malandain, A., Molins, M., Taran, F. & Audisio, D. Modern strategies for carbon isotope exchange. *Angew. Chem. Int. Ed.* e202303535 (2023).
- Destro, G. et al. Transition-metal-free carbon isotope exchange of phenyl acetic acids. Angew. Chem. Int. Ed. 59, 13490–13495 (2020).
- Babin, V. et al. Photochemical strategy for carbon isotope exchange with CO₂. ACS Catal. 11, 2968–2976 (2021).
- Kong, D. et al. Fast carbon isotope exchange of carboxylic acids enabled by organic photoredox catalysis. J. Am. Chem. Soc. 143, 2200–2206 (2021).
- 79. Feng, M. et al. Direct carbon isotope exchange of pharmaceuticals via reversible decyanation. *J. Am. Chem. Soc.* **143**, 5659–5665 (2021).
- Kingston, C. et al. Direct carbon isotope exchange through decarboxylative carboxylation. J. Am. Chem. Soc. 141, 774–779 (2019).
- Kong, D., Moon, P. J., Lui, E. K. J., Bsharat, O. & Lundgren, R. J. Direct reversible decarboxylation from stable organic acids in dimethylformamide solution. Science 369, 557–561 (2020).
- Gauthier, D. R., Rivera, N. R., Yang, H., Schultz, D. M. & Shultz, C. S. Palladium-catalyzed carbon isotope exchange on aliphatic and benzoic acid chlorides. *J. Am. Chem. Soc.* **140**, 15596–15600 (2018).
- 83. Hamze, A. et al. Synthesis, biological evaluation of 1,1-diarylethylenes as a novel class of antimitotic agents. *ChemMedChem* **4**, 1912–1924 (2009).
- Parker, D. G. in Proceedings of the Second International Symposium.
 491–496 (Elsevier, Kansas City, Missouri, 1985).

Acknowledgements

This work was supported by the French National Research Agency (CHARMMMAT, ANR-11-LABX-0039; fellowships to S.M.), CNRS, University Paris-Saclay the International Isotope Society—European Division (IIS-ED), the European Union's Horizon 2020 research and innovation

program under the European Research Council (ERC-2019-COG—864576) and Marie Sklodowska-Curie (GA N°675071). The authors thank A. Goudet, S. Lebrequier and D.-A. Buisson (DRF-JOLIOT-SCBM, CEA) for the excellent analytical support.

Author contributions

S.M. optimised the CO₂-to-CO reduction prepared the manuscript. S.M., A.T., and A.D.V. performed the experiments, synthesized and characterized the molecules, analyzed the data discussed the results. P.G., W.L. carried out the kinetic simulation. F.T. and A.A. discussed the results. O.L. and A.S. performed the carbon-14 labeling. F.C. performed the carbon-11 experiments. A.M. performed the experiments requested over the revision process. D.A. and Z.H. conceived and directed the project and prepared the manuscript.

Competing interests

The authors declare no competing interests.

Additional information

Supplementary information The online version contains supplementary material available at https://doi.org/10.1038/s41467-023-40136-w.

Correspondence and requests for materials should be addressed to Zakaria Halime or Davide Audisio.

Peer review information *Nature Communications* thanks the anonymous reviewers for their contribution to the peer review of this work. A peer review file is available.

Reprints and permissions information is available at http://www.nature.com/reprints

Publisher's note Springer Nature remains neutral with regard to jurisdictional claims in published maps and institutional affiliations.

Open Access This article is licensed under a Creative Commons Attribution 4.0 International License, which permits use, sharing, adaptation, distribution and reproduction in any medium or format, as long as you give appropriate credit to the original author(s) and the source, provide a link to the Creative Commons license, and indicate if changes were made. The images or other third party material in this article are included in the article's Creative Commons license, unless indicated otherwise in a credit line to the material. If material is not included in the article's Creative Commons license and your intended use is not permitted by statutory regulation or exceeds the permitted use, you will need to obtain permission directly from the copyright holder. To view a copy of this license, visit http://creativecommons.org/licenses/by/4.0/.

© The Author(s) 2023