

# Spirulina platensis Provides a Small Advantage in Vertical Jump and Sprint Performance But Does Not Improve Elite Rugby Players' Body Composition

Mehdi Chaouachi, Sandrine Gautier, Yoann Carnot, Nicolas Bideau, Pierrick Guillemot, Yann Moison, Tom Collin, S Vincent, Carole Groussard

### ▶ To cite this version:

Mehdi Chaouachi, Sandrine Gautier, Yoann Carnot, Nicolas Bideau, Pierrick Guillemot, et al.. Spirulina platensis Provides a Small Advantage in Vertical Jump and Sprint Performance But Does Not Improve Elite Rugby Players' Body Composition. Journal of Dietary Supplements, 2021, 18 (6), pp.682-697. 10.1080/19390211.2020.1832639. hal-04224873v1

## HAL Id: hal-04224873 https://hal.science/hal-04224873v1

Submitted on 21 Jan 2021 (v1), last revised 2 Oct 2023 (v2)

**HAL** is a multi-disciplinary open access archive for the deposit and dissemination of scientific research documents, whether they are published or not. The documents may come from teaching and research institutions in France or abroad, or from public or private research centers. L'archive ouverte pluridisciplinaire **HAL**, est destinée au dépôt et à la diffusion de documents scientifiques de niveau recherche, publiés ou non, émanant des établissements d'enseignement et de recherche français ou étrangers, des laboratoires publics ou privés.

1	
r	
3	
4	
2 3 4 5 6 7 8 9 10 11 23 4 5 6 7 8 9 10 11 12 13 14 15 16 17 18 9 20 21 22 23 24 5 26 27 28 9 30 1	
5	
0 7	
/	
8	
9	
10	
11	
12	
13	
14	
15	
16	
17	
18	
19	
20	
20 21	
21	
22	
23	
24	
25	
26	
27	
28	
29	
30	
31	
32	
33	
33	
34	
34 35 36	
36	
37	
38	
39	
40	
41	
42	
42 43	
43 44	
45	
46	
47	
48	
49	
50	
51	
52	
53	
54	
54 55	
56	
57	
58	
59	
60	

2	Spirulina platensis provides a small advantage in vertical jump and sprint
3	performance but does not improve elite rugby players' body composition
4	
5	RUNNING TITLE: Spirulina as an ergogenic nutrient in athletes?
6	<u>Authors:</u> Chaouachi Mehdi <sup>a*</sup> , Gautier Sandrine <sup>a</sup> , Carnot Yoann <sup>b</sup> , Bideau Nicolas <sup>a</sup> , Guillemot
7	Pierrick <sup>ac</sup> , Moison Yann <sup>ab</sup> , Collin Tom <sup>a</sup> , Vincent Sophie <sup>a#</sup> & Groussard Carole <sup>a#</sup>
8	
9	<sup>a</sup> Univ-Rennes, Laboratoire M2S - UR7470, F-35000 Rennes, France.
10	<sup>b</sup> REC Rugby, 35000 Rennes, France.
11	<sup>c</sup> Univ-Rennes, CHU Rennes 1, service de médecine du sport, F-35000 Rennes, France.
12	<sup>#</sup> both authors contributed equally to the work.
13	
14	* Corresponding author: Chaouachi Mehdi
15	Univ-Rennes, Laboratoire M2S - UR7470, F-35000 Rennes, France,
16	14 Avenue Robert Schuman, 35170 Bruz, France.
17	Email: chaouachimehdi@hotmail.com
18	Tel number: +33 785155469
19	
20	<b>CONFLICT OF INTEREST:</b> The authors declare no conflict of interest with the
21	information contained within this manuscript.
22	

#### ABSTRACT

The present study aimed to examine the effects of Spirulina supplementation on anthropometrical measurements and physical performance in elite rugby players.

Twenty-two elite male Rugby Union players (21-36 years old) volunteered to participate in this study. They were randomly assigned to a Spirulina group (SPI: n = 11), or a placebo group (PLA: n = 11) in a double-blind design. Subjects were supplemented with Spirulina *platensis* (5.7g/d) or Placebo (iso-proteic and caloric) for seven weeks. At baseline (W<sub>0</sub>) and after 7 weeks of supplementation  $(W_7)$ , the same anthropometric measurements and physical performance test battery were performed. These tests included isokinetic leg strength and power, vertical jump, speed, and aerobic fitness assessment. 

For anthropometric data, the fat mass (FM) percentage was significantly reduced in both groups without significant difference between groups. While both groups exhibited significant improvements for SJ, CMJ, 10 and 30-m sprints between W0 and W7, higher percentage improvements with the SPI group did not reach significance. Neither training alone (PLA) nor training associated with spirulina supplementation affected leg maximal strength and power or aerobic fitness. 

Seven weeks of spirulina supplementation in elite rugby players did not improve body composition nor substantially increase physical performance. We only observed a non-significant small advantage in vertical jump and sprint performance in the SPI group. Based on the data from this study, spirulina supplementation has modest effects in elite rugby players during the competitive phase. Further studies are required to verify spirulina supplementation effects among athletes of different sports, age, gender and athletic level with longer durations and higher dosages. 

**KEY WORDS:** Arthrospira, body composition, elite athletes, performance,

supplementation. 

### 49 Introduction

Spirulina (Arthrospira) is a blue-green microalga belonging to the Cyanobacteria class with prokaryotic photosynthetic characteristics [1-4]. The most well-known species of spirulina safe for consumption are Spirulina maxima, Arthrospira fusiformis, and platensis, this last one being the most commonly used species and largely studied in the scientific literature [4, 5]. It's known for its complex chemical makeup including high protein content (50 to 70% of its dry weight), all the essential amino and fatty- acids, and most of the vitamins and minerals [6-8], which confers to spirulina numerous health benefits such as antioxidant, immunomodulatory, anti-inflammatory, anti-cancer and anti-viral activities [1, 8-10].

In recent years, spirulina has been widely used by athletes for these health benefit effects and most of them consume it in the belief it will improve body composition, physical performance and recovery. It was speculated that Chinese and Cuban Olympic teams have consumed spirulina daily for many years to improve performance [2]. Data in the literature is still rare and controversial about spirulina effects on anthropometric parameters and performances in athletes. Indeed, only a few authors investigated the effects of spirulina supplementation on these data in athletes. Concerning anthropometric parameters, in untrained subjects, Miczke et al. [11] and Zeinalian et al. [12] indicated a loss of body mass (BM: -6%) without changes in fat mass (FM). However, Lee et al. [13] and Mazokopakis et al. [14] reported no significant effects on these parameters. In athletes, Milasius et al. [15] reported no significant decrease in BM and FM after supplementation (2.25 g/d) which may suggest no change in lean body mass (LBM) or muscle mass contrary to spirulina assertions. Concerning spirulina effects on performance, Lu et al. [16] studied the effects of three weeks of Arthrospira platensis supplementation (7.5 g/d) in students and reported a significantly increased time to exhaustion during the Bruce protocol test only in the spirulina group. In moderately trained men, Kalafati et al. [17] showed that time to fatigue after a submaximal run was significantly higher after 

spirulina supplementation (6 g/d). Concerning the effects of spirulina consumption on muscular strength, Sandhu et al. [18] examined the effects of eight weeks of spirulina supplementation (2 g/d) in trained and untrained subjects. They reported significant improvements in isometric peak force, average force, and fatigue index due to the use of spirulina for both groups. Therefore, they recommend the use of spirulina as a nutritional supplement by athletes and non-athletes for improving isometric strength and muscle endurance. Recently and contrary to these conclusions, Juszkiewicz et al. [19] showed that spirulina supplementation (1.5 g/d) was not able to enhance the mean power output nor total run time during a 2000-m test on a rowing ergometer with a Polish rowing team. Among the four studies which evaluated the effects of spirulina on physical performance, only one examined elite athletes [19] and they only tested the effect of spirulina on muscle power and not on various physical qualities. In addition to the low level of evidence and the heterogeneity of previous studies concerning the types of the sport involved, the duration and dose of supplementation, to our knowledge, no studies have examined the effects of spirulina supplementation in team-sport athletes although they are known for their widespread use of ergogenic aids [20, 21]. 

Thus, the aim of the present study was to examine the effects of spirulina supplementation on anthropometric measurements and physical performance in elite rugby players. Physical performance evaluation included a complete set of measurements such as leg strength and power, vertical jump, speed, and aerobic fitness. We hypothesized that its high nutritional quality protein content could reduce FM and possibly increase lean body mass (LBM), leading to a greater improvement in performance.

### 95 Materials and methods

The experimental protocol was approved by a local ethics committee (NOD0172, Tours, France
protocol number 2016-A00233-48). The protocol was conducted in compliance with both
Good Clinical Practices and the Declaration of Helsinki. Tests were realized at M2S lab (FINES)

#### **Participants**

Thirty elite male rugby union players belonging to the same French first federal division rugby club (Rennes Étudiants Club « REC ») volunteered to participate in this study. After having completed a clinical examination and medical interview to determine eligibility, only twenty-two participants (21-36 years old) satisfied the following inclusion criteria (being considered healthy in clinical examination, not having any history of surgery and not taking any kind of dietary supplement for the past 3 months). Exclusion criteria included tobacco use, current intake of spirulina, supplements or anti-inflammatory drugs, known chronic diseases and ien allergy to spirulina or any of its components. 

#### Study design

A randomized, double-blind, placebo-controlled design was used. Sealed opaque envelopes numbered in the order of inclusions, with the allocated treatment listed in the envelope, were constructed from the established randomization list. The draw was conducted by a third party who held the codes assigned to the subjects and used for data collection. Participants were assigned to a spirulina group (SPI: n = 11), or a placebo group PLA: n = 11). Participant characteristics are reported in Table 1. 

<< Please insert table 1 here >>

Page 7 of 28

1

2	
3	123
4	
5 6	124
7	
8	125
9	
10 11	126
12	127
13	127
14	128
15 16	120
17	129
18	
19	130
20 21	
22	131
23	
24	132
25 26	
20 27	133
28	174
29	134
30 31	135
32	155
33	136
34	
35	137
36 37	
38	138
39	
40	139
41 42	4.40
43	140
44	141
45 46	141
46 47	142
48	
49	143
50 51	
52	144
53	
54	145
55 56	
56 57	146
58	147
59	14/
60	

4 received capsules with Arthrospira platensis, manufactured by Algae Green Value (AGV, Vannes, France). This spirulina is certified as safe and its composition is reported in Table 2. 5 6 << Please insert table 2 here >> 7 8 Each subject was asked to take three capsules before the three daily meals. Based on the doses 9 0 used in the previous human studies and taking into account the comfort of participants, the daily dosage was 5.7g, below the 10g safety dosage recommended by Fox [22]. The placebo group 1 2 was given visually identical capsules with isocaloric and isoproteic content composed of 70.3 % egg proteins and 29.7 % carbohydrates. 3 Rugby players visited the laboratory five times during the study. The same anthropometric 4 5 measurements and physical performance test battery were performed at baseline (W0) and after seven weeks of supplementation (W7). These tests included leg strength and power, vertical 6 7 jump, speed, and aerobic intermittent fitness test (yo-yo IRT-1). At W0 and W7, all subjects were asked to record dietary intake for three days including one weekend day. Diet records were 8 analyzed using the Nutrilog software (Nutrilog<sup>®</sup> SAS, France). Players were invited to make 9 0 no modifications to their diet and to not use any other dietary supplements during the study or risk being excluded. 1 Supplementation compliance was assessed by counting the remaining capsules in the provided 2 3 bottles at the end of the study. Gastrointestinal symptoms were monitored using a questionnaire as described by Bovenschen et al. [23]. The study design is illustrated in Figure 1. 4 5 << Please insert Figure 1 here >> 6 7

The study consisted of a daily supplementation period during 7 weeks in which the SPI group

#### **Procedures**

All procedures were conducted during the competitive phase of the season (October-December 2018). All participants actively participated daily in the rugby-specific training sessions. They were fully accustomed to the testing procedures used in this research as they routinely performed these tests in the club as part of their medical/training follow-up.

#### 

### 4 Anthropometric data and body composition

Each participant's height, BM and FM were collected. Height and BM were collected using a wall-mounted stadiometer (Seca 206, Hamburg, Germany) and electronic scale (Terraillon, Paris, France), respectively. FM percentage was estimated from the sum of skinfolds (biceps brachii, triceps brachii, subscapular, and supra-iliac) monitored with Harpenden skinfold calipers (Baty International, West Sussex, England) according to Siri [24]. All anthropometric measurements were taken at W0 and W7 by the same experienced sports scientist.

#### 162 Training load

Throughout the experiment, the internal training load of all players was monitored using the session Rate of Perceived Exertion (Session-RPE) method as described by Comyns and Flanagan [25] expressed in arbitrary units (AU). About 30-minutes (min) after training sessions, participants were asked to rate the global intensity of the entire workout session using the French version CR-10 RPE scale [26]. The daily training load was evaluated by multiplying the training duration (min) by the session RPE score and the weekly training load was determined by summing the daily training loads each week for each rugby player.

4 170

### 171 Physical fitness tests

Prior to each testing session, participants completed a 15-min standardized warm-up that
included riding a cycle ergometer (Excalibur, Lode, Groningen, Netherlands) and dynamic
stretching. All testing sessions were completed at the same moment of the day for both W0
and W7, at the same turf pitch, with the same sports clothes, in the same order (Fig. 1) and by
the same investigators.

#### 178 Isokinetic leg strength and power

Subjects were comfortably seated on the dynamometer chair, with the hip joint at a standardized position of 85° hip flexion from the anatomical position. Straps were applied across the chest, pelvis, and mid-thigh to minimize extraneous body movements. The distal shin pad of the dynamometer was attached 2–3 cm proximal to the lateral malleolus by using a strap. The axis of rotation of the dynamometer was aligned with the lateral femoral epicondyle of the knee. Gravity torque effects were recorded on each subject throughout the range of motion to correct torque measurements during testing. The participants were given standardized verbal encouragement and were asked to position their arms across the chest with each hand clasping the opposite shoulder during the testing procedure. The thigh muscles of the dominant limb were tested by using an isokinetic dynamometer (CON-TREX<sup>®</sup> MJ; CMV AG, Dübendorf, Switzerland) as described by Maffiuletti et al. [27]. Subjects were asked to complete three submaximal practice repetitions prior to each test series. Concentric measurements involved three continuous, maximal knee extensions and flexions, which were performed at two pre-set constant angular velocities, 60 and 240 °s<sup>-1</sup>. Eccentric measurements consisted of three maximal contractions at a single velocity of 30° s<sup>-1</sup>. Knee flexor and extensor trials were performed as movements in a single direction (i.e. non-reciprocal). Subjects recovered passively for 120s between series of measurements. The Con-Trex software calculated the peak torque and power for concentric and eccentric trials in knee extensors and flexors. 

#### Vertical jump

> Players performed the vertical jumps: squat jump (SJ) and countermovement jump (CMJ), using an Optojump next photocell system (Microgate, Bolzano, Italy), which are valid and reliable tools for the assessment of vertical jump height [28, 29]. Participants were instructed to place their hands on the hips to minimize lateral and horizontal displacement during the performance and to prevent any influence of arm movements on the vertical jumps. Participants also had to leave the ground with the knees and ankles extended and land in the same position and location to minimize horizontal displacement and influence on flight time. For SJ, the participant started from a stationary semi-squat position (knee angle  $\sim 90^{\circ}$ ), held a three-second count and jumped vertically as high as possible. For CMJ, the participant started from an upright standing position, performed a very fast preliminary downward movement, flexing and then extended his knees and hip to jump vertically as high as possible off the ground. Three trials per test were performed with approximately 2-min recovery and the best result was used for Lien analysis.

Speed 

Running speed was evaluated using a stationary 10-m and 30-m sprint test as described by Chaouachi et al. [30]. Players were located 20-cm behind the start line position and were instructed to run as quickly as possible along the 30-m distance. Time was automatically recorded using photocell gates (Witty system, Microgate, Italy, accuracy of 0.01 s) placed 0.4-m above the ground. Participants performed two trials with at least 2-min rest between trials. The run with the lowest 30-m time was selected for analysis. 

Aerobic fitness 

Players performed the Yoyo Intermittent Recovery Test Level 1 (Yoyo IRT-1) as described by Krustrup et al. [31]. This test focuses on the capacity to carry out intermittent exercise leading to maximal activation of the aerobic system [32]. It consists of 2 x 20-m runs back and forth between starting, turning, and finishing at the start line at a progressively increased speed controlled by audio bleeps on a tape recorder. Between each shuttle, the subjects had 10-s recovery time, consisting of 2 x 5-m of slowly jogging, but had to be stationary on the start line ready for the next shuttle. The test protocol started with four running bouts at 10–13 km/h and another seven runs at 13.5–14 km/h, thereafter it continues with stepwise 0.5 km/h speed increments after every eight running bouts until exhaustion. When the subjects failed twice to reach the finishing line in time, the distance covered was recorded and represents the test result.

#### 232 Statistical analyses

Data are presented as group mean values and standard deviations (mean  $\pm$  SD). After normal distribution was examined using the Shapiro-Wilk-Test, an independent samples t-test was calculated to determine significant differences between-group baseline values (W0).

All parameters were compared using 2 repeated measures analysis of variance (2-RM-ANOVA), Group (SPI or PLA) × Time (W0 or W7), respectively. The significance level was set at p<0.05. Relative reliability was assessed using the intraclass correlation coefficient (ICC) between the test and retest (2 trials performed for vertical jump and sprint measures at W0) [33]. An ICC < 0.40 was considered low; between 0.40 and 0.70 acceptable; between 0.70 and 0.90 good and >0.90 excellent [34]. All analyses were performed using Statistical Package for Social Sciences (SPSS) version 20.

- 5 244

1	
$\begin{array}{c} 2\\ 3\\ 4\\ 5\\ 6\\ 7\\ 8\\ 9\\ 10\\ 11\\ 12\\ 13\\ 14\\ 15\\ 16\\ 17\\ 18\\ 19\\ 20\\ 21\\ 223\\ 24\\ 25\\ 26\\ 27\\ 28\\ 29\\ 30\\ 31\\ 32\\ 33\\ 34\\ 35\\ 37\end{array}$	
4	
5 6	
7	
8 9	
10	
11 12	
13	
14 15	
16	
17 18	
19	
20 21	
22	
23 24	
25	
26 27	
28	
29 30	
31	
32 33	
34	
35 36	
37	
38 39	
40	
41 42	
43	
44 45	
46	
47 48	
49 50	
50 51	
52	
53 54	
55	
56 57	
58	
59 60	

245	Results
246	Compliance, diet, internal training load and test-retest reliability
247	SPI and PLA supplementation compliance was 98.3% and 92.3%, respectively. No adverse
248	effects were reported during or after spirulina supplementation. Neither internal training load
249	nor dietary intake showed differences between groups at W0 and W7 (Table 3).
250	
251	<< Please insert table 3 here >>
252	
253	Table 4 illustrates the ICC of vertical jump and speed measures. Excellent relative reliability
254	was observed for these measures.
255	
256	<< Please insert table 4 here >>
257	
258	Anthropometric data and body composition
259	At W0, all anthropometric measurements and body composition did not differ between groups.
260	For anthropometric data, a significant main effect of "Time" was observed only for FM
261	(p<0.01). The FM percentage was significantly reduced in both groups (-5%, p<0.05). No
262	significant main effect of "Group" or "Group $\times$ Time" interaction was observed for all
263	anthropometric parameters. Thus, spirulina supplementation did not potentiate the loss of FM
264	induced by training.
265	
266	Physical Fitness
267	At W0, physical fitness measurements did not differ between groups.
268	
269	Isokinetic Leg strength and power

No significant main effect of "Time" or "Group" and no significant "Group × Time" interaction
were detected for the concentric and eccentric peak torque and power in knee extensors and
flexors meaning that, neither training alone (PLA) nor training associated with spirulina
supplementation affects leg maximal strength and power. Data are presented in Table 5.

<< Please insert table 5 here >>

277 Vertical jump

A significant "Time" main effect was observed for SJ (p<0.01) and CMJ (F=13.03, p<0.01). Within-groups analysis showed significant improvements in SJ only for the SPI group (p<0.05) and for both groups in CMJ (p<0.05) (**Fig. 2A and 2B**). Moreover, the percentage change in vertical jump parameters was always higher in SPI group compared to the PLA group (SJ: 3.4 vs 2.3 %; CMJ: 4.4 vs 3.6 %, respectively). Despite this, no significant "Group × Time" interaction or main effect of "Group" was observed for vertical jump measurements.

*Speed* 

The statistical analysis indicated a significant main effect of "Time" for 10-m (p<0.05) and 30m (p<0.05) sprint measurements. Within-groups analysis showed significant improvements in 10- and 30-m sprint time only for the SPI group (p<0.05) (**Fig. 2C and 2D**). Moreover, the percentage change in both sprint measurements was higher for SPI compared to the PLA group (10-m: -2.2 vs -0.8 %; 30-m: -1.1 vs -0.5 %, in SPI and PLA, respectively). However, no main significant effect of "Group" and "Group × Time" interaction was detected for speed measurements.

<< Please insert Figure 2 here >>

2	
3	
4	
5	
6	
7	
8	
9	
10	
11	
12	
13	
14	
15	
16	
10	
17	
18	
19	
20	
21	
22	
22	
23	
24	
25	
26	
27	
28	
29	
30	
31	
32	
33	
34	
35	
36	
37	
38	
39	
40	
41	
42	
43	
44	
45	
46	
47	
48	
49	
50	
51	
52	
53	
53 54	
55	
56	

# 

### *Aerobic fitness*

No significant main effect of "Time" or "Group" and no significant "Group × Time" interaction
was detected for the total distance covered in the yoyo IRT-1 meaning that neither training
alone (PLA) nor training associated with spirulina supplementation affect aerobic fitness
(1871.1-1993.3 vs 1940-1947.5 m at W0-W7 for SPI and PLA, respectively).

#### Discussion

To our knowledge, this is the first study to examine the effects of Arthrospira platensis supplementation on anthropometric measurements as well as on physical performance using a battery of tests (leg strength, vertical jump, speed, and yoyo IRT-1 performances) in elite rugby players. Our hypothesis is partially verified since spirulina had no effect on anthropometric parameters and had only modest effects on performance (increase in vertical jump and sprint performance only for the SPI group without significant differences between groups).

Intense training has been shown to decrease the availability of essential amino acids, which may slow the rate of tissue repair and growth [35]. Athletes need to ingest enough high-quality protein in their diet to maintain essential amino acid availability during training and competition [36] and to generate a greater stimulus for muscle growth and enhanced recovery, potentially resulting in greater strength gains [37, 38]. The supposed effects of spirulina on muscle development are based on its high protein content, especially in essential amino acids such as leucine, valine, isoleucine. For these reasons, athletes use spirulina to improve body composition (especially LBM) and physical performance. 

Few studies have documented the effects of spirulina supplementation on anthropometric measurements and physical performance in athletes. To our knowledge, only one study [15] examined the effects of 2-weeks of spirulina *platensis* supplementation on anthropometric parameters and body composition in athletes and reported no significant effect. Our results confirm the latter, because even with a longer time supplementation (7-weeks), we did not report any additive effect of spirulina supplementation to the training program since rugby players had similar FM loss (-5%) in both groups. The general consensus is that FM decreases with higher levels of play [39]. Moreover, the intensive training program of elite rugby players induces a significant decrease in FM, which makes it difficult to highlight the synergistic effect of spirulina. In pathological subjects, literature reported a decrease in BM and FM [40] after 

spirulina *platensis* supplementation. The underlying mechanism of the anti-obesity effects of spirulina have been rarely discussed, but it seems that spirulina may be effective in lowering BM and FM by reducing appetite [14]. These discrepancies between elite and pathological subjects are not so paradoxical because it is more difficult to highlight anthropometric effects of spirulina in elite athletes compared to obese or diabetic subjects who exhibit deleterious body composition before supplementation.

Concerning spirulina effects on performance, due to its high protein content and nutritional quality compared to animal and vegetable proteins [41, 42], spirulina could be of interest to improve the LBM of athletes and consequently to increase strength, power and also field performances requiring elevated muscle mass such as vertical jump, sprint performance and distance covered during the Yo-Yo IRT-1. We showed no significant effects of spirulina on concentric and eccentric peak torques and power of the quadriceps and hamstring muscles. Contrary to our results, Sandhu et al. [18] reported significant improvements in isometric peak force, average force, and fatigue index after eight weeks of spirulina supplementation (2g/day) in trained and untrained subjects. These apparent contradictory results could be explained by differences in assessment method (isokinetic dynamometer vs the HUR1\* 5340 Leg Extension/Curl), the type of contraction (concentric and eccentric vs isometric) and subject's training level (elite vs. university competitive level). No other study examined the effects of spirulina supplementation on muscular strength. 

With regards to power proxies, Juszkiewicz et al. [19] recently showed that spirulina *platensis* supplementation (1.5g/d for 6 weeks) was not able to enhance the mean power output during a 2000-m test on a rowing ergometer with a Polish rowing team. These findings are in accordance with our results showing no effects of SPI on knee extensors and flexors isokinetic power. Page 17 of 28

Concerning vertical jump and sprint performance, to our knowledge, no study has examined the effects of spirulina supplementation. Our results did not demonstrate any significant difference between groups but showed a significant increase in vertical jump performance with greater percentage changes in the SPI group for SJ (3.4 vs 2.3 %) and CMJ (4.4 vs 3.6 %) compared to PLA. Concerning sprint performance, only significant improvements were found for both 10-m and 30-m sprint but within-groups effects were significant only in the SPI group. Similarly, to vertical jump performance, better improvement magnitudes were found in the SPI compared to PLA group for 10-m (-2.7 vs -0.8 %) and 30-m sprint time (-1.6 vs -0.5 %). As previously reported, it is more difficult to highlight the synergistic effects of spirulina on performance in this elite population since physical qualities involved in sprint and vertical jump were already reinforced in their training program. 

Regarding aerobic performance, our results showed no significant effects of SPI ("Time" and "Group" main effects or "Group × Time" interaction) on the total distance covered in the yoyo IRT-1. Our hypothesis was not confirmed. This is not so surprising because spirulina had no synergistic effect with training on BM and FM. In literature, spirulina supplementation effect on aerobic fitness was documented by only a few studies. Lu et al. [16] reported in untrained men a within-group increase in all-out treadmill time to exhaustion after 3-weeks of spirulina *platensis* supplementation without significant "Group × Time" interaction. Similarly, Kalafati et al. [17] also reported in moderately trained men a significant higher time to fatigue at 95% VO<sub>2max</sub> after spirulina *platensis* supplementation. Perhaps, these conflicting findings may be due to the intermittent character of the test and the different training status of our subjects (elite vs. untrained and moderate trained). 

To summarize, the effects of spirulina on body composition and performance using a battery of tests are modest in elite rugby players. The limited beneficial effects only concern vertical jump 

and sprint performance. We cannot consider spirulina as a nutritional ergogenic aid in this population. Our study does not confirm the assertions mentioned by the various commercial sites, in particular, those specialized for elite athletes. With speculation, it is possible that the results could be different with a longer duration (> 7 weeks) and a higher dose (> 5.7g/day). Indeed, to our knowledge, no study has investigated the spirulina dose-response relationship in athletes taking into account their training load. Since the optimal dose for such a population with high training loads remains unclear, the dose used in this study might have influenced the results. Further studies are required to verify spirulina consumption effects among athletes of different sports, age, sex, and athletic level with longer durations and higher dosages taking into account the relationship between the training load and the selected supplementation dose.

#### 386 Conclusion

Seven weeks of spirulina supplementation in elite athletes did not improve body composition nor substantially increase physical performance evaluated by a battery of tests (muscle strength, power, speed, and aerobic fitness). We only observed a small advantage in vertical jump and sprint performance in the SPI group. The assertions mentioned by commercial sales sites are far from scientific reality. It is preferable to await further studies before recommending spirulina supplementation to high-level athletes in order to improve body composition and physical performance.

- 395 Acknowledgments and funding statement

This study (SUPERF study - FANTASIO project) was supported by the Brittany Region and
the competitiveness pole "Valorial, osons l'aliment plus intelligent". Spirulina was provided by
the society "Algae Green Value". There is no conflict of interests for the authors of this paper.

1 2

3	
4	
5	
6	
7	
/	
8	
9	
10	
11	
12	
13	
14	
13 14 15	
15	
16	
17	
18	
19	
20	
20 21	
21	
22	
23	
24	
25	
26	
27	
28	
29	
30	
31	
32	
33	
34	
25	
35	
36	
37	
38	
39	
40	
41	
42	
43	
44	
45	
46	
47	
48	
49	
50	
51	
52	
53	
54	
55	
56	
50 57	
58	

59 60 We acknowledge the medical staff (Dr Pierrick Guillemot, Violaine Hamon, Dr Patrice
N'Gassa), the technical staff (Yann Moison, Yoann Carnot) and all the rugby players for their
involvement in the study.

402 The authors would like to thank the Professor David G. Behm for his perusal of our manuscript.

404 Authors' contribution

405 Chaouachi Mehdi: Data curation, Formal analysis, Investigation, Methodology, Software,

406 Validation, Roles/Writing - original draft - review & editing, Validation;

407 Gautier Sandrine, Moison Yann, and Collin Tom: Data curation, Investigation;

- 408 **Carnot Yoann:** Data curation, Investigation, Software;
- 409 **Bideau Nicolas:** Data curation, Investigation, Software, Methodology;
- 410 **Guillemot Pierrick:** Data curation, Investigation, Methodology;

411 Groussard Carole, and Vincent Sophie: Conceptualization; Formal analysis, Funding

- 412 acquisition, Investigation, Methodology, Project administration, Supervision, Writing review
- 413 & editing, Validation;
- All authors have read and approved the final version of the manuscript, and agree with the order
- 415 of presentation of the authors.
- 416 **Conflict of interest** 
  - 417 The authors declare no conflict of interests with the information contained within this

418 manuscript.

1			
2			
3	419		REFERENCES
4	420		
5	420	1.	Deng, R. and T.J. Chow, Hypolipidemic, antioxidant, and antiinflammatory activities
6 7	421	1.	of microalgae Spirulina. Cardiovasc Ther, 2010. 28(4): p. e33-45.
8	423	2.	Koncic, M.Z. and M. Tomczyk, New insights into dietary supplements used in sport:
9	424	2.	active substances, pharmacological and side effects. Curr Drug Targets, 2013. 14(9): p.
10	425		1079-92.
11	426	3.	Vicat, JP., JC.D. Mbaigane, and Y. Bellion, <i>Teneurs en éléments majeurs et traces</i>
12 13	427		de spirulines (Arthrospira platensis) originaires de France, du Tchad, du Togo, du
14	428		Niger, du Mali, du Burkina-Faso et de République centrafricaine. Comptes Rendus
15	429		Biologies, 2014. <b>337</b> (1): p. 44-52.
16	430	4.	Serban, M.C., et al., A systematic review and meta-analysis of the impact of Spirulina
17	431		supplementation on plasma lipid concentrations. Clin Nutr, 2015. 35(4): p. 842-851.
18 19	432	5.	Thengodkar, R.R. and S. Sivakami, Degradation of Chlorpyrifos by an alkaline
20	433		phosphatase from the cyanobacterium Spirulina platensis. Biodegradation, 2010. 21(4):
21	434		p. 637-44.
22	435	6.	Khan, Z., P. Bhadouria, and P.S. Bisen, Nutritional and therapeutic potential of
23	436	_	Spirulina. Curr Pharm Biotechnol, 2005. 6(5): p. 373-9.
24 25	437	7.	Sotiroudis, T.G. and G. Sotiroudis, <i>Health aspects of Spirulina (Arthrospira) microalga</i>
25	438	0	food supplement. Journal of the Serbian Chemical Society, 2013. 78(3): p. 395-405.
27	439	8.	Marzieh Hosseini, S., et al., Spirulina paltensis: Food and function. Current Nutrition
28	440	0	& Food Science, 2013. 9(3): p. 189-193.
29	441	9.	Kulshreshtha, A., et al., <i>Spirulina in health care management</i> . Curr Pharm Biotechnol, 2008. <b>0</b> (5): n 400.5
30 31	442 443	10.	2008. <b>9</b> (5): p. 400-5. Wu, Q., et al., <i>The antioxidant, immunomodulatory, and anti-inflammatory activities of</i>
32	443 444	10.	Spirulina: an overview. Arch Toxicol, 2016. <b>90</b> (8): p. 1817-40.
33	444 445	11.	Miczke, A., et al., Effects of spirulina consumption on body weight, blood pressure, and
34	443 446	11.	endothelial function in overweight hypertensive Caucasians: a double-blind, placebo-
35	447		controlled, randomized trial. Eur Rev Med Pharmacol Sci, 2016. <b>20</b> (1): p. 150-6.
36 37	448	12.	Zeinalian, R., et al., The effects of Spirulina Platensis on anthropometric indices,
37 38	449	12.	appetite, lipid profile and serum vascular endothelial growth factor (VEGF) in obese
39	450		<i>individuals: a randomized double blinded placebo controlled trial.</i> BMC Complement
40	451		Altern Med, 2017. <b>17</b> (1): p. 225.
41	452	13.	Lee, E.H., et al., A randomized study to establish the effects of spirulina in type 2
42	453		diabetes mellitus patients. Nutr Res Pract, 2008. 2(4): p. 295-300.
43 44	454	14.	Mazokopakis, E.E., et al., The hypolipidaemic effects of Spirulina (Arthrospira
45	455		platensis) supplementation in a Cretan population: a prospective study. J Sci Food
46	456		Agric, 2014. <b>94</b> (3): p. 432-7.
47	457	15.	Milasius, K., R. Malickaite, and R. Dadeliene, Effect of Spirulina food supplement on
48	458		blood morphological parameters, biochemical composition and on the immune function
49 50	459		of sportsmen. Biology of Sport, 2009. 26(2): p. 157-172.
51	460	16.	Lu, H.K., et al., Preventive effects of Spirulina platensis on skeletal muscle damage
52	461	. –	under exercise-induced oxidative stress. Eur J Appl Physiol, 2006. 98(2): p. 220-6.
53	462	17.	Kalafati, M., et al., Ergogenic and antioxidant effects of spirulina supplementation in
54 55	463	10	humans. Med Sci Sports Exerc, 2010. <b>42</b> (1): p. 142-51.
55 56	464	18.	Sandhu, J., B. Dheera, and S. Shweta, <i>Efficacy of Spirulina Supplementation on</i>
57	465		Isometric Strength and Isometric Endurance of Quadriceps in Trained and Untrained
58	466		Individualsa comparative study. Ibnosina Journal of Medicine & Biomedical Sciences 2010 2(2): p. 70.86
59	467		Sciences, 2010. <b>2</b> (2): p. 79-86.
60			

Page 20 of 28

1			
2		10	
3 4	468	19.	Juszkiewicz, A., et al., An attempt to induce an immunomodulatory effect in rowers with
5	469	• •	spirulina extract. J Int Soc Sports Nutr, 2018. 15: p. 9.
6	470	20.	Schröder, H., et al., The type, amount, frequency and timing of dietary supplement use
7	471		by elite players in the First Spanish Basketball League. J Sports Sci, 2002. 20(4): p.
8	472		353-8.
9	473	21.	Sekulic, D., et al., Substance use and misuse and potential doping behaviour in rugby
10	474		union players. Res Sports Med, 2014. 22(3): p. 226-39.
11 12	475	22.	Fox, R.D., Spirulina: Production & Potential. 1996, Aix-en-Provence: Edisud.
12	476	23.	Bovenschen, H.J., et al., Evaluation of a gastrointestinal symptoms questionnaire. Dig
14	477		Dis Sci, 2006. <b>51</b> (9): p. 1509-15.
15	478	24.	Siri, W.E., The gross composition of the body. Adv Biol Med Phys, 1956. 4: p. 239-80.
16	479	25.	Comyns, T. and E.P. Flanagan, Applications of the session rating of perceived exertion
17	480		system in professional rugby union. Strength Cond J, 2013. 35(6): p. 78-85.
18	481	26.	Haddad, M., et al., Validity and psychometric evaluation of the French version of RPE
19 20	482		scale in young fit males when monitoring training loads. Science & Sports, 2013. 28(2):
20 21	483		p. e29-e35.
22	484	27.	Maffiuletti, N.A., et al., Reliability of knee extension and flexion measurements using
23	485		the Con-Trex isokinetic dynamometer. Clin Physiol Funct Imaging, 2007. 27(6): p. 346-
24	486		53.
25	487	28.	Lehance, C., JL. Croisier, and T. Bury, Optojump system efficiency in the assessment
26	488		of lower limbs explosive strength. Science & Sports, 2005. 20(3): p. 131-135.
27	489	29.	Glatthorn, J.F., et al., Validity and reliability of Optojump photoelectric cells for
28	490		estimating vertical jump height. J Strength Cond Res, 2011. 25(2): p. 556-60.
29 30	491	30.	Chaouachi, M., et al., Within Session Sequence of Balance and Plyometric Exercises
30 31	492	200	Does Not Affect Training Adaptations with Youth Soccer Athletes. J Sports Sci Med,
32	493		2017. <b>16</b> (1): p. 125-136.
33	494	31.	Krustrup, P., et al., The yo-yo intermittent recovery test: physiological response,
34	495	51.	<i>reliability, and validity.</i> Med Sci Sports Exerc, 2003. <b>35</b> (4): p. 697-705.
35	496	32.	Bangsbo, J., F.M. Iaia, and P. Krustrup, <i>The Yo-Yo intermittent recovery test : a useful</i>
36	497	52.	tool for evaluation of physical performance in intermittent sports. Sports Med, 2008.
37	498		<b>38</b> (1): p. 37-51.
38	498	33.	Shrout, P.E. and J.L. Fleiss, <i>Intraclass correlations: uses in assessing rater reliability</i> .
39 40		55.	Psychol Bull, 1979. <b>86</b> (2): p. 420-8.
40 41	500	24	
42	501	34.	Hopkins, W.G., et al., <i>Progressive statistics for studies in sports medicine and exercise</i>
43	502	25	science. Med Sci Sports Exerc, 2009. <b>41</b> (1): p. 3-13.
44	503	35.	Kreider, R.B., Dietary supplements and the promotion of muscle growth with resistance
45	504	26	<i>exercise</i> . Sports Med, 1999. <b>27</b> (2): p. 97-110.
46	505	36.	Kerksick, C.M., et al., The effects of protein and amino acid supplementation on
47	506		performance and training adaptations during ten weeks of resistance training. J
48 40	507		Strength Cond Res, 2006. <b>20</b> (3): p. 643-53.
49 50	508	37.	Kraemer, W.J. and B.A. Spiering, Skeletal muscle physiology: plasticity and responses
51	509	• •	to exercise. J Hormone Research in Paediatrics, 2006. 66(Suppl. 1): p. 2-16.
52	510	38.	Ratamess, N.A., et al., The effects of amino acid supplementation on muscular
53	511		performance during resistance training overreaching. J Strength Cond Res, 2003.
54	512		<b>17</b> (2): p. 250-8.
55	513	39.	Duthie, G., D. Pyne, and S. Hooper, Applied physiology and game analysis of rugby
56	514		union. Sports Med, 2003. 33(13): p. 973-91.
57	515	40.	Moradi, S., et al., Effects of Spirulina supplementation on obesity: A systematic review
58 59	516		and meta-analysis of randomized clinical trials. Complement Ther Med, 2019. 47: p.
59 60	517		102211.

1 2			
3 4	518	41.	Becker, E.W., <i>Micro-algae as a source of protein</i> . Biotechnol Adv, 2007. <b>25</b> (2): p. 207-
5 6	519 520	42.	10. Lupatini, A.L., et al., <i>Potential application of microalga Spirulina platensis as a protein</i>
7 8	521		source. J Sci Food Agric, 2017. 97(3): p. 724-732.
8 9 10	522		
11			
12 13			
14 15 16			
16 17 18			
19 20			
20 21 22			
23 24			
25 26			
27 28			
29 30			
31 32			
33 34			
35 36			
37 38			
39 40 41			
41 42 43			
44 45			
46 47			
48 49			
50 51			
52 53			
54 55			
56 57			
58 59			
60			

	SPI (n=11)	PLA (n=11)
Age (year)	$25.8 \pm 3.4$	$26.3 \pm 4.4$
BM (kg)	$100.0 \pm 13.6$	99.1 ± 19.9
Height (cm)	$184.1 \pm 7.7$	$182.4 \pm 7.7$
FM (%)	$19.7 \pm 4.6$	$19.3 \pm 4.8$
FM (kg)	$20.2 \pm 6.5$	$19.8 \pm 8.0$
LBM (kg)	79.8 ± 8.0	$79.4 \pm 12.7$

#### Table 1. Participant anthropometric characteristics.

 zan ± standar.

 Values are presented as mean ± standard deviation. BM, body mass; FM, Fat Mass; LBM, lean body mass.

	Unity	Amount		Unity	Amount
Energy	•		Vitamins	×	
	kJ	1530	Vitamin A	μg	<20
	kcal	363	β-carotene	mg	24,902
Fat			Vitamin C	mg	<2,5
Total fat	g	6,3	Vitamin B3	mg	8,5
Saturated fat	g	3,8	Vitamin B5	mg	0,05
Unsaturated fat	g	2,5	Vitamin B6	mg	0,09
Monounsaturated fat	g	0,4	Vitamin B9	μg	156
Polyunsaturated fat	g	2	Vitamin B12	μg	61,3
Omega 3	%	0,12	Vitamin E	mg	6,84
Omega 6	%	14,31	Minerals	<b>U</b>	,
Carbohydrates		,	Sodium	mg	1338,2
Total Carbohydrates	g	16,5	Phosphorus	mg	1353,8
Dietary Fiber	g	7,4	Calcium	mg	310,4
Proteins and am	ino acids 🧹		Copper	mg	1,83
Proteins	g	63,7	Iron	mg	76,43
Leucine	g	5,56	Magnesium	mg	434,2
Isoleucine	g	3,47	Manganese	mg	7,06
Valine	g	4,02	Potassium	mg	1932
	e	,	Zinc	mg	7,43

Table 2. Composition of Arthrospira platensis produced by AGV (100 g).

### Table 3. Participant's dietary intake and internal training load.

4
5
6
7
8
9
10
11
12
13
14
15
16
17
18
19
20
21
22
23
24
25
26
20
27
28
29
30
31
32
33
34
35
36
37
38
30 39
39
40
41
42
43
44
45
46
47
48
49
50
• •
52
53
54
55
56
57
58

Table 4: ICC of vertica	l jump and	speed	measurements
-------------------------	------------	-------	--------------

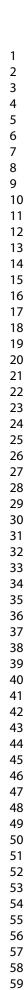
Measures	ICC	Interpretation
SJ	0.958	Excellent
СМЈ	0.980	Excellent
10-m Sprint	0.900	Excellent
30-m Sprint	0.937	Excellent

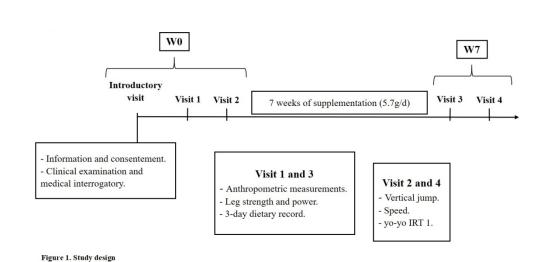
dation . mp. ICC, intraclass correlation coefficient; SJ, squat jump; CMJ, countermovement jump.

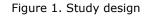
		Peak torque (Nm)		Maximal power (W	
		W0	W7	W0	W7
CON 60 E -	PLA	$263.20 \pm$	$273.82 \pm$	275.61 ±	$286.75 \pm$
		22.72	27.68	23.80	28.99
	SPI	$278.42 \pm$	271.96 ±	291.57 ±	284.79 ±
		15.64	26.97	16.37	28.24
CON 60 F	PLA	$183.59 \pm$	$192.37 \pm$	$192.27 \pm$	201.46 ±
		30.18	43.81	31.60	45.88
	SPI	$190.32 \pm$	$184.55 \pm$	199.31 ±	$193.25 \pm$
		30.81	30.29	32.26	31.71
CON 240 E	PLA	$213.55 \pm$	$213.21 \pm$	$947.28 \pm$	$906.83 \pm$
		24.41	31.77	162.39	103.02
	SPI	$226.15 \pm$	$216.49 \pm$	849.51 ±	$893.08 \pm$
		38.76	24.59	102.25	133.07
CON 240 F	PLA	$170.03 \pm$	$179.25 \pm$	727.23 ±	$724.69 \pm$
		34.97	43.45	141.31	166.01
	SPI	$173.61 \pm$	$173.01 \pm$	712.22 ±	$750.83 \pm$
		33.73	39.63	146.46	181.99
	PLA	$287.28 \pm$	$308.75 \pm$	$111.82 \pm$	$111.64 \pm$
ECC 30 E		38.64	29.95	12.77	16.63
	SPI	316.67 ±	319.83 ±	118.40 ±	113.36 ±
		16.53	23.07	20.28	12.89
ECC 30 F -	PLA	200.25 ±	186.38 ±	89.02 ±	93.85 ±
		37.18	42.51	18.31	22.76
	SPI	$195.58 \pm$	$196.55 \pm$	$90.90 \pm$	$90.58 \pm$
		19.27	25.39	17.66	20.75

 Table 5. Isokinetic leg strength and power before and after supplementation

Nm, Newton metre; W, Watt ; CON, Concentric; ECC, Eccentric; E, extensors; F, Flexors; 60, 60<sup>°/s</sup>; 240, 240<sup>°/s</sup>; 30, 30<sup>°/s</sup>.







64x31mm (600 x 600 DPI)

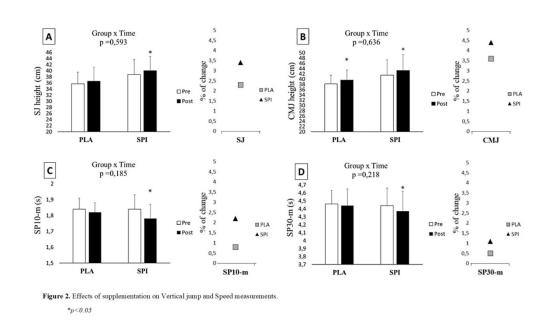


Figure 2. Effects of supplementation on Vertical jump and Speed measurements. \*p<0.05

97x57mm (600 x 600 DPI)