

Impact of Wide Band-Gap Semiconductors on the Design in Power Electronics

Hervé Morel, Maroun Alam, Pascal Bevilacqua, D. Tournier, Dominique

Planson

► To cite this version:

Hervé Morel, Maroun Alam, Pascal Bevilacqua, D. Tournier, Dominique Planson. Impact of Wide Band-Gap Semiconductors on the Design in Power Electronics. Symposium on Advanced Technologies in Electrical Systems (SATES 2023), Mar 2023, Arras, France. hal-04224402

HAL Id: hal-04224402 https://hal.science/hal-04224402

Submitted on 2 Oct 2023

HAL is a multi-disciplinary open access archive for the deposit and dissemination of scientific research documents, whether they are published or not. The documents may come from teaching and research institutions in France or abroad, or from public or private research centers. L'archive ouverte pluridisciplinaire **HAL**, est destinée au dépôt et à la diffusion de documents scientifiques de niveau recherche, publiés ou non, émanant des établissements d'enseignement et de recherche français ou étrangers, des laboratoires publics ou privés.

Impact of Wide Band-Gap Semiconductors on the Design in Power Electronics

Hervé Morel, Maroun Alam, Pascal Bevilacqua, Dominique Tournier, Dominique Planson

Univ Lyon, INSA Lyon, Université Claude Bernard Lyon 1, Ecole Centrale de Lyon, CNRS, AMPERE, F-69621, Lyon, France.

Herve.Morel@insa-lyon.fr

Objective – The paper is a review paper on the Wide Band-Gap semiconductors used in power semiconductor devices for power electronic applications. Beyond the presentation of the significant properties of these materials and the impact on the performance of power semiconductor devices, industrial development, reliability and design are the topics covered.

Findings & Originality – This is a review paper.

Keywords - Wide Band-Gap, Power Semiconductor Devices, Power Electronics, Reliability, Robustness, Design.

1. Introduction

Because of their superior properties with respect to silicon ones, Wide Band-Gap Semiconductors (WBG) 6 enable a great reduction of power losses in power electronic converters even at high frequencies.

L. Lorenz had presented in 2019, his vision for power electronic applications 6 (Table 1).

600 V	1200 V	> 3 kV	> 10 kV 6,6
Si IGBT	Si IGBT	Si IGBT, Thyristor	Bipolar SiC: IGBT, GTO
Si Superjunction	SIC MOSFET	SIC MOSFET	
GaN HEMT			
SIC MOSFET			

His vision shows a battle of technologies, particularly for the 600 V target, even the 1200 V target. For very high voltages, greater than 10 kV, only the SiC could reach the target, but only some research prototypes exist mainly based on bipolar devices.

However recently, N. Kaminski 6 states that the winner is the SiC MOSFET. In 2022, the SiC power semiconductor market reaches USD 1 billion and will reach USD 15 billion by 2032 as shown in Figure 1 6. If the GaN market looks smaller today, analyses consider that it will take a significant market share by 2030 6. These promising markets allow substantial investment, particularly for SiC. Most production units are now using 6 inch wafers and 8 inches is being rolled out to some manufacturers 6. The increase of the wafer diameters enables drastic reduction of the manufacturing cost.

GaN & SiC Power Semiconductor Market Size, By Application, 2018 & 2032 (USD Million)

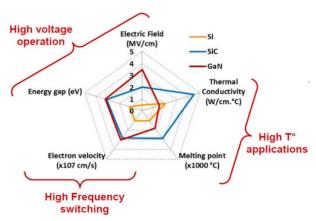


Figure 1: GaN & SiC Power

Semiconductor Market Size 6 with a value projection of USD 15 billion in 2032.

2. WBG Semiconductor Properties

Concerning the semiconductor properties (Figure 2) 6, the main advantage of wide-band-gap semiconductors with respect to silicon, is a higher electric breakdown field. This enables to block the same voltage using thinner semiconductor layer with a higher doping concentration. That yields to a strong reduction of the on-resistance for MOSFET. So, SiC-MOSFETs are strong competitors of Si-IGBTs, while reduced size enable to reduce the switching energy. Moreover, the thermal properties of the SiC material enable high-power applications based on SiC MOSFET modules. In the same way, GaN High Electron Mobility Transistors (HEMTs) are further limited in power and voltage ratings (650 V is a standard). The lateral structure of GaN HEMT yields to very small devices but reduces the power capability of such devices.





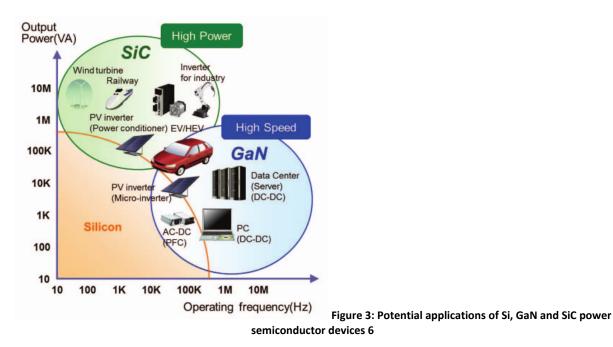
Furthermore, numerous defects in the bulk material or at the interfaces induce drain leakage currents that are not so low and limit the voltage rating of GaN HEMTs. For instance, the drain leakage current of a GaN HEMT is several decades higher than the equivalent (same current rating) SiC MOSFET.

WBG power semiconductors enable faster switching and consequently higher DC/DC frequency with a strong reduction of the size of the passive elements so a possible reduction of the weight and the size, even the cost of such converters.

However, a clear advantage of GaN HEMTs vs. SiC MOSFETs, is a faster switching, mainly because of the lateral structure of GaN HEMTs. That enable GaN HEMTs to operate at higher switching frequencies, higher than 500 kHz, such as DC/DC converters.

Concerning the maximal temperature rating, some SiC MOSFETs could operate at 200 °C and 150 °C for GaN HEMTs. This is a clear advantage for some applications as automotive ones.

3. Targeted Applications



Some studies show the potential applications of silicon, GaN and SiC power semiconductor devices as shown in Figure 3 6. The electric vehicle, EV, and hybrid electric vehicle, HEV, are clearly the applications which today drive the power electronics market, and which in particular enables the strong growth of the market for power components in SiC or even in GaN. However, the availability of such new power semiconductor devices with very good properties, enable to develop

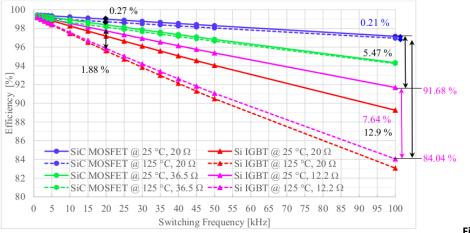


Figure 4: Comparison of a 1.2 kV

SiC MOSFET and 1.2 kV Si IGBT efficiencies in a three-phase inverter

numerous other studies for new applications of such devices. For instance, photovoltaic (PV) inverters, electric traction as railway applications even other stationary applications (wind power, data centers, industry...) 6.

In comparison to Si-based component, for the same level of on conduction losses, SiC power components, enables a clear reduction of the switching losses as shown in Figure 4. That enables a possible reduction of total losses or for embedded applications a clear reduction of the size and mass of the converters.

For high-voltage devices, bipolar devices enable a reduced voltage drop as shown in Figure 5.

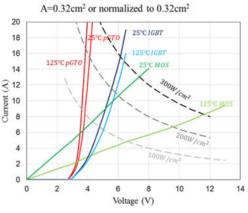


Figure 5: I–V curve comparison of 15 kV SiC P-GTO, IGBT, and MOSFET at 25 $^\circ\text{C}$ and 125 $^\circ\text{C}$

The blocking voltage could be very high as 27 kV for a SiC IGBT 6 but the cost of fabrication of such a device is too high for commercialization. However, power SiC modules 3.3 kV, 750 A are available 6 with the target of railway applications 6.

Another advantage of bipolar power devices is the capability to be optically driven 7 which could simplify the serial association for high-voltage applications.

4. Reliability and Design

Most of the above discussed properties yield a clear advantage for SiC and GaN versus silicon power devices. However, the reliability of SiC and GaN power devices are reduced with respect to silicon ones 7, 7, 7, 7.

4.1 Sic Mosfets

The key issue of the design of SiC MOSFET is the gate oxide channel, because of a reduced electron mobility in the channel. However, manufacturers have optimized the gate oxide fabrication process and reach nowadays good on-resistance. Several SiC MOSFET structures have been developed and commercialized as shown in Figure 6 (a:Planar, b:Trench) and Figure 7 (a: Asymmetric Trench, b: Double Trench). The trench structure enables to decrease the specific on-resistance but the robustness in short-circuits and avalanche modes 6 are addressed (reduced with respect to planar topology ?).

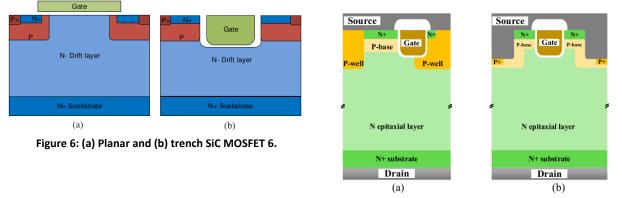


Figure 7: (a) Asymmetric trench and Double trench SiC MOSFETs

The more studied degradation phenomenon in SiC MOSFETs is the threshold voltage shift due to bias temperature instability (BTI) 7,7. Such phenomena are clearly related to trapping/de-trapping near the SiC/SiO₂ interface of the MOSFET channel. This phenomenon is very complex and numerous studies are under progress. Some studies show that it is possible to analyze, even to predict the role of the traps in the MOSFET characteristic drifts 7.

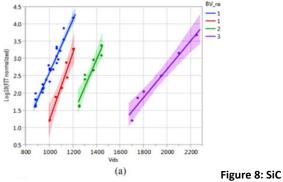
Several standards have been published on the topics as JEDEC-183 (SiC), JEDEC-184 (SiC), but an abundant literature on the subject greatly complicates the analysis or even the prediction of the characteristics of such components.

Short-circuits robustness is another reliability issue. While Si-IGBT datasheets specified the withstand for 10 μ s duration, most SiC-MOSFETs have a lower withstand duration, mainly because the dies are smaller, so the power density to be dissipated during a SiC-MOSFET short-circuit is very high 7. Some TCAD (technology computer-aided design) simulations

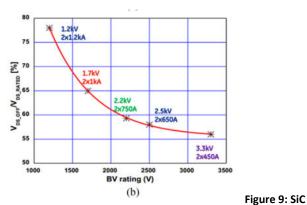
7 have shown that high temperatures are reached during a short-circuit, which could explain most of the failure mechanisms: Interlayer dielectric (ILD) even gate oxide cracks, thermal runaway, metallization melting...

Another interesting reliability issue is the avalanche mode robustness. It had been shown that the cell structure could have a real impact on such robustness 6.

Finally, for high-voltage applications, the impact of cosmic radiation needs a classical trade-off 7, and a breakdown voltage derating depending on the irradiation dose fluence and energy ?.



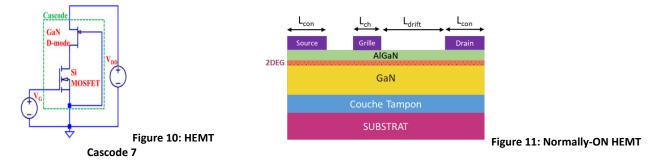
MOSFET with total active area of 7.2 cm², room temperature, and sea level. (a) Failure caused by terrestrial cosmic radiation (manque signification legend 1,2,3) 7.



MOSFET with total active area of 7.2 cm², room temperature, and sea level. (b) voltage derating guideline for failure rate of 100 7.

4.2 GaN HEMTs

The standard AlGaN-GaN hetero-junction HEMT structure yields to a normally-On device 7 (Figure 11). Commercial devices are based on a cascode based on a low-voltage Si-MOSFET and a GaN-HEMT as shown in Figure 10.



Another way to obtain a normally-off HEMT, is to use a Gate Injection Transistor (GIT) 7, based on AlGaN gate even a GaN gate with an ohmic contact. An alternative is the use of a Schottky based GaN gate, i.e. the P-GaN HEMT 7.

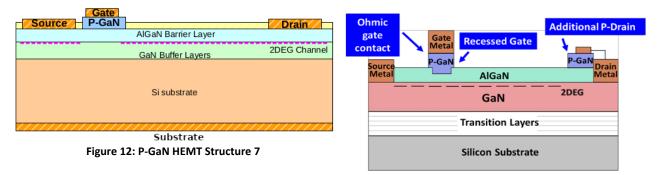


Figure 13: HD-GIT HEMT Structure 7.

Concerning GaN-HEMTs, the most studied degradation phenomena are the current collapse and the degradation of the dynamic on-resistance 7. The analysis of the trapping/de-trapping near the 2-DEG channel, even in GaN or AlGaN layers may explain such complex phenomena. Some TCAD simulations have shown that the analysis event the prediction of the associated reliability issues could be achieved 7 and 7.

JEDEC-180 had been published for GaN devices, providing guidelines for evaluating the switching reliability of planar enhancement-mode, depletion-mode, integrated power solutions and cascode power switches.

Furthermore, other reliability issues are less studied as the short-circuit or maximal voltage robustness, even the degradation due to soft and hard switching 7.

Short-Circuits robustness had been also studied, but it had been shown that it depends strongly on the selected technology 7 even the generation of the dies. Moreover, the withstand in short-circuit had shown to be limited. Breakdown voltage robustness is very low and the critical energy is very small because of some dielectric breakdown 7.

5. <u>Conclusion</u>

Reliability is the main challenge for the massive implementation of WBGs power devices in application. However, most of this reliability issues could be managed at the design level 6, while the positive impact of SiC and GaN power devices on the world energy reduction is very high, particularly for electric vehicles. This is why the massive use of wide-bandgap power devices will inexorably continue its race towards the future of electrification technologies. One main research target remains the analysis and predictions of the WBG reliability issues based on models.

6. **Bibliography**

- [1] Millan, Jose, Godignon, Philippe, Peri**ñà**, Xavier, *et al.* A survey of wide bandgap power semiconductor devices. *IEEE transactions on Power Electronics*, 2013, vol. 29, no 5, p. 2155-2163.
- [2] L. Lorenz, General Introduction of the Potential of Wide Bandgap Semiconductors in Power Electronic Applications, ECPE SiC & GaN User Forum, Erding 26 March 2021.
- [3] Johannesson, Daniel, Nawaz, Muhammad, Jacobs, Keijo, et al. Potential of ultra-high-voltage silicon carbide semiconductor devices. In : 2016 IEEE 4th Workshop on Wide Bandgap Power Devices and Applications (WiPDA). IEEE, 2016. p. 253-258.
- [4] SHE, Xu, HUANG, Alex Q., LUCIA, Oscar, *et al.* Review of silicon carbide power devices and their applications. *IEEE Transactions on Industrial Electronics*, 2017, vol. 64, no 10, p. 8193-8205.
- [5] Nando Kaminski, Oliver Hilt, Wide Band-Gap Status and Future Directions Trends in SiC and Diamond, ECPE SiC & GaN User Forum, Munich 30th June 2021
- [6] Global Market Insights, GaN & SiC Power Semiconductor Market, Oct 2022, read On 3/11/2022
- [7] Allied Market Research, SiC GaN Power Semiconductor Market, Oct 2021, read On 3/11/2022.
- [8] Aarya Padhyegurjar, Will 20cm SiC Wafer Be The Next Standard?, Electronics Foru, April 2022.
- [9] W. Saito *et al.*, "Effect of Buffer Layer Structure on Drain Leakage Current and Current Collapse Phenomena in High-Voltage GaN-HEMTs," in *IEEE Transactions on Electron Devices*, vol. 56, no. 7, pp. 1371-1376, July 2009, doi: 10.1109/TED.2009.2021367.
- [10] UEDA, Tetsuzo. Reliability issues in GaN and SiC power devices. In : 2014 IEEE international reliability physics symposium. IEEE, 2014. p. 3D. 4.1-3D. 4.6.
- [11] DENG, Xiaochuan, ZHU, Hao, LI, Xuan, *et al.* Investigation and Failure Mode of Asymmetric and Double Trench SiC mosfets Under Avalanche Conditions. *IEEE Transactions on Power Electronics*, 2020, vol. 35, no 8, p. 8524-8531.
- [12] VAN BRUNT, Edward, CHENG, Lin, O'LOUGHLIN, Michael J., *et al.* 27 kV, 20 A 4H-SiC n-IGBTs. In : *Materials Science Forum*. Trans Tech Publications Ltd, 2015. p. 847-850.
- [13] SOLTAU, Nils, WIESNER, Eugen, HATORI, Kenji, *et al.* 3.3 kV full SiC MOSFETs-towards high-performance traction inverters. *Bodo's Power Systems*, 2018, p. 22-24.
- [14] SATO, Kenji, KTO, Hirokazu, et FUKUSHIMA, Takafumi. Development of SiC applied traction system for nextgeneration Shinkansen high-speed trains. *IEEJ Journal of Industry Applications*, 2020, vol. 9, no 4, p. 453-459.

- [15] AMMAR, Ali, LAZAR, Mihai, VERGNE, Bertr, *et al.* Optimized Junction Termination Extension and Ring System for 11 kV 4H-SiC BJT. In : *2022 International Semiconductor Conference (CAS)*. IEEE, 2022. p. 191-194.
- [16] Gonzalez, Jose Ortiz, Wu, Ruizhu, Jahdi, Saeed, et al. Performance and reliability review of 650 V and 900 V silicon and SiC devices: MOSFETs, cascode JFETs and IGBTs. IEEE Transactions on Industrial Electronics, 2019, vol. 67, no 9, p. 7375-7385.
- [17] Aichinger, Thomas, Rescher, Gerald, et Pobegen, Gregor. Threshold voltage peculiarities and bias temperature instabilities of SiC MOSFETs. *Microelectronics Reliability*, 2018, vol. 80, p. 68-78.
- [18] CASCINO, Salvatore, SAGGIO, Mario, et GUARNERA, Alfio. Modeling of threshold voltage hysteresis in SiC MOSFET device. In : *Materials Science Forum*. Trans Tech Publications Ltd, 2020. p. 671-679.
- [19] SHOJI, Tomoyuki, KUWAHARA, Makoto, et USUI, Masanori. Dependence of short-circuit withstand capability of SiC MOSFETs on short-circuit failure time. *IEEE Transactions on Power Electronics*, 2021, vol. 36, no 10, p. 11739-11747.
- [20] PULVIRENTI, M., CAVALLARO, D., BENTIVEGNA, N., *et al.* Thermal Model Development for SiC MOSFETs Robustness Analysis under Repetitive Short Circuit Tests. In : *2020 22nd European Conference on Power Electronics and Applications (EPE'20 ECCE Europe)*. IEEE, 2020. p. P. 1-P. 10.
- [21] BOLOTNIKOV, Alexander, LOSEE, Peter, PERMUY, Alfred, *et al.* Overview of 1.2 kV–2.2 kV SiC MOSFETs targeted for industrial power conversion applications. In : *2015 IEEE Applied Power Electronics Conference and Exposition (APEC)*. IEEE, 2015. p. 2445-2452.
- [22] JIANG, Sheng, LEE, Kean Boon, GUINEY, Ivor, *et al.* All-GaN-integrated cascode heterojunction field effect transistors. *IEEE Transactions on power electronics*, 2017, vol. 32, no 11, p. 8743-8750.
- [23] Maroun ALAM, Analyse et caractérisation des performances électriques de composants en nitrure de Gallium, PhD, INSA Lyon, 26/01/2023
- [24] GRECO, Giuseppe, IUCOLANO, Ferdinando, et ROCCAFORTE, Fabrizio. Review of technology for normally-off HEMTs with p-GaN gate. *Materials Science in Semiconductor Processing*, 2018, vol. 78, p. 96-106.
- [25] GaN Systems, GN001 Application Guide, Design with GaN Enhancement mode HEMT, 2018.
- [26] UEMOTO, Yasuhiro, HIKITA, Masahiro, UENO, Hiroaki, et al. Gate injection transistor (GIT)—A normally-off AlGaN/GaN power transistor using conductivity modulation. IEEE Transactions on Electron Devices, 2007, vol. 54, no 12, p. 3393-3399.
- [27] KOZAK, Joseph P., SONG, Qihao, ZHANG, Ruizhe, et al. Robustness of GaN gate injection transistors under repetitive surge energy and overvoltage. In : 2021 IEEE International Reliability Physics Symposium (IRPS). IEEE, 2021. p. 1-5.
- [28] TALLARICO, A. N., MILLESIMO, M., BAKEROOT, Benoit, et al. TCAD modeling of the dynamic V TH hysteresis under fast sweeping characterization in p-GaN gate HEMTs. IEEE Transactions on Electron Devices, 2021, vol. 69, no 2, p. 507-513.
- [29] Meneghesso, Gaudenzio, Meneghini, Matteo, Rossetto, I., *et al.* Reliability and parasitic issues in GaN-based power HEMTs: A review. *Semiconductor Science and Technology*, 2016, vol. 31, no 9, p. 093004.
- [30] LI, Rui, Wu, Xinke, Yang, Shu, *et al.* Dynamic on-state resistance test and evaluation of GaN power devices under hard-and soft-switching conditions by double and multiple pulses. *IEEE Transactions on Power Electronics*, 2018, vol. 34, no 2, p. 1044-1053.
- [31] LI, He, LI, Xiao, WANG, Xiaodan, *et al*. E-mode GaN HEMT short circuit robustness and degradation. In : 2017 *IEEE Energy Conversion Congress and Exposition (ECCE)*. IEEE, 2017. p. 1995-2002.
- [32] LI, Sheng, LIU, Siyang, ZHANG, Chi, *et al.* Comparison investigations on unclamped-inductive-switching behaviors of power GaN switching devices. *IEEE Transactions on Industrial Electronics*, 2021, vol. 69, no 5, p. 5041-5049.