

Explanation-based Tool for Helping Data Producers to Reduce Privacy Risks

Hira Asghar, Christophe Bobineau, Marie-Christine Rousset

► To cite this version:

Hira Asghar, Christophe Bobineau, Marie-Christine Rousset. Explanation-based Tool for Helping Data Producers to Reduce Privacy Risks. Extended Semantic Web Conference, Jamie McCusker; Ernesto Jimenez-Ruiz, May 2023, Heraklion, Greece. hal-04215771

HAL Id: hal-04215771 https://hal.science/hal-04215771

Submitted on 22 Sep 2023

HAL is a multi-disciplinary open access archive for the deposit and dissemination of scientific research documents, whether they are published or not. The documents may come from teaching and research institutions in France or abroad, or from public or private research centers. L'archive ouverte pluridisciplinaire **HAL**, est destinée au dépôt et à la diffusion de documents scientifiques de niveau recherche, publiés ou non, émanant des établissements d'enseignement et de recherche français ou étrangers, des laboratoires publics ou privés.

Explanation-based Tool for Helping Data Producers to Reduce Privacy Risks *

Hira Asghar, Christophe Bobineau, and Marie-Christine Rousset

Université Grenoble Alpes, CNRS, Grenoble INP, LIG, Grenoble, France firstname.lastname@univ-grenoble-alpes.fr

Abstract. This paper demonstrates the interactive user interface PrivEx that helps data producers to reduce privacy risks raised by data collection from service providers in the Semantic Web of Things. PrivEx provides several types of support to data producers in their management of the tension between the privacy risks and the utility of the data they accept to publish. PrivEx is grounded on the formal framework presented in [1] for detecting automatically privacy risks raised by utility queries. In the demonstration, we will illustrate the functionalities of PrivEx, on a smart meter scenario inspired by a real-world use case providing time series of electrical consumptions of different customers associated with some metadata on their demographics, home sizes and equipment.

Keywords: Privacy risks \cdot Data exchange \cdot Semantic Web of Things

1 Introduction

Personal data are increasingly disseminated over the Web through mobile devices and smart environments. They are exploited for developing more and more sophisticated services and applications. All these advances come with serious risks for privacy breaches that may reveal private information wanted to remain undisclosed by data producers. It is therefore of utmost importance to help them to identify privacy risks raised by requests of service providers for utility purposes. In [1], we have presented a formal framework supporting utility-aware privacy preservation in the setting of applications where service providers request collecting data from data producers to perform useful aggregate data analytics. The approach that we promote to face the privacy versus utility dilemma in this setting can be summarized as follows:

- Data producers specify by a set of *privacy queries* (kept secret) the (possibly aggregated) data they *do not want* to be disclosed.

- Data consumers make explicit by a set *utility queries* the data they request to each data producer for offering them services in return.

^{*} Partially supported by MIAI@Grenoble Alpes (ANR-19-P3IA-0003), PERSYVAL-Lab (ANR-11-LABX-0025-01) and TAILOR, a project funded by EU Horizon 2020 research and innovation programme under GA No 952215

H. Asghar et al.

- The compatibility between privacy and utility queries is automatically verified, and in case of incompatibility data producers get an explanation that can be exploited later to help them find an acceptable privacy-utility trade-off.

In this paper, we demonstrate PrivEx an interactive user interface that we have built¹ on top of the implementation of the formal results presented in [1] for detecting automatically privacy risks raised by utility queries. The user interface PrivEx provides several types of support to data producers in their management of the tension between the privacy risks and the utility of the data they accept to publish. First, it presents in an interpretable form the requests of a service provider for utility purpose. Second, it provides a form-based interface for guiding data producers in construction of privacy queries. Third, it detects the privacy risks and provides a factual explanation for each detected privacy risk. Last, it provides several options for modifying the utility queries to reduce the detected privacy risks.

2 Smart Meter Use Case

We consider a smart meter scenario inspired by a real-world use case provided by the *Irish Social Science Data Archive (ISSDA) Commission for Energy Regulation (CER)*². This dataset includes time series of electrical consumptions of different house owners. In addition, pseudonymized metadata are available on customers' demographics, home sizes and equipment associated to the electric consumption time series. For capturing the properties describing the smart meter data and the associated customers' metadata in a uniform way, we have designed a simple RDFS ontology ³.

This ontology provides a shared vocabulary used by service providers to express their utility queries (as illustrated in Figure 1) and by data producers to express their privacy queries (as shown in Figure 2).

In their most general form, the (privacy and utility) queries have 4 parts: (i) a core pattern that specifies the combinations between properties to be satisfied by the requested data; (ii) a constraints part on the values of some of the properties for filtering more precisely the requested data; (iii) a result defining the target properties the values of which must be returned by the query evaluation, and possibly an aggregate function to be computed on groups; and (iv) a time window part, if the aggregate function is computed on a dynamic property (such as issda:consumption), to specify the time intervals over which the aggregation must be computed.

Time windows are specified with two parameters: a *size* to express the duration of each time window, and a *step* to express the time interval separating consecutive time windows, which can thus be sliding (like in the UQ3 query in Figure 1 or tumbling (like in the PQ2 query in Figure 2).

¹ Code is available at https://github.com/repository-code/PrivEx

² https://www.ucd.ie/issda/data/commissionforenergyregulationcer/

³ Available at https://raw.githubusercontent.com/fr-anonymous/puck/main/iss da_schema.ttl

Explanation-based Tool for Helping Data Producers to Reduce Privacy Risks

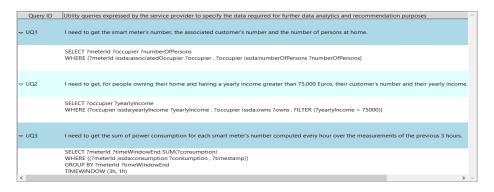


Fig. 1. Example of 3 utility queries expressed in their textual and SPARQL-like syntax

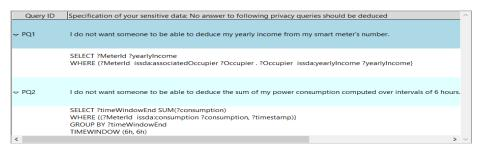


Fig. 2. Example of 2 privacy queries expressed in their textual and SPARQL-like syntax

3 Demonstration Scenario

In the demo, the following functionalities of PrivEx will be demonstrated.

- 1. Guided construction of privacy queries: The form-based interface facilitates the step by step construction of each privacy query as illustrated in Figure 3. In first step, the user enters the textual description of the query to be constructed. The second step (construction of the core pattern of each query) is guided by the display of the ontology to help the user choose properties. For the other parts, the user is guided by the interface to enter their choices easily. During the demo, the attendees can see the interactive construction of privacy query PQ2.
- 2. Detection and explanation of privacy risks: Each detected privacy risk comes with an explanation based on the proof produced by the incompatibility checking algorithm decribed in [1]. Each privacy risk is explained using two different levels as illustrated in Figure 4. The first level simply points out the privacy queries likely to be violated by some utility queries that are also shown to the user. The second level exhibits the corresponding privacy risk by providing a counter example in the form of synthetic data built from the ontology and the (utility and privacy) queries involved. In the demo, attendees can see the explanation for each detected privacy risk.

H. Asghar et al.

3. Guided negotiation to reduce privacy risks: As illustrated in Figure 5, the interface lists several options for negotiating the utility queries involved in privacy risks, either by refusing to answer them, or by modifying their result, or by generalizing their conditions, or by changing the aggregate function, or by changing the time window size or step. In the demo, attendees can observe how the interface guides users for interactively removing or reducing the privacy risks.

/ Add Privacy Query				
Privacy query in words:				
I do not want someone to be able computed over intervals of 6 hour	to deduce the sum of my power con s <mark>Step 1</mark>	nsumption		
Properties:	Constraints:			Output:
issda:associatedOccupier	consumption			Consumption
issdatassociatedBuilding				IT Meterid
issdarrent				Aggregate Step 3
🗆 issdaxown				SUM on consumption
✓ issdaxonsumption Step 2				Time Window Size: 6 h
issda:broadbandInternet				Time Window Step: 6 h
issda:narrowbandInternet				
issda:numberUnderFifteen				
issda:numberOverFifteen				
issda:numberOfPersons				
issdaxhiefIncomeEarnerEducation				
E issdayearlyIncome				
issda:numberOfEmployees issda:yearlyTurnover				
i issdatyeariyTumover				
Privacy query building in query lang	uage:			
SELECT FilmeWindowEnd SUM (roonsum WHEBE (TAVEreld issak consumpti GROUP BY 7timeWindowEnd TIMEWINDOW (6h, 6h)	ption) on ?consumption, ?timestamp)}			
Reset		Save Query Ste	p 4	

Fig. 3. Screenshot of the steps followed for the construction of privacy query PQ2

	Privacy Risks Analysis	 Ī
⊽	Privacy risk detected!	
⊽	Answering the utility query UQ3 can reveal some answers of privacy query PQ2.	
~	-> Answering UQ3 over two contiguous time windows that cover exactly a time window of PQ2, may provide the following answers: (meterNum1, 02-05-2023 1626:17, 5) (meterNum1, 02-05-2023 1626:17, 3) -> As UQ3 and PQ2 compute the same aggregate, these two consecutive answers to UQ3 can be combined to compute the following answer of PQ2: (02-05-2023 19:26:17, 8)	

Fig. 4. Screenshot illustrating the explanation of detected privacy risk

Explanation-based Tool for Helping Data Producers to Reduce Privacy Risks

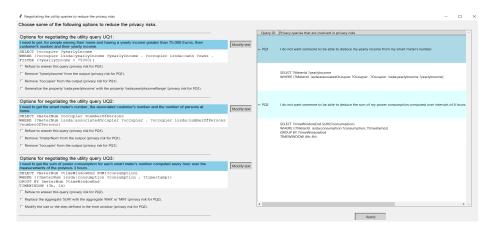


Fig. 5. Screenshot of the interface for guiding the negotiation of privacy risks

The functionalities of *PrivEx* are demonstrated in a demo video that is accessible via the following link: https://www.veed.io/view/3f1f8db3-0ca 8-4ebc-b143-52bdc26f73de?panel=share

Reference

 Asghar, H., Bobineau, C., Rousset, M.C.: Identifying privacy risks raised by utility queries. In: Web Information Systems Engineering – WISE 2022: 23rd International Conference, Biarritz, France, November 1–3, 2022, Proceedings. p. 309–324. Springer-Verlag, Berlin, Heidelberg (2022). https://doi.org/10.1007/978-3-031 -20891-1_22, https://doi.org/10.1007/978-3-031-20891-1_22