

Morphological and dietary adaptations to different socio-economic systems in Chalcolithic dogs

Colline Brassard, Marie Balasse, Adrian Bălăşescu, Valentin Radu, Morgane Ollivier, Denis Fiorillo, Anthony Herrel, Stéphanie Bréhard

▶ To cite this version:

Colline Brassard, Marie Balasse, Adrian Bălăşescu, Valentin Radu, Morgane Ollivier, et al.. Morphological and dietary adaptations to different socio-economic systems in Chalcolithic dogs. Journal of Archaeological Science, 2023, 157, pp.105820. 10.1016/j.jas.2023.105820. hal-04199928

HAL Id: hal-04199928 https://hal.science/hal-04199928

Submitted on 8 Sep 2023

HAL is a multi-disciplinary open access archive for the deposit and dissemination of scientific research documents, whether they are published or not. The documents may come from teaching and research institutions in France or abroad, or from public or private research centers. L'archive ouverte pluridisciplinaire **HAL**, est destinée au dépôt et à la diffusion de documents scientifiques de niveau recherche, publiés ou non, émanant des établissements d'enseignement et de recherche français ou étrangers, des laboratoires publics ou privés.

- 1 Morphological and dietary adaptations to different socio-economic systems
- 2 in Chalcolithic dogs
- 3
- 4 Colline Brassard^{1,2*}, Marie Balasse^{1*}, Adrian Bălăşescu^{3,5}, Valentin Radu^{4,5}, Morgane Ollivier⁶, Denis
- 5 Fiorillo¹, Anthony Herrel², Stéphanie Bréhard¹
- 6 1 Archéozoologie, Archéobotanique, Sociétés Pratiques et Environnements (AASPE), UMR 7209, CNRS-
- 7 Muséum national d'Histoire naturelle, 75005 Paris, France.
- 8 2 Mécanismes adaptatifs et évolution (MECADEV), UMR 7179, Muséum national d'Histoire naturelle,
- 9 75005 Paris, France.
- 10 3 "Vasile Pârvan" Institute of Archaeology, Romanian Academy, Bucharest, Romania.
- 11 4 National Museum of Romanian History, Bucharest, Romania.
- 12 5 ArchaeoSciences ICUB, University of Bucharest, Romania.
- 13 6 Ecosystèmes, biodiversité, évolution (ECOBIO), UMR 6553, University of Rennes, CNRS, Rennes,
- 14 France.
- 15
- 16 (*) these authors contributed equally to this work.
- 17 To whom correspondence may be addressed: Colline Brassard (<u>co.brassard@gmail.com</u>) or Marie Balasse
- 18 (marie.balasse@mnhn.fr)

- 19 Author Contributions: Colline Brassard, Marie Balasse, Stéphanie Bréhard and Anthony Herrel designed
- 20 research. Marie Balasse and Denis Fiorillo performed stable isotope data acquisition and analyses in the
- 21 context of a project (CROC) lead by Morgane Ollivier. Marie Balasse performed analyses and
- 22 interpretations of the stable isotopic data. Colline Brassard performed geometric morphometric (GMM) data
- 23 acquisition and analyses. Colline Brassard, Stéphanie Bréhard Anthony Herrel interpreted the GMM data.
- 24 Adrian Bălăşescu, Stéphanie Bréhard and Valentin Radu provided archaeological samples of dogs for
- 25 GMM analyses and detailed information regarding the archaeological contexts from which they were
- 26 recovered. Colline Brassard, Marie Balasse, Stéphanie Bréhard and Anthony Herrel wrote the manuscript,
- 27 with the scientific and editing input from Adrian Bălăşescu and Valentin Radu. All authors reviewed the
- 28 manuscript and the supplementary information.
- 29 **Competing Interest Statement:** The authors declare no competing interests.

30 Abstract

31 Dogs have cohabited with humans since the Upper Paleolithic and their lifestyle and diet during 32 late prehistory probably already depended on the role they played in past societies. Here, we 33 used a combination of stable isotope analyses and three-dimensional geometric morphometrics 34 to test for differences in, and associations between, diet and mandibular morphology based on 35 150 dogs of three sites of the Chalcolithic Gumelnita culture in Romania (4,550-3,900 cal. BCE) 36 characterized by different socio-economic systems. At Harsova-tell and Bordusani-Popina, where 37 the subsistence economy is mainly based on herding, dogs have a variable diet that is rich in 38 domestic animals (sheep, cattle, pig) and may contain fish. In contrast, at Vităneşti-Măgurice, 39 where hunting predominates, the diet of dogs is more specialized towards large game (red deer, 40 aurochs, wild horse), reflecting the composition of human food refuse. Moreover, dogs have more 41 robust (but not larger) mandibles at this site with shapes suggesting a greater importance of the 42 temporal muscle important for the capture of large prey and the breaking of large bones. The 43 strong covariation between mandible shape and stable isotope signatures suggests functional 44 adaptations to diet. Overall, our results support the idea that prehistoric dogs adapted to human 45 lifestyles.

46 **Keywords:** Chalcolithic, dog, mandible, isotopes, geometric morphometrics

47 Highlights

48	٠	Dog remains from Romanian Chalcolithic sites allowed analyses of diet and jaw shape
49	•	Dog diet and jaw shape reflect the human subsistence economy
50	•	Where hunting prevails, dogs show low $\delta 15N$ values corresponding to large game
51	•	When hunting predominates, dogs have more robust but similar sized mandibles
52	•	Covariations between diet and jaw shape show functional adaptations to diet

53 Introduction

54 In Europe, dogs have been integrated within human groups at least since the Magdalenian 55 period, circa 17,000 years ago (Boudadi-Maligne et al., 2020; Hervella et al., 2022; Janssens et 56 al., 2018). From the Mesolithic onwards, they played a diversity of roles, as they were subjected 57 to social or symbolic practices, were used as food supply (Grandal-d'Anglade et al., 2019; 58 Horard-Herbin et al., 2014; Larsson, 1994), and were also probably allies in hunting activities and 59 served for the protection of camps or villages. Accordingly, they were in the foreground of 60 changes in subsistence strategies or cultural practices which may have influenced their access to 61 food as well as their lifestyle (e.g. Arendt et al., 2016; Grandal-d'Anglade et al., 2019; Ollivier et 62 al., 2016). This may have left imprints on dog skeletal remains involving both the stable isotopic 63 signature reflecting diet (Grandal-d'Anglade et al., 2019; Laffoon et al., 2015; Schulting and 64 Richards, 2002) and jaw shape which is determined in part by muscle forces and prey properties 65 (Brassard et al., 2020c; Neaux et al., 2022; Nogueira et al., 2009).

66 Several previous studies have used three-dimensional (3D) geometric morphometrics to explore 67 the morphological diversity of ancient canids in North America or Russia (Ameen et al., 2017; 68 Drake et al., 2015, 2017; Ledoux and Boudadi-Maligne, 2015; Losey et al., 2022a). Yet, only a 69 few have focused on European Neolithic dogs (Brassard et al., 2022). We previously 70 demonstrate that, in Europe, dogs exhibit an important range of morphological variability in 71 mandible shape and size as early as the Neolithic and Chalcolithic (Brassard et al., 2022). The 72 lower jaw of modern and ancient dogs was found to differ in functionally important areas, possibly 73 reflecting differences in diet, competition, or the implication of ancient dogs in hunting or defense. 74 However, whether and how this diversity in mandible shape is related to specific environmental or 75 anthropogenic factors remains largely unexplored. In southern Romania, a great number of dog 76 remains – especially mandibles – were found in settlements from the Late Chalcolithic Gumelnita 77 culture, dated from circa 4,550-3,900 cal. BCE (Bălăşescu, 2014; Bălăşescu et al., 2005b, 2005a; 78 Lazăr et al., 2016). The chrono-cultural context and subsistence economy of human communities 79 at these sites are well-documented, offering the opportunity to better understand the 80 morphological variability in dogs in Eastern Europe at that time. In particular, the Gumelnita 81 culture is characterized by an important diversity in animal exploitation systems in comparison 82 with preceding Chalcolithic cultures (Bréhard and Bălăşescu, 2012). While subsistence 83 economies rely on cattle and sheep/goat husbandry during the Early Chalcolithic, large game 84 played a major role in some communities of the Gumelnita, and a great variability is observed 85 among both the preferentially hunted and reared mammals (i.e., cattle, sheep/goat or pig) 86 species. These differences among Gumelnita communities possibly impacted the diet and role of 87 dogs as well as their morphology. Given that the mandible must resist the forces generated

during biting, the consumption and/or hunting of different food items likely imposes different
selective pressures on mandible shape that may reflect these different contexts (Karamani et al.,
2022: Neaux et al., 2022).

91 In this study we focused on three geographically and chronologically close sites: Hârşova-tell, 92 Borduşani-Popină and Vităneşti-Măgurice (Fig. 1). Despite the fact that these sites all relate to 93 the Gumelnita culture and are partly contemporary, significant differences in their socio-economic 94 systems have been described previously. Whereas the animal exploitation system mostly relies 95 on husbandry at Borduşani-Popină and Hârşova-tell (although a substantial part of the 96 subsistence was also derived from aquatic resources, i.e. fish and bivalves), wild taxa 97 predominate the mammal assemblage (up to 61%) at Vitănești-Măgurice (Bălășescu et al., 98 2005a, 2005b; Bréhard and Bălăşescu, 2012) (Fig. 1, SI 1). The greater importance of hunting 99 activities at Vitănesti-Măgurice, which focused on large game such as red deer, aurochs, wild 100 boar, and wild horse (Fig. 1, SI 1) may have had repercussions on dogs. Indeed, the dogs from 101 Vitănești-Măgurice were likely more involved in hunting activities, and the proportion of large 102 game in their diet may have been more important. The lower proportion of dog remains in the 103 mammal assemblage of Vitănești-Măgurice compared to Bordușani-Popină and Hârșova-tell (Fig. 104 1; SI 1) supports the assumption that dogs had different roles/tasks. At all sites dog carcasses 105 were, however, skinned, dismembered, and used for consumption as attested by numerous cuts 106 and localized burn marks observed on the bones (Lazăr et al., 2016) (SI 2). In addition, 107 preliminary stable isotope analyses performed on dog bone collagen (Balasse et al., 2017, 2016) 108 suggest differences in diet as attested by the lower stable nitrogen isotope values for the dogs 109 from Vitănești-Măgurice.

- 110 To test whether dogs exhibit differences in diet and morphology between Gumelnita sites
- 111 characterized by either predominant hunting (Vitănești-Măgurice) or husbandry (Hârșova-tell and
- 112 Borduşani-Popină), we used two complementary approaches, stable isotope analyses and
- 113 geometric morphometrics. Many studies have explored ancient dogs diet through stable isotope
- analyses in a variety of contexts (e.g. Drake et al., 2017; Grandal-d'Anglade et al., 2019; Laffoon
- 115 et al., 2015; Losey et al., 2022b; Schulting and Richards, 2002). Additionally, as mentioned
- above, 3D geometric morphometrics has been proven to be helpful to describe morphological
- 117 variability in ancient canids/dogs (Brassard et al., 2022; Drake et al., 2017, 2015; Losey et al.,
- 118 2022a). However, stable isotope analyses and GMM are rarely combined in dogs (Drake et al.,
- 119 2017; Losey et al., 2022b). Although the combination of these approaches can bring new and
- 120 complementary insights into the adaptation of species to their environment (Balasse et al., 2016;
- 121 Barberena et al., 2020; Cucchi et al., 2016), in particular by testing the covariation between
- 122 mandibular morphology and the stable isotope signature. Stable carbon and nitrogen isotope

- 123 ratios (δ^{13} C and δ^{15} N) in bone collagen can be used to test the contribution of different dietary
- sources, provided that these are isotopically distinct. Previous studies on the faunal remains from
- 125 Vitănești-Măgurice, Bordușani-Popină and Hârșova-tell showed differences between the δ^{13} C
- 126 and $\delta^{15}N$ values measured in three large animal categories present in the subsistence economy:
- domestic mammals, wild terrestrial mammals, and fish (Balasse et al., 2017, 2016). At all sites,
- 128 fish had generally lower δ^{13} C values compared to terrestrial fauna and the highest δ^{15} N values in
- the entire food network (in case of piscivorous fish). Moreover, domestic herbivores (cattle and
- 130 sheep) yielded higher δ^{13} C and δ^{15} N values than wild herbivores (aurochs, red deer, roe deer,
- 131 wild boar and wild horse). Consequently, the respective contribution of these three main items in
- 132 the diet of dogs can be investigated using their bone collagen δ^{13} C and δ^{15} N values.
- 133 In parallel, geometric morphometrics is commonly used to describe bone shape allowing to
- 134 guantify morphological diversity (e.g. Brassard et al., 2022; Drake et al., 2017, 2015; Losey et al.,
- 135 2022a). In this study we focused our analyses on the shape of the lower jaw (i.e., the mandible).
- 136 Not only is it well preserved in archaeological faunal assemblages, but in modern dogs it has
- 137 been proven to be informative on the overall shape of the head (Brassard et al., 2020b) and
- 138 masticatory function through its relation with muscle size and position, and bite force (Brassard et
- al., 2020a,c). The shape of the mandible is not only determined by genetics but it is also shaped
- 140 by environmental and anthropogenic constraints (phenotypic plasticity), as previously
- demonstrated in other taxa (e.g. Anderson et al., 2014; Neaux et al., 2022). By performing
- 142 geometric morphometrics analyses on all mandibles for which stable isotopic data are available,
- 143 we can quantitatively test for a link between morphology and diet. This may in turn provide
- 144 information on the adaptation of contemporary dogs to different living conditions according to the
- 145 socio-economic system.

146 Material and methods

147 Archaeological sites under study

- 148 Hârșova-tell (Constanța County) and Borduşani-Popină (Ialomița County) are located
- 149 approximately 20 km apart, on the Danube River Plain in South-Eastern Romania. The
- 150 Borduşani-Popină village was established on the large islands of Balta Ialomiței and Hârşova-tell
- 151 on the eastern side of the river. Vitănești-Măgurice (Teleorman County) is located around 250 km
- 152 further west, in the Teleorman river floodplain in the middle South of the country.

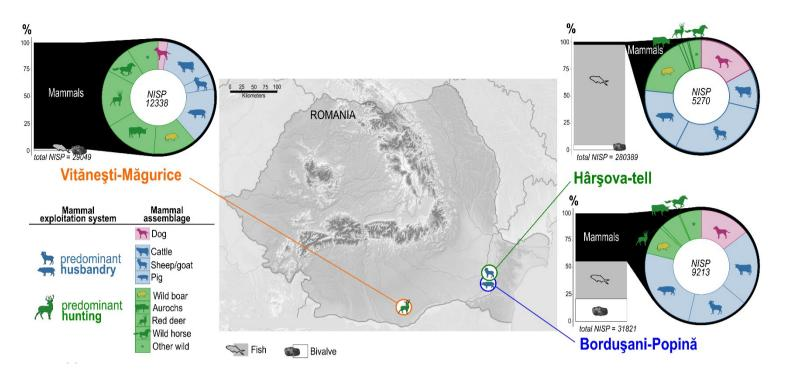


Fig. 1. Location of the three Romanian archaeological sites of the Late Chalcolithic Gumelniţa
culture considered in this study, with bar and pie charts representing the relative proportion of
mammals and aquatic resources (i.e. fish and bivalves) in the faunal assemblages at each site
("total NISP"), and of the main taxa identified among the mammal assemblages (see SI 1 for raw
data). The color of each site is used as a color code in the following figures. Different symbols
indicate the main mammal exploitation system. Other wild: roe deer, wild carnivores, and beaver.
NISP: number of identified specimens.

161 Cultural attribution and dating

162 In this study, we only considered the animal remains which are related to the Gumelnița

163 occupation of these settlements. Dogs from these sites are sub-contemporary, since the

164 Gumelnița occupation is radiocarbon dated to *circa* 4,500-4,250 cal. BCE at Borduşani-Popină

165 (Bréhard et al., 2014; Gillis et al., 2013), *circa* 4,350-4,050 cal. BCE at Hârşova-tell (Bréhard and

166 Bălăşescu, 2012), and *circa* 4480-4000 cal. BCE at Vităneşti-Măgurice (see SI 3).

167 Socio-economic systems

- 168 Important differences in the socio-economic systems exist between the three sites during the
- 169 Gumelnita occupation. When considering mammals, the subsistence economy mostly relies on
- 170 husbandry at Borduşani-Popină and Hârşova-tell with 79% and 77% of the identified mammal
- 171 remains being domestic (Fig. 1, SI 1). At Borduşani-Popină, domestic pigs predominate the
- 172 number of remains, followed by domestic cattle, sheep/goats, and dogs (see synthesis in

(Bréhard and Bălăşescu, 2012)) (SI 1). At Hârşova-tell, domestic sheep/goats dominate during 173

- 174 the Gumelnita occupation, followed by domestic pigs, dogs, and cattle. In contrast, at Vitănesti-
- 175 Măgurice, hunting was very important during the Gumelnita: wild taxa, mostly red deer, aurochs,
- 176 wild boar, and wild horses, represent 61% of the mammal remains (Fig. 1, SI 1). Moreover,
- 177 aquatic resources were collected in large quantities during the Gumelnita at Hârsova-tell and
- 178 Bordusani-Popină, Based on the total number of identified specimens (total NISP), fish represent
- 179 93% and 34% of the total archaeozoological remains, respectively, bivalves represent 5% and
- 180 21%, and mammals 2% and 45% (Bălăşescu et al., 2005b) (Fig. 1). At Vităneşti-Măgurice, these
- 181 resources probably played a less important role as fish remains represent less than 1%, bivalves
- 182 1%, and mammals 98% of the remains. The very low relative proportion of fish at this site should,
- 183 however, be taken with caution as sediments have not been sieved during excavations at this
- 184 site, contrary to Hârşova-tell and Borduşani-Popină.

185 The relative proportion of dog remains is very high in the faunal assemblages of Borduşani-

186 Popină and Hârşova-tell during the Gumelnita occupation (15% and 17% of mammal remains,

187 respectively), compared to Vitănești-Măgurice (3%; Fig. 1, SI 1). At the three sites, dog bones are

188 fragmented and were found mixed with bones from other taxa in areas of household refuse.

- 189 Numerous cuts and localized burn marks were observed on dog bones, attesting that carcasses
- 190 were skinned and dismembered, and that the meat was eaten (Lazăr et al., 2016) (SI 2).

191 Clear evidence of bone gnawing by dogs (or other carnivores) and pigs has been described at 192

the three sites (the number of bones gnawed ranges from 8% to 18% of the total mammal

193 remains, Bălăşescu unpublished), proving that dogs had access to carcasses at the three

194 settlements.

195 Material

196 The study material used for the shape analysis is composed of 77, 46, and 27 dog (Canis

197 familiaris) mandibles from Borduşani-Popină, Hârşova-tell, and Vităneşti-Măgurice respectively

198 (see details about the sample in SI 4). For preliminary comparison of mandible sizes, we also

199 considered mandibles of modern (n=8) and ancient wolves (n=7, including 3 from Vitănești-

- 200 Măgurice) that were previously studied in Brassard et al. (2022). Dogs were primarily
- 201 distinguished from wolves based on their mandibular size (see Brassard et al., 2022; see SI 6).
- 202 To limit the effect of ontogeny, only dentally mature specimens with the first molar completely
- 203 erupted were considered for geometric morphometric analyses. Among those, a subsample of 19
- 204 dogs from Borduşani-Popină, 17 dogs from Hârşova-tell, and 26 dogs as well as two foxes
- 205 (Vulpes vulpes) and three wolves (Canis lupus) from Vitănești-Măgurice were selected for stable
- 206 isotope analysis. These newly acquired data complement previously published data from five dog

207 mandibles from each site (Balasse et al., 2016). Right and left mandibles were included to
208 increase the sample. At each site, we checked that they belong to different individuals (Minimum
209 Number of Individuals) by visually examining the global morphology, and by comparing the 3D
210 models and stable isotope signatures.

211 Bone collagen extraction and stable isotope analysis

212 Bone was sampled by sawing. After bone external surfaces and the spongiosa were removed by 213 drilling, the bone was mechanically reduced to powder and only the 355-710 micrometer fraction 214 was used for collagen extraction. Collagen was extracted from about 200-300 mg of this powder 215 following the procedure described by Bocherens et al. (1991), except for the final solubilization 216 step which was performed at 70°C. Coupled measurements of δ^{13} C and δ^{15} N values were 217 conducted on approximately 350 micrograms of collagen on an elemental analyzer (Thermo 218 Flash 2000) interfaced to a Thermo DeltaVAdvantage IRMS. The analytical precision, determined 219 by six to 12 analyses of our laboratory standard (alanine) within each run, varied from 0.05% to 220 0.14‰ for δ^{13} C and from 0.10‰ to 0.16‰ for δ^{15} N, and from 0.20% to 0.35% for C content and 221 from 0.07% to 0.13% for N content. Over the course of the analyses the alanine standard gave 222 mean values of +0.75 ± 0.13% for δ^{15} N (N =40, expected value = +0.59%), -21.57 ± 0.17% for 223 δ^{13} C (n=30, expected value = -22.16‰), 15.60 ± 0.19% for N content (N = 24, expected value = 224 15.72%) and 40.36 \pm 0.59% for C content (expected value = 40.44%). The stable isotope ratios 225 were corrected accordingly using the Marbre LM average values for each analysis session. We 226 compared the δ^{15} N values of dogs between the three sites using a Wilcoxon-Mann Whitney rank 227 test. At each site, $\delta^{15}N$ and $\delta^{13}C$ values measured in dogs were further compared to those 228 previously measured in the associated fauna to provide broad guidance on the composition of the 229 diet in dogs. Yet, this does not allow to account for the relative weight of the different isotopic 230 items. Data from Borduşani-Popină and Hârşova-tell were considered together as the δ^{15} N and 231 δ^{13} C values measured in the different species at both sites do not differ significantly (Balasse et 232 al., 2017).

233 3D modelling of mandibles and geometric morphometric analyses

Three-dimensional numeric models of the mandibles were obtained using photogrammetry. One hundred photographs were taken from different angles while turning around the bone. The photos were aligned using 'Agisoft PhotoScan' (©2014 Agisoft LLC, St Petersburg, Russia). Where needed, the models were repaired (windows corresponding to extractions for DNA samples were filled in), cleaned, simplified, and mirrored (all mandibles were transformed into a 'right' mandible) using © 'Geomagic Wrap' 2013.0.1.1206 and 'MeshLab' v 2020.03 (Cignoni et al., 2008). 240 Three-dimensional landmarks were placed on the 3D models using the 'Landmark' software, 241 version 3.0.0.6 (©IDAV 2002-2005) (Wiley et al., 2005). Three landmarking protocols were 242 considered based on the fragmentation of the material (Fig. 2, sample sizes for each protocol are 243 reported in Table 1; see SI 4 for a listing of the mandibles included in each protocol). The first 244 protocol is the most representative of the overall shape of the mandible, with a total of 388 245 landmarks (including 23 anatomical landmarks, 190 sliding semi-landmarks on curves, and 175 246 sliding semi-landmarks on the surface). Yet, whereas this protocol represents the sites of 247 Borduşani-Popină and Hârşova-tell well, the mandibles from Vităneşti-Măgurice are mostly too 248 fragmented to be included in the analyses with this protocol (n=2). To provide better comparisons 249 with dogs from Vitănești-Măgurice, we used two other protocols adapted to fragmented 250 mandibles. The second protocol is the most representative of the shape of the mandibular body, 251 with a total of 121 landmarks (including 14 anatomical landmarks, 40 sliding semi-landmarks on 252 curves, and 67 sliding semi-landmarks on the surface). It allows to increase the sample size for 253 Vitănești-Măgurice (n=14), and thus to consider this site. The third protocol is a subsample of the 254 first protocol and only represents a very small part of the mandibular body at the junction with the 255 mandibular ramus (involving only six anatomical landmarks and 20 sliding semi-landmarks on 256 curves). This last protocol is less representative of the overall shape of the mandible, but allows 257 to incorporate more mandibles in the analyses (n=150), in particular mandibles from Vitănesti-258 Măgurice which are often fragmented (n=27, see sample details in Table 1).

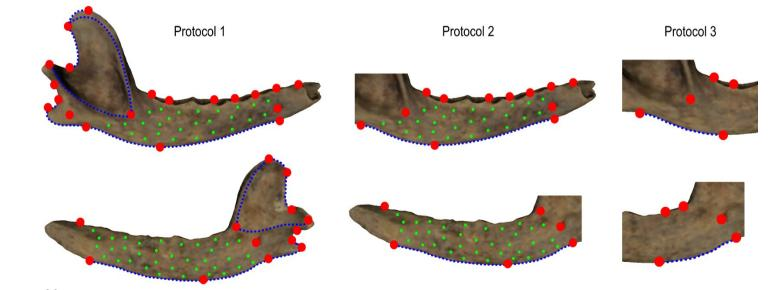


Fig. 2. Landmarking protocols according to the different fragmentation patterns. Different types of
 landmarks are represented by different colors: anatomical landmarks are in red, sliding semi landmarks on curves are in blue, sliding semi-landmarks on surfaces are in green. Sample sizes
 for each protocol are reported in Table 1.

All statistical analyses were run in 'R' version 4.0.0 (2020-04-24) (R Core Team, 2021). The

- sliding semi-landmarks were slid and transformed into spatially homologous landmarks using a
- sliding semi-landmark procedure minimizing the overall bending energy, implemented in the
- 267 'Morpho' package (version 2.9) in R (Schlager, 2013). To decompose the mandible form into
- centroid size (a proxy of the overall size of the object) and shape (which represents the
- 269 proportions based on the differences between the different landmarks), we performed a
- 270 Generalized Procrustes analyses (GPA) (Goodall, 1991) using the function 'procSym' (Dryden
- and Mardia, 2016; Gunz et al., 2005; Klingenberg et al., 2002) from the package 'Morpho'. A well-
- 272 preserved mandible was warped to the consensus of the GPA using thin-plate spline deformation
- 273 for all further visualizations (Klingenberg, 2013).

274 To test for differences in mean mandible centroid size, we performed ANOVAs using the function 275 'aov'. To compare morphological disparity (i.e. variability) in mandible shape between sites we 276 performed a disparity test using the function 'morphol.disparity(coords \sim 1, groups= \sim site, iter = 277 999)' in the package 'geomorph' (Foote, 1993; Zelditch et al., 2012). This function estimates the 278 morphological disparity for each group (which is the Procrustes variance within each group 279 without covariates and using the overall mean of the sample, the value being adjusted by the 280 sample size for each group) and performs pairwise comparisons to identify differences among 281 groups. To test for differences in mean mandible shape, we performed Procrustes ANOVAs and 282 post-hoc tests, using the functions 'procD.lm(coords~site, iter=999)' and 'pairwise', respectively 283 (Adams and Collyer, 2017, 2016; Anderson and Braak, 2003; Anderson, 2001; Collyer et al., 284 2015; Goodall, 1991). Differences between sites were visualized using Canonical Variate 285 Analysis (CVA), which maximizes among-group variances relative to within-group variances 286 (Campbell and Atchley, 1981; Klingenberg and Monteiro, 2005). CVA was performed on the 287 scores of the first Principal Components to reduce the number of variables (representing 97% of 288 the total variability in shape). To visualize shape deformations along the canonical axes, we 289 calculated the theoretical minimum and maximum shapes for each axis, and visualized the 290 deformation from the mean shape of the total sample towards these theorical shapes (for 291 visualization purposes deformations were amplified by a factor 2) using functions 'restoreShapes' 292 and 'plotRefToTarget'. Considering that the effectiveness of the CVA to discriminate groups is 293 strongly dependent on the ratio between the number of variables and sample size (Mitteroecker 294 and Bookstein, 2011) we also performed k-Nearest Neighbour Classification (k-NN) with a leave-295 one-out cross validation (using function 'knn.cv' from package 'class') (Ripley, 1996; Venables et 296 al., 2002). k-NN is a non-parametric method that classifies an individual according to the a priori 297 classification of its k neighbors (by Euclidean distance) using a majority vote. KNN is less 298 sensitive to number of variables with respect to the sample size than the CVA. The k was 299 determined using function knn.cv: we kept the k which led to the best cross-validation rate.

300 Considering that the leave-one out procedure leads to different results each time the analyses

are conducted, the results have to be considered as an approximate success rate.

We tested the relationship between isotopic signature (δ^{13} C and δ^{15} N) and morphometric data (mandible shape) for a subsample of mandibles for which we had both types of data (sample size for each protocol is reported in Fig. 4). We explored the patterns of covariation between the two datasets using a Two-Block Partial Least Square regression (2B-PLS), using the function 'pls2B' (Rohlf and Corti, 2000). P-values were calculated based on 1000 permutations. Visualisation at the minimum or maximum of the PLS axis was obtained using the functions 'plsCoVar', 'tps3d' and 'deformGrid3D'.

309 Results

310 Bone collagen stable isotope analysis

311 Of the 67 bone powders, only one from Harşova-tell (Har3) was lost due to complete dissolution 312 during the initial demineralisation step with 1M HCI. One specimen from Vitănești-Măgurice 313 (Vit12) also had an unusual sandy aspect after freeze-drying and low C and N contents (13.8% 314 and 5.0% respectively) and was excluded from the final dataset. Collagen extraction yielded an 315 average of 71 mg/g at Borduşani-Popină (27 to 123 mg/g), 99 mg/g at Hârşova-tell (64 to 124 316 mg/g), and 82 mg/g at Vitănești-Măgurice (23 to 127 mg/g) (SI 4). Carbon contents vary from 317 31% to 44%, nitrogen contents from 12% to 16% and atomic C:N ratios from 3.12 to 3.28, 318 satisfying the criteria defined for reliable stable carbon and nitrogen isotope ratios (Ambrose, 319 1990; DeNiro, 1985; Guiry and Szpak, 2021).

320 The distribution of stable isotope values in dogs from the three sites are shown in Fig. 3 and

321 reported in SI 4. Dogs δ^{13} C values overlap at the three sites, ranging from -23.0% to -18.8%.

322 However, the dispersion in δ^{13} C values measured in dogs is considerably reduced at Vitănești-

323 Măgurice (coefficient of variation δ = 0.46‰; from -21.2‰ and -20‰), compared to Borduşani-

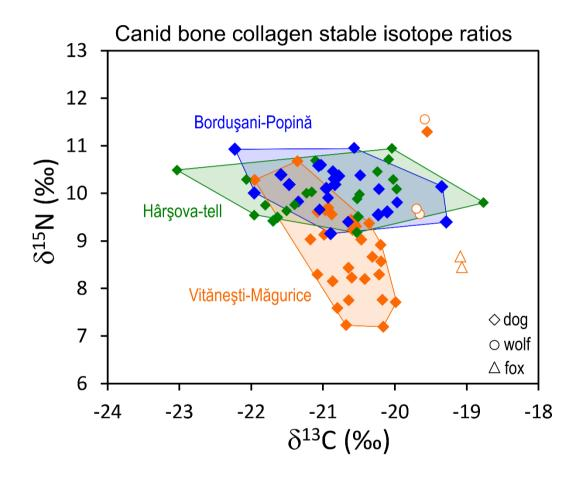
324 Popină ($\delta = 0.70\%$; -22.2‰ to -19.3‰) and Hârşova-tell ($\delta = 0.96\%$; -23‰ to -18.8‰). At

Borduşani-Popină and Hârşova-tell, dog δ^{15} N values vary within the same range (9.2‰ to

326 10.9‰). In contrast, the dogs from Vităneşti-Măgurice show a larger range (7.2‰ to 11.3‰) and

- 327 globally lower δ^{15} N values, with a majority of them (14/25 or 56%) below the lowest values
- 328 measured at Borduşani-Popină and Hârşova-tell (<9.2‰). When considering this new dataset
- 329 with previously published data for dogs at the three sites (Balasse et al., 2016), the δ^{15} N values
- 330 measured in the dogs from Vităneşti-Măgurice are significantly lower than those measured at
- 331 Borduşani-Popină and Hârşova-tell considered together (Wilcoxon-Mann Whitney rank T-test, W=
- 332 168.5, p=4.10-8). The two foxes at Vitănești-Măgurice have higher δ^{13} C values compared to dogs

333 (-19.1‰ each) and rather low δ^{15} N values (8.5‰ and 8.7‰), reflecting the significant contribution 334 of fruits to their diet (Castañeda et al., 2020; Cavallini and Volpi, 1996). At Vităneşti-Măgurice, the 335 three wolves have δ^{15} N values of 9.6‰ to 11.6‰, among the highest within terrestrial vertebrates 336 at this site. It is noteworthy that one dog from Vităneşti-Măgurice (Vit38) differs from its 337 counterparts at this site with higher values of δ^{13} C (-19.6‰) and δ^{15} N (11.3‰), more similar to 338 those measured in one wolf, yet it is clearly a dog according to its mandibular size (Brassard et 339 al., 2022).



340

Fig. 3. Results from stable carbon (δ^{13} C) and nitrogen (δ^{15} N) isotope analysis in canid bone collagen from Borduşani-Popină (*n*=24), Hârşova-tell (*n*=21) and Vităneşti-Măgurice (dogs = 31, wolves = 3 and foxes = 2). The dataset includes the data previously published in (Balasse et al., 2016).

When $\delta^{15}N$ and $\delta^{13}C$ values of dogs are compared to those of the associated fauna (Fig. 4) we observe that, at the three sites, dogs occupy the highest place in the terrestrial food web: they show the highest $\delta^{15}N$ values, only being surpassed by the wolf at Vităneşti-Măgurice. This place is shared with the pigs at Vităneşti-Măgurice, and to a lower extent at Borduşani-Popină and Hârşova-tell. Most $\delta^{15}N$ values measured in Vităneşti-Măgurice for wild and domestic herbivores do not differ significantly from those measured at Borduşani-Popină and Hârşova-tell (SI 5) 351 except for the red deer, which shows slightly lower values at Vitănesti-Măgurice ($\delta^{15}N = 5.5 \pm 0.3$, 352 versus 6.0 ± 0.5 at Bordusani-Popină and Hârsova-tell). More significantly, at the three sites, 353 globally lower δ^{15} N values are measured in large wild herbivores (red deer, aurochs and wild 354 horse) compared to domestic animals (cattle, sheep and pig) (Fig. 4). In particular, the wild horse 355 vielded the lowest δ^{15} N values of the dataset (average: 3.9% and 4% respectively at Vitănesti-356 Măgurice and Borduşani-Popină - Hârşova-tell). Moreover, at Borduşani-Popină and Hârşova-tell, 357 the global faunal spectrum occupies a wide range of δ^{13} C values (-25.5% to -15.4%), including 358 two sources of primary importance in the human subsistence: aquatic resources (pelagic fish; carp in particular) contributing with the lowest δ^{13} C values and cattle and sheep with the highest 359 360 δ^{13} C values (Fig. 4). The δ^{13} C values measured in dogs are intermediate.

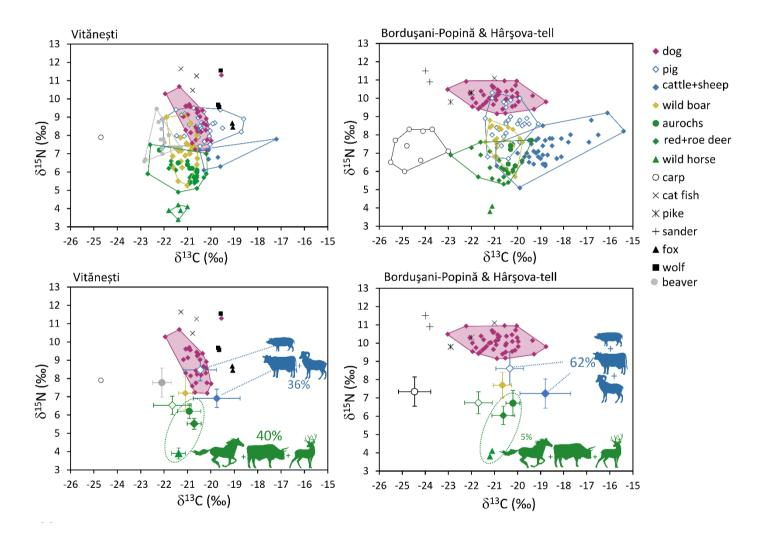


Fig. 4. Comparison between the stable carbon (δ^{13} C) and nitrogen isotope values (δ^{15} N) measured in dog bone collagen with the values previously measured in other species from the same assemblages (Balasse et al., 2017, 2016). A: Projection of all data. B: Average value of stable isotopes data per group for all species except dogs, and the relative proportion of each

366 group in the mammal assemblages (in % of NISP; cf. Fig. 1). Detailed results for each specimen 367 are reported in SI 4.

368 Morphological differences between dogs from different sites

- 369 For each of the protocols, no significant differences in size were evidenced between sites (Table
- 1). Based on protocol 3 dog mandibles are much smaller and do not overlap those of modern and
- ancient wolves for all three sites (SI 6).
- 372 **Table 1.** Results of the analyses to compare mandible shape and size between sites. BOR:
- 373 Borduşani-Popină; HAR: Hârşova-tell; VIT: Vităneşti-Măgurice; P: p-value; R² coefficient of
- 374 determination; CV: success rate of the cross-validation; n PC: number of principal components
- 375 considered in analyses; PV: Procrustes variance. Significant differences are in bold.

		Protocol 1	Protocol 2	Protocol 3
Sample size		28 BOR, 14 HAR, 2 VIT	66 BOR, 35 HAR, 14 VIT	77 BOR, 46 HAR, 27 VIT
Morphological disparity			p>0.08	p(H <mark>AR</mark> -VIT) 0.034
		p(BOR-VIT) 0.040	p(BOR-VIT) 0.080	p(BOR-VIT) 0.031
		PV _{HAR} 0.0036	PV _{HAR} 0.0044	PV _{HAR} 0.0098
		PV _{BOR} 0.0034	PV _{BOR} 0.0044	PV _{BOR} 0.010
		PV _{VIT} 0.0059	PV _{VIT} 0.0062	PV _{VIT} 0.017
Difference in mean shape (Procrustes		P = 0.001, R ² = 0.12	P < 0.001, R ² = 0.063	P < 0.001, R ² =0.12
ANOVA)		HAR-BOR 0.005	HAR-BOR 0.008	HAR-BOR 0.003
		HAR-VIT 0.005	HAR-VIT 0.10	HAR-VIT 0.009
		BOR-VIT 0.001	BOR-VIT 0.001	BOR-VIT 0.001
Difference in mean size (ANOVA)		P=0.3	P=0.14	P=0.8
KNN (set.seed(100))	k	8	8	6
	CV	82% BOR	74% BOR	75% BOR
		29% HAR	34% HAR	37% HAR
		100% VIT	14% VIT	19% VIT
CVA - PCA 97% of	n PC	PC 1 to 28	PC 1 to 25	PC 1 to 9

var				
	CV	100% BOR	89% BOR	81% BOR
		100% HAR	69% HAR	46% HAR
		100% VIT	86% VIT	44% VIT

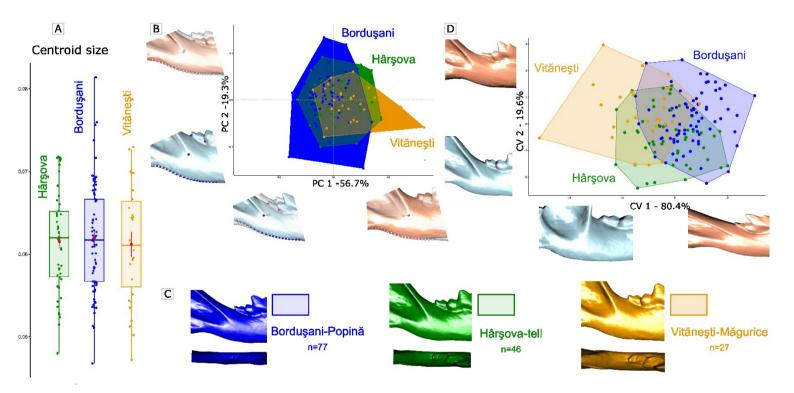
376

377 Analyses conducted with the smallest fragment (protocol 3) revealed, in spite of the small portion 378 of mandible that it represents, that dogs from Vităneşti-Măgurice have slightly more variable 379 mandible shapes compared to dogs from the two other sites, and that the dogs of the three sites 380 significantly differ in the mean mandible shape. The most important shape differences are 381 between the dogs from Vitănești-Măgurice and those from Bordușani-Popină according to the Procrustes ANOVAs (Table 1), which is observable on the scatterplot representing the two first 382 383 principal components. Some dogs from Vitănești-Măgurice have very high PC1 scores compared 384 to the other dogs of our sample, and as such they are in a part of the scatterplot not occupied by 385 dogs from Borduşani-Popină and Hârşova-tell (Fig. 5B). These dogs (which distinguish along 386 PC1 in Fig. 5B and along CV1 in Fig. 5C) are characterized by a relatively more robust mandible. 387 The rates of good classification in CVA and KNN are rather low (Table 1) due to strong overlap 388 between sites. This is not surprising considering the reduced nature of this fragment, which is 389 unlikely to reflect the total variation in mandible shape.

390 Analyses performed with the complete mandibular body (protocol 2; SI 6) also support the 391 existence of shape differences between sites, with dogs in Vitănești-Măgurice having relatively 392 more robust mandibles with a taller mandibular body. The rates of good classification are 393 approximately the same for the KNN classification than for analyses with the smallest fragment. 394 The description of the anatomical particularities of the dogs from Vitănești-Măgurice is supported 395 by the visualizations made with the complete mandibles (protocol 1): the two robust mandibles 396 from Vitănesti-Măgurice, with a tall, large and backwardly inclined coronoid process, are clearly 397 distinguishable from those from the two other sites on the right part of the PCA and along CV2 (SI 398 7). Additionally, analyses conducted with the complete mandibles show significant differences in 399 the mean mandible shape between dogs from Hârşova-tell and Borduşani-Popină (n=14 and 400 n=28, respectively).

401 According to the first axis of the CVA based on protocol 1 (SI 7), dogs from Bordusani-Popină 402 have a taller mandibular body than in Hârşova-tell, with a ventral border of the mandibular body 403 being more regularly curved; the coronoid process is more vertical and smaller, and the angular 404 process is lower and larger. In dogs from Harsova-tell, there is a pronounced curvature right

- under the carnassial tooth and the body goes straight upwards. Moreover, the coronoid process
 is oriented more backwards and is taller. The anatomical differences between dogs from
 Hârşova-tell and Borduşani-Popină are confirmed by analyses performed with protocols 2 and 3
 (SI 6 and Fig. 5, respectively). For all protocols, the rates of good classification with the KNN
 method are similar and rather low, in particular for Hârşova-tell and Vităneşti-Măgurice. This
 relatively low success rate suggests an important overlap between the three sites: only the most
 extreme shapes (mainly in Vităneşti-Măgurice for protocol 2 and Borduşani-Popină for protocol 3)
- 412 can be attributed with success to a site.



414 Fig. 5. Variability in mandible form in dogs from the Gumelnita culture and differences between 415 the three sites, based on results from protocol 3. Dogs of the three sites (77 from Borduşani-416 Popină, 46 from Hârşova-tell and 27 from Vităneşti-Măgurice) are indicated by different colors. 417 (A) Boxplots of the centroid size. See SI 6 for size comparison with modern and ancient wolves. 418 (B) Principal Component Analysis on mandible shape. The theorical shapes at the minimum and 419 maximum of the PC axes (in blue and pink, respectively) are superimposed on the mean shape 420 (white) and the vectors of deformation are reported. (C) Mean shapes for each site. (D) 421 Canonical Variate Analysis on mandible shape. Theorical shapes at the minimum and maximum 422 of the CV axes are represented in blue and pink, respectively (the deformations from the mean 423 shape are amplified by a factor 2). Results for protocols 1 and 2 are reported in the 424 supplementary material, SI 7 and 8, respectively.

426 **Relationship between stable isotope data and mandibular morphology**

427 Significant covariations between mandible shape and stable isotope ratios are observed (Fig. 6). 428 The results are statistically significant only for the protocols 2 and 3, which allow to conduct 429 analyses on a sufficiently high sample size (Fig. 6B,C). The covariations are mostly driven by δ^{15} N values. Dogs with high δ^{15} N values (at the top right of the scatter plots), mostly from 430 431 Bordusani-Popină and to a lesser extent from Hârsova-tell, are associated with slender 432 mandibles with a smaller but more ventrally curved mandibular body. The bottom left of the 433 scatterplot, only represented by specimens from Vitănesti-Măgurice in protocols 2 and 3. 434 associates dogs with low δ^{15} N values and robust mandibles with a tall mandibular body (Fig. 435 6B,C). Dogs from Vitănești-Măgurice are distributed throughout the scatterplot, whereas dogs 436 from the two other sites are only present towards the top right for protocols 2 and 3.

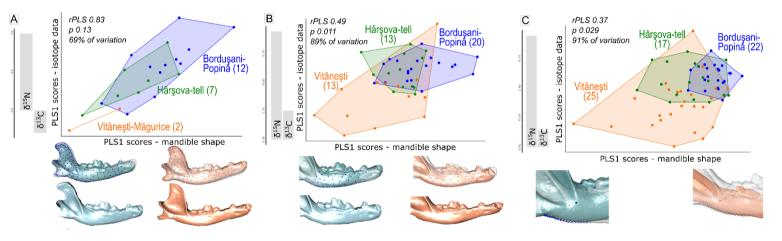


Fig. 6. Visualization of relationships between mandible shape and isotope data based on the 2-Block Partial Least Square Analysis performed using protocols 1 (A), 2 (B), and 3 (C). Vectors of isotope data ($\delta^{15}N$ and $\delta^{13}C$) and shapes at the minimum and maximum of the PLS axis are represented. Top illustrations represent the deformations from the consensus to the extreme of the axis with the vectors of deformation in lateral view. Illustrations represent the shape at the extreme of the axis (amplified by a factor 2). The different sites are indicated by different colors.

444 Discussion

445 Reconstructing the diet of dogs at Borduşani-Popină, Hârşova-tell and Vităneşti-Măgurice

446 The results from the stable isotope analyses demonstrate that at all sites dogs are positioned at

- the top of the food chain. However, we observed some differences between the dogs from
- Vitănești-Măgurice and those from the two other sites, which are partly due to the animal

425

449 subsistence economy based on the hunting of large game at Vitănesti-Măgurice (Fig. 1, SI 1 for 450 details). Among the large game recovered, red deer (16% of the total remains and the best 451 represented wild herbivore at Vitănesti-Măgurice, versus only 6/2% at Bordusani-Popină 452 /Hârșova-tell) and wild horses (8% of the mammal remains versus less than 1% at Borduşani-453 Popină and Hârsova-tell) are well represented. Their lower δ^{15} N values compared to domestic 454 livestock, and the fact that they may potentially have contributed more to the diet of dogs. could 455 partly explain why the dogs have lower $\delta^{15}N$ values at Vitănești-Măgurice compared to 456 Borduşani-Popină and Hârşova-tell. Additionally, at Vităneşti-Măgurice, higher δ¹⁵N values were 457 measured in wolves compared to dogs, suggesting a difference in diet composition. Whereas this 458 may not necessarily be in terms of the nature of the prey it may imply differences in the relative 459 proportions of prey with a lower proportion of large herbivores (aurochs and horse) in the diet of 460 wolves. These species were targeted by the human community and therefore more readily available to the dogs at this site. The larger variation in δ^{13} C values in dogs from Bordusani-461 462 Popină and Hârșova-tell compared to Vitănești-Măgurice reflects the contribution of a diversity of 463 resources to the diet of dogs rather than being specialized in one specific source (aquatic 464 resources/protein from domestic stock). Yet, this also reflects greater interindividual variability in 465 dog feeding behavior at these two sites with a more significant contribution of fish in the dogs with 466 the lowest values (-22.2‰ and -23‰) and a higher contribution of domestic cattle or sheep 467 protein in the dogs showing the highest values (-19.3% to -19.8%). It is possible that the dogs 468 from these sites had more autonomy (commensal lifestyle), resulting in a more varied diet. At 469 Vitănesti-Măgurice, the reduced range in δ^{13} C values reflects again a higher specialization in the 470 consumption of protein from large game (Fig. 4). Interestingly, although dogs and pigs hold a 471 similar position at the top of the food chain at Vităneşti-Măgurice, possibly due to the 472 consumption of human food waste by pigs (Balasse et al., 2016), the greater range in δ^{13} C values 473 in pigs and a trend towards higher values suggest that some of the pigs clearly fed on a higher 474 proportion of domestic animal protein compared to dogs, which were more specialized in large 475 game.

476 Morphological variability in relation to diet

477 While the dogs from Vităneşti-Măgurice had a diet more specialized in large game (especially 478 wild horse and red deer as demonstrated by their lower δ^{15} N values and lower variability in δ^{13} C 479 values), they also had relatively more robust mandibles (but of similar sizes) resulting in strong 480 differences in the mean mandible shape compared to the two other sites (Fig. 5; Table 1). These 481 morphological differences may be explained, at least partly, by different functional constraints 482 imposed by the need to produce high bite forces at wide angles of jaw opening needed to crack 483 bones of large mammals (Brassard et al., 2021, 2020a, 2020c; Turnbull, 1970). The link between 484 anatomical traits and diet is supported by the significant and strong covariation between mandible 485 shape and isotopic signature. The visualization of shape deformation along the covariation axis 486 (Fig. 6) shows that dogs with lower δ^{15} N values present relatively more robust mandibles and with 487 anatomical features (taller mandibular body) that suggest a greater importance of the temporal 488 muscle (Turnbull, 1970). This muscle is particularly solicited to produce force at wide gape 489 angles. Hence, the more powerful jaws of the dogs from Vităneşti-Măgurice could have provided 490 them with a selective advantage both during the hunting of large game and while breaking their

491 bony remains.

492 The higher δ^{15} N values observed in dogs from Hârşova-tell and Borduşani-Popină suggest that 493 they mostly fed on herded mammals (pig, sheep and cattle) of globally smaller size. Moreover, 494 the greater variability in the diet in dogs from Hârşova-tell and Borduşani-Popină is accompanied 495 by a reduced variability in mandible shape, likely because the consumption of fish does not exert 496 strong mechanical constraints on the jaw. The observed generalist morphologies at these sites 497 thus reflect the ability of these animals to cope with a diverse but not mechanically demanding 498 diet. In addition, the mandibular morphology of dogs at Vitănești-Măgurice tends to be more 499 variable than at Hârşova-tell and Borduşani-Popină, paralleling the greater variability in $\delta^{15}N$ 500 values at this site. Along with the specialization towards large wild mammals (suggested by the 501 lower variability in δ^{13} C), this may illustrate the variability in the proportion of wild horse/red 502 deer/aurochs in the diet of different dogs with dogs consuming more wild horse having the lowest 503 isotopic values and the relatively most robust mandibles. This may suggest that different dogs 504 were used to hunt different prey or that dogs had different roles or diets depending on their sex, 505 for example. It is also possible that the preferentially hunted species varied through the five 506 centuries of the Gumelnita occupation of the site; however, our dog sample size is too small to 507 test this hypothesis.

508 Given that dogs are present in lower proportion in human food refuse at Vităneşti-Măgurice 509 compared to the two other sites (Fig. 1), we propose that dogs may have accompanied humans 510 in hunting activities rather than being only a food resource. The morphology of the dogs from 511 Vitănești-Măgurice could therefore be the result of either voluntary selection by humans for 512 certain morphologies of interest for hunting. Alternatively, involuntary selection by an adaptation 513 to the way of life and the resources available could have shaped the mandibles of these dogs 514 (the dogs could have fed on hunted prey as well as leftovers from carcass processing and human 515 food scraps of mostly wild large mammals). It is also possible that these dogs, if they were used 516 for hunting, were fed by humans with hunting leftovers to encourage them (e.g. Laporte, 2021; 517 Plata et al., 2019), favouring the involuntary selection of robust jaws. Yet, the small size of the 518 dogs (by comparison to modern or ancient wolves, see SI 6) makes it unlikely that they had the

- 519 physical ability to catch and kill such large prey (in line with the hypothesis of Losey et al.
- 520 (2022b). Yet, they may have helped humans in hunting by running or driving down the game (as
- 521 done by small modern hounds such as beagles), but strong bite force would not have been a
- 522 particularly favored trait while hunting. Accordingly, the more likely explanation for their relatively
- 523 more robust mandibular traits compared to the two other sites is that they fed on hunting leftovers
- and that the hard-to-chew and large diet items placed high functional demands on their
- 525 masticatory apparatus, requiring relatively more strength when opening the jaw at a large gape
- 526 (Herrel et al., 2008).

527 Morphological variability during the Chalcolithic period

528 An important part of the variability in mandible shape in Harsova-tell, Bordusani-Popină and 529 Vitănești-Măgurice overlaps which may be related to the fact that the three populations share a 530 same ancestral genetic pool (Ollivier et al., 2018), or similar lifestyles (Figs 5B,D, S1B and 531 S2B,D). Yet, we also evidenced some unique shapes allowing to distinguish the three sites. The 532 most obvious differences separate Vitănești-Măgurice from the two other sites, reflecting how 533 differences in the socio-economic system may have driven dog diversity in the past. However, 534 significant differences were also observed in the morphology of the dogs from Bordusani-Popină 535 and Hârşova-tell (which is particularly evident with complete mandibles, Fig. S1, Table 1). In 536 particular, in Borduşani-Popină, some dogs are characterized by a taller mandibular body, a 537 smaller and more triangular coronoid process and a lower angular process. These differences are 538 observed despite the fact that the two dog populations are sub-contemporary and geographically 539 very close, that the sites share similar characteristics regarding to the socio-economic system, 540 and that humans consume dogs in large proportions in both settlements. These local differences 541 are thus unlikely to be related to differences in the living conditions of dogs. Yet, the differences 542 in mandible shape cannot be explained solely through genetic differences (plasticity renders 543 things more complicated to decipher), they may at least partly reflect genetic drift or founder 544 effects suggesting that exchanges of dogs between Hârşova-tell and Borduşani-Popină remained 545 rare. This remains to be explored by paleogenetic approaches. If confirmed, this would also 546 suggest that each settlement had its own population of dogs, and more widely that interbreeding 547 would likely be even rarer with far more distant foraging communities.

548 Conclusion

549 Using a combination of isotopic and morphometric analyses, we identified differences in the diet

- and morphology of three sub-contemporary dog populations, dated to the same Chalcolithic
- 551 culture and geographically close, but characterized by different socio-economic systems. At
- 552 Vitănești-Măgurice, where the animal exploitation system is mainly based on hunting, dogs have

a relatively more robust mandibular morphology (but of similar size), while their diet is more 553 554 specialized in wild large mammals (red deer, aurochs, wild horse). This reflects adaptations to 555 constraints imposed by their diet and possibly their role in hunting. In contrast, the dogs from 556 Hârşova-tell and Borduşani-Popină have a diet that contains more domestic animals (sheep, 557 cattle, pig), but also involves the consumption of fish in some individuals. Importantly, mandible 558 shape reflects isotopic signatures in individual dogs suggesting that diet is an important driver of 559 the observed variation in mandible shape. Overall, dog mandibular morphology and diet appear 560 to reflect human practices. The differences observed between the three sites reflect differences in 561 the trophic level, and local adaptations to different diets depending on the living conditions. This 562 illustrates the adaptation of dogs to different socio-economic systems as hypothesized.

563 Acknowledgements

564 We thank Dragomir Nicolae Popovici (Hârșova tell and Bordușani-Popină sites) and Radian

565 Andreescu (Vitănești-Măgurice site) for providing access to archaeological mandibles of canids,

as well as Antoine Zazzo and Olivier Tombret for the radiocarbon dating of six *Canis* mandibles

567 from Vitănesti-Măgurice. We also thank the project PN-III-P4-ID-PCE-2020-2369 (PNCDI III

programme, coordinated by UEFISCDI). We are very grateful to the three anonymous reviewers

569 who provided constructive comments on previous versions of our manuscript.

570 Funding

571 This project has received funding from the French Minister of Higher Education, Research and

572 Innovation (doctoral allocation and PARCECO program), the National Museum of Natural History

573 in Paris, the Fyssen Foundation, and a MITI (CNRS - Mission pour les Initiatives Transverses et

574 Interdisciplinaires) project (CROC) supervised by Morgane Ollivier (University of Rennes).

575 Data Availability

- 576 Detailed information about the sample and additional details of the results mentioned in the main
- 577 text are provided in the electronic supplementary material. Three-dimensional models of the
- 578 mandibles are available in the Dryad Digital Repository:
- 579 https://datadryad.org/stash/dataset/doi:10.5061/dryad.gqnk98sqd. All data used for the
- 580 morphometric analyses (3D coordinates of landmarks, R scripts and datasets) are available in SI
- 581 <mark>9</mark>.

582 References

- 583 Adams, D.C., Collyer, M.L., 2017. Multivariate phylogenetic comparative methods: evaluations, 584 comparisons, and recommendations. Syst. Biol. 67, 14–31.
- Adams, D.C., Collyer, M.L., 2016. On the comparison of the strength of morphological integration
 across morphometric datasets. Evolution 70, 2623–2631.
 https://doi.org/10.1111/evo.13045
- 588 Ambrose, S.H., 1990. Preparation and characterization of bone and tooth collagen for isotopic 589 analysis. J. Archaeol. Sci. 17, 431–451. https://doi.org/10.1016/0305-4403(90)90007-R
- Ameen, C., Hulme-Beaman, A., Evin, A., Germonpré, M., Britton, K., Cucchi, T., Larson, G.,
 Dobney, K., 2017. A landmark-based approach for assessing the reliability of mandibular
 tooth crowding as a marker of dog domestication. J. Archaeol. Sci. 85, 41–50.
 https://doi.org/10.1016/i.ias.2017.06.014
- 594 Anderson, M., Braak, C.T., 2003. Permutation tests for multi-factorial analysis of variance. J. Stat. 595 Comput. Simul. 73, 85–113.
- Anderson, M.J., 2001. A new method for non-parametric multivariate analysis of variance. Austral
 Ecol. 26, 32–46.
- Anderson, P.S., Renaud, S., Rayfield, E.J., 2014. Adaptive plasticity in the mouse mandible.
 BMC Evol. Biol. 14, 1–9. https://doi.org/10.1186/1471-2148-14-85
- Arendt, M., Cairns, K.M., Ballard, J.W.O., Savolainen, P., Axelsson, E., 2016. Diet adaptation in
 dog reflects spread of prehistoric agriculture. Heredity 117, 301–306.
 https://doi.org/10.1038/hdy.2016.48
- Bălăşescu, A., 2014. Arheozoologia neo-eneoliticului de pe Valea Teleormanului, Editura Mega.
 ed, Muzeul Național de Istorie a României, Colecția Muzeului Național, Seria Cercetări
 Puridisciplinare. Cluj Napoca.
- 606 Bălăşescu, A., Moise, D., Radu, V., 2005a. The palaeoeconomy of Gumelniţa communities on 607 the territory of Romania. Cult. Si Civilizaţie Dunãrea Jos 22, 167–200.
- Bălăşescu, A., Radu, V., Moise, D., 2005b. Omul şi mediul animal între mileniile VII-IV î. e. n. la
 Dunărea de Jos. Editura Cetatea de Scaun, Târgovişte.
- Balasse, M., Bălăşescu, A., Tornero, C., Fremondeau, D., Hovsepyan, R., Gillis, R., Popovici, D.,
 2017. Investigating the scale of herding in Chalcolithic pastoral communities settled along
 the Danube River in the 5th millennium BC: A case study at Borduşani-Popină and
 Hârşova-tell (Romania). Quat. Int., Subsistence Strategies In Change: The Integration Of
 Environmental and Archaeological Evidence on Prehistoric Land-Use 436, 29–40.
 https://doi.org/10.1016/j.quaint.2015.07.030
- Balasse, M., Evin, A., Tornero, C., Radu, V., Fiorillo, D., Popovici, D., Andreescu, R., Dobney, K.,
 Cucchi, T., Bălăşescu, A., 2016. Wild, domestic and feral? Investigating the status of
 suids in the Romanian Gumelniţa (5th mil. cal BC) with biogeochemistry and geometric
 morphometrics. J. Anthropol. Archaeol. 42, 27–36.
- 620 https://doi.org/10.1016/j.jaa.2016.02.002
- Barberena, R., Menéndez, L., le Roux, P.J., Marsh, E.J., Tessone, A., Novellino, P., Lucero, G.,
 Luyt, J., Sealy, J., Cardillo, M., Gasco, A., Llano, C., Frigolé, C., Guevara, D., Da Peña,
 G., Winocur, D., Benítez, A., Cornejo, L., Falabella, F., Méndez, C., Nuevo-Delaunay, A.,
 Sanhueza, L., Sagredo, F.S., Troncoso, A., Zárate, S., Durán, V.A., Cortegoso, V., 2020.
 Multi-isotopic and morphometric evidence for the migration of farmers leading up to the
 Inka conquest of the southern Andes. Sci. Rep. 10, 21171.
- 627 https://doi.org/10.1038/s41598-020-78013-x
- Bocherens, H., Fizet, M., Mariotti, A., Olive, C., Bellon, G., Billiou, D., 1991. Application de la
 biogéochimie isotopique (13C, 15N) á la determination du régime alimentaire des
 populations humaines et animales durant les périodes antique et médiévale. Arch Sci 44,
 329–340.
- Boudadi-Maligne, M., Mallye, J.-B., Ferrié, J.-G., Costamagno, S., Barshay-Szmidt, C.,
 Deguilloux, M.-F., Pémonge, M.-H., Barbaza, M., 2020. The earliest double dog deposit in
 the Palaeolithic record: The case of the Azilian level of Grotte-abri du Moulin (Troubat,
 France). Int. J. Osteoarchaeol. 30, 382–394. https://doi.org/10.1002/oa.2857
- Brassard, C., Bălăşescu, A., Arbogast, R.-M., Forest, V., Bemilli, C., Boroneanţ, A., Convertini,
 F., Gandelin, M., Radu, V., Fleming, P.A., Guintard, C., Kreplins, T.L., Callou, C., Filippo,

638	A., Tresset, A., Cornette, R., Herrel, A., Bréhard, S., 2022. Unexpected morphological
639	diversity in ancient dogs compared to modern relatives. Proc. R. Soc. B Biol. Sci. 289,
640	20220147. https://doi.org/10.1098/rspb.2022.0147
641	Brassard, C., Merlin, M., Guintard, C., Monchâtre-Leroy, E., Barrat, J., Bausmayer, N.,
642	Bausmayer, S., Bausmayer, A., Beyer, M., Varlet, A., Houssin, C., Callou, C., Cornette,
643	R., Herrel, A., 2020a. Bite force and its relationship to jaw shape in domestic dogs. J. Exp.
644	Biol. 223. https://doi.org/10.1242/jeb.224352
645	Brassard, C., Merlin, M., Guintard, C., Monchâtre-Leroy, E., Barrat, J., Callou, C., Cornette, R.,
646	Herrel, A., 2020b. Interrelations Between the Cranium, the Mandible and Muscle
647	Architecture in Modern Domestic Dogs. Evol. Biol. https://doi.org/10.1007/s11692-020-
648	09515-9
649	Brassard, C., Merlin, M., Monchâtre-Leroy, E., Guintard, C., Barrat, J., Callou, C., Cornette, R.,
650	Herrel, A., 2020c. How Does Masticatory Muscle Architecture Covary with Mandibular
651	Shape in Domestic Dogs? Evol. Biol. 47, 133–151. https://doi.org/10.1007/s11692-020-
652	09499-6
653	Brassard, C., Merlin, M., Monchâtre-Leroy, E., Guintard, C., Barrat, J., Garès, H., Larralle, A.,
654	Triquet, R., Houssin, C., Callou, C., Cornette, R., Herrel, A., 2021. Masticatory system
655	integration in a commensal canid: interrelationships between bones, muscles and bite
656	force in the red fox. J. Exp. Biol. 224. https://doi.org/10.1242/jeb.224394
657	Bréhard, S., Bălăşescu, A., 2012. What's behind the tell phenomenon? An archaeozoological
658	approach of Eneolithic sites in Romania. J. Archaeol. Sci. 39, 3167–3183.
659	https://doi.org/10.1016/j.jas.2012.04.054
660	Bréhard, S., Pionnier, M., Bedault, L., Carrère, I., Evin, A., Gourichon, L., Vigne, JD., Tresset,
661	A., 2014. L'exploitation du chien, trait culturel chasséen ou caractère des sociétés
662	européennes au tournant des 5e/4e millénaires ?
663	Campbell, N.A., Atchley, W.R., 1981. The geometry of canonical variate analysis. Syst. Zool. 30,
664	268–280. https://doi.org/10.2307/2413249
665	Castañeda, I., Zarzoso-Lacoste, D., Bonnaud, E., 2020. Feeding behaviour of red fox and
666	domestic cat populations in suburban areas in the south of Paris. Urban Ecosyst. 23,
667	731–743. https://doi.org/10.1007/s11252-020-00948-w
668	Cavallini, P., Volpi, T., 1996. Variation in the diet of the red fox in a Mediterranean area. Rev.
669	Ecol. 51, 173–189. https://doi.org/10.2981/wlb.1995.0030
670	Cignoni, P., Callieri, M., Corsini, M., Dellepiane, M., Ganovelli, F., Ranzuglia, G., 2008. MeshLab:
671	an Open-Source Mesh Processing Tool. The Eurographics Association.
672	http://dx.doi.org/10.2312/LocalChapterEvents/ItalChap/ItalianChapConf2008/129-136
	Collyer, M.L., Sekora, D.J., Adams, D.C., 2015. A method for analysis of phenotypic change for
673	
674 675	phenotypes described by high-dimensional data. Heredity 115, 357.
	Cucchi, T., Dai, L., Balasse, M., Zhao, C., Gao, J., Hu, Y., Yuan, J., Vigne, JD., 2016. Social
676	Complexification and Pig (Sus scrofa) Husbandry in Ancient China: A Combined
677	Geometric Morphometric and Isotopic Approach. PLOS ONE 11, e0158523.
678	https://doi.org/10.1371/journal.pone.0158523
679	DeNiro, M.J., 1985. Postmortem preservation and alteration of in vivo bone collagen isotope
680	ratios in relation to palaeodietary reconstruction. Nature 317, 806–809.
681	https://doi.org/10.1038/317806a0
682	Drake, A.G., Coquerelle, M., Colombeau, G., 2015. 3D morphometric analysis of fossil canid
683	skulls contradicts the suggested domestication of dogs during the late Paleolithic. Sci.
684	Rep. 5, 82–99. https://doi.org/10.1038/srep08299
685	Drake, A.G., Coquerelle, M., Kosintsev, P.A., Bachura, O.P., Sablin, M., Gusev, A.V., Fleming,
686	L.S., Losey, R.J., 2017. Three-dimensional geometric morphometric analysis of fossil
687	canid mandibles and skulls. Sci. Rep. 7, 9508. https://doi.org/10.1038/s41598-017-10232-
688	
689	Dryden, I.L., Mardia, K.V., 2016. Statistical Shape Analysis: With Applications in R. John Wiley &
690	Sons.
691	Foote, M., 1993. Contributions of Individual Taxa to Overall Morphological Disparity. Paleobiology
692	19, 403–419.

- 693 Gillis, R., Bréhard, S., Bălăşescu, A., Ughetto-Monfrin, J., Popovici, D., Vigne, J.-D., Balasse, M.,
 694 2013. Sophisticated cattle dairy husbandry at Borduşani-Popină (Romania, fifth
 695 millennium BC): the evidence from complementary analysis of mortality profiles and stable
 696 isotopes. World Archaeol. 45, 447–472.
- 697 Goodall, C., 1991. Procrustes methods in the statistical analysis of shape. J. R. Stat. Soc. Ser. B 698 Methodol. 53, 285–321.
- Grandal-d'Anglade, A., Albizuri, S., Nieto, A., Majó, T., Agustí, B., Alonso, N., Antolín, F., López,
 J.B., Moya, A., Rodríguez, A., Palomo, A., 2019. Dogs and foxes in Early-Middle Bronze
 Age funerary structures in the northeast of the Iberian Peninsula: human control of canid
 diet at the sites of Can Roqueta (Barcelona) and Minferri (Lleida). Archaeol. Anthropol.
 Sci. 11, 3949–3978. https://doi.org/10.1007/s12520-019-00781-z
- Guiry, E.J., Szpak, P., 2021. Improved quality control criteria for stable carbon and nitrogen
 isotope measurements of ancient bone collagen.
 https://doi.org/10.1016/j.jas.2021.105416']
- Gunz, P., Mitteroecker, P., Bookstein, F.L., 2005. Semilandmarks in Three Dimensions, in: Slice,
 D.E. (Ed.), Modern Morphometrics in Physical Anthropology, Developments in
 Primatology: Progress and Prospects. Springer US, Boston, MA, pp. 73–98.
 https://doi.org/10.1007/0-387-27614-9_3
- Herrel, A., De Smet, A., Aguirre, L.F., Aerts, P., 2008. Morphological and mechanical determinants of bite force in bats: do muscles matter? J. Exp. Biol. 211, 86–91. https://doi.org/10.1242/jeb.012211
- Hervella, M., San-Juan-Nó, A., Aldasoro-Zabala, A., Mariezkurrena, K., Altuna, J., de-la-Rua, C.,
 2022. The domestic dog that lived ~17,000 years ago in the Lower Magdalenian of Erralla
 site (Basque Country): A radiometric and genetic analysis. J. Archaeol. Sci. Rep. 46,
 103706. https://doi.org/10.1016/j.jasrep.2022.103706
- Horard-Herbin, M.-P., Tresset, A., Vigne, J.-D., 2014. Domestication and uses of the dog in
 western Europe from the Paleolithic to the Iron Age. Anim. Front. 4, 23–31.
 https://doi.org/10.2527/af.2014-0018
- Janssens, L., Giemsch, L., Schmitz, R., Street, M., Van Dongen, S., Crombé, P., 2018. A new
 look at an old dog: Bonn-Oberkassel reconsidered. J. Archaeol. Sci. 92, 126–138.
 https://doi.org/10.1016/j.jas.2018.01.004
- Karamani, I.I., Tsolakis, I.A., Makrygiannakis, M.A., Georgaki, M., Tsolakis, A.I., 2022. Impact of
 Diet Consistency on the Mandibular Morphology: A Systematic Review of Studies on Rat
 Models. Int. J. Environ. Res. Public. Health 19, 2706.
 https://doi.org/10.3390/ijerph19052706
- Klingenberg, C.P., 2013. Visualizations in geometric morphometrics: how to read and how to make graphs showing shape changes. Hystrix Ital. J. Mammal. 24, 15–24.
- 730 https://doi.org/10.4404/hystrix-24.1-7691
- Klingenberg, C.P., Barluenga, M., Meyer, A., 2002. Shape analysis of symmetric structures:
 quantifying variation among individuals and asymmetry. Evolution 56, 1909–1920.
 https://doi.org/10.1111/j.0014-3820.2002.tb00117.x
- Klingenberg, C.P., Monteiro, L.R., 2005. Distances and Directions in Multidimensional Shape
 Spaces: Implications for Morphometric Applications. Syst. Biol. 54, 678–688.
 https://doi.org/10.1080/10635150590947258
- Laffoon, J.E., Plomp, E., Davies, G.R., Hoogland, M.L.P., Hofman, C.L., 2015. The Movement
 and Exchange of Dogs in the Prehistoric Caribbean: An Isotopic Investigation. Int. J.
 Osteoarchaeol. 25, 454–465. https://doi.org/10.1002/oa.2313
- Laporte, J., 2021. Quand les cochons n'en font qu'à leur tête: des suidés nourris aux suidés
 chassés chez les Tao de Pongso no Tao. Anthropozoologica 56, 153–165.
 https://doi.org/10.5252/anthropozoologica2021v56a10
- Larsson, L., 1994. Mortuary practices and dog graves in mesolithic societies of southern
 Scandinavia. Anthropologie 98, 562–575.
- Lazăr, C., Mărgărit, M., Bălăşescu, A., 2016. Dogs, jaws, and other stories: Two symbolic objects
 made of dog mandibles from southeastern Europe. J. Field Archaeol. 41, 101–117.
 https://doi.org/10.1080/00934690.2015.1114850

- Ledoux, L., Boudadi-Maligne, M., 2015. The contribution of geometric morphometric analysis to
 prehistoric ichnology: the example of large canid tracks and their implication for the
 debate concerning wolf domestication. J. Archaeol. Sci. 61, 25–35.
 https://doi.org/10.1016/j.jas.2015.04.020
- Losey, R.J., Drake, A.G., Ralrick, P.E., Jass, C.N., Lieverse, A.R., Bieraugle, M., Christenson, R.,
 Steuber, K., 2022a. Dogs and wolves on the northern plains: A look from beyond the site
 in Alberta. J. Archaeol. Sci. 148, 105690. https://doi.org/10.1016/j.jas.2022.105690
- 755 Losey, R.J., Nomokonova, T., Guiry, E., Fleming, L.S., Garvie-Lok, S.J., Waters-Rist, A.L., Bieraugle, M., Szpak, P., Bachura, O.P., Bazaliiskii, V.I., Berdnikova, N.E., Diatchina, 756 757 N.G., Frolov, I.V., Gorbunov, V.V., Goriunova, O.I., Grushin, S.P., Gusev, A.V., 758 Jaroslavtseva, L.G., Ivanov, G.L., Kharinskii, A.V., Konstantinov, M.V., Kosintsev, P.A., 759 Kovychev, E.V., Lazin, B., Nikitin, I.G., Papin, D.V., Popov, A.N., Sablin, M.V., Savel'ev, N.A., Savinetsky, A.B., Tishkin, A.A., 2022b. The evolution of dog diet and foraging: 760 Insights from archaeological canids in Siberia. Sci. Adv. 8, eabo6493. 761 762 https://doi.org/10.1126/sciadv.abo6493
- Mitteroecker, P., Bookstein, F., 2011. Linear Discrimination, Ordination, and the Visualization of
 Selection Gradients in Modern Morphometrics. Evol. Biol. 38, 100–114.
 https://doi.org/10.1007/s11692-011-9109-8
- Neaux, D., Louail, M., Ferchaud, S., Surault, J., Merceron, G., 2022. Experimental assessment of
 the relationship between diet and mandibular morphology using a pig model: New insights
 for paleodietary reconstructions. Anat. Rec. 305, 3150–3160.
 https://doi.org/10.1002/ar.24895
- Nogueira, M.R., Peracchi, A.L., Monteiro, L.R., 2009. Morphological correlates of bite force and diet in the skull and mandible of phyllostomid bats. Funct. Ecol. 23, 715–723.
 https://doi.org/10.1111/j.1365-2435.2009.01549.x
- Ollivier, M., Tresset, A., Bastian, F., Lagoutte, L., Axelsson, E., Arendt, M.-L., Bălăşescu, A.,
 Marshour, M., Sablin, M.V., Salanova, L., Vigne, J.-D., Hitte, C., Hänni, C., 2016. Amy2B
 copy number variation reveals starch diet adaptations in ancient European dogs. R. Soc.
 Open Sci. 3, 160449. https://doi.org/10.1098/rsos.160449
- Ollivier, M., Tresset, A., Frantz, L.A.F., Bréhard, S., Bălăşescu, A., Mashkour, M., Boroneanţ, A.,
 Pionnier-Capitan, M., Lebrasseur, O., Arbogast, R.-M., Bartosiewicz, L., Debue, K.,
 Rabinovich, R., Sablin, M.V., Larson, G., Hänni, C., Hitte, C., Vigne, J.-D., 2018. Dogs
 accompanied humans during the Neolithic expansion into Europe. Biol. Lett.
 https://doi.org/10.1098/rsbl.2018.0286
- Plata, E., Montiel, S., Fraga, J., Evia, C., 2019. Sociocultural Importance of Dogs (Canis lupus familiaris) in Maya Subsistence Hunting: Revelations From Their Participation in the Traditional Group Hunting (Batida) in Yucatan. Trop. Conserv. Sci. 12, 1940082919830829. https://doi.org/10.1177/1940082919830829
- Ripley, B.D., 1996. Pattern Recognition and Neural Networks. Cambridge University Press,
 Cambridge. https://doi.org/10.1017/CBO9780511812651

Rohlf, F.J., Corti, M., 2000. Use of two-block partial least-squares to study covariation in shape.
 Syst. Biol. 49, 740–753. https://doi.org/10.1080/106351500750049806

- Schlager, S., 2013. Soft-tissue reconstruction of the human nose : population differences and sexual dimorphism.
- Schulting, R.J., Richards, M.P., 2002. Dogs, Ducks, Deer and Diet: New Stable Isotope Evidence
 on Early Mesolithic Dogs from the Vale of Pickering, North-east England. J. Archaeol. Sci.
 29, 327–333. https://doi.org/10.1006/jasc.2002.0707

Turnbull, W.D., 1970. Mammalian masticatory apparatus. Fieldiana: Geology 18, 149–356.

- Venables, W.N., Ripley, B.D., Venables, W.N., 2002. Modern applied statistics with S.
- Wiley, D.F., Amenta, N., Alcantara, D.A., Ghosh, D., Kil, Y.J., Delson, E., Harcourt-Smith, W.,
 Rohlf, F.J., John, K.S., Hamann, B., 2005. Evolutionary morphing, in: VIS 05. IEEE
 Visualization. 2005. Presented at the VIS 05. IEEE Visualization. 2005., pp. 431–438.
- 799
 Visualization, 2005. Presented at the VIS 05. IEEE Visualization, 2005., pp. 431–438.

 800
 https://doi.org/10.1109/VISUAL.2005.1532826
- Zelditch, M.L., Swiderski, D.L., Sheets, H.D., 2012. Geometric Morphometrics for Biologists: A
 Primer. Academic Press.

803