

Multiscale Modelling of Nonlinear Eddy Current Problems Using the h-conforming Formulation

Innocent Niyonzima, Antoine Marteau, Gérard Meunier, Ruth V. Sabariego, Olivier Chadebec, Nicolas Galopin, Christophe Geuzaine

▶ To cite this version:

Innocent Niyonzima, Antoine Marteau, Gérard Meunier, Ruth V. Sabariego, Olivier Chadebec, et al.. Multiscale Modelling of Nonlinear Eddy Current Problems Using the h-conforming Formulation. 13th International Symposium on Electric and Magnetic Fields (EMF 2023), Aug 2023, Marseille, France. hal-04197526

HAL Id: hal-04197526 https://hal.science/hal-04197526v1

Submitted on 6 Sep 2023

HAL is a multi-disciplinary open access archive for the deposit and dissemination of scientific research documents, whether they are published or not. The documents may come from teaching and research institutions in France or abroad, or from public or private research centers.

L'archive ouverte pluridisciplinaire **HAL**, est destinée au dépôt et à la diffusion de documents scientifiques de niveau recherche, publiés ou non, émanant des établissements d'enseignement et de recherche français ou étrangers, des laboratoires publics ou privés.

Multiscale Modelling of Nonlinear Eddy Current Problems Using the *h*-conforming Formulation

I. Niyonzima¹, A. Marteau¹, G. Meunier¹, Ruth V. Sabariego², O. Chadebec¹, N. Galopin¹ and C. Geuzaine³

- ¹ Univ. Grenoble Alpes, CNRS, Grenoble INP, G2ELab, F-38000 Grenoble, France.
- ² KU Leuven, Dept. Electrical Engineering (ESAT), Leuven & EnergyVille, Genk, Belgium.
- ³ University of Liège, Dept. Electrical Engineering and Computer Science, Montefiore Institute B28, B-4000 Liège, Belgium.



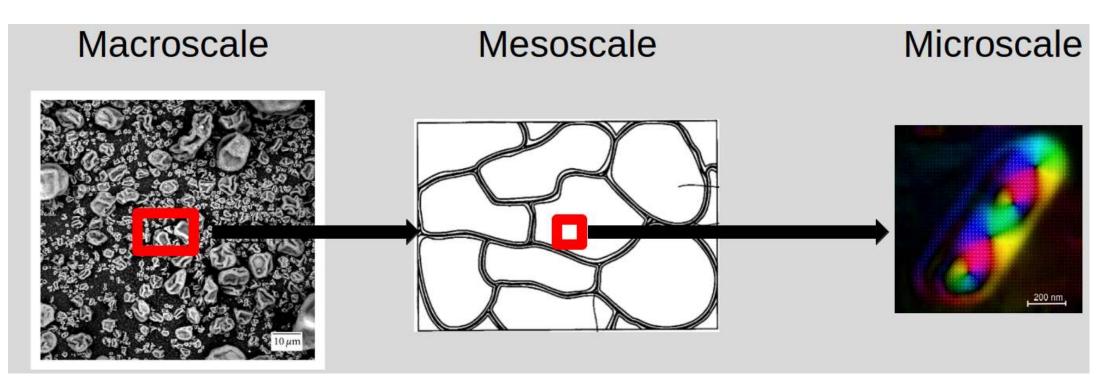
• innocent.niyonzima@univ-grenoble-alpes.fr

Abstract

This paper deals with an h-conforming multiscale formulation for nonlinear eddy current problems in idealized soft magnetic composites using the heterogeneous multiscale method. The classical h- ϕ formulation is recalled before presenting the different components of the h- ϕ multiscale formulation including the governing weak forms, the upscaling of quantities of interest and details some on the numerical implementation. Validation results are then presented before a conclusion.

1. Introduction

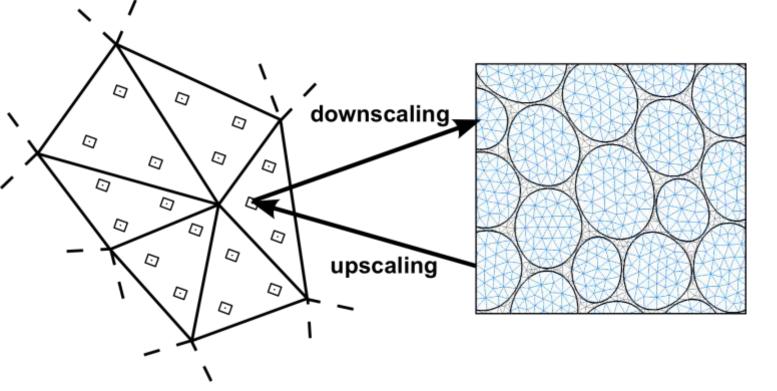
- Electrical devices with soft magnetic composites (SMC) can operate at higher frequencies with reduced eddy current losses.
- SMC exhibit isotropic nonlinear/hysteretic behaviour.
- Classical numerical methods such as FEM are too costly and multiscale methods are more convenient to characterize SMC. In this research work, we used the heterogeneous multiscale method (HMM).



3. Multiscale formulation

Scale separation:

Length of the microstructure << length of device / characteristic length of external loadings.



• At each iteration: 1 macroproblem and many microproblems (1 per Gauss point of the Macro mesh). Couple these problems (upscaling-downscaling).

Strong form:

• Macro : $oldsymbol{curl}_x \, oldsymbol{h}_M = oldsymbol{j}_M \; , \; oldsymbol{curl}_x \, oldsymbol{e}_M = -\partial_t oldsymbol{b}_M ,$

 $\boldsymbol{b}_{M} = \boldsymbol{\mathcal{B}}_{M}(\boldsymbol{h}_{M}) , \ \boldsymbol{e}_{M} = \rho \boldsymbol{j}_{M} = \rho \operatorname{\boldsymbol{curl}}_{x} \boldsymbol{h}_{M}.$

• Meso: $\operatorname{\boldsymbol{curl}}_y \boldsymbol{h}_c = \boldsymbol{j}_c$, $\operatorname{\boldsymbol{curl}}_y (\boldsymbol{e}_c - \kappa \partial_t \boldsymbol{\mathcal{B}}_M \times \boldsymbol{y}) = -\partial_t \boldsymbol{b}_m$,

$$\boldsymbol{b}_m = \boldsymbol{\mathcal{B}}(\boldsymbol{h}_M + \boldsymbol{h}_c) , \ \boldsymbol{e}_c = \rho \boldsymbol{j}_c = \rho \operatorname{\boldsymbol{curl}}_y \boldsymbol{h}_c.$$

Weak form:

• Macro: $\left(\frac{\partial}{\partial t}\mathcal{B}_{M}\left(\boldsymbol{h}_{M}\right),\boldsymbol{v}_{M}\right)_{\Omega}+\left(\rho\,\boldsymbol{curl}_{x}\,\boldsymbol{h}_{M},\boldsymbol{curl}_{x}\,\boldsymbol{v}_{M}\right)_{\Omega_{c}}+\sum_{i=1}^{2}\mathcal{I}_{i}V_{i}=0.$

• Meso 1 : $\left(\frac{\partial}{\partial t}\mathcal{B}\left(\boldsymbol{h}_{M}+\boldsymbol{h}_{c}\right),\boldsymbol{v}_{c}\right)_{\Omega_{mc}}+\left(\rho\,\boldsymbol{curl}_{y}\,\boldsymbol{h}_{c},\boldsymbol{curl}_{y}\,\boldsymbol{v}_{c}\right)_{\Omega_{mc}}=\left(\kappa\sigma\partial_{t}\mathcal{B}_{M}\times\boldsymbol{y},\boldsymbol{curl}_{y}\,\boldsymbol{v}_{c}\right)_{\Omega_{mc}}$

• Meso 2 : $(\mathcal{B}(h_M + grad_y \phi_c), grad_y \phi_c')_{\Omega_m} = 0$

Upscaling:

Upscaling of \mathcal{B}_M using Meso 1: $\mathcal{B}_M = \frac{1}{|\Omega_m|} \iiint_{\Omega_m} \mathcal{B}(h_M + h_c)$

Upscaling of $\frac{\partial \mathcal{B}_M}{\partial h_M}$ using problem Meso 2 and the finite difference method.

Implementation:

- Temporal discretization using the Backward Euler method
- Nonlinear problem solved using a relaxed Newton-Raphson scheme

Conclusions:

- HMM yields accurate local fields and global quantities (Joule losses, voltage, etc.) for nonlinear eddy current problems with idealized SMC.
- \mathcal{B}_M is upscaled using fields of the magnetodynamic problem whereas $\frac{\partial \mathcal{B}_M}{\partial h_M}$ is obtained using fields of the magnetostatic problem.
- Adaptive relaxation should be used for the convergence of the nonlinear meso-problems and of macro-problem (if there is too much saturation).
- The HMM algorithm scales very well on clusters.

2. Classical formulation

• Maxwell's equations and constitutive law:

$$oldsymbol{curl}\, oldsymbol{h}^arepsilon = oldsymbol{j}^arepsilon \;,\; oldsymbol{curl}\, oldsymbol{e}^arepsilon = -\partial_t oldsymbol{b}^arepsilon,$$

$$\boldsymbol{b}^{\varepsilon} = \boldsymbol{\mathcal{B}}(\boldsymbol{h}^{\varepsilon}) \; , \; \boldsymbol{e}^{\varepsilon} = \rho^{\varepsilon} \boldsymbol{j}^{\varepsilon} = \rho^{\varepsilon} \operatorname{\boldsymbol{curl}} \boldsymbol{h}^{\varepsilon}.$$

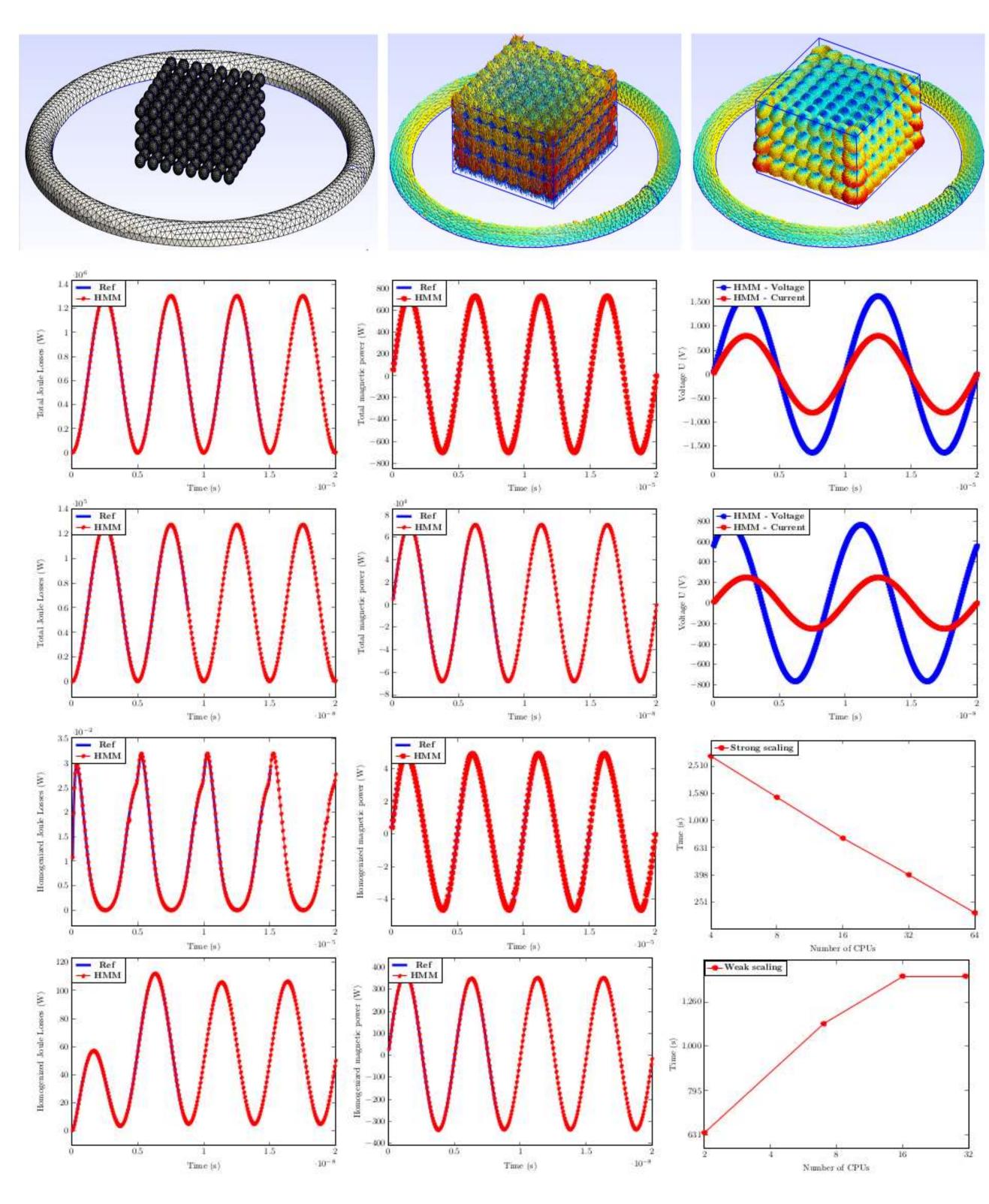
- Weak form: $\left(\frac{\partial}{\partial t}\mathcal{B}\left(\mathbf{h}^{\varepsilon}\right),\mathbf{v}\right)_{\Omega}+\left(\rho^{\varepsilon}\operatorname{curl}\mathbf{h}^{\varepsilon},\operatorname{curl}\mathbf{v}\right)_{\Omega_{c}}+\sum_{i\in\mathcal{C}}\mathcal{I}_{i}V_{i}=0.$
- Discretization of the magnetic field:

$$\boldsymbol{h}^{\varepsilon}(\boldsymbol{x}) = \sum_{e \in \Omega_{c}} h_{e} \boldsymbol{S}_{e}(\boldsymbol{x}) + \sum_{n \in \Omega_{c}^{C}} \phi_{n} \boldsymbol{grad} \, S_{n}(\boldsymbol{x}) + \sum_{i \in \mathcal{C}} \mathcal{I}_{i} \boldsymbol{c}_{i}(\boldsymbol{x})$$

4. Numerical Results

Geometry: $8 \times 8 \times 8$ conductive spheres (radius $r = 40\mu m$) surrounded by a massive inductor.

Material laws: conductivity $\sigma = 10^7 \text{Sm}$, nonlinear Fröhlich-Kennely law.



Perspectives:

- Use of the HMM method to model closed magnetic circuits such as the transformers.
- Extension of the formulation to account for macroscale currents (e.g., problems with macroscale displacement currents).
- Use of the model order reduction (MOR) for further reduction of the computational cost.











