

Contribution of plasma proteins to the phenotypic signature of feed efficiency in Charolais bulls

I Cassar-Malek, A Imbert, A Delavaud, H Sauerwein, R Bruckmaier, Gonzalo Cantalapiedra-Hijar, Muriel Bonnet

▶ To cite this version:

I Cassar-Malek, A Imbert, A Delavaud, H Sauerwein, R Bruckmaier, et al.. Contribution of plasma proteins to the phenotypic signature of feed efficiency in Charolais bulls. Scientific Committee. 74th Annual Meeting of the European Federation of Animal Science, Aug 2023, Lyon, France. Wageningen Academic Publishers, Book of Abstracts of the 74thAnnual Meeting of the European Federation of Animal Science, 29, pp.490, 2023, 10.3920/978-90-8686-936-7. hal-04196518

HAL Id: hal-04196518 https://hal.science/hal-04196518v1

Submitted on 11 Sep 2023

HAL is a multi-disciplinary open access archive for the deposit and dissemination of scientific research documents, whether they are published or not. The documents may come from teaching and research institutions in France or abroad, or from public or private research centers.

L'archive ouverte pluridisciplinaire **HAL**, est destinée au dépôt et à la diffusion de documents scientifiques de niveau recherche, publiés ou non, émanant des établissements d'enseignement et de recherche français ou étrangers, des laboratoires publics ou privés.





I. Cassar-Malek¹,

A. Imbert¹,

A. Delavaud¹,

H. Sauerwein²,

R. Bruckmaier³,

G. Cantalapiedra-Hijar¹,

M. Bonnet¹

Contribution of plasma proteins to the phenotypic signature of feed efficiency in Charolais bulls

¹Université Clermont Auvergne, INRAE, VetAgro Sup, UMR Herbivores, F-63122 Saint-Genès-Champanelle, France

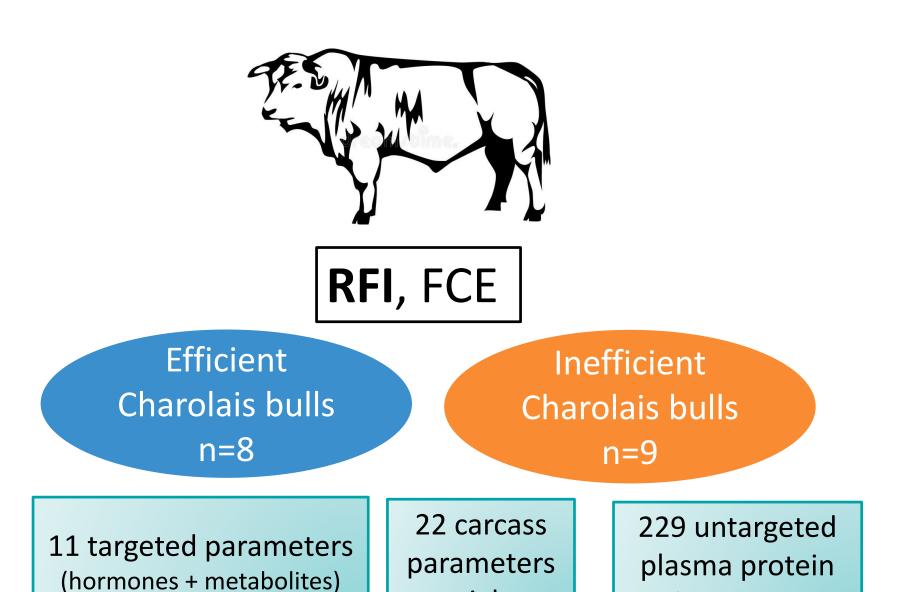
²University of Bonn, Institute of Animal Science, Physiology Unit, 53115 Bonn, Germany

Improving efficiency of feed utilization by reducing the amount of feed intake for the same level of production has economic and environmental importance for the beef cattle production. A major challenge is to have biomarkers for feed efficiency (RFI, FCE) that would allow for phenotyping on this multifactorial trait as well as better predictions for management and selection purposes.

2 objectives:

- To identify carcass traits, proteins, targeted metabolites or hormones that discriminates efficient and inefficient Charolais young bulls
- To propose proteins as potential biomarkers of feed efficiency

Experimental design



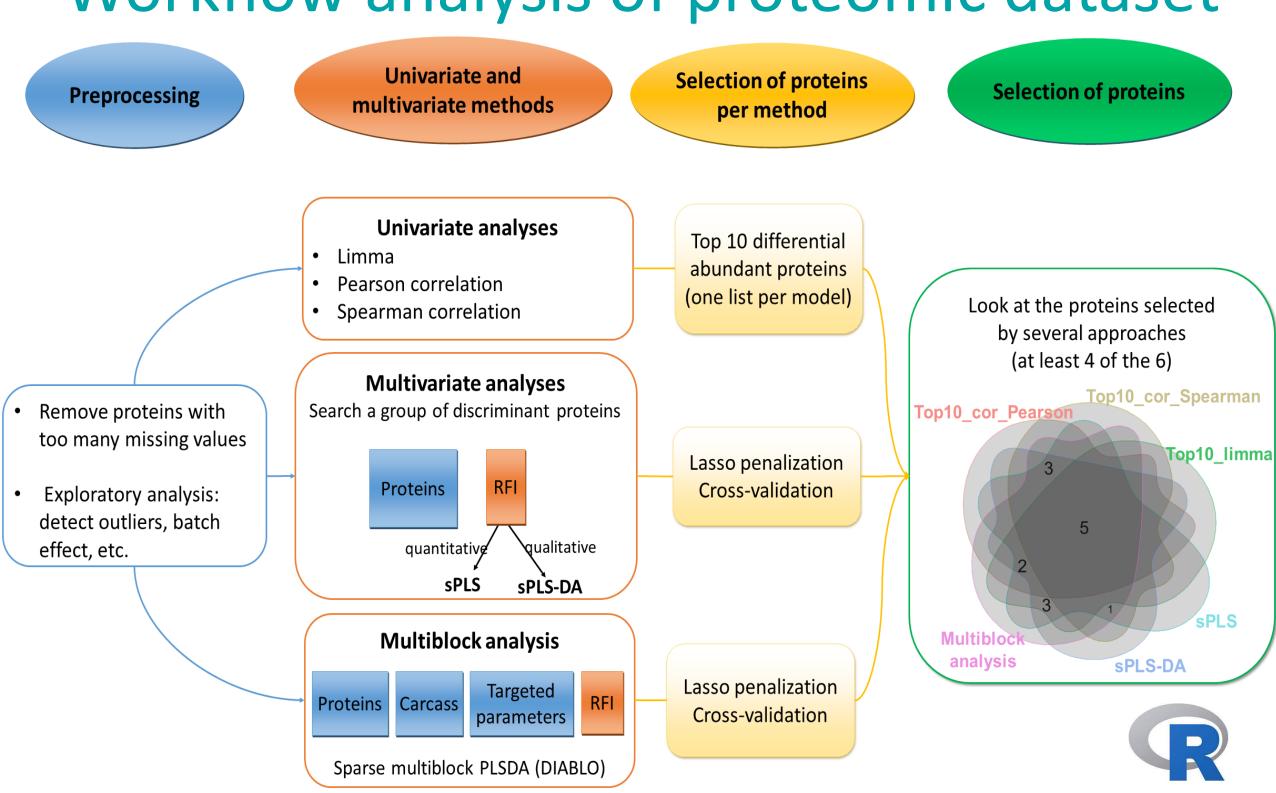
weights

Animal performance

Parameter	RFI NEGATIVE RFI POSITIVE
DMI, kg/d	7.69 (0.74) 8.96 (0.72)
RFI, kg DM	-0.75 (0.24) 0.69 (0.14)
ADG, kg/d	1.82 (0.22) 1.50 (0.20)
FCE, kg/kg	0.215 (0.014) 0.181 (0.014)
RESIDUAL.BW.GAIN, kg	0.07 (0.16) -0.13 (0.14)

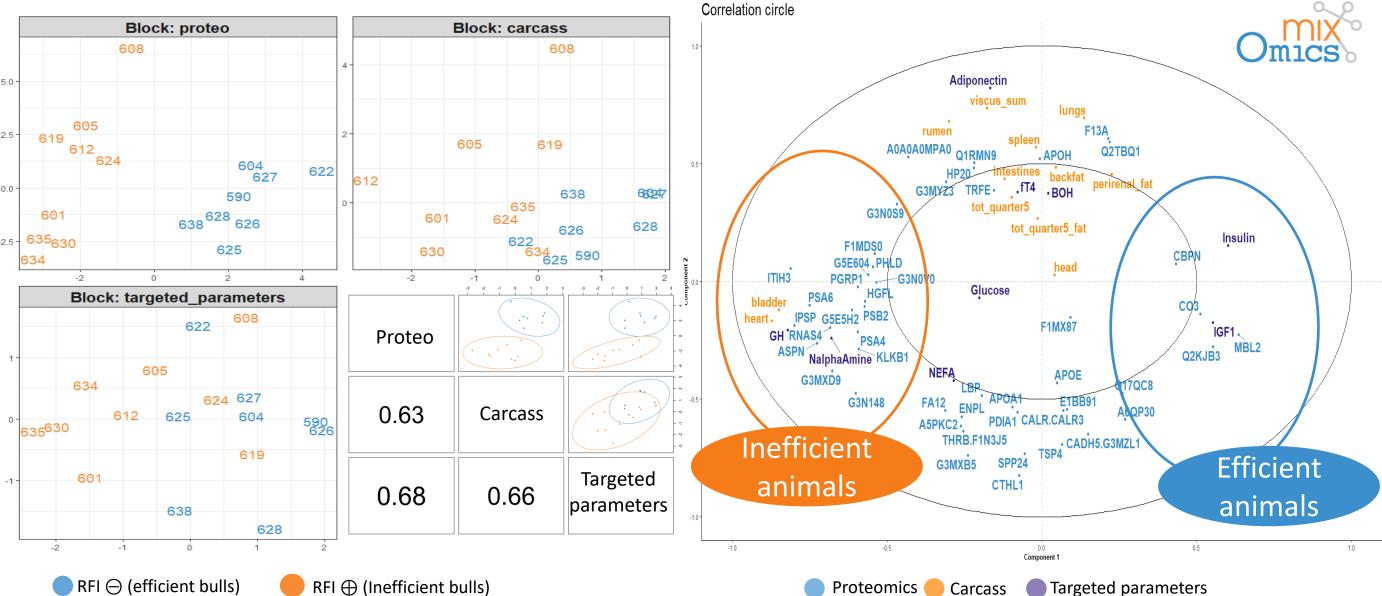
Mean (standard deviation) in each group of efficiency

Workflow analysis of proteomic dataset



Parameters that discriminate RFI+

abundances

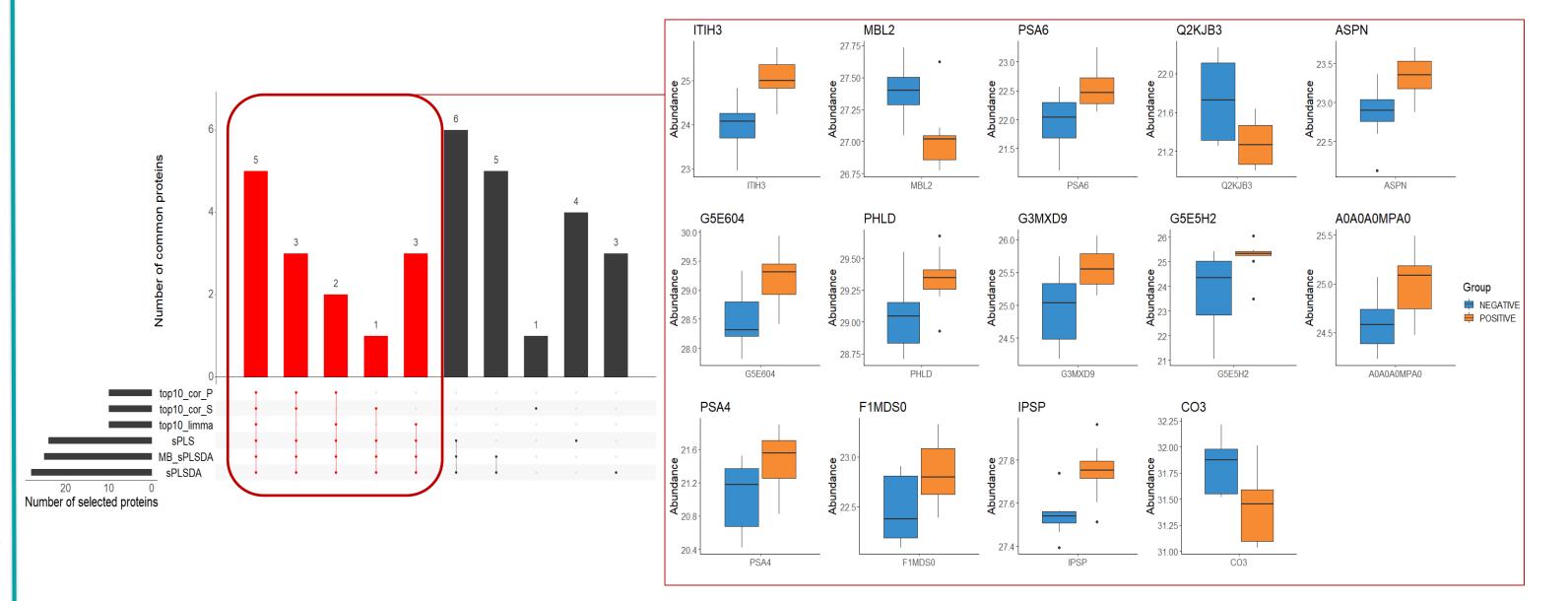


and RFI- bulls: multiblock integration

Cross-validation selection of 25 proteins, 3 carcass parameters and 8 hormones or metabolites

- **Efficient bulls** when compared to inefficient:
- Smaller bladder and heart,
- Lower GH, adiponectin, FT4, α amino nitrogen and NEFA concentrations,
- Higher insulin and IGF1 concentrations,
- 20 plasma proteins (incl. ITIH3, IPSP, ASPN and PSA6) less abundant, and 5 plasma proteins (incl. MBL2, ANGPTL3, CO3) more abundant.

Candidate biomarker proteins: combination of methods



Among the 229 plasma proteins identified by proteomics, 14 proteins are proposed as potential biomarkers of RFI by multiple feature selection methods (see workflow).

These proteins were mainly related to proteolysis and its regulation, lipid storage, response to triglycerides, immune response, and angiogenesis.

The use of multi-block sPLSDA to integrate 3 datasets helped us finding a biosignature of feed efficiency (RFI) combining proteins, targeted parameters and carcass characteristics. Among these datasets, proteomic data best discriminated the two RFI groups. Lastly, by using multiple feature selection method, we identified 14 potential candidate proteins that may be potential low-invasive biomarkers for RFIs. Further exploration across a larger number of animals (contrasting diets, different breeds, etc.) is necessary to determine the robustness of these results and confirm these potential biomarkers.







³University of Bern, Vetsuisse Faculty, Veterinary Physiology, 3012 Bern, Switzerland