

Claude Stolz

▶ To cite this version:

Claude Stolz. Stability and Bifurcation in non linear mechanics. Terry E. Moshandreou. Bifurcation theory and applications, InterOpen, In press, 978-1-83769-196-8. hal-04175016

HAL Id: hal-04175016

https://hal.science/hal-04175016

Submitted on 1 Aug 2023

HAL is a multi-disciplinary open access archive for the deposit and dissemination of scientific research documents, whether they are published or not. The documents may come from teaching and research institutions in France or abroad, or from public or private research centers.

L'archive ouverte pluridisciplinaire **HAL**, est destinée au dépôt et à la diffusion de documents scientifiques de niveau recherche, publiés ou non, émanant des établissements d'enseignement et de recherche français ou étrangers, des laboratoires publics ou privés.





Chapter 1

Stability and Bifurcation in non linear mechanics

Claude Stolz

Abstract

Analysis of stability and bifurcation is studied in non linear mechanics with mechanisms of dissipation: plasticity, damage, fracture. With introduction of a set of internal variables, this framework allows a systematic description of the material behaviour via two potentials: the free energy and the potential of dissipation. For standard generalized materials internal state evolution is governed by a variational inequality depending on the mechanism of dissipation. This inequality is obtained through energetic considerations in an unified description based upon energy and driving forces associated to internal variable evolution. This formulation provides criterion for existence and uniqueness of the system evolution. Examples are presented for plasticity, fracture and for damaged materials

Keywords: Stability, bifurcation, plasticity, damage, fracture, normality law

1. Introduction

Behaviour of material based on an energetic approach is providing a large framework for the description of anelastic structures. Various approaches has been developed. The introduction of the internal variables allows a systematic description of the material behaviour via two potentials: the free energy and the potential of dissipation.

The development of such description is due to the works of several authors: [????]. The purpose of this article is to study the quasistatic evolution of a anelastic structure. The system evolution is analysed using of the definition of functionals presented here in the case of non linear dynamics, firstly for internal variables associated to volume dissipation in non linear mechanics (plasticity and damage), secondly for dissipation due to singularities and discontinuities propagation (fracture, phase transformation). Quasistatic evolution is studied for dissipative materials. Stability and uniqueness of the response of the system under prescribed loading are discussed, due to the formulation of the rate boundary value problem in terms of velocity and evolution of internal parameters.

IntechOpen







2. Preliminaries and general features

Let a body Ω submitted to external forces described by vector fields \underline{f} over Ω and vector fields \underline{T} along the boundary $\partial\Omega$. The external forces are generally functions of time. Under loading the body is deformed. The actual position \underline{x} of a material point is a function $\underline{\Phi}$ of its initial position \underline{X} and of the time. The displacement \underline{u} is then defined by :

$$x(X,t) = \Phi(X,t) = X + u(X,t) \tag{1}$$

Hence, a material element $d\underline{X}$ is transported by the motion to the material element $d\underline{x}$. The corresponding transformation is the linear application associated with the gradient of transformation \mathbf{F} :

$$d\underline{x} = \frac{\partial \underline{x}}{\partial X}.d\underline{X} = \mathbf{F}.d\underline{X}$$
 (2)

The actual length of the material element is given by:

$$d\underline{x}.d\underline{x} = d\underline{X}.\mathbf{F}^{T}.\mathbf{F}.d\underline{X} = d\underline{X}.\mathbf{C}.d\underline{X}$$
 (3)

The changes of the local geometry, the stretching and the shearing of material fibers are determined by the Cauchy-Green tensor $\mathbf{C} = \mathbf{F}^T$. F. In small perturbations the gradient of the displacement is small and the deformation is reduced to its linear contribution $\boldsymbol{\varepsilon}(u) : 2 \boldsymbol{\varepsilon}(u) = \nabla u + \nabla^T u$

2.1 Notion of stability

For conservative system, when the loading \underline{T} depends on one parameter λ , the dynamical system associated to the evolution of he body Ω is defined by a functional

$$\dot{x} = F(x, \lambda) \tag{4}$$

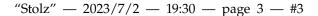
Then positions of equilibrium are given by $F(\underline{x}, \lambda) = 0$. At this stage without any particular conditions the uniqueness $\underline{x}(\lambda)$ is not ensured. But for a known position $\underline{x}(\lambda)$ under small perturbation $d\lambda$ it is possible to determine the corresponding variation $d\underline{x}$ of the position $\underline{x}(\lambda)$. Secondly, given some perturbation of equilibrium at fixed λ , if the response remains closed to that position, the equilibrium is say stable.

The stability of the position of equilibrium $\underline{x}_o(\lambda)$ is then determined with respect to *Lyapounov* definition :

$$\forall \varepsilon \,\exists \alpha \, (||\underline{x}(0,\lambda) - \underline{x}_{\alpha}(\lambda)|| + ||\underline{\dot{x}}(0,\lambda)||) \le \alpha \to ||\underline{x}(t,\lambda) - \underline{x}_{\alpha}|| \le \varepsilon \tag{5}$$

where $\underline{x}(t,\lambda)$ is solution of ?? with initial conditions near the equilibrium state. It is clear that the notion of stability of an equilibrium position is a dynamical notion.









Study of conservative system

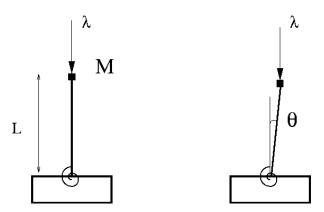


Figure 1. *The metronome.*

3. Study of conservative system

The evolution of the system is governed by the total potential energy, which is composed by the free energy of the material, and by the potential energy of the loading. A generic point of view is given by the study of the metronome and introduction of asymptotic expansion to characterized the equilibrium solution [??]

A vertical rigid bar is clamped by a spiral spring with free energy $W(\theta)$, and we applied a vertical loading λ . A mass M is attached at the top of the bar. The total potential energy $\mathcal E$ and the kinetic energy satisfy:

$$\mathcal{E}(\theta, \lambda) = W(\theta) - \lambda L(1 - \cos \theta), \quad \mathcal{K} = \frac{1}{2}M\dot{\theta}^2L^2$$
 (6)

Near the position $\theta = 0$ the energy is developed as

$$W = \frac{1}{2}C_1\theta^2 + \frac{1}{3}C_2\theta^3 + \frac{1}{4}C_3\theta^4 + \dots$$
 (7)

The dynamical system to study becomes

$$ML^2\ddot{\theta} + \frac{\partial \mathcal{E}}{\partial \theta} = 0 \tag{8}$$

First we characterize equilibrium position (θ_0, λ_0) and the research of equilibrium position near this point is determined by asymptotic expansion as proposed by [??], linking loading λ to a position θ .

3.1 Static equilibrium path

An equilibrium state (λ, θ) satisfies

$$\frac{\partial W}{\partial \theta} - \lambda L \sin \theta = \theta \left(C_1 + C_2 \theta + C_3 \theta^2 + \dots - \lambda L (1 - \frac{\theta^2}{6} \dots) \right) = 0 \tag{9}$$







then two equilibrium paths exists

$$\theta(\lambda) = 0, \forall \lambda, \quad \lambda L = \frac{1}{\sin(\theta)} \frac{\partial W}{\partial \theta} = C_1 + (C_2 + \frac{1}{6}C_1)\theta + \dots$$
 (10)

The common point of the paths is the bifurcation point.

$$\lambda_c = \frac{C_1}{L}, \theta = 0 \tag{11}$$

3.2 Stability analysis

The dynamical behavior around this position is a weakly non linear dynamical system, taking account of a new asymptotic expansion

$$\lambda = \lambda_0 + \lambda_1 \xi + \lambda_2 \xi^2 + \dots$$

$$\theta = \theta_0 + \theta_1(\tau) \xi + \theta_2(\tau) \xi^2 + \dots$$

$$\tau = \xi^m t(\Omega_0 + \xi \Omega_1 + \xi^2 \Omega_2 + \dots)$$
(12)

The characteristic time τ is chosen to satisfy the dependency of the pulsation of the system with respect to the loading.

$$ML^{2}\xi^{2m}(\Omega(\xi))^{2}\ddot{\theta} + \frac{\partial W}{\partial \theta} - \lambda L \sin \theta = 0$$
 (13)

The motion is then governed by

$$ML^{2}\xi^{2m}(\Omega_{o} + \xi\Omega_{1} + \xi^{2}\Omega_{2} + ...)(\ddot{\theta}_{1}\xi + \ddot{\theta}_{2}\xi^{2} + ...) = (L\lambda_{o} - C_{1})\xi\theta_{1} + \xi^{2}(L(\lambda_{o}\theta_{2} - \lambda_{1}\theta_{1}) - (C_{1}\theta_{2} + C_{2}\theta_{1}^{2})) + ...$$

$$(14)$$

3.2.1 Discussion

• If $\lambda_o \neq \lambda_c$ then m = 0 and we have

$$ML^2\Omega_o^2\ddot{\theta}_1 = (\lambda_o - \lambda_c)L\theta_1 \tag{15}$$

then $\lambda_o \leq \lambda_c$ the position $\theta = 0$ is stable, $\Omega_o^2 = \frac{\lambda_c - \lambda_o}{ML} > 0$; and unstable for $\lambda > \lambda_c$.

• If $\lambda = \lambda_c$ and $\lambda_1 \neq 0$, then $m = \frac{1}{2}$ this implies that $\xi \geq 0$ and

$$ML^2\Omega_0^2\ddot{\theta}_1 = (L\lambda_1 - C_2\theta_1)\theta_1 \tag{16}$$

If $C_2 \neq 0$, two positions of equilibrium exist: $\theta = 0$ and $\theta_e = \lambda_1 \frac{L}{C_2}$. A position of the fundamental path $(\lambda = \lambda_c + \lambda_1 \xi, 0)$ with $\lambda_1 < 0$ is stable, unstable otherwise.

The position θ_e is stable if $\lambda_1 > 0$. Finally, the position $(\lambda_c, 0)$ is unstable.







Study of conservative system

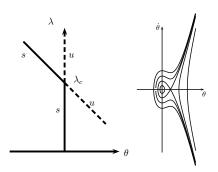


Figure 2. Case $\lambda_1 < 0 \neq 0$, Stable (s) and unstable (u) paths, Phase diagram for $\lambda < \lambda_c$

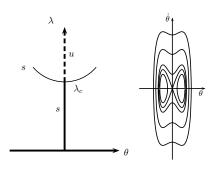


Figure 3. Case $\lambda_1 = 0$, $\lambda_2 > 0$, Stable (s) and unstable (u) paths Phase diagram for $\lambda > \lambda_c$

• $C_2 = 0$. It is necessary to consider $\lambda_1 = 0$, m = 1, and the motion is governed by

$$ML^{2}\Omega_{0}^{2}\ddot{\theta}_{1} = (\lambda_{2}L - (C_{3} + \frac{L\lambda_{c}}{6})\theta_{1}^{2})\theta_{1}$$
(17)

Then we have three positions of equilibrium, one along the fundamental path $(\lambda = \lambda_c + \lambda_2 \xi^2, 0)$, and two other

$$\lambda = \lambda_c + \lambda_2 \xi^2, \, \theta = \pm \xi \sqrt{\frac{\lambda_2 L}{C_3 + \frac{\lambda_c}{6}}}$$
 (18)

The fundamental path $\theta = 0$ is stable if $\lambda < \lambda_c$ and stability of position along the secondary path if and only if $\lambda_2 > 0$, in this case the bifurcation point is a stable point of equilibrium.

The results are resume on the following picture, with fundamental path ($\theta = 0, \lambda$), and particular phase diagram.

This description of conservative system is well known, the systematic proposed expansion can be used for study stability of beams, plates,..., the displacement θ is replaced by a vector displacement. The second derivative of the potential energy plays a fundamental rule, when this quadratic form is positive definite then uniqueness is ensured, that is Lejeune-Dirichlet theorem. For nonconservative system, the proposed asymptotic expansion should be used, static-









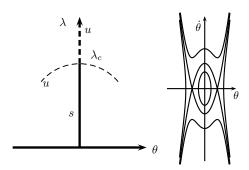


Figure 4. Case $\lambda_1 = 0$, $\lambda_2 < 0$, Stable (s) and unstable (u) paths, Phase diagram for $\lambda < \lambda_c$

uniqueness doesn't ensure Lyapounov stability, as illustrated with a bi-pendulum under following load [?].

4. Mechanical behavior with time independent processes

Let us consider a local free energy $\psi(\varepsilon, \alpha)$ depending on internal parameters α , the total potential energy becomes

$$\mathcal{E}(\underline{\tilde{u}}, \tilde{\alpha}, \underline{T}^d) = \int_{\Omega} \psi(\boldsymbol{\varepsilon}(\underline{u}), \alpha) d\Omega - \int_{\partial \Omega_T} \underline{T}^d . \underline{u} da.$$
 (19)

The admissible fields \underline{u} satisfy $\underline{u} = \underline{u}^d$ along $\partial \Omega_u$.

The evolution of internal parameters α is given by additional constitutive law.

Let us consider now time-independent processes, hence there is no viscosity. This framework permits description of dry friction, plasticity, damage and fracture.

Let us consider the support function of a convex *C* defined by a regular convex function *f* of the driving force A

$$A \in C = \{B/f(B) \le 0\}$$
 (20)

The evolution of internal variables verify the normality rule:

$$\dot{\alpha} = \lambda \frac{\partial f}{\partial A} = \lambda \mathcal{N}, \quad \lambda \ge 0, \quad f(A)\lambda = 0$$
 (21)

The internal parameter α evolves if the driving force A satisfies f(A) = 0, otherwise the internal parameter cannot evolve. The rate of α is normal to the equi-potential surface f = 0, the notation $\mathcal{N} = \frac{\partial f}{\partial A}$ is then adopted.

The loading history is described by a increasing parameter τ . At each state τ , the driving force $A(x,\tau)$ satisfies the inequality $f(A(x,\tau)) \leq 0$ and the state equations $A = -\frac{\partial \psi}{\partial \alpha}$.

The system is in equilibrium during the time, so that at the current state, the potential energy is stationary among the set of admissible displacements δu







Mechanical behavior with time independent processes

which satisfy $\delta u = 0$ over $\partial \Omega_u$:

$$\frac{\partial \mathcal{E}}{\partial u}.\delta \underline{u} = 0 \tag{22}$$

The variations of the potential energy are equivalent to

$$\operatorname{div} \boldsymbol{\sigma} = 0, \quad \boldsymbol{\sigma} = \frac{\partial \psi}{\partial \boldsymbol{\varepsilon}}, \quad \boldsymbol{\sigma} \cdot \underline{\boldsymbol{n}} = \underline{\boldsymbol{T}}^d \text{ over } \partial \Omega_T$$
 (23)

These equations are true at each state of applied loading, so the evolution of equilibrium is given by (\dot{f} is the derivative with respect to the fictitious time τ):

div
$$\dot{\sigma} = 0$$
 and $\dot{\sigma} = \frac{\partial^2 \psi}{\partial \varepsilon \partial \varepsilon} : \dot{\varepsilon} + \frac{\partial^2 \psi}{\partial \varepsilon \partial \alpha} : \dot{\alpha} \text{ in } \Omega \text{ and } \dot{\sigma} . \underline{n} = \dot{\underline{T}}^d \text{ over } \partial \Omega_T$ (24)

which is equivalent to

$$0 = \frac{d}{d\tau} \left(\frac{\partial \mathcal{E}}{\partial \underline{u}} \right) . \delta \underline{u} = \int_{\Omega} \boldsymbol{\varepsilon} (\delta \underline{u}) : \left(\frac{\partial^2 \psi}{\partial \boldsymbol{\varepsilon} \partial \boldsymbol{\varepsilon}} : \dot{\boldsymbol{\varepsilon}} + \frac{\partial^2 \psi}{\partial \boldsymbol{\varepsilon} \partial \alpha} : \dot{\alpha} \right) d\Omega - \int_{\partial \Omega_T} \dot{\underline{T}}^d . \delta \underline{u} da$$
 (25)

The current state is determined by the evolution of the internal state $\dot{\alpha}$. To determine existence and uniqueness of the evolution of the system, the rate boundary value problem must be studied as pointed out by [??].

4.1 Evolution of α .

Considering the normality rule, we can conclude that

$$\lambda \ge 0, f \le 0, \quad \lambda f = 0 \tag{26}$$

For an internal state such that f=0, the evolution of f satisfies $\dot{f}\leq 0$, and simultaneously the time derivative of the condition $\lambda f=0$ implies that

$$\dot{\overline{\lambda f}} = \dot{\lambda} f + \lambda \dot{f} = 0 \tag{27}$$

When f = 0, $\lambda \dot{f} = 0$ then $\lambda > 0$ if and only of $\dot{f} = 0$, that is the classical consistency condition. This provides the definition of the set \mathcal{P} of the admissible fields $\lambda(x)$.

At each state τ , the domain Ω is decomposed into two complementary subdomains Ω_r and I^{τ} such that:

$$x \in \Omega_r = \{x \in \Omega | f(A(x, \tau)) < 0\}, \quad x \in I^\tau = \{x \in \Omega | f(A(x, \tau)) = 0\}$$
 (28)

Then \mathcal{P} is defined as:

$$\mathcal{P} = \{ \beta(x) \mid \beta(x) = 0, \ \forall x \in \Omega_r \text{ and } \beta(x) \ge 0, \ \forall x \in I^{\tau} \}.$$
 (29)

It is obvious that the field $\lambda(x)$ is an element of \mathcal{P} .

Considering now a point $x \in I^{\tau}$ then $\lambda(x) \ge 0$ and consequently $\dot{f}\lambda = 0$. As $\dot{f} \le 0$, we deduce:

$$\lambda(x) \in \mathcal{P}, \quad (\lambda(x) - \beta(x))\dot{f} \ge 0, \forall \beta(x) \in \mathcal{P}$$
 (30)



"Stolz" — 2023/7/2 — 19:30 — page 8 — #8



Stability and bifurcation in non linear mechanics

and

$$\int_{\Omega} (\lambda(x) - \beta(x)) \dot{f} \, d\Omega \ge 0 \tag{31}$$

among the set \mathcal{P} of admissible fields β . This is a variational inequality.

By using now the definition of f, considering the equations of state for A and the normality rule for $\dot{\alpha}$, the inequality (eq.??) is rewritten as $(\mathcal{N} = \frac{\partial f}{\partial \Delta})$:

$$\int_{\Omega} (\lambda(x) - \beta(x)) \left(\mathcal{N} : \frac{\partial^2 \psi}{\partial \alpha \partial \varepsilon} : \dot{\varepsilon} + \frac{\partial^2 \psi}{\partial \mathcal{N}} : \alpha \partial \alpha : \mathcal{N} \lambda \right) d\Omega \le 0.$$
 (32)

This inequality is a formulation similar to that of [?].

4.2 The rate boundary value problem

Let us consider the functional \mathcal{F} based on the velocities:

$$\mathcal{F}(\underline{\tilde{v}}, \tilde{\lambda}, \underline{\tilde{T}}^d) = \int_{\Omega} \frac{1}{2} \boldsymbol{\varepsilon}(\underline{v}) : \mathbb{C} : \boldsymbol{\varepsilon}(\underline{v}) + \boldsymbol{\varepsilon}(\underline{v}) : M \lambda + \frac{1}{2} \lambda H \lambda d\Omega - \int_{\partial \Omega_T} \underline{\dot{T}}^d \underline{v} da \quad (33)$$

with the notations: $\mathbb{C} = \frac{\partial^2 \psi}{\partial \boldsymbol{\varepsilon} \partial \boldsymbol{\varepsilon}}$, $M = \frac{\partial^2 \psi}{\partial \boldsymbol{\varepsilon} \partial \alpha} : \mathcal{N}, H = \mathcal{N} : \frac{\partial^2 \psi}{\partial \alpha \partial \alpha} : \mathcal{N}$. The solution of the rate boundary value problem satisfies the variational

inequality

$$\frac{\partial \mathcal{F}}{\partial \tilde{v}}.(\tilde{\underline{v}} - \tilde{\underline{v}}^*) + \frac{\partial \mathcal{F}}{\partial \tilde{\lambda}}.(\tilde{\lambda} - \tilde{\lambda}^*) \le 0$$
(34)

among the set of admissible fields $(\tilde{v}^*, \tilde{\lambda}^*) \in \mathcal{K}.\mathcal{A} \times \mathcal{P}$.

Generally the modulus of elasticity \mathbb{C} is a quadratic positive-definite operator, then the field v is unique for given $\dot{\alpha}$. So the velocity v can be eliminated: v^{sol} $\underline{v}(\tilde{\lambda}, \underline{\tilde{T}}^d, \underline{\tilde{v}}^d)$ is linear of each argument and so a new functional, that is defined only on the internal variables, which is quadratic in $\tilde{\lambda}$ is defined:

$$\mathcal{F}^*(\tilde{\lambda}) = \mathcal{F}(\underline{\tilde{v}}^{sol}(\tilde{\lambda}, \underline{\tilde{T}}^d, \underline{\tilde{v}}^d), \tilde{\lambda}, \underline{\tilde{T}}^d) = \frac{1}{2}\tilde{\lambda}.Q.\tilde{\lambda} - \tilde{\lambda}.T(\underline{v}^d, \underline{\dot{T}}^d)$$
(35)

Stability condition. It is known that a solution exist if

$$\forall \tilde{\beta} \in \mathcal{P}, \quad \tilde{\beta}. Q. \tilde{\beta} \ge 0, \tag{36}$$

where \mathcal{P} is the set of admissible fields (eq.??). This condition of existence ensures that the current state is stable.

Uniqueness and no-bifurcation. The solution of the boundary value problem is also unique if

$$\forall \tilde{\beta} \in \mathcal{P}^* \quad \tilde{\beta}. Q. \tilde{\beta} \ge 0, \tag{37}$$

where \mathcal{P}^* is the set

$$\mathcal{P}^* = \{ \tilde{\beta} \mid \beta(x) = 0, \ \forall x \in \Omega_r, \ \beta(x) \neq 0, x \in I^\tau \}$$
 (38)





Mechanical behavior with time independent processes

This condition ensures that there is no bifurcation.

4.3 Property of the functional

Let us consider that a solution is determined, the domain I^{τ} is decomposed in three different domains depending on $\lambda > 0$ or not:

- the loading zone $I_+^{\tau} = \{x \in \Omega / x \in I^{\tau}, \mu^{\tau}(x) > 0, \dot{f}^{\tau}(x) = 0\}$
- the unloading zone $I_{-}^{\tau} = \{x \in \Omega / x \in I^{\tau}, \mu^{\tau}(x) = 0, \dot{f}^{\tau}(x) < 0\}$
- the neutral zone $I_0^{\tau} = \{x \in \Omega/x \in I^{\tau}, \mu^{\tau}(x) = 0, \dot{f}^{\tau}(x) = 0\}$

Introducing asymptotic expansion to define a loading path with parameter τ

$$\underline{T}^d = \underline{T}_0^d + \tau \underline{T}_1^d + \tau^2 \underline{T}_2^d + \dots
\underline{u}^d = \underline{u}_0^d + \tau \underline{u}_1^d + \tau^2 \underline{u}_2^d + \dots$$
(39)

A local response in terms of displacement and internal variable fields is assumed to be developed also as an asymptotic expansion:

$$\alpha = \alpha_0 + \tau \alpha_1 + \tau^2 \alpha_2 + \dots \quad \underline{u} = \underline{u}_0 + \tau \underline{u}_1 + \tau^2 \underline{u}_2 + \dots \tag{40}$$

The term of order one corresponds to the solution of the boundary value problem in velocities. Similar asymptotic expansions are deduced from the yielding function f satisfying the normality rule at each order and constraints are then obtained on the successive orders of the internal state. Hence the characterization of order two shows that

$$\lambda_2 f_1 + \lambda_1 f_2 = 0 \tag{41}$$

The properties of λ_2 are given related to the decomposition of I^{τ} and the field λ_2 is an element of the set \mathcal{P}_2

$$\mathcal{P}_{2} = \{ \tilde{\mu} / \begin{cases} \mu(x) = 0, \text{ if } x \notin I^{\tau} \cup I_{+}^{\tau} \cup I_{o}^{\tau}, \\ \mu(x) \geq 0, \text{ if } x \in I_{o}, \end{cases}$$

$$\mu(x) \in \mathfrak{R}, \text{ if } x \in I_{+}^{\tau}$$

$$(42)$$

The boundary value problem for the order two has the same form that for order one, except that the linear term contains terms due to order one.[?]

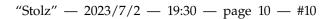
$$\mathcal{F}_{2}(\underline{\tilde{u}}_{2}, \tilde{\lambda}_{2}) = \frac{1}{2} Q((\underline{\tilde{u}}_{2}, \tilde{\lambda}_{2}), (\underline{\tilde{u}}_{2}, \tilde{\lambda}_{2})) + F_{2}((\underline{\tilde{u}}_{1}, \tilde{\lambda}_{1}), (\underline{\tilde{u}}_{2}, \tilde{\lambda}_{2}))$$
(43)

and the solution of the rate boundary value problem of order 2 satisfies

$$\frac{\partial \mathcal{F}_2}{\partial \underline{\tilde{u}}_2} (\underline{\tilde{u}}_2^* - \underline{\tilde{u}}_2) + \frac{\partial \mathcal{F}_2}{\partial \tilde{\lambda}_2} (\tilde{\lambda}_2^* - \tilde{\lambda}_2) \ge 0 \tag{44}$$

among the set of admissible field $\underline{\tilde{u}}_2^*$ which may satisfied the boundary conditions at order two and $\tilde{\lambda}_2^*$ is an element of \mathcal{P}_2 .







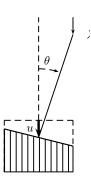


Figure 5.
The Shanley column.

The condition of stability on order two is quite different than the condition of order one, due to the presence of unloading zone. The condition of no-bifurcation is also changed taking account of $\lambda = 0$ on I_o^{τ} . The loss of positivity of Q on these new spaces changes the critical value \underline{T}_c^d , \underline{u}_c^d .

5. The Shanley column

This model has been used by many authors [?], especially to study plastic buckling as discussed in [?].

The rigid rod model has two degrees of freedom : the downward vertical displacement u and the rotation θ .

The column is supported by the a uniformly distributed springs along the segment [-l, l]. The behaviour of the spring is elasto-plastic with linear hardening.

$$\psi(\varepsilon,\alpha) = \frac{1}{2}E(\varepsilon - \alpha)^2 + \frac{1}{2}H\alpha^2$$
 (45)

Let us consider a state for which the plastic domain I_+^{τ} is [d, l]. The value of d is determined by the condition of neutral loading $[\dot{\alpha}](d, t) = 0$ The equations of equilibrium are deduced from the potential energy

$$\mathcal{E}(u(x), \alpha(x), T^d) = \int_{-l}^{l} \psi(\varepsilon, \alpha) dx + T^d(u + L(1 - \theta^2/2)) \quad \varepsilon(x) = u - x\theta$$
 (46)

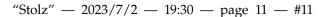
then the equilibrium state obeys to

10

$$0 = T^d + \int_{-l}^{+l} E(x)(\varepsilon - \alpha)dx \quad 0 = -T^d L\theta + \int_{-l}^{+l} E(x)x(\varepsilon - \alpha)dx \tag{47}$$

These equations are valid during the loading process, taking account of the determination of d(t). Then, we obtain

 $0 = \dot{T}^d + \int_{-l}^{d} E \dot{\varepsilon} dx + \int_{d}^{l} E_T \dot{\varepsilon} dx \quad 0 = -L \overline{T^d \theta} + \int_{-l}^{+d} E x \dot{\varepsilon} dx + \int_{d}^{l} E_T x \dot{\varepsilon} dx \quad (48)$







The Shanley column

A non trivial solution in θ is obtained by introducing the time-scale τ such that the velocity $x_1 = \dot{d}$ of propagation of the unloading domain is finite. The domain $I_+^{\tau} = [x_{\tau}, l]$ is defined with a asymptotic expansion

$$d = x_{\tau} = \sum_{i} x_{i} \tau^{i}. \tag{49}$$

At point x_{τ} , the condition $[\dot{\alpha}(x_{\tau}, \tau)] = 0$ where $\alpha(x, t) = \sum_{i} \alpha_{i}(x)\tau_{i}$ gives conditions on the asymptotic expansion:

$$0 = [\alpha_1(x_0)] \quad 0 = [\alpha_2(x_0)] + x_1[\alpha'_1(x_0)] \quad 0 = [\alpha_3(x_0)] + 2x_1[\alpha'_2(x_0)] + (2x_1^2 + x_2)[\alpha'_1(x_0)]$$
(50)

A non trivial solution is then obtained as

$$\alpha^*(x,\tau) = \alpha(\tau) + m(\tau)x \tag{51}$$

We can take the time-derivative of the equilibrium equations taking account of the position of x_{τ} and of discontinuities (??) of the mechanical quantities on this boundary. It is obvious that we have:

$$\frac{\mathrm{d}}{\mathrm{d}t} \int_{-l}^{l} f(x,\tau) dx = \int_{-l}^{l} \dot{f}(x,\tau) dx + [f(x,\tau)]_{x_{\tau}^{-}}^{x_{\tau}^{+}} \dot{x}_{\tau}$$
 (52)

We find $T_c = T_T = \frac{2l^3E}{3L} = \frac{H}{E+H}T_E$, $m_1 = 0$ and $m_2 = -T_2/2Hl^2$,

$$x_{1}^{2} = \frac{4l^{2}}{3} \frac{T^{2}}{T_{E} - T_{T}}$$

$$T = T_{T} + T_{2} \frac{\tau^{2}}{2}$$

$$\theta = \frac{ElT_{2}}{3LH(T_{E} - T_{T})} \frac{\tau^{2}}{2} + \dots$$
(53)

This is a bifurcated path. The condition of stability of the fundamental path ($\theta = 0, T$) is preserved for loading near $T = T_c$ but for $T \ge T_c$ another path exists which is also a stable path. This is quite different of conservative system, for which the bifurcation point correspond to a loss of stability of the fundamental path.

More applications can be found in many papers for elasto-plasticity [?] with implications on the constitutive laws [??]. Influence of pre-bifurcation conditions have been also analysed [??].

5.1 A simple model of fracture

Let us consider a straight beam under bending with fixed extremities l_1, l_2 , where the beam is clamped. The length of the beam is $l_1 + l_2$, the displacement is v(x) defined on segment $[-l_1, l_2]$. The strain is defined by the vertical displacement $v : \varepsilon = v''(x)y$. We applied a load at the origin, and we study the possibility of decohesion at points l_1, l_2 . We study two cases, first the applied load is a vertical displacement v(o) = V and second the load is controlled at the origin





"Stolz" — 2023/7/2 — 19:30 — page 12 — #12



Stability and bifurcation in non linear mechanics

T(o) = F. For the first case the potential energy at the equilibrium is

$$W(l_1, l_2, V) = \frac{3}{2}EIV^2 \frac{(l_1 + l_2)^3}{l_1^3 l_2^3} = \frac{1}{2}kV^2$$
 (54)

We define $J_i = -\frac{\partial W}{\partial l_i}$

$$J_1 = 3 \frac{(l_1 + l_2)^2}{l_1^3 l_2^3} \frac{l_2}{l_1}$$
 (55)

and J_2 is obtained permuting indices. The evolution of the delamination is given by the normality law

$$\dot{l}_i \ge 0, \quad J_i \le G_c, \quad (J_i - G_c)\dot{l}_i = 0$$
 (56)

and existence and uniqueness are given with respect to positivity or not of Q such that

$$Q_{ij} = -J_{ij} = \frac{\partial^2 W}{\partial l_i \partial l_j} = 18EIV^2 \frac{l_1 + l_2}{l_1^5 l_2^5} \begin{bmatrix} l_2^3 (l_1 + 2l_2) & l_1^2 l_2^2 \\ l_1^2 l_2^2 & l_1^3 (2l_1 + l_2) \end{bmatrix}$$
(57)

For $l_1 = l_2$, Q is always positive definite, the position is then always stable and we have no bifurcation.

When the force is controlled

$$W(l_1, l_2, F) = -\frac{F^2}{k}, \quad k = 3EI \frac{(l_1 + l_2)^3}{l_1^3 l_2^3}$$
 (58)

The associated *Q* matrix becomes

$$Q = -\frac{2F^2}{EI} \frac{l_1 l_2}{(l_1 + l_2)^2} \begin{bmatrix} l_2^3 (l_2 - l_1) & 2l_1^2 l_2^2 \\ 2l_1^2 l_2^2 & l_1^3 (l_1 - l_2) \end{bmatrix}$$
 (59)

is always negative definite. The symmetric equilibrium is always an unstable state with possible bifurcation, the eigenvalue of *Q* having opposite signs.

For multi-cracking of a body, the rate boundary value problem has been formulated and condition of existence and uniqueness have been deduced [??].

6. Stability of moving surfaces

We study now a moving surface associated with a change of mechanical properties. This framework is used to describe damage or phase transformation. Variational formulations were performed to describe the evolution of the surface between the sound and the damaged material [???]. Connection with the notion of configurational forces [?] can be investigate.





Stability of moving surfaces

6.1 Some general features

The domain Ω is composed of two distinct volumes Ω_1,Ω_2 of materials with different mechanical characteristics. The bounding between the materials is perfect and the interface is denoted by Γ , ($\Gamma = \partial \Omega_1 \cap \partial \Omega_2$). The external surface $\partial \Omega$ is decomposed in two parts $\partial \Omega_u$ and $\partial \Omega_T$ on which the displacement \underline{u}^d and the loading \underline{T}^d are prescribed respectively. We consider isotherm processes. The material 1 changes into material 2 as the motion of the interface Γ by an irreversible process. Hence Γ moves with the normal velocity $\underline{c} = \phi \underline{\nu}$ in the reference state, $\underline{\nu}$ is the outward Ω_2 normal, then ϕ is positive.

Along Γ , the mechanical quantities f can have a jump denoted by $[f]_{\Gamma} = f_1 - f_2$, and any volume average has a rate defined by

$$\frac{\mathrm{d}}{\mathrm{d}t} \int_{\Omega(\Gamma)} f \mathrm{d}\Omega = \int_{\Omega(\Gamma)} \dot{f} \mathrm{d}\Omega - \int_{\Gamma} [f(\underline{x}_{\Gamma}, t)]_{\Gamma} \phi \mathrm{d}a \tag{60}$$

where ϕ is the normal propagation of the interface.

The state of the system is characterized by the displacement field \underline{u} , from which the strain field ε is derived. The main internal parameter is the spatial distribution of the two phases given by the position of the interface boundary Γ . We analyse quasi-static motion of Γ under given loading prescribed on the boundary $\partial\Omega$.

Introducing the total potential energy of the system

$$\mathcal{E}(\underline{u}, \Gamma, \underline{T}^d) = \int_{\Omega_1} \psi_1(\boldsymbol{\varepsilon}) d\Omega + \int_{\Omega_2} \psi_2(\boldsymbol{\varepsilon}) d\Omega - \int_{\partial\Omega} \underline{T}^d . \underline{u} da$$
 (61)

The behaviour of the phase i is assumed linear elastic. The state equations are reduced to

$$\psi_i = \frac{1}{2} \varepsilon : \mathbb{C}_i : \varepsilon, \quad \sigma = \frac{\partial \psi_i}{\partial \varepsilon}$$
 (62)

We can notice that the position of the interface Γ becomes an internal parameter for the global system. The characterization of any equilibrium state is given by the stationary point of the potential energy $(\frac{\partial \mathcal{E}}{\partial \underline{u}} \cdot \delta \underline{u} = 0)$ among the set of the admissible field $\delta \underline{u}$ satisfying $\delta \underline{u} = 0$ over $\partial \Omega_u$. This formulation is equivalent to the set of local equations:

- local constitutive relations: $\sigma = \rho \frac{\partial \psi_i}{\partial \varepsilon} = \mathbb{C}_i : \varepsilon$, on Ω_i ,
- momentum equations div $\sigma = 0$ on Ω , $[\sigma]_{\Gamma} \underline{\nu} = 0$ over Γ , $\sigma \underline{n} = \underline{T}^d$ over $\partial \Omega_T$,
- compatibility relations $2\varepsilon = \nabla \underline{u} + \nabla^t \underline{u}$, $[\underline{u}]_{\Gamma} = 0$ over Γ , $\underline{u} = \underline{u}^d$ over $\partial \Omega_u$.

This equation emphasized the fact that the position of the interface Γ plays the role of internal parameters.





"Stolz" — 2023/7/2 — 19:30 — page 14 — #14



Stability and bifurcation in non linear mechanics

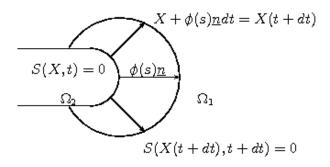


Figure 6. Propagation of the interface

The driving force associated to the motion of the interface Γ is obtained as

$$-\frac{\partial \mathcal{E}}{\partial \Gamma}.\delta\Gamma = \int_{\Gamma} G(\underline{x}_{\Gamma}, t) \delta\phi(s) da, G(s) = [\psi]_{\Gamma} - \underline{n}.\sigma. [\nabla \underline{u}]_{\Gamma}.\underline{n} = [\psi]_{\Gamma} - \sigma : [\varepsilon]_{\Gamma}$$
(63)

An energy criterion is chosen as a generalized form of the well known theory of Griffith. Then, we assume

$$\phi \ge 0, \ \mathcal{G}_{\underline{x}_{\Gamma},t} - G_c \le 0, \quad (\mathcal{G}(\underline{x}_{\Gamma},t) - G_c)\phi = 0, \tag{64}$$

This decomposed the interface into two part Γ^+ where $\mathcal{G} = G_c$ and the complementary part. At a point \underline{x}_{Γ} in Γ^+ , where the propagation occurs

$$\frac{\mathrm{d}}{\mathrm{d}t}(\mathcal{G}(\underline{x}_{\Gamma}(t),t) - G_c) = 0, \text{ and } \phi \ge 0$$
(65)

The critical value is conserved following the moving interface: $D_{\phi}G = 0$. This leads to the consistency solution, which determines $\phi(\underline{x}_{\Gamma})$

$$(\phi - \phi^*) \mathcal{D}_{\phi} \mathcal{G}(x_{\Gamma}(t), t) \ge 0, \forall \phi^* \ge 0, \text{ over } \Gamma^+$$
(66)

For a given loading \underline{v}^d , \underline{T}^d and a propagation $\phi(s)$ of the interface, the evolution of the internal state satisfies

- local constitutive relations: $\dot{\sigma} = \mathbb{C}_i : \varepsilon(v)$, on Ω_i ,
- momentum equations div $\dot{\sigma} = 0$ on Ω , $D_{\phi}([\sigma]_{\Gamma}.\underline{\nu}) = 0$ over Γ , $\dot{\sigma}.n = 0$ \underline{T}^d over $\partial \Omega_T$,
- compatibility relations $2\varepsilon(v) = \nabla v + \nabla^t v$, $D_{\phi}(discu) = 0$ over Γ , v = v^d over $\partial \Omega_u$.

where

14

$$D_{\phi}[\underline{u}]_{\Gamma} = [\underline{v}]_{\Gamma} + \phi[\nabla \underline{u}]_{\Gamma}.\underline{v} = 0$$

$$D_{\phi}[\sigma]_{\Gamma}.v = [\dot{\sigma}]_{\Gamma}.v - \operatorname{div}_{\Gamma}([\sigma]_{\Gamma}\phi) = 0$$
(67)



(67) $D_{\phi}[\sigma]_{\Gamma}.\nu = [\dot{\sigma}]_{\Gamma}.\nu - \operatorname{div}_{\Gamma}([\sigma]_{\Gamma}\phi) = 0$



"Stolz" — 2023/7/2 — 19:30 — page 15 — #15



Stability of moving surfaces

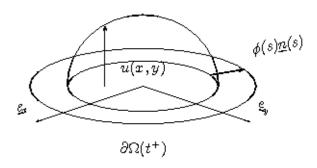


Figure 7. *Delamination of a thin membrane*

with $\operatorname{div}_{\Gamma} F = \operatorname{div} F - \underline{\nu}.\nabla F.\underline{\nu}$. The velocity \underline{v} is the solution of a problem of heterogeneous elasticity with boundary conditions linear with respect to the propagation $\phi: \underline{v}^{sol} = \underline{v}(\phi, \underline{v}^d, \dot{\underline{T}}^d)$ And we obtain

$$D_{\phi}\mathcal{G} = [\boldsymbol{\sigma}]_{\Gamma} : \nabla \underline{v}_{1} - \dot{\boldsymbol{\sigma}}_{2} : [\nabla \underline{u}]_{\Gamma} - \phi G_{n}$$

$$G_{n} = -[\boldsymbol{\sigma}]_{\Gamma} : (\nabla \nabla \underline{u}_{1} \cdot \underline{v}) + \nabla \boldsymbol{\sigma}_{2} \cdot \underline{v} : [\underline{u}]_{\Gamma}$$
(68)

Finally the evolution of the system is determined by the functional

$$\mathcal{F}(\underline{v},\phi) = \int_{\Omega} \frac{1}{2} \boldsymbol{\varepsilon}(\underline{v}) : \mathbb{C} : \boldsymbol{\varepsilon}(\underline{v}) d\Omega - \int_{\partial \Omega_{\Gamma}} \underline{\dot{T}}^{d} . \underline{v} da - \int_{\Gamma} \phi [\boldsymbol{\sigma}]_{\Gamma} : \nabla \underline{v}_{1} da + \frac{1}{2} \phi^{2} G_{n} da$$

and the variational inequality

$$\frac{\partial \mathcal{F}}{\partial v}(\underline{v} - \underline{v}^*) + \frac{\partial \mathcal{F}}{\partial \phi}(\phi - \phi^*) \ge 0 \tag{69}$$

The stability of the actual state is determined by the condition of the existence of a solution $W = \mathcal{F}(\underline{v}^{sol}, \phi, \underline{T}^d)$

$$\delta\phi \frac{\partial^2 W}{\partial\phi\partial\phi}\delta\phi \ge 0, \ \delta\phi \ge 0 \text{ on } \Gamma^+, \delta\phi \ne 0,$$
 (70)

and the uniqueness and non bifurcation is characterized by

$$\delta \phi \frac{\partial^2 W}{\partial \phi \partial \phi} \delta \phi \ge 0, \ \delta \phi \ne 0 \text{ on } \Gamma^+.$$
 (71)

6.2 Delamination of a thin membrane under pressure

The strain energy of the membrane is given as $\psi(u) = \frac{1}{2}K(\nabla u)^2$ where u is the transverse displacement as depicted on Fig.??.







The potential energy of the whole system is:

$$\mathcal{E}(u(x,y),p) = \int_{\Omega} \frac{1}{2} K(\nabla u)^2 da - \int_{\Omega} p u da$$
 (72)

The displacement u = 0 over $\partial \Omega$. When the boundary $\partial \Omega$ is moving with normal velocity ϕ the variation of energy determines the associated driving force

$$D_{m} = \int_{\Omega} \frac{\partial}{\partial u} (\psi - pu) \, \delta u d\Omega - \int_{\partial \Omega} (\psi - pu) \delta \phi(s) da$$
 (73)

The displacement δu is related to the boundary $\partial \Omega$ which is moves with the velocity $\delta \phi$. Along the front u = 0 at each instant, then the variations are linked

$$\delta u + \nabla u.n \ \delta \phi = 0$$

In the domain, the variations of the solution satisfies

$$K\Delta\delta u = 0 \quad x \in \Omega$$

The driving force G satisfies

$$D_{m} = \int_{\partial\Omega} \psi \delta \phi da = \int_{\partial\Omega} \mathcal{G}(s) \delta \phi(s) da, \quad \mathcal{G} = \psi_{|\partial\Omega}$$

The variational inequality takes the form

$$\int_{\partial\Omega} \frac{\mathrm{d}}{\mathrm{d}t} (\mathcal{G} - G_c)(\delta\phi - \phi) \mathrm{d}a \ge 0, \quad \forall \delta\phi \ge 0$$
 (74)

The boundary value problem is given by the functional

$$\mathcal{F}(\tilde{v}, \tilde{\phi}) = \int_{\Omega} \frac{1}{2} K(\nabla v)^2 d\Omega - \sqrt{2KG_c} \int_{\partial \Omega} \underline{n} . \nabla \nabla u . \underline{n} \phi^2 da$$
 (75)

v and ϕ are linked by the constrain $v + \phi \nabla u \cdot \underline{n} = 0$ over $\partial \Omega$. The evolution of \mathcal{G} is given by

$$\delta\mathcal{G} = K\nabla u.\nabla \delta u + (K\nabla u.\nabla \nabla u.\underline{n})\delta\phi$$

The set of the admissible velocities v is

$$\mathcal{K} = \{ (\tilde{v}, \tilde{\phi}) / v(s) + \phi(s) \nabla u . n = 0, \quad \phi \ge 0, \quad \mathcal{G} \le G_c, \quad \phi(\mathcal{G} - G_c) = 0 \}$$
 (76)

For circular geometry, the displacement solution is $u = \frac{p}{4K}(R^2 - r^2)$ and the propagation is possible when $\mathcal{G} = G_c$ that defines the critical pressure $p_c =$ $\frac{2}{D}\sqrt{2KG_c}$. Consider a change of shape by a Fourier expansion

$$\delta\phi = a_0 + \sum_i a_i \cos(i\theta) + b_i \sin(i\theta) \tag{77}$$



16



"Stolz" — 2023/7/2 — 19:30 — page 17 — #17



Conclusions

the associated velocity solution of the rate boundary value problem is

$$v^{sol} = \frac{pR}{2K} \left(a_o + \sum_i (a_i \cos(i\theta) + b_i \sin(i\theta)) \left(\frac{r}{R}\right)^i \right)$$
 (78)

Evaluating the functional $W(\phi) = \mathcal{F}(v^{sol}, \phi)$, the condition of stability is deduced as

$$2\pi G_c \left(-2a_o^2 + \sum_i (i-1)(a_i^2 + b_i^2) \right) \ge 0, \tag{79}$$

hence the circular shape is unstable for pressure controlled system.

If now the volume is controlled, the pressure becomes the Lagrange multiplier associated to the condition $\int_{\Omega} u d\Omega = V^d$. The condition of stability under this applied loading, becomes

$$2\pi G_c \left(6a_o^2 + \sum_i (i-1)(a_i^2 + b_i^2)\right) \ge 0.$$
 (80)

The stability is ensured, but uniqueness is not, a_1 and b_1 can be defined such that $\delta \phi = a_0 + a_1 \cos \theta + b_1 \sin \theta \ge 0$. Many other examples are founded in literature for more complicated situations.

7. Conclusions

We have presented an introduction to the analysis of bifurcation and stability during the evolution of non linear system governed by potential energy, potential of dissipation and normality rule. This framework is used in elasto-plasticity, in fracture and for moving interfaces.

The rate boundary value problem has a formal identical structure and leads to variational inequalities that the evolution of internal state must satisfy. These inequalities are based on the second derivative of the energy of the system, and are quadratic operators. The properties of these operators give the condition of existence and uniqueness of the system evolution.

Some applications have been presented. Many other situations can be investigated as in phase transformation [?]. This last example show how the analysis of stability bifurcation has strong implications in homogenization of the existence of an homogenized constitutive behaviour.

The conditions of stability and no-bifurcation can also be used to determine criterion of initiation of defect as pointed out in [??].





"Stolz" — 2023/7/2 — 19:30 — page 18 — #18



Stability and bifurcation in non linear mechanics

Author details

Claude Stolz¹

1 IMSIA, UMR CNRS 9219, Palaiseau, France

*Address all correspondence to: claude.stolz@cnrs.fr

IntechOpen

© 2023 The Author(s). License IntechOpen. This chapter is distributed under the terms of the Creative Commons Attribution License (http://creativecommons. org/licenses/by/3.0), which permits unrestricted use, distribution, and reproduction in any medium, provided the original work is properly cited.

