

#### Critical perspectives on marriage and unions in DHS surveys in Kenya and Uganda

Valérie Golaz

#### ▶ To cite this version:

Valérie Golaz. Critical perspectives on marriage and unions in DHS surveys in Kenya and Uganda. Looking backward, looking forward: African demography in historical perspective, Nov 2021, Ol Pajeta, Kenya. pp.12. hal-04169970

HAL Id: hal-04169970

https://hal.science/hal-04169970

Submitted on 24 Jul 2023

**HAL** is a multi-disciplinary open access archive for the deposit and dissemination of scientific research documents, whether they are published or not. The documents may come from teaching and research institutions in France or abroad, or from public or private research centers. L'archive ouverte pluridisciplinaire **HAL**, est destinée au dépôt et à la diffusion de documents scientifiques de niveau recherche, publiés ou non, émanant des établissements d'enseignement et de recherche français ou étrangers, des laboratoires publics ou privés.





#### Looking backward, looking forward: African demography in historical perspective

Ol Pajeta, Kenya, 30 November - 2 December, 2021

### Critical perspectives on marriage and unions in DHS surveys in Kenya and Uganda

#### **Valérie Golaz**

Ined

LPED UMR 151 Aix-Marseille Univ - IRD valerie.golaz@ined.fr

#### **SALMEA**







#### A decline of marriage in sub-Saharan Africa

- Converging results by many (from demographers Westoff, 2003; Antoine, 2006; Shapiro and Gebressalasie, 2014; ... as well as anthropologists Hakansson, 1988; Pauli, 2016; ...)
- 'Marriage remains the rule' (Tabutin and Shoumaker, 2004, 2020): few people remain unmarried
- But marriage a 'developing process' (Radcliffe-Brown, 1950), a 'blurry concept' (Van de Walle 1993) difficult to measure (Antoine, 2002; Hertrich 2014; Golaz, 2014).

## Quantitative surveys / DHS surveys : what do we measure?

Marriage as a process, torn between

-Norms / values

Laws and public policies

Local moralities (bridewealth, introduction, church ceremonies...)

- -Difficulties at meeting the expectations
- => Practices : Negociation of a social status

Marriage/bridewealth as a sensitive issue

=> Self declaration of marital status and importance of union over marriage in demographic and reproductive health studies

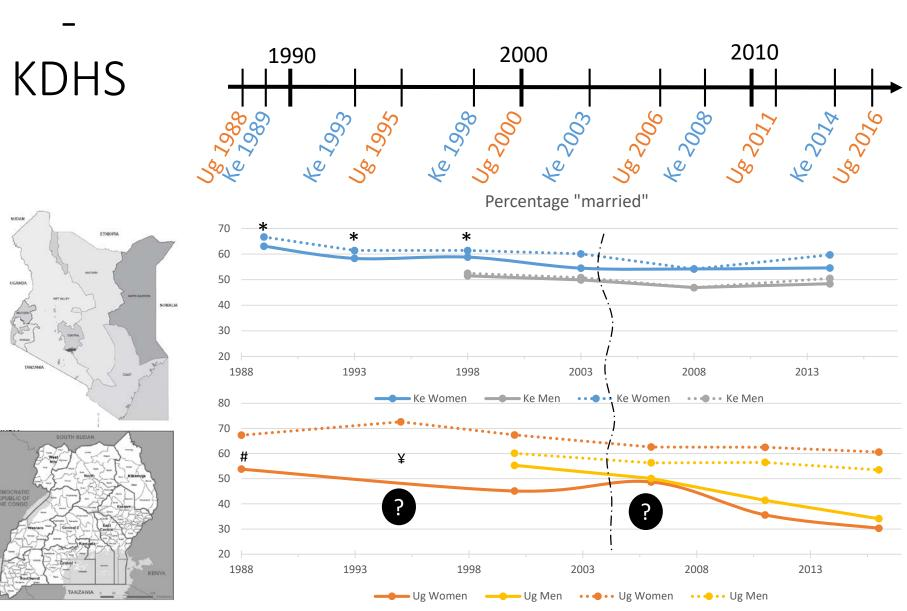
#### Outline

Published trends and data limitations

 Marital status by age groups emphasizing differences between Kenya and Uganda

Regional trends : an anomaly

#### **UDHS**



Note: when age is not stated, men 15-54; women 15-49

Source: Published survey reports

 Later marriages and changes in age structure blur the trends?

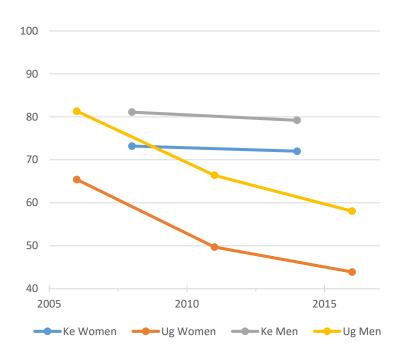
Partner age difference and polygamy

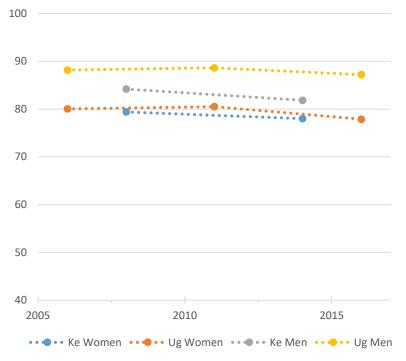
 Differences between Kenya and Uganda highlight local specificities?

# Married and/or 'as if married'... when 30 to 39 y old

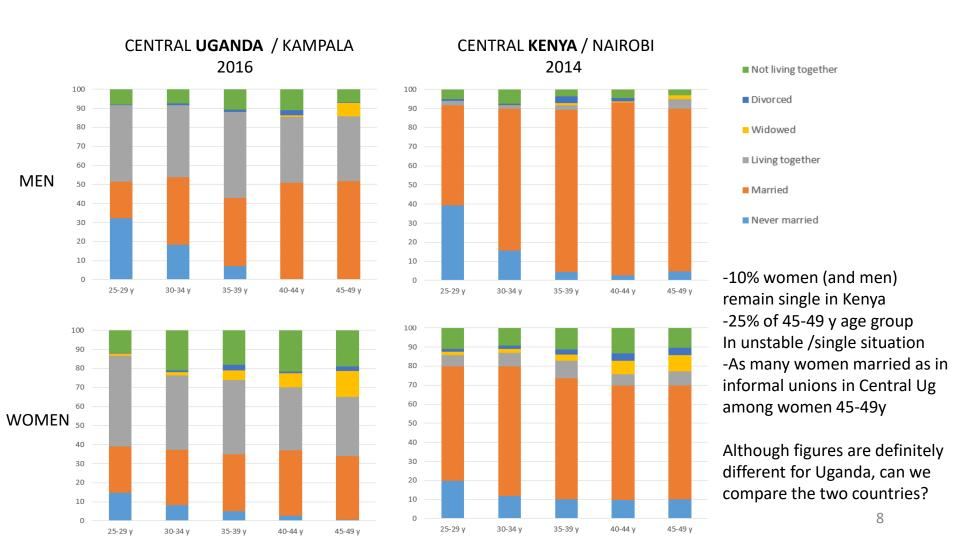
Percentage "married" among women and men 30-39 y

Percentage "married" or "living together" among women and men 30-39 y

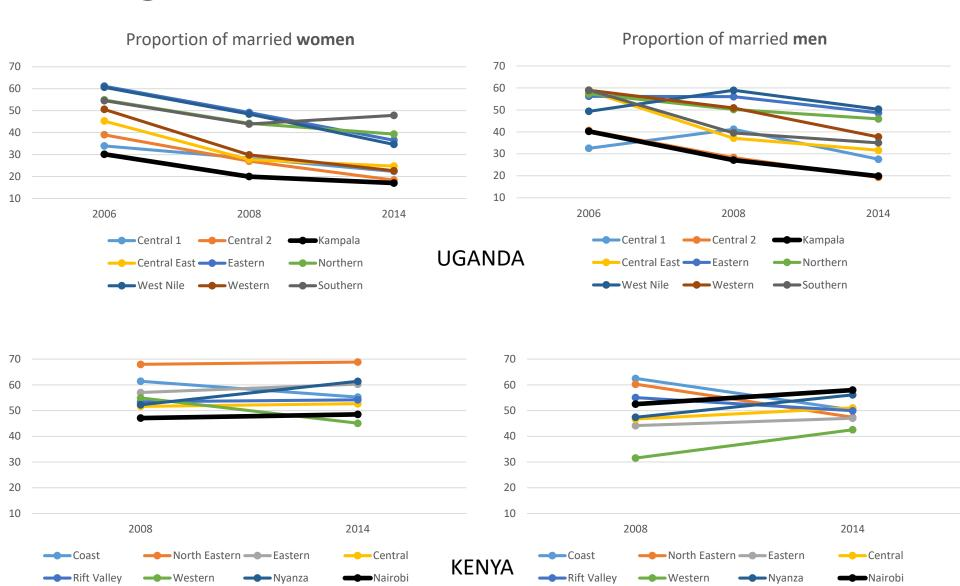




# Marital status by age group in the central region+capital city



#### Regional trends



# Regional trends of marriage and union rates among men and women 30-39 years old in Kenya

#### Married

Men	Men	Women	Women
2008	2014	2008	2014
52,53	58	47,12	48,54
46,69	51,06	51,64	52,68
62,52	50,2	61,41	55,26
44,16	47,06	57,04	60,26
47,41	56,14	52,29	61,39
55,07	49,94	53,46	54,21
31,54	42,56	54,93	45,1
60,27	47,4	67,98	68,89
	2008 52,53 46,69 62,52 44,16 47,41 55,07 31,54	2008 2014   52,53 58   46,69 51,06   62,52 50,2   44,16 47,06   47,41 56,14   55,07 49,94   31,54 42,56	2008 2014 2008   52,53 58 47,12   46,69 51,06 51,64   62,52 50,2 61,41   44,16 47,06 57,04   47,41 56,14 52,29   55,07 49,94 53,46   31,54 42,56 54,93

In union (not married)

	Men	Men	Women	Women
	2008	2014	2008	2014
Nairobi	1,19	1,69	2,81	7,62
Central	0,15	1,47	7,44	5,49
Coast	0,42	0,68	1,97	3,94
Eastern	0,64	0,73	4,3	0,69
Nyanza	2,88	0,96	7,65	1,14
Rift Valley	0,99	2,15	3,09	4,84
Western	12,22	8,61	0,98	15,35
North Eastern	0,88	0,18	2,46	0,62

#### Conclusions

- -A marked decline in Uganda, where marriage is less of a norm
- -An apparent stability in Kenya where it remains a major step in life
- +Uncertainties...

Local norms driving survey respondents? and Field Surveyors/Field Supervisors?



## Thank you!