

Mobile Telepresence Robot as a New Service to Remotely Supervise Older Adults' Physical Activity: Effectiveness, Acceptance, and Perception

Nicolas Mascret, Olivier Vors, Jean-Jacques Temprado

▶ To cite this version:

Nicolas Mascret, Olivier Vors, Jean-Jacques Temprado. Mobile Telepresence Robot as a New Service to Remotely Supervise Older Adults' Physical Activity: Effectiveness, Acceptance, and Perception. International Journal of Social Robotics, In press, 10.1007/s12369-023-01025-w. hal-04158161

HAL Id: hal-04158161 https://hal.science/hal-04158161

Submitted on 10 Jul 2023

HAL is a multi-disciplinary open access archive for the deposit and dissemination of scientific research documents, whether they are published or not. The documents may come from teaching and research institutions in France or abroad, or from public or private research centers. L'archive ouverte pluridisciplinaire **HAL**, est destinée au dépôt et à la diffusion de documents scientifiques de niveau recherche, publiés ou non, émanant des établissements d'enseignement et de recherche français ou étrangers, des laboratoires publics ou privés.

1	Mobile Telepresence Robot as a New Service to Remotely Supervise Older Adults'
2	Physical Activity: Effectiveness, Acceptance, and Perception
3	
4	Nicolas Mascret* ^a , Olivier Vors ^a , Jean-Jacques Temprado ^a
5	
6	^a Aix Marseille Univ, CNRS, ISM, Marseille, France
7	
8	International Journal of Social Robotics
9	
10	*Corresponding author
11	Nicolas Mascret
12	Institute of Movement Science, 163 avenue de Luminy, Case 910, 13288 Marseille cedex 9,
13	France
14	Email: <u>nicolas.mascret@univ-amu.fr</u>
15	ORCID 0000-0002-1616-8567
16	
17	
18	Funding
19	This study was part of the experimental program developed by the Chair Active Aging at the
20	University of Aix-Marseille, with the help of funding from AG2R-La Mondiale.
21	
22	Conflicts of Interest
23	The authors declare that they have no conflict of interest.
24	
25	Acknowledgments
26	The authors would like to warmly thank Amelie Voron and Elodie Navarro for their excellent

27 help in collecting the data.

Abstract

29	While the benefits of physical activity are well known, many older adults do not have
30	any physical activity because they do not have access to adapted physical activity (APA)
31	structures and teachers. The use of a telepresence to remotely supervise older adults' physical
32	activity may be a suitable solution to break with lack of physical inactivity of older adults.
33	The aim of the present study was to investigate effectiveness, acceptance, and perception of a
34	mobile telepresence robot (MTR) that is remotely controlled by an APA teacher.
35	Forty older adults (70.7 ± 4.3 years, 21 women, 19 men) were randomly divided in two
36	groups of 20 participants who took part in a single individual learning session of a cognitive-
37	motor task either conducted face-to-face with an APA teacher or with the same APA teacher
38	using the MTR. Task performance, acceptance of the MTR, and perception of the APA
39	teacher were assessed with quantitative and qualitative measures. The results showed that
40	using MTR was as effective as a face-to-face intervention to help older adults learning a
41	cognitive-motor task during a single session. The MTR was well-accepted by older adults and
42	the APA teacher using the MTR was perceived warm, competent, adaptive, and sociable. The
43	participants forgot that they were talking to a robot and they clearly put forward the added
44	values of the MTR, especially its specific functionalities that does not exist in other types of
45	devices such as static videoconference. APA sessions supervised by qualified teachers using
46	the MTR may be implemented for isolated older adults who do not benefit from the services
47	dedicated to supervised physical activity.

Keywords: Elderly; physical activity; technology acceptance model; health.

52	•	Despite all its health benefits, physical activity is not feasible for many older adults
53		because of their isolation.
54	•	Mobile telepresence robot (MTR) piloted by a teacher may be relevant to remotely
55		supervise older adults' physical activity.
56	•	Using MTR was as effective as a face-to-face intervention to learn a cognitive-motor
57		task specifically adapted to elderly.
58	•	The MTR was well-accepted by older adults for supervising a remote physical activity
59		session.
60	•	The teacher using the MTR was perceived warm, competent, adaptive, and sociable
61		and older adults gradually forgot the MTR.
62		

Mobile Telepresence Robot as a New Service to Remotely Supervise Older Adults' Physical Activity: Effectiveness, Acceptance, and Perception

65

66 **1. Introduction**

67 With the increase in life expectancy, the number of older adults aged over 65 years is 68 continually increasing worldwide [1]. In France, they represent 20% of the population and 69 could reach 30% in 2070 [2]. This longevity revolution has significant individual and socio-70 economic consequences. Indeed, the decline in functional capacities and the occurrence of 71 age-related chronic diseases are aggravated by sedentary lifestyle, which affects most elderly 72 people. Thus, an important challenge for Science and Society is to promote Healthy Active 73 Aging that is, to delay or to attenuate age-related alterations of physical and cognitive 74 capacities, to preserve individual's psychological well-being, quality of life, and autonomy as 75 long as possible [3].

76

1.1. Physical activity, autonomous robots, and videoconference in older adults

77 To achieve this objective, new services must be provided to encourage older adults to 78 remain physically active and to break with social isolation. Indeed, regular physical activity is 79 one of the most effective and inexpensive solutions for maintaining health and independence 80 in older adults. For instance, it has been reported that even a low dose of moderate to vigorous 81 intensity physical activity allows reducing mortality by 22% in this population [4]. Regular 82 physical activity can also prevent the onset of cognitive disorders associated with normal 83 aging, or delay the development of neurodegenerative pathologies such as Alzheimer's 84 disease, and reduce the risk of cancer, cardiovascular disease, and depression [5]). However, although the beneficial effects of physical activity are now well demonstrated, the prevalence 85 86 of physical inactivity increases considerably with age -- 67% of older people are physically 87 inactive [6] -- which generates considerable expenses (17 billion euros annually in France).

88 Social and physical isolation of many older adults is one of the potential explanations 89 of this situation [7]. Indeed, a large number of older adults remain out of the scope of 90 associative or institutional structures [8] or, since they live in isolated territories, they remain 91 distant from daily living facilities and structures [9], while these structures may propose, 92 among other services for older adults, programs of Adapted Physical Activity (APA). Thus, 93 specific services are needed to overcome these obstacles that is, to facilitate access of older 94 adults to effective, adapted, and attractive physical training programs. Technologies offer new 95 opportunities in this respect [10], as attested by the use telepresence, which has dramatically 96 increased during the Covid period, demonstrating real effectiveness in preserving the link 97 between isolated seniors and their surroundings [11]. Remote physical activity can be 98 delivered through different media, such as autonomous robots and videoconference.

99

1.1.1. Autonomous robots for older adults' physical activity

100 The use of robots is a becoming growing trend to facilitate daily living of older adults, 101 as pointed out by a recent article published in *Nature* [12]. Promising results have been 102 reported in this respect by studies that used autonomous robots with artificial intelligence 103 (e.g., Nao, Vizzy) to supervise physical activity sessions in older adults, without the help of a 104 specialized APA teacher (e.g., [13-18]). It has been demonstrated that engaging in physical 105 activity with autonomous robots was more effective than exercising alone [17] or exercising 106 with another technology without human-robot contact [15]. Moreover, autonomous robots are 107 rather well accepted by seniors [13,14,18] and well perceived by seniors. For instance, Čaić et 108 al. [14] have compared a physical activity session that was supervised by a human coach with 109 a session supervised by an autonomous robot coach with artificial intelligence. They showed 110 that i) older adults' scores of perceived warmth and perceived competence of the coach were 111 significantly higher when the session was supervised face-to-face but, ii) perceived warmth

and perceived competence of the autonomous robot were high and, ultimately, slightly lowerthan those of the human coach.

However, in spite of their assets, they also have a number of limitations to supervise older adults' physical activity. Indeed, previous studies, some seniors reported being anxious and afraid of the robot, not knowing what to say and do, mishearing and misunderstanding the robot's words and intentions, and even not trusting it. Finally, what comes up most often is the lack of adaptability of the robot to the needs and specificities of the older adults during physical activity sessions, which reinforces the differences between the skills of a human coach and an autonomous robot.

121

1.1.2. Videoconference for older adults' physical activity

122 Since the Covid crisis, static videoconference is more and more often used to 123 encourage older adults to practice physical activity. In this context, the APA teacher and the 124 older adult use a computer, a digital tablet, or a cell phone and the video interactions are 125 mediated by a fixed webcam with a single vantage point, which must be positioned or moved 126 by the participant himself/herself [19]. Few studies have demonstrated that physical activity 127 sessions supervised through static videoconference were effective to improve balance control 128 [20-22], to reduce fall risk [22], as well as to enhance physical performance in the chair stand 129 test [20], or to increase muscle mass of lower limbs [23], independent of whether they were 130 mediated by a tablet, a computer, or a smartphone. However, to our best knowledge, only one 131 study [24] directly compared a physical training program carried at home by healthy older 132 adults and delivered via static videoconference and the same program administered face-to-133 face. The authors argued that the results supported the "non-inferiority" of the 134 videoconference training program for improving maximal aerobic power, maximal heart rate, 135 maximal oxygen consumption, knee extension strength, and lower limb power (but not for improving handgrip, trunk extension, and knee flexion isometric strength). Moreover, other 136

137 studies showed that videoconference was well-accepted by older adults to supervise physical

138 activity sessions, showing satisfactory levels of compliance, adherence rate, presence,

139 convenience, and satisfaction among older adults [e.g., 21,22,29].

140 However, the use of videoconference limits the nature of the physical exercises that 141 can be carried out. Indeed, physical activity involves movements, and often displacements, 142 which must be carefully observed by the APA teacher from the best angle of view to make 143 sure that they are correctly performed, and to correct them if necessary. In this respect, static 144 videoconference constrains the APA teacher to use physical exercises performed without 145 displacements, and does not allow him/her to change his/her point of view, as he/she would 146 do if he/she was physically present to provide individual feedback. In the same way, during 147 the realization of physical exercises, the participant may leave the field of the webcam, 148 thereby preventing the supervision of his/her activity by the APA teacher. Finally, collective 149 sessions of physical activity, involving several participants being present and active in the 150 same place, are difficult and even impossible to supervise with videoconference. Indeed, since 151 the available information is dependent on the placement of the computer, tablet, or 152 smartphone, controlled by the participant only, all participants could not be visible on the 153 screen by the teacher or they would appear too small to be able to give precise and adapted 154 feedbacks.

155 Thus, to overcome the limitations of autonomous robots and videoconference, another 156 promising solution that is, a mobile telepresence robot (MTR), which have shown many

157 benefits for older adults in other domains than physical activity [25] should be envisaged.

159

1.2.Supervision of older adults' physical activity through the use of a mobile telepresence robot

160 1.2.1. Definition and potential advantages of the mobile telepresence robot 161 Mobile telepresence robot is a technology that uses interactive two-way video and 162 audio on a mobile embodiment to feel or appear present in a remote location in a relatively 163 high-fidelity manner [26]. Indeed, MTRs "are typically characterized by their support of 164 videoconferencing and locomotion, which allows operators, the people who are controlling 165 the robots, to see, hear, and move throughout their environment" (p.1) [27]. Accordingly, the 166 MTR could be relevant to overcome some of the limitations of autonomous robots and 167 videoconference previously identified. First, the lack of adaptability of autonomous robots to 168 the specificities of older adults during physical activity, their difficulties to understand robots' 169 intention, and the fear of robots that they may experience are not suitable with a MTR 170 because the MTR is driven by a human APA teacher, who, thanks to his/her teaching skills, 171 can i) adapt to the particularities of the seniors throughout the physical activity session, ii) 172 answer their questions if they do not understand the instructions, and iii) reassure them if they 173 feel anxious or demotivated. Moreover, MTRs allows preserving human relationships during 174 APA sessions and, thus, breaking social isolation or detecting eventual domestic problems, 175 which cannot be done (or less easily) by autonomous robots. Secondly, MTRs are different 176 from static videoconference to the extent that, in the latter, video interactions are mediated by 177 a fixed webcam with a single vantage point, which must be positioned or moved by the 178 participant himself/herself [19]. Conversely, MTR allows the teacher to move around the 179 environment of older adults [28], which can be a strong advantage i) to observe the 180 participants from the most appropriate locations, ii) to give more appropriate instructions, 181 and/or iii) to easily adapt the feedbacks provided to participants. Indeed, if the participant 182 leaves the APA teacher's field of view, the latter can move the robot or the robot head to put

183 the participant back in the center of his or her field of view so that he or she can observe and 184 give the most appropriate feedback. Group physical activity sessions, difficult and even 185 impossible to supervise with videoconference, may be then feasible with the MTR, thanks to 186 its mobile functionality. Thus, relative to static videoconference, MTR offers new possibilities 187 that videoconference did not permit until now. In particular, it could allow APA sessions to be 188 more adapted to the needs of older adults since teacher interventions might be personalized 189 and closer to face-to-face situations. This aspect is essential because supervised physical 190 activity programs have been demonstrated to be more effective than unsupervised ones to 191 improve functional capacities in older adults [24,29].

According to the above considerations, we contend that MTR remotely controlled by an APA teacher might be a suitable way to provide APA programs to older adults who live in isolated territories and/or who are distant from daily living facilities and structures. However, as prerequisite, effectiveness, acceptance, and perception of MTR must be investigated to gather scientific evidence that could support its use as a new service for supervising older adults' physical activity.

198

1.2.2. Effectiveness of MTRs to supervise older adults' physical activity

Before comparing the effectiveness of MTR to autonomous robots or videoconference, a critical question is whether MTR is as effective as a usual face-to-face intervention for older participants to experience the benefits of physical activity. However, whether, why, and in which conditions MTR is as effective (or even superior) to similar sessions delivered in presence of the APA teacher is unknown to date. The present study aimed at addressing this issue.

205

1.2.3. Acceptance of MTRs to supervise older adults' physical activity

In addition to the potential effectiveness of MTR to improve functional capacities,
another important issue concerns its acceptance by older adults [7,30]. The notion of

208 "acceptance" of a technology captures the psychological determinants of the intention to use 209 this technology, either before or after its actual use. In this respect, though older people are 210 becoming more and more familiar with the use of technologies, they seem generally less 211 prone to use them than young people [31]. Thus, despite its potential effectiveness and 212 interest to promote healthy aging, a service using MTR to supervise physical activity could 213 come up against a lack of acceptance.

214 The Technology Acceptance Model (TAM) is the most used theoretical framework to 215 investigate the acceptance of technologies [32-34]. It has been used extensively to study 216 different types of technologies (e.g., smartphones, computers, virtual reality), with different 217 populations (e.g., students, consumers, older adults), and in different contexts (e.g., education, 218 sport, business). The two main variables considered by the TAM are perceived usefulness and 219 perceived ease of use, respectively. Both are positive predictors of intention to use the 220 technology, which in turn is a positive predictor of its actual use. In other words, the more a 221 person finds a technology useful and easy to use, the more he/she will intend to use it and the 222 more likely he/she will use it. Other variables have been subsequently introduced in the TAM, 223 such as perceived enjoyment, which also positively predicts intention of older adults to use a 224 technology (e.g., [35]). Since the TAM is the most widely used model in the literature on 225 technology acceptance in many settings such as education (for a review, see [36]) or sport (for 226 a review, see [37]), the present study is grounded on this model to investigate acceptance of 227 MTR as a media to deliver a physical activity session supervised by an APA teacher. Older 228 adults generally have also a good acceptance of MTR in many domains [7].

However, whether good acceptance might generalize to the use of MTR to supervise physical activity sessions remains uncertain since studies investigating this issue are scarce. Only two studies investigated this issue. Mitzner et al. [38] showed that community-dwelling older adults' perceived usefulness and perceived ease of use of telepresence was quite high,

lending credence to the fact that older adults suffering from mobility impairment were prone to accept the use of technology of telepresence for practicing physical activity. However, in this study, though median scores of perceived usefulness and perceived ease of use (i.e., the two main variables of the TAM) were higher than the mean of the self-reported scale, no statistical analyses have been conducted on the data to confirm this hypothesis.

238 Based on the TAM, the second study was carried out in our research group [39] and 239 investigated older adults' acceptance of the MTR for supervising physical activity, before a 240 first use. The results showed that perceived usefulness, perceived ease of use, perceived 241 enjoyment, and social norms (i.e., influence of the close environment, such as friends and 242 family) were positive predictors of older adults' intention to use the MTR in the future for 243 practicing physical activity. Specifically, as in Mitzner et al.'s [38] study, perceived 244 usefulness, perceived ease of use, and perceived enjoyment were significantly (but slightly) 245 higher than the mean of the scale. In contrast, intention to use the MTR was not different from 246 the mean of the scale, thereby suggesting that older adults had, before a first use, neither 247 intention to use the MTR in general nor intention not to use it in the context of physical 248 activity.

249 Although the results of the two previous studies allowed to a better understanding of 250 MTR acceptance before its use, it must be noted that, in the aforementioned studies, the 251 elderly have never used it. Indeed, MTR was only presented to the elderly either via a video 252 [38] or via pictures of the technology, in addition to a short explaining text [39]. However, it 253 is well known that acceptance may significantly evolve after effective use of a technology 254 [32-34]. Consequently, the reported results need to be completed by investigating older 255 adults' acceptance of MTR following the effective completion of a physical activity session 256 remains. This is the second objective of the present study.

1.2.4. Perception of MTRs to supervise older adults' physical activity

258 Technology acceptance may be influenced by users' emotional and cognitive reactions 259 [40]. In social interactions, Humans judge other Humans with whom they interact on warmth 260 (is the other a friend or a foe?) and competence (is the other skilled or ineffective?), which 261 influence their reactions at the emotional, cognitive, and behavioral levels [41]. The 262 emotional and cognitive reactions may be similar or different when older adults are 263 confronted with a robot or a Human. Indeed, social interactions are not for humans only and 264 they can even be considered between a Human and an autonomous robot with artificial 265 intelligence [42]. The study of Čaić et al. [14] conducted with autonomous robots to supervise 266 older adults' physical activity highlighted that i) older adults' scores of perceived warmth and 267 perceived competence of the coach were significantly higher when the session was supervised 268 face-to-face but, ii) perceived warmth and perceived competence of the autonomous robot 269 were high and, ultimately, slightly lower than those of the human coach. Whether similar 270 results could be observed when the physical activity session is mediated by a MTR, instead of 271 an autonomous robot, remains to be determined. This issue is of interest since interactions 272 between two or several Humans mediated by a MTR might be more warmth than those 273 enabled by an autonomous robot. This hypothesis was supported, in the educational domain, 274 by Schouten et al. [43] who showed that students in a telepresence robot condition 275 experienced more warmth than those in the videoconferencing condition. However, studies 276 conducted with MTRs are scarce and until now, no one has investigated this issue in the older 277 adults' physical activity domain.

Two other variables than perceived warmth and perceived competence may be of interest to investigate the perception of the APA teacher using MTR. Indeed, it has been shown that older adults' acceptance of robots was higher when robots' perceived adaptiveness (i.e., the perceived ability of the system to adapt to the needs of the user) and perceived

282 sociability (i.e., the perceived ability of the system to perform sociable behavior) were also 283 high [44]. In an educational setting, perceived adaptiveness of a telepresence robot positively 284 predicted its perceived usefulness and that perceived sociability positively predicted students' 285 perceived enjoyment [45]. Unfortunately, studies investigating perceived adaptiveness and 286 perceived sociability of MTR in the context of older adults' physical activity are lacking. 287 Consequently, the question arises of whether perceived warmth, perceived competence, 288 perceived adaptiveness, and perceived sociability of the APA teacher would be similar when 289 comparing a physical activity session supervised by a face-to face APA teacher and by an 290 APA teacher using MTR. The present study addressed this third issue.

291

1.2.5. Qualitative analyses on participant's experience and perception

292 A common thread ran through the three objectives of the present study. While most 293 studies conducted with MTRs use quantitative methods to measure their effectiveness (e.g., 294 performance on standardized tests such as the Timed Up and Go [46]) as well as their 295 acceptance and perception (e.g., self-reported questionnaires), a number of studies have also 296 used qualitative methods. The review of Isabet et al. [7] highlighted that several studies have 297 identified a decrease of older adults' loneliness and isolation with a qualitative assessment 298 when using a MTR. Interviews have specifically showed that MTRs increase communication, 299 interaction, and connectedness in different samples of older adults. In the domain of older 300 adults' physical activity using MTRs (presented through a video), the only study conducted 301 by Mitzner et al. [38] showed that older adults appreciated to see facial expressions and to 302 have the opportunity to imitate the teacher, which could have not been identified using self-303 reported questionnaires. In this respect, it is noticeable that in Mitzner's study, the seniors 304 have never used the robot, which was only presented through a video. Their actual experience 305 with the MTR could therefore not be examined.

In sum, following the recommendations of Pino et al. [47], investigating effectiveness, acceptance, and perception of a MTR by combining quantitative and qualitative methods might provide additional information and, accordingly, improve our understanding of the interest of MTR in the context of physical activity supervision. In the present study, qualitative measures arising from the analysis of self-confrontation interviews were additionally used to cross quantitative results and participants' experiences and lived perceptions [48].

313

1.3. Aims and hypotheses of the present study

314 The first aim of the present study was to investigate the effectiveness of the MTR 315 intervention, compared to the same face-to-face intervention, to supervise a single session of 316 physical activity, specifically adapted for older adults. We hypothesized that there would be 317 no significant difference in performance on a motor-cognitive task, after a single learning 318 session, between the two modes of interventions (Hypothesis 1). If this hypothesis was 319 verified, it would mean that teaching APA using the MTR would maintain the effectiveness 320 of the intervention and that isolated seniors, who do not benefit from physical activity 321 supervision, could in turn participate in APA sessions remotely supervised by a professional 322 using the MTR. The second aim of the study was to examine how acceptance of the MTR by 323 older adults evolved following the completion of the physical activity session, compared to a 324 control group, which was only confronted to a written description and pictures of the MTR. 325 According to the existing literature, we hypothesized that acceptance of the MTR by older 326 adults would be high (Hypothesis 2) and higher than acceptance of older adults who have 327 never used the MTR (Hypothesis 3). If these hypotheses were verified, it would mean that 328 older adults would find the supervision by an APA teacher using a MTR useful, including 329 specific MTR benefits related to its mobile functionalities. Finally, the third aim of the study 330 was to compare older adults' perception of the (same) APA teacher, either after the face-to-

face intervention or the MTR one. We hypothesized that perceived warmth, perceived competence, perceived adaptiveness, and perceived sociability after the face-to-face intervention should be higher than after the MTR condition (Hypothesis 4). We also hypothesized that the scores of those variables would be high after the MTR condition (Hypothesis 5). If these hypotheses were verified, it would mean that the human relationship with the APA teacher, which is particularly important for older adults, would be maintained even when the APA teacher uses the MTR.

338 2. Methods

339 **2.2.** Participants

340 The participants were recruited within the cohort of the Chair Active Aging, which 341 includes about a hundred of older, autonomous adults, living at home (> 65 years). They volunteered and gave an informed consent to attend. To be included in the study, potential 342 343 participants should meet the following self-reported eligibility criteria: i) to be aged 65 years 344 or older; i) living independently at home; iii) to be able to walk without a walking aid; iv) to 345 be free of any medical treatment interfering with vigilance; v) not to suffer from any 346 vestibular, neurological, psychiatric, endocrine, or cardiovascular pathology; vi) not to suffer 347 from any uncorrected oculomotor, auditory, and/or visual disorders. Then, potential participants performed a cognitive test (Mini-Mental State Examination, MMSE, [49]) to 348 349 assess global cognition and potential cognitive impairment, which also allowed to ensure that 350 they were able to understand oral instructions and to fill out questionnaires. Only the 351 participants having a MMSE score higher than 26 were included. A total of 40 older adults 352 $(70.7 \pm 4.3 \text{ years}, 21 \text{ women}, 19 \text{ men})$ met these criteria and took part in the experiment. 353 Participants gave an informed consent to be filmed during the learning session. Specific 354 provisions (see below, Ethics section) were made to protect personal data.

2.3. Procedure

356

2.3.3. Randomization

Two groups were constituted that is, a face-to-face and a MTR groups, respectively. Participants were randomly allocated to one of the two groups according to the following procedure: a number was assigned to each participant and a computer made a random draw to distribute them in each group. This was done independently for men and women. Finally, 13 women and 7 men (70.5 ± 3.8 years) were included in the face-to-face group, and 8 women and 12 men (70.9 ± 4.9 years) were included in the MTR group.

363

2.3.4. Pre-tests

364 Before attending to the learning session, the participants performed motor fitness tests 365 to assess eventual differences between the two groups. Three motor fitness tests were used: 366 Timed Up and Go [46], grip strength [50], and unipedal balance [51]. The Timed Up and Go 367 allowed to assess functional mobility: the participant sits on a chair and after a "go" signal, 368 must stand up, walk 3m, go around a cone placed on the ground, walk back, and sit on the 369 chair. The time to complete the task is measured. The maximal handgrip strength was 370 assessed using a hand dynamometer (JAMAR hand dynamometer, Chicago, IL, USA). 371 Maximal handgrip strength is currently considered a proxy of general strength, indicative of 372 sarcopenia and of global physical performance in older adults [52]. The unipedal balance test 373 required participants to keep a stable equilibrium on their preferred leg for as long as possible 374 (maximum 1 min), with the foot of the free leg placed on the knee of the supporting leg. Rest 375 periods (2 minutes) were provided to participants between the tests and after the full 376 completion of the three tests.

377

2.3.5. Learning session

All the participants were instructed by the teacher to learn a complex cognitive-motor
task that is, the Square Stepping Exercise (SSE), which was specifically designed for

380 improving lower-extremity functional coordination and consequently, might help preventing 381 fall occurrence among older adults [53,54]. The SSE consisted of walking lengthwise by 382 reproducing a sequence of steps, carried out on a mat (2.50m long x 1m large) squared into 40 383 squares of 25cm side (Figure 1) thereby requiring cognitive control of speed-accuracy 384 tradeoff. Specifically, the participants started the movement sequence by placing their right 385 foot on the home location number 1, then had to move their left foot on the number 2, the 386 right foot on the number 3, and so on until they reached 6, and finally moved outside the mat. 387 Participants were instructed to perform the task as fast as possible, while making as few errors 388 as possible. An error was defined as a wrong sequence of numbers on the mat or putting the 389 foot on the front and side of a square. Four different SSE tasks were practiced in the following 390 order: i) a familiarization task whose objective was to discover and understand the task and 391 the instructions (4 trials), ii) a task of low level of difficulty ("Junior level", [54]), with 392 forward steps only (8 trials), iii) a task of medium level of difficulty ("Semi-regular level"), 393 with forward, lateral, and oblique steps (8 trials), and iv) a task of a higher level of difficulty ("Regular level") with forward, backward, lateral, and oblique steps (8 trials). A rest period 394 395 was provided between each task to ensure that fatigue did not influence participants' 396 performance.

Please insert Figure 1

397

398

2.3.6. Experimental conditions

The two groups of 20 participants took part in a single individual learning session either conducted face-to-face with an APA teacher (Face-to-face condition) or with the same APA teacher viewed in telepresence, using the MTR (MTR condition). The APA teacher received prior familiarization to effectively pilot the MTR. The instructions given by the APA teacher to the participants and the movements of the teacher/the robot around the mat were standardized and similar in the two groups. Each APA session was filmed and recorded via a
wide-angle camera that allowed viewing the participant, the mat, and the APA teacher
throughout the session.

407

2.3.7. Description of the MTR

408 We used the MTR "Ubbo" (Figure 2) developed by the company Axyn, which 409 measures 1.60m and may move multi-directionally in space according to the actions of the 410 distant operator. Specifically, the MTR can move forward, backward, or even turn, in 411 complete safety thanks to its collision avoidance sensors. Interactions between the participants 412 and the operator (i.e., the teacher) are ensured thanks to a microphone and to cameras. The 413 pilot's face is broadcasted in real time on the MTR's "head", composed of a screen and a 414 camera, which can rotate up and down and from right to left, to adjust the point of view. 415 Consequently, participants could see and hear the APA teacher who is physically present in a 416 distant place. This device can be controlled remotely (even from several thousand kilometers 417 away) through a Wi-Fi or 4G network, from an interface on a computer, tablet, or 418 smartphone.

Please insert Figure 2

419

420

2.3.8. Experimental procedure

An assistant, member of the research staff, greeted the participant and administered the pre-tests in the experimental room. The experimenter then informed the participant that the session would be supervised by an APA teacher. Depending on the condition (face-to-face condition or MTR condition), the teacher was introduced to the participants either by physically entering the room or by having the robot enter it. The whole APA session was then supervised either directly by the teacher or via the MTR. Although the conditions for carrying out the different tasks and supervising the session were standardized (e.g., moving around the

428 mat quite similarly in the two conditions), the teacher was free to place herself in the most 429 appropriate place to watch the participant performing the task with the swivel head of the 430 MTR. Also, the teacher was able to move around the environment of older adults and was free 431 to give personalized instructions to each participant in order to facilitate learning. In 432 particular, she made sure to give positive feedback, encouragements, and instructions aimed 433 at accelerating learning (e.g., instructions on how to perform the movement to reduce errors). 434 The assistant was present during the session but had no direct interactions with the 435 participants; she only recorded performance in the tasks and administered the questionnaires 436 during rest periods. After the learning session, 10 participants in the Face-to-face condition 437 and 10 participants in the MTR condition were randomly invited to a reflexive self-438 confrontation interview with another investigator, carried out in a different room. This 439 interview was based on commenting their own behavior viewed on a film recorded during the 440 learning session.

441

2.3.9. Ethics

The present study was carried out in accordance with the Declaration of Helsinki and has been approved by the National Ethics Committee (N°IRB00012476-2021-10-03-93). Data were processed anonymously and stored in a secure server. Only the authors had access to the complete data set.

446

2.4. Measurements

447

2.4.3. Motor fitness

Two trials of the Timed Up and Go task were performed and averaged. For the maximal handgrip strength, the performance of the six trials (three per hand, alternating right and left hand) were averaged. Two trials were performed in the unipedal balance test. Their durations were recorded and averaged.

2.4.4. Task performance

The time taken to complete each trial and the number of errors were recorded. The trial started when the participant put his/her right foot on the first square of the mat and stopped when he/she put a foot outside the mat after crossing the whole mat. The participants were asked to respect the order of the squares (from 1 to 6) in the placement of their feet during their locomotion on the mat and not to cross the front line of each square, which was counted as errors. The mean time to complete the first four trials and the last four trials of each task was calculated, as well as the mean number of errors.

460

2.4.5. Acceptance of the MTR

461 Acceptance was measured using a self-reported questionnaire adapted from other 462 studies [32, 33]. Participants were asked to answer the three items assessing perceived 463 usefulness (e.g., "I think this MTR could be useful for physical activity"), the three items 464 assessing perceived ease of use (e.g., "I think I would find this MTR easy to use"), the three items assessing perceived enjoyment (e.g., "I think using this MTR would be fun"), and the 465 466 three items assessing intention to use (e.g., "If I had the possibility to have easy access to this 467 MTR, I would like to use it") on a 1 (strongly disagree) to 5 (strongly agree) Likert scale. 468 Firstly, participants of both groups filled out the acceptance questionnaire at the beginning of 469 the experiment. Following the usual procedure [e.g., 55], participants read a short text with 470 photos presenting the MTR used for APA with older adults. Then, they scored their 471 acceptance of the MTR before a first use. Participants in each group were blinded to the study 472 objectives and therefore did not know which group they would be in when they first 473 completed the acceptance questionnaire. At the end of the experiment, participants filled out 474 the same questionnaire. In the Face-to-face condition, participants read again the same text 475 with photos (control group). In the MTR condition, participants rated their acceptance of the 476 MTR after their effective use during the APA session (experimental group). Using

McDonald's omegas [56], internal consistency was high for perceived usefulness (Ω_{pre} = 477

.882, $\Omega_{post} = .878$), perceived ease of use ($\Omega_{pre} = .908$, $\Omega_{post} = .935$), perceived enjoyment 478

479 ($\Omega_{pre} = .955$, $\Omega_{post} = .980$), and intention to use ($\Omega_{pre} = .978$, $\Omega_{post} = .989$).

480

2.4.6. Perception of the APA teacher

481 Questionnaires assessed perceived warmth, perceived competence [14], perceived 482 adaptiveness, and perceived sociability [44] of the APA teacher in the two conditions (Face-483 to-face, MTR). Questionnaires were filled out three times, just after the completion of each of 484 the three stepping tasks. Participants answered the three items assessing perceived warmth 485 (e.g., "I think the APA teacher is friendly"), the three items assessing perceived competence 486 (e.g., "I think the APA teacher is competent"), the three items assessing perceived 487 adaptiveness (e.g., "I think the APA teacher can be adaptive to what I need"), and the three 488 items assessing perceived sociability (e.g., "I find the APA teacher pleasant to interact with") 489 on a 1 (strongly disagree) to 5 (strongly agree) Likert scale. Internal consistency was 490 satisfactory for perceived warmth ($\Omega_{Task A} = .788$, $\Omega_{Task B} = .716$, $\Omega_{Task C} = .897$), for perceived 491 competence ($\Omega_{Task A} = .776$, $\Omega_{Task B} = .902$, $\Omega_{Task C} = .868$), for perceived adaptiveness ($\Omega_{Task A}$ 492 = .874, $\Omega_{Task B}$ = .891, $\Omega_{Task C}$ = .904), and for perceived sociability ($\Omega_{Task B}$ = .722, $\Omega_{Task C}$ = 493 .802), but somewhat weak for perceived sociability assessed after the Task A ($\Omega_{TaskA} = .661$). 494

2.4.7. Self-confrontation interviews

495 Comprehensive qualitative methodology embedded in the "enactive

496 phenomenological" research program [48, 57] was also conducted to identify the typical lived 497 experience of the participants during the two sessions, using videos and self-confrontation

- 498 interviews. The 20 self-confrontation interviews were performed just after the learning
- 499 session, 10 in the MTR condition and 10 in the Face-to-face condition (length 60min +/- 10).
- 500 During each interview, participant was confronted with his own audio-video recording to help
- 501 him/her to re-live an experience closer than previous experience and to access to his/her

experience [58]. Different components of the experience were investigated during those
directive interviews: perceptions, intentions, knowledge in action. Questions focused on the
video to allow participant to describe, comment on, and show his/her own lived experience
step by step. The initial question was: *"What are you doing here (pointing to the video
<i>image)?"*, then: *"What do you perceive at this moment?"*, *"What are your intentions?"*.
According to the participant's response, the questioning goes deeper, starting from the
participant's evocation, as suggested for phenomenological research [59].

509

2.5. Data analyses

Quantitative analyses were conducted using the JASP software (version 0.14.1). The 510 511 chosen level of significance was p < .05. Univariate normality was checked with skewness 512 and kurtosis. Variables non-normal in distribution had values $\geq |2|$ for skewness and $\geq |7|$ for 513 kurtosis [60]. Effect sizes were calculated using Cohen's d for t-tests, partial eta-squared (η_p^2) 514 for repeated-measures ANOVAs, and rank biserial correlation (r_B) for Mann-Whitney U-tests. 515 Independent samples *t*-tests were used to analyze the potential differences in physical 516 performance (unipedal balance, Timed Up and Go, grip strength) between participant in the 517 Face-to-Face and the MTR conditions. The MMSE score, initially used as an inclusion 518 criterion, was also used as a cognitive test to compare the two groups at baseline. 519 For each participant, the time taken to complete each trial in the different tasks was

recorded. Then, for each participant, time performance recorded in the first four and the last four trials were averaged and repeated-measures ANOVAs with two factors -- Trials (Trials 1-4, Trials 5-8) and Condition (Face-to-Face, MTR) -- were conducted on the mean performance of each participant. In case of interaction effects, differences were evaluated post-hoc with Holm tests. The number of errors was also analyzed in the same way. However, since the distribution of the data did not meet the assumptions of normality, two nonparametric tests were used. First of all, Friedman tests were conducted to examine a potential

527 effect of Condition (Face-to-face, MTR) on the evolution of the number of errors between the 528 first four trials and the last four trials of each task. Secondly, Mann-Whitney U-tests for 529 independent samples were conducted to compare the number of errors in Trials 1-4 and in Trials 5-8 in each task (Task A, Task B, Task C), as a function of Condition (Face-to-face, 530 531 MTR). For the Mann-Whitney tests, the alternative hypotheses specified that number of errors 532 of participants in the Face-to-face condition would be lower than those of the MTR condition. 533 Several one-sample *t*-tests were used to investigate potential differences between the 534 theoretical mean of the scale (i.e., 3 for a 5-point Likert scale) and the scores of perceived usefulness, perceived ease of use, perceived enjoyment, and intention to use the MTR. These 535 536 analyses were conducted only for the participants in the MTR condition after the effective use 537 of the MTR. The alternative hypothesis specifies that the mean would be different from 3. 538 Repeated-measures ANOVAs with the factors Time (Before, After) and Condition (Face-to-539 face, MTR) were also conducted on the scores of MTR acceptance (perceived usefulness, 540 perceived ease of use, perceived enjoyment, and intention to use the MTR) to determine 541 whether significant differences occurred between the experimental group and the control 542 group. 543 Since the distribution of the data did not meet the assumptions of normality, Mann-544 Whitney U-tests for independent samples were conducted on each variable assessing the 545 perception of the APA teacher (perceived warmth, perceived competence, perceived 546 adaptiveness, perceived sociability) according to Condition (Face-to-face, MTR) and Task 547 (Task A, Task B, Task C). For all tests, the alternative hypotheses specified that scores of 548 participants in the Face-to-face condition were greater than those of the MTR condition. Similar data analyses than for acceptance scores were also carried out to examine potential 549 550 differences between the theoretical mean of the scale and perception of the APA teacher along

the APA session (perceived warmth, perceived competence, perceived adaptiveness,perceived sociability).

553 Finally, analyses were conducted on the qualitative data according to a five steps procedure. First, the enactive interviews were transcribed. Secondly, the elements of the 554 555 participants' experience during the task performance were identified: perception, intention, 556 knowledge in action. Thirdly, the typical experiences of each participant were analyzed in 557 correspondence with their frequency and the importance in the experience of the actor [61]. 558 Fourthly, the identification of typical experiences of all the participants in each condition was 559 performed by comparing all the individual typical experiences. Finally, a comparison of the 560 MTR condition and the Face-to-face condition was performed, identifying the common and 561 singular aspects of the typical experiences.

562 **3.** Results

563 3

3.2. Preliminary tests

Prior to the experiment, no significant differences appeared between participants' scores of the two groups for: i) the MMSE, $(p = .347, M_{Face-to-face} = 27.80 \pm 1.64, M_{MTR} =$ 28.25 ± 1.33), ii) the unipedal balance test $(p = .885, M_{Face-to-face} = 26.65 \pm 24.93, M_{MTR} =$ 25.62 ± 19.37), iii) the Timed Up and Go $(p = .750, M_{Face-to-face} = 7.86 \pm 2.67, M_{MTR} = 7.67 \pm$ 1.27), and iv) the maximal handgrip strength test $(p = .095, M_{Face-to-face} = 28.56 \pm 8.97, M_{MTR} =$ 33.47 ± 9.17). These results indicated that the two groups compared in the subsequent analyses were equivalent at baseline with respect to cognitive and physical performance.

571

3.3. Quantitative results

572

3.3.3. Task performance.

573 For trial duration, the results of the ANOVAs with repeated measures on the factors 574 Trials (Trials 1-4, Trials 5-8) and Condition (Face-to-face, MTR) showed a significant effect 575 of Trial for Task A ($F(1, 38) = 76.05, p = <.001, \eta_p^2 = .67$), Task B (F(1, 38) = 44.30, p = <

.001, $\eta_p^2 = .54$), and Task C (*F*(1, 38) = 79.26, *p* = < .001, $\eta_p^2 = .68$). Holm post-hoc tests 576 577 revealed that time to complete the task decreased in the last four trials, relative to the first four trials, regardless of the level of task difficulty and conditions (ps <.001 for the three tasks and 578 for each Condition). Whatever the level of task difficulty, the effect of Condition and the Trial 579 580 x Condition interaction effect were non-significant (ps > .862, and ps > .196, respectively). 581 No significant effect of Condition (Face-to-face, MTR) on the number of errors was 582 found (ps > .206 for the three tasks). Moreover, the number of errors did not significantly 583 decrease between the first four trials and the last four trials, regardless of task difficulty (ps >584 .715). Mann-Whitney tests also showed that number of errors of participants in the Face-to-585 face and of the MTR conditions did not differ (ps > .212) in the first and last trials, whatever 586 the level of task difficulty (Task A, Task B, Task C).

587 The decrease in time between the two sets of four trials during each task combined 588 with a maintenance of the number of errors highlighted the learning of the task by the elderly, 589 which validated Hypothesis 1. Descriptive statistics of time and number of errors are 590 presented in Table 2.

591

3.3.4. Acceptance of the MTR – Comparison with the mean of the scale

592 The results of the one-sample *t*-tests showed that perceived usefulness (t(19) = 3.96, p)593 < .001, d = 0.88.87, M = 3.98, SD = 1.11, perceived ease of use (t(19) = 6.42, p < .001, d = 0.001, d = 0.001)1.44, M = 4.43, SD = 1.00), perceived enjoyment (t(19) = 2.92, p = .009, d = 0.65, M = 3.93, 594 SD = 0.49), and intention to use (t(19) = 3.04, p = .007, d = 0.68, M = 3.78, SD = 1.15) were 595 596 significantly higher than the mean of the scale for the older adults in the experimental group 597 who have actually used the MTR (Figure 3), indicating that, after a first use, the MTR was 598 found to be useful, easy to use, and enjoyable and that older adults have intention to use it for 599 physical activity. Hypothesis 2 was supported.

Please insert Figure 3

3.3.5. Acceptance of the MTR – Evolution

601	The results of the repeated-measures ANOVAs with the factors Time (Pre-test, Post-
602	test) and Condition (Face-to-face, MTR) conducted on the four TAM variables revealed no
603	significant effects of Condition and no significant Time x Condition interaction effects for
604	perceived usefulness ($p = .323$ and $p = .534$, respectively), perceived enjoyment ($p = .635$ and
605	p = .367, respectively), and intention to use ($p = .189$ and $p = .743$, respectively). For
606	perceived ease of use, a significant effect of Time was found ($F(1, 38) = 12.79, p = <.001, \eta_p^2$
607	= .25), but no significant effect of Condition and of Time x Condition interaction ($p = .537$
608	and $p = .414$, respectively). Contrary to Hypothesis 3, all the results indicated that no
609	significant differences of acceptance of the MTR have been found between participants in the
610	MTR condition (experimental group) and participants in the Face-to-face Condition (control
611	group), especially after the actual use by the experimental group.
612	All the descriptive statistics of perceived usefulness, perceived ease of use,
613	perceived enjoyment, and intention to use the MTR are presented in Table 1.
	Please insert Table 1
614	
615	3.3.6. Perception of the APA teacher – Comparison between Face-to-Face
615 616	3.3.6. Perception of the APA teacher – Comparison between Face-to-Face and MTR conditions.
616	and MTR conditions.
616 617	and MTR conditions. The results of the Mann-Whitney U-tests firstly showed that perceived warmth of the
616 617 618	and MTR conditions. The results of the Mann-Whitney U-tests firstly showed that perceived warmth of the Face-to-face APA teacher was significantly higher than that of the MTR APA teacher in Task
616617618619	and MTR conditions. The results of the Mann-Whitney U-tests firstly showed that perceived warmth of the Face-to-face APA teacher was significantly higher than that of the MTR APA teacher in Task A ($U = 252.5$, $p = .027$, $r_B = .263$), but that there were no longer any significant differences in
616617618619620	and MTR conditions. The results of the Mann-Whitney U-tests firstly showed that perceived warmth of the Face-to-face APA teacher was significantly higher than that of the MTR APA teacher in Task A ($U = 252.5$, $p = .027$, $r_B = .263$), but that there were no longer any significant differences in Task B ($p = .192$) and in Task C ($p = .149$). No significant differences have been found

624	Task A ($U = 257.5$, $p = .032$, $r_B = .288$) and in Task B ($U = 248$, $p = .026$, $r_B = .240$), but not
625	in Task C ($p = .164$). Finally, perceived sociability of the Face-to-face APA teacher was
626	significantly higher than that of the MTR APA teacher in Task A ($U = 258.5$, $p = .023$, $r_B =$
627	.292), in Task B ($U = 252$, $p = .018$, $r_B = .260$, and in Task C ($U = 252.5$, $p = .017$, $r_B = .263$).
628	Results are presented in Figure 4. Hypothesis 4 was partially supported, except for perceived
629	sociability, because no significant differences have been found for perceived competence, no
630	significant differences have been found for perceived warmth in Tasks B and C, and for
631	perceived adaptiveness in Task C.
	Please insert Figure 4
632	
633	3.3.7. Perception of the MTR APA teacher – Comparison with the mean
634	of the scale
635	The results of the one-sample <i>t</i> -tests showed that perceived warmth of the MTR APA
636	teacher ($t(19) = 30.72$, $p < .001$, $d = 6.87$, $M = 4.83$, $SD = 0.27$), its perceived competence
637	(t(19) = 30.78, p < .001, d = 6.88, M = 4.87, SD = 0.27), its perceived adaptiveness $(t(19) = 0.27)$
638	15.10, $p < .001$, $d = 3.38$, $M = 4.66$, $SD = 0.49$), and its perceived sociability ($t(19) = 16.67$, p
639	< .001, d = 3.73, M = 4.68, SD = 0.45) were significantly higher than the mean of the scale
640	(Figure 5), indicating that the APA teacher who conducted the APA session using the MTR
641	was found to be highly warm, competent, adaptive, and sociable. Hypothesis 5 was supported.
	Please insert Figure 5
642	
643	All the descriptive statistics of perceived warmth, perceived competence,
644	perceived adaptiveness, and perceived sociability are presented in Table 2.
	Please insert Table 2

3.4. Qualitative analyses

646 Qualitative analyses showed that, in both conditions, the participants' typical experience 647 was similar regarding the task and the APA teacher's perception. On the other hand, the typical 648 experience was specific in the MTR condition, gradually leading to a form of disappearance of 649 the MTR in favor of the APA teacher.

650

3.4.3. Typical experience in the cognitive-motor task SSE

651 The 20 participants in the two conditions (Face-to-face and MTR) structured their 652 experiences in the same way. Five stages were identified for the cognitive-motor task SSE: (1) for each new task, their typical perceptions were shared between curiosity and fear of failure, 653 654 (2) as soon as they understood what they had to do, they entered a phase of memorization by 655 mentally repeating the movement, (3) during the first trial, they intention were "to do the 656 exercise well" and to explore the task, (4) during the other trials they were more and more 657 confident and they build different strategies to better perform the task, and (5) finally their 658 experience in the task was structured by an alternation between risk taking and safety.

659

3.4.4. Typical experience with the APA teacher

660 The results showed that four typical perceptions of the APA teacher are similar for all 661 participants in both conditions (Face-to-Face and MTR). First, the APA teacher's interventions 662 were experienced as reassuring, explanatory, comprehensive, allowing progress, and surpassing 663 oneself. Reassuring, because they allowed them to de-dramatize the error and put the 664 participants at ease in relation to their worry of failure. Positive feedback, while pointing out 665 errors, restored confidence in participants even when they failed. They felt valued and thought 666 that they were capable to succeed. Secondly, another typical perception common to different 667 participants in both groups was that the APA teacher explained patiently. This perception was 668 significant for the participants and allowed them to organize their action in the task. These 669 elderly people were embarrassed to be repeated or not to understand. They perceived that the

670 APA teacher spent time to explain in detail and listening to them. Thirdly, the fact that the APA 671 teacher was understanding was also typical in their experience. In their interactions, they 672 perceived that the APA teacher build knowledge on their way of functioning, on their health 673 problems, and their limitation to do certain exercises. These perceptions motivated participants 674 to engage in the task. Finally, the APA teacher was typically perceived as resource to progress 675 and surpass oneself. The APA teacher allowed them to self-regulate in the task due to various 676 personalized feedback, useful to perceive errors that they had not seen in action or to point out 677 effective strategies. These perceptions of progress and help in progress were experienced very 678 positively by the participants. Thus, they wanted to surpass themselves and did things that they 679 would never have done on their own.

680

3.4.5. Specific typical experience in the MTR condition

681 The results also highlighted the specific typical dynamics of the participants' experience 682 in the MTR condition, gradually making the MTR transparent to the benefit of the APA teacher 683 who piloted it. The relationship with the APA teacher in telepresence evolved rapidly as the experiment progresses to finally lead to the very positive perception of the APA teacher 684 685 previously described. Initially, the participants did not focus on the APA teacher who piloted 686 the MTR, they focused instead directly on the MTR. The first reaction when seeing the MTR 687 was surprise, they say "we're not used to it". This experience generated different perceptions 688 among the participants. Some lived it positively by telling themselves that they were "in the 689 future". Other participants perceived the atmosphere as cold, "it's freezing", the MTR scared 690 them by updating negative experiences they have already had with technologies. Then in use, 691 they focused on the APA teacher who piloted the MTR and they perceived the MTR as 692 ultimately friendly and useful. This excerpt is an example of the experience of the participants: 693 "I'm not a fan (of technology)... but... but there, in use... uh, it helps me a lot, it 's not complicated 694 robot, I found it very interactive and very... very interesting. And... and I think that... indeed,

695 *that... it's fine... it can help a lot the... people to work uh... physically.*"

696 Beyond the first apprehensions of the start, in use, the participants appreciated 697 interacting with the MTR which they found playful. In action, they were particularly sensitive 698 to certain characteristics such as its displacement in space or the rotation of the screen. They 699 lived these peculiarities of the MTR as very interesting because the MTR followed them and 700 can therefore better see what they were doing, with more precise feedback. A participant 701 specified for example "She... She puts herself in the right place to... to be able to see my 702 exercise clearly and to be able to correct me, to say the mistakes I have made. I found that 703 great... I really liked it."

704 In fine, as the interactions progressed, the MTR became more and more transparent in 705 the experience of the participants to make way for the APA teacher. This tendency has been 706 found in all the participants who, in the interview, no longer talked about the MTR that helped 707 them, but about the APA teacher. For example, this participant said: "Here (showing the video), 708 I come back to the coach (the robot's screen where we see the image of the women coach), I 709 discuss with her as if I had in front of me a face-to-face being", another clearly explained this 710 transparency of the MTR for the benefit of the APA teacher "At that moment, I completely 711 concealed that it was a robot, huh! (Laughter) I assure you. I saw, it's ... this pretty young girl 712 in front of me, and we were chatting both".

The bad quality of the sound on the MTR was the only negative experience mentioned by all the participants. They perceived the sound as sharp, choppy, unpleasant. These sound problems made them perceive the situation as uncomfortable, particularly in the familiarization task (at the start) and in task C (the most difficult) due to comprehension problems. Notably however, this negative perception of sound was not present during the easier tasks A and B. 718 **4. Discussion**

The present study aimed at investigating the potential of MTR as a new service toremotely supervise older adults' physical activity.

721 To fulfil this objective, we first investigated learning effectiveness of the MTR 722 intervention compared to the face-to-face intervention. Results showed that participant 723 succeeded in learning the tasks in both conditions. Indeed, the time to complete the different 724 tasks decreased from the first four trials to the last ones, while error rates were unchanged. 725 This result suggests that participants aimed at preserving accuracy, while focusing on 726 improving speed of motor execution. Thus, increase in performance reflected better 727 coordination of stepping and more efficient management of the cognitive-motor resources 728 required to perform the tasks. Importantly, no significant difference was found in older adults' 729 performance (time and errors) between the sessions supervised face-to-face and via the MTR. 730 Qualitative analyzes confirmed the similarity of the two intervention conditions, with respect 731 to the subjective experience of individuals. For instance, participants experienced the same 732 five steps, in the two conditions, when they performed the motor-cognitive task SSE, namely: 733 curiosity about the MTR, fear of making errors while performing the task, memorization of 734 the instructions, doing their best in the task, and managing the risk/security relationship.

In summary, in the present study, the face-to-face and the MTR interventions showed 735 comparable effects. However, it can be argued that, in real life, MTR may provide secondary 736 737 benefits for the participants. Indeed, it may help distant older adults to access to supervised 738 physical activity, while the structures allowing to accommodate this kind of service are not 739 accessible to older adults in isolated geographical areas. Of course, such an argument also 740 applies to static videoconference [24]. However, the qualitative analyses suggested that 741 participants identified added values of the MTR, that do not exist with videoconference. For 742 instance, participants mentioned that they were positively sensitive to the displacement of the

MTR and to the rotation of its screen, the rotation of the head, which gives it a "human" appearance, and which allows the APA teacher to observe the participants and give precise feedback. Thus, the mobile functionality of the MTR, recognized by all the interviewed participants, seemingly constituted a real superiority of mobile telepresence compared to fixed videoconference.

748 The second objective of the study was to investigate how the MTR was accepted by 749 older adults following the completion of a remote physical activity session. First, the study 750 investigated the magnitude of acceptance. The results showed that after a first use, the MTR 751 was found to be significantly useful, easy to use, and enjoyable, and that older adults had 752 intention to use it for physical activity. These results are in line with those of other studies 753 [38,39] that have highlighted that the MTR was found to be useful and easy to use, and that 754 perceived usefulness, perceived ease of use, and perceived enjoyment were significantly (but 755 slightly) higher than the mean of the scale. These results add to previous findings which 756 concerned the acceptance of the MTR before a first use, while in the present study acceptance 757 was measured for the first time after an effective use of the MTR during an APA training 758 session.

759 Overall, our results are consistent with those reported by Isabet et al. [7] in their 760 review. Indeed, these authors concluded that older adults generally have a good acceptance of 761 MTR in many domains (e.g., teleconsultation, breaking isolation and loneliness). This is also 762 the case in the APA domain, as confirmed by the analyses of the participants' discourses 763 during their self-confrontation interviews. Indeed, they experienced the MTR as friendly, 764 playful, and useful. If the term "useful" has already been identified in different studies on the 765 use of videoconference to remotely supervise older adults' physical activity [e.g., 21,22], the 766 terms "friendly" and "playful" have not been used in these studies, whereas they are used here 767 by seniors to characterize the reasons that lead them to accept the MTR. The study also

768 examined whether acceptance by older adults of the MTR after effective use was higher than 769 acceptance of older adults who have never used the MTR (control group). Contrary to our 770 prediction, no significant differences appeared. This was certainly due to the fact that the 771 scores for each variable of the TAM were high for all participants at the first measurement 772 time and remain so at the second measurement time. In any case, they were higher in the 773 present study than in the only study that investigated the MTR acceptance before first use for 774 older adults' physical activity [39]. These high initial scores probably prevented observing a 775 significant difference between the participants who have used the MTR and the participants 776 who did not in the control group.

777 The third aim of the study was to compare older adults' perception of the APA teacher 778 in the Face-to-face condition and in the MTR condition. Results showed that the scores 779 observed in the Face-to-face condition were higher than those observed in the MTR condition 780 for perceived sociability, for perceived warmth in Task A, and for perceived adaptiveness in 781 Tasks A and B. On the other hand, no significant differences were found for perceived 782 competence, for perceived warmth in Tasks B and C, and for perceived adaptiveness in Task 783 C. These differences can be explained thanks to qualitative analyses. Indeed, the results of the 784 self-confrontation interviews showed that the robot was very quickly forgotten by the 785 participants, leading them to interact more with the APA teacher than with the MTR. In other 786 words, the robot became "transparent" to the participants in the MTR condition, so that the 787 prominently mainly evaluated their perception of the APA teacher, instead of the MTR, 788 thereby explaining that it was the same as in the Face-to-face condition. Notably, these results 789 strongly suggest that the MTR is a device that allow interactions with the APA teacher, which 790 is an important finding. The differences highlighted for perceived sociability may be, at least 791 partially, explained by the bad quality of the sound provided by that MTR, which likely 792 limited the perception of a sociable relationship. Regardless, scores on all the four variables

793 were very high for the APA teacher in the MTR condition, indicating that the APA teacher 794 using the MTR was very well appreciated by the older adults to supervise remote physical 795 activity. Moreover, the displacement of the MTR, the possibility of calling the MTR to come 796 and meet the participant, the human size of the robot (1.60m) which facilitates 797 communication and discussion, the possibility that the MTR can follow the participant 798 throughout the motor task to give advice and encouragement were widely emphasized by the 799 interviewed participants, which certainly contributes to this very positive perception of the 800 APA teacher who piloted the robot. All these elements, identified as important in the 801 participants' experience with the MTR during the APA session, are added values of this type 802 of device that are not found in other types of devices such as videoconference.

803 5. Limitations of the present study

804 Some limitations of the present study can be identified, that could be addressed in 805 future studies. First, the MTR was used during a single physical activity session, which had 806 possibly led to a "novelty effect". Thus, using the MTR throughout a training program lasting 807 several weeks or months might add to the understanding of its effectiveness, acceptance, and 808 perception over a long-term intervention. This would also make possible to evaluate its 809 effectiveness thanks to the tests classically used in the literature to assess training effects in 810 older adults (e.g., Timed Up and Go, handgrip strength, 6-minute walking test). We 811 hypothesize that all the benefits of using the MTR that have been identified in the present 812 study (e.g., mobile functionality, rotation of the screen, rotation of the head, ability to provide 813 more accurate feedback by being closer to the participant) would result in significant positive 814 effects of a longer training program conducted with older adults. For the same reasons, the 815 positive effects of physical activity programs would be greater when delivered through the 816 MTR than when using static videoconference, because the added values of the MTR

817 identified above are not available when using videoconference. Of course, these hypotheses818 remain to be tested in future studies.

819 Secondly, each physical activity session was conducted individually, that is, with the 820 teacher dedicated to each older adult during all the session long. Future studies could be 821 conducted to test collective training sessions, to be closer to more traditional teaching 822 conditions. This type of study could also demonstrate the value of using MTR over 823 videoconference because group physical activity is difficult to supervise in a fixed 824 videoconference session since either not all participants will fit into the camera's view or they 825 will be too small on the APA teacher's screen to be able to give truly relevant and appropriate 826 advice and feedback.

827 Thirdly, in the present study, we used the motor-cognitive task SSE, which was well-828 adapted to the teaching remotely physical activity with the MTR and developing capacities 829 necessary to prevent risk of fall. This task would have been much more difficult to supervise 830 in a fixed videoconference session because if the computer screen had been placed at one end 831 of the mat the participant would have been more than four meters away from the camera 832 during the entire first part of the task. Of course, a number of physical activities, among those 833 highly appreciated by older adults cannot be performed with the use of the MTR (e.g., Nordic 834 walking) but some of them, such as Tai Chi, could be investigated with MTR since they are 835 well-suited to telepresence and particularly effective to improve cognitive and motor 836 capacities in older people (e.g., [62]).

837 6. Conclusion

The purpose of the present study was to examine effectiveness, acceptance, and perception of MTR as a new service to remotely supervise older adults' physical activity. Results showed that using MTR was as effective as a face-to-face intervention to help older adults learning a cognitive-motor task during a single session. They also showed, for the first

842 time to our knowledge, that the MTR was very well-accepted by older adults and the APA 843 teacher using the MTR was perceived warm, competent, adaptive, and sociable. Finally, the 844 results showed that the participants clearly identified the added values of the MTR, especially 845 its mobile functionalities, that does not exist in other types of devices used for supervising older 846 adults' physical activity, such as autonomous robots and videoconference. All these promising 847 results make it possible to envisage the implementation of APA sessions supervised by qualified 848 APA teachers for isolated older adults who do not benefit from this type of service, so that they 849 too can experience the health advantages of physical activity.

850

All the data are available on request to the corresponding author.

852

853 Compliance with Ethical Standards

854 The present study was carried out in accordance with the Declaration of Helsinki and has

- been approved by the National Ethics Committee (N°IRB00012476-2021-10-03-93).
- 856 Funding

This study was funded by AG2R-La Mondiale as part the experimental program developed by

858 the Chair Active Aging.

859 **Conflict of Interest**

- 860 The authors declare that they have no conflict of interest.
- 861

862 **References**

- 863 [1] Berchicci M, Lucci G, Di Russo F (2013) Benefits of physical exercise on the aging brain:
- the role of the prefrontal cortex. J Gerontol A Biol Sci Med Sci 68(11):1337-1341.
- 865 https://doi.org/10.1093/gerona/glt094

- [2] Insee (2019) 68,1 millions d'habitants en 2070 : une population un peu plus nombreuse
 qu'en 2021, mais plus âgée. Insee Première 1881.
- 868 [3] World Health Organization (2021) Guidelines on Physical Activity and Sedentary
 869 Behaviour, Geneva, Switzerland: World Health Organization.
- [4] Hupin D, Roche F, Gremeaux V, Chatard JC, Oriol M, Gaspoz JM, Barthélémy JC,
- 871 Edouard P (2015) Even a low-dose of moderate-to-vigorous physical activity reduces
- 872 mortality by 22% in adults aged ≥ 60 years: a systematic review and meta-analysis. Br
- 873 J Sports Med 49(19):1262-1267. <u>https://doi.org/10.1136/bjsports-2014-094306</u>
- 874 [5] Cunningham C, O'Sullivan R, Caserotti P, Tully MA (2020) Consequences of physical
- 875 inactivity in older adults: A systematic review of reviews and meta-analyses. Scand J
- 876 Med Sci Sports 30(5):816-827. <u>https://doi.org/10.1111/sms.13616</u>
- [6] Harvey JA, Chastin SF, Skelton DA (2013) Prevalence of sedentary behavior in older
 adults: a systematic review. Int J Environ Res Public Health 10(12):6645-6661.
- 879 <u>https://doi.org/10.3390/ijerph10126645</u>
- [7] Isabet B, Pino M, Lewis M, Benveniste S, Rigaud AS (2021) Social telepresence robots: a
- 881 narrative review of experiments involving older adults before and during the COVID-
- 882 19 pandemic. Int J Environ Res Public Health 18(7):3597.
- 883 <u>https://doi.org/10.3390/ijerph18073597</u>
- [8] World Health Organization (2018) Continuity and coordination of care: a practice brief to
- support implementation of the WHO Framework on integrated people-centred health
- 886 services. Geneva, Switzerland: World Health Organization.
- [9] Trost SG, Owen N, Bauman AE, Sallis JF, Brown W (2002) Correlates of adults'
- 888 participation in physical activity: review and update. Med Sci Sports Exerc
- 889 34(12):1996-2001. <u>https://doi.org/10.1186/s12889-017-4255-2</u>

- [10] Schulz R, Wahl HW, Matthews JT, De Vito Dabbs A, Beach SR, Czaja SJ (2015)
- Advancing the aging and technology agenda in gerontology. Gerontologist 55(5):724734. https://doi.org/10.1093/geront/gnu071
- 893 [11] Henkel AP, Čaić M, Blaurock M, Okan M (2020) Robotic transformative service
- research: deploying social robots for consumer well-being during COVID-19 and
- 895 beyond. J Serv Manag 31(6):131-1148. <u>https://doi.org/10.1108/josm-05-2020-0145</u>
- [12] Savage N (2022) Robots rise to meet the challenge of caring for old people. Nature
 601(7893):S8-S10. https://doi.org/10.1038/d41586-022-00072-z
- 898 [13] Avelino J, Simão H, Ribeiro R, Moreno P, Figueiredo R, Duarte N, Nunes R, Bernardino
- 899 A, Čaić M, Mahr D, Odekerken-Schröder G (2018) Experiments with Vizzy as a
- 900 Coach for Elderly Exercise. Procedia Comput Sci 88:505-511.
- 901 https://doi.org/10.5898/jhri.2.2.fasola
- 902 [14] Čaić M, Avelino J, Mahr D, Odekerken-Schröder G, Bernardino A (2020) MTR versus
- 903 Face-to-face coaches for active aging: An automated social presence perspective. Int J
- 904 Soc Robot 12(4):867-882. <u>https://doi.org/10.1007/s12369-018-0507-2</u>
- 905 [15] Fitter NT, Mohan M, Kuchenbecker KJ, Johnson, MJ (2020) Exercising with Baxter:
- 906 preliminary support for assistive social-physical human-robot interaction. J Neuroeng
- 907 Rehabilitation 17(1):1-22. <u>https://doi.org/10.1186/s12984-020-0642-5</u>
- 908 [16] Görer B, Salah AA, Akın HL (2017) An autonomous robotic exercise tutor for elderly
- 909 people. Auton Robots 41(3):657-678. <u>https://doi.org/10.1007/s10514-016-9598-5</u>
- 910 [17] Schneider S, Kümmert F (2016) Exercising with a humanoid companion is more
- 911 effective than exercising alone. IEEE-RAS 16th International Conference on
- 912 Humanoid Robots (pp.495-501). Cancun: Mexico.
- 913 https://doi.org/10.1109/humanoids.2016.7803321

914 [18] Werner F, Krainer D, Oberzaucher J, Werner K (2013) Evaluation of the acceptance of a
 915 social assistive robot for physical training support together with older users and

916 domain experts. Assist Technology 33:137. <u>https://doi.org/10.1109/cisis.2012.36</u>

- 917 [19] Tsui KM, Desai M, Yanco HA (2012) Towards measuring the quality of interaction:
- 918 communication through telepresence robots. Proceedings of the workshop on
- 919 performance metrics for intelligent systems (pp 101-108).
- 920 https://doi.org/10.1145/2393091.2393112
- 921 [20] Hong J, Kong HJ, Yoon HJ (2018) Web-based telepresence exercise program for
- 922 community-dwelling elderly women with a high risk of falling: randomized controlled
- 923 trial. JMIR mHealth uHealth 6(5):9563. <u>https://doi.org/10.2196/mhealth.9563</u>
- 924 [21] Wu GE, Keyes LM (2006) Group tele-exercise for improving balance in elders. Telemed

925 E-Health 12(5):561-570. <u>https://doi.org/10.1089/tmj.2006.12.561</u>

- 926 [22] Wu G, Keyes L, Callas P, Ren X, Bookchin B (2010) Comparison of telecommunication,
- 927 community, and home-based Tai Chi exercise programs on compliance and
- 928 effectiveness in elders at risk for falls. Arch Phys Med Rehabilitation 91(6):849-856.
- 929 <u>https://doi.org/10.1016/j.apmr.2010.01.024</u>
- 930 [23] Hong J, Kim J, Kim SW, Kong HJ (2017) Effects of home-based tele-exercise on
- 931 sarcopenia among community-dwelling elderly adults: Body composition and
- 932 functional fitness. Exp Gerontol 87:33-39. <u>https://doi.org/10.1016/j.exger.2016.11.002</u>
- 933 [24] Langeard A, Bigot L, Maffiuletti NA, Moussay S, Sesboüé B, Quarck G, Gauthier A
- 934 (2022) Non-inferiority of a home-based videoconference physical training program in
- 935 comparison with the same program administered face-to-face in healthy older adults:
- 936 the MOTION randomised controlled trial. Age Ageing 51(3):afac059.
- 937 <u>https://doi.org/10.1093/ageing/afac059</u>

- 938 [25] Niemelä M, Van Aerschot L, Tammela A, Aaltonen I, Lammi H (2021) Towards ethical
 939 guidelines of using telepresence robots in residential care. Int J Soc Robot 13(3):431-
- 940 439. <u>https://doi.org/10.1007/s12369-019-00529-8</u>
- 941 [26] Wu X, Nix LC, Brummett AM, Aguillon C, Oltman DJ, Beer JM (2021) The design,
- 942 development, and evaluation of telepresence interfaces for aging adults: Investigating
- 943 user perceptions of privacy and usability. Int J Hum Comput Stud 156:102695.
- 944 <u>https://doi.org/10.1016/j.ijhcs.2021.102695</u>
- 945 [27] Lei M, Clemente IM, Liu H, Bell J (2022) The Acceptance of Telepresence Robots in
- 946 Higher Education. Int J Soc Robot 1-18. <u>https://doi.org/10.1007/s12369-021-00837-y</u>
- 947 [28] Hung L, Wong J, Smith C, Berndt A, Gregorio M, Horne N, et al. (2022) Facilitators and
- 948 barriers to using telepresence robots in aged care settings: A scoping review. J
- 949 Rehabilitation Assist Technol Eng 9:20556683211072385.
- 950 https://doi.org/10.1177/20556683211072385
- 951 [29] Bigot L, Langeard A, Moussay S, Gauthier A, Quarck G (2019) Activité physique à
- 952 domicile pour les seniors: revue de la question et proposition d'une pratique optimisée.
- 953 Mov Sports Sci Sci Mot 103:27-37. <u>https://doi.org/10.1051/sm/2019003</u>
- 954 [30] Chen K, Chan AHS (2014) Gerontechnology acceptance by elderly Hong Kong Chinese:
- a senior technology acceptance model (STAM). Ergonomics 57(5):635-652.
- 956 https://doi.org/10.1080/00140139.2014.895855
- 957 [31] Kuo HM, Chen CW, Hsu CH (2012) A Study of a B2C Supporting Interface Design
- 958 System for the Elderly. Hum Factors Ergon Manuf 22(6):528-540.
- 959 <u>https://doi.org/10.1002/hfm.20297</u>
- 960 [32] Davis FD, Bagozzi RP, Warshaw PR (1989) User Acceptance of Computer Technology:
- A Comparison of Two Theoretical Models. Management Sci 35(8):982-1003.
- 962 <u>https://doi.org/10.1287/mnsc.35.8.982</u>

- 963 [33] Venkatesh V, Bala H (2008) Technology Acceptance Model 3 and a Research Agenda
- 964 on Interventions. Decis Sci 39(2):273-312. <u>https://doi.org/10.1111/j.1540-</u>
 965 5915.2008.00192.x
- 966 [34] Venkatesh V, Davis FD (2000) A Theoretical Extension of the Technology Acceptance
- 967 Model: Four Longitudinal Field Studies. Management Sci 46(2):186-204.
- 968 https://doi.org/10.1287/mnsc.46.2.186.11926
- 969 [35] Mascret N, Delbes L, Voron A, Temprado JJ, Montagne G (2020) Acceptance of a
- 970 virtual reality headset designed for fall prevention in older adults: questionnaire study.
- 971 J Med Internet Res 22(12):20691. <u>https://doi.org/10.2196/20691</u>
- 972 [36] Scherer R, Siddiq F, Tondeur J (2019) The technology acceptance model (TAM): A
- 973 meta-analytic structural equation modeling approach to explaining teachers' adoption
- 974 of digital technology in education. Comput Educ 128:13-35.
- 975 <u>https://doi.org/10.1016/j.compedu.2018.09.009</u>
- 976 [37] Angosto S, García-Fernández J, Valantine I, Grimaldi-Puyana M (2020) The intention to
- 977 use fitness and physical activity apps: a systematic review. Sustainability 12(16):6641.
- 978 <u>https://doi.org/10.3390/su12166641</u>
- 979 [38] Mitzner TL, Stuck R, Hartley JQ, Beer JM, Rogers WA (2017) Acceptance of televideo
- 980 technology by adults aging with a mobility impairment for health and wellness
- 981 interventions. J Rehabilitation AssistTechnol Eng 4:2055668317692755.
- 982 <u>https://doi.org/10.1177/2055668317692755</u>
- 983 [39] Authors (submitted) Blinded for review.
- 984 [40] Venkatesh V, Morris MG, Davis GB, Davis FD (2003) User Acceptance of Information
- 985 Technology: Toward a Unified View. MIS Q 27(3):425-478.
- 986 <u>https://doi.org/10.2307/30036540</u>

- 987 [41] Fiske ST, Cuddy AJ, Glick P (2007) Universal dimensions of social cognition: Warmth
- 988 and competence. Trends Cogn Sci 11(2):77-83.

989 <u>https://doi.org/10.1016/j.tics.2006.11.005</u>

- 990 [42] Breazeal C (2003) Toward sociable robots. Rob Auton Syst 42(3-4):167-175.
- 991 https://doi.org/10.1016/s0921-8890(02)00373-1
- 992 [43] Schouten AP, Portegies TC, Withuis I, Willemsen LM, Mazerant-Dubois K (2022)
- 993 Robomorphism: Examining the effects of telepresence robots on between-student
- 994 cooperation. Comput Hum Behav 126:106980.
- 995 <u>https://doi.org/10.1016/j.chb.2021.106980</u>
- 996 [44] Heerink M, Kröse B, Evers V, Wielinga B (2010) Assessing acceptance of assistive
- 997 social agent technology by older adults: the almere model. Int J Soc Robot 2(4):361-

998 375. <u>https://doi.org/10.1007/s12369-010-0068-5</u>

- 999 [45] Han J, Conti D (2020) The use of UTAUT and post acceptance models to investigate the
- 1000 attitude towards a telepresence robot in an educational setting. Robot 9(2):34.
- 1001 https://doi.org/10.3390/robotics9020034
- 1002 [46] Podsiadlo D, Richardson S (1991) The timed "Up & Go": a test of basic functional
- 1003 mobility for frail elderly persons. J Am Geriatr Soc 39(2):142-148.
- 1004 <u>https://doi.org/10.1111/j.1532-5415.1991.tb01616.x</u>
- 1005 [47] Pino M, Boulay M, Jouen F, Rigaud AS (2015) "Are we ready for robots that care for
- 1006 us?" Attitudes and opinions of older adults toward socially assistive robots. Front
- 1007 Aging Neurosci 7:141. <u>https://doi.org/10.3389/fnagi.2015.00141</u>
- 1008 [48] Poizat G, Flandin S, Theureau J (2022) A micro-phenomenological and semiotic
- approach to cognition in practice: A path toward an integrative approach to studying
- 1010 cognition-in-the-world and from within. Adap Behav.
- 1011 <u>https://doi.org/10.1177/10597123211072352</u>

- 1012 [49] Folstein MF, Folstein SE, McHugh PR (1975) "Mini-mental state": a practical method
- 1013 for grading the cognitive state of patients for the clinician. J Psychiatr Res 12(3):189-

1014 198. <u>https://doi.org/10.1016/0022-3956(75)90026-6</u>

- 1015 [50] Bohannon RW (2008) Hand-grip dynamometry predicts future outcomes in aging adults.
- 1016 J Geriatr Phys Ther 31(1):3-10. <u>https://doi.org/10.1519/00139143-200831010-00002</u>
- 1017 [51] Springer BA, Marin R, Cyhan T, Roberts H, Gill NW (2007) Normative values for the
- 1018 unipedal stance test with eyes open and closed. J Geriatr Phys Ther 30(1):8-15.

1019 <u>https://doi.org/10.1519/00139143-200704000-00003</u>

- 1020 [52] Stevens PJ, Syddall HE, Patel HP, Martin HJ, Cooper C, Aihie Sayer A (2012) Is grip
- 1021 strength a good marker of physical performance among community-dwelling older
- 1022 people?. J Nutr Health Aging 16(9):769-774. <u>https://doi.org/10.1007/s12603-012-</u>
- 1023 <u>0388-2</u>
- 1024 [53] Shigematsu R, Okura, T (2006) A novel exercise for improving lower-extremity

1025 functional fitness in the elderly. Aging Clin Exp Res 18(3):242-248.

- 1026 <u>https://doi.org/10.1007/bf03324655</u>
- 1027 [54] Shigematsu R, Okura T, Nakagaichi M, Tanaka K, Sakai T, Kitazumi S, Rantanen T
- 1028 (2008) Square-Stepping Exercise and Fall Risk Factors in Older Adults: A Single-
- 1029 Blind, Randomized Controlled Trial. J Gerontol A Biol Sci Med Sci 63(1):76-82.

1030 <u>https://doi.org/10.1249/01.mss.0000274651.98988.33</u>

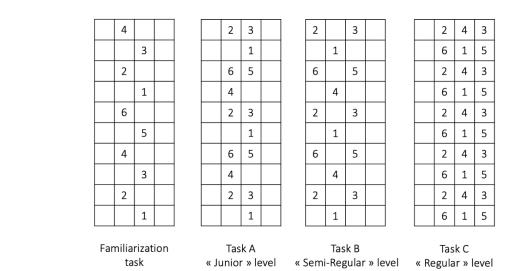
- 1031 [55] Li J, Ma Q, Chan AH, Man SS (2019) Health monitoring through wearable technologies
- for older adults: Smart wearables acceptance model. Applied Ergonomics 75:162-169.
 https://doi.org/10.1016/j.apergo.2018.10.006
- 1034 [56] Dunn TJ, Baguley T, Brunsden V (2014) From alpha to omega: A practical solution to
- 1035 the pervasive problem of internal consistency estimation. Br J Psychol 105(3):399-
- 1036 412. <u>https://doi.org/10.1111/bjop.12046</u>

- 1037 [57] Theureau J (2015) Le cours d'action : L'enaction et l'expérience. Octarès, Toulouse,
 1038 France.
- 1039 [58] Vors O, Cury F, Marqueste T, Mascret N (2019) Enactive Phenomenological Approach
- 1040 to the Trier Social Stress Test: A mixed methods point of view. J Vis Exp 143:e58805.
- 1041 <u>https://doi.org/10.3791/58805</u>
- 1042 [59] Starks H, Brown Trinidad S (2007) Choose your method: A comparison of
- 1043 phenomenology, discourse analysis, and grounded theory. Qual Health Res

1044 17(10):1372-1380. <u>https://doi.org/10.1177/1049732307307031</u>

- 1045 [60] Curran PJ, West SG, Finch JF (1996) The robustness of test statistics to nonnormality
- and specification error in confirmatory factor analysis. Psychol Methods 1(1):16-29.
- 1047 <u>https://doi.org/10.1037/1082-989x.1.1.16</u>
- 1048 [61] Durand M (2014) Activité humaine, pratiques sociales, et éducation des adultes. Un
 1049 dialogue entre concepts et réalité. Raison et passions, Dijon, France.
- 1050 [62] Chen PY, Song CY, Yen HY, Lin PC, Chen SR, Lu LH, et al. (2021) Impacts of tai chi
- 1051 exercise on functional fitness in community-dwelling older adults with mild
- 1052 degenerative knee osteoarthritis: a randomized controlled clinical trial. BMC Geriatr
- 1053 21(1):1-9. <u>https://doi.org/10.1186/s12877-021-02390-9</u>

- 1055 Figure 1.
- 1056 The Square Stepping Exercise (SSE, Shigematsu et al., 2006, 2008; see comments in the text).
- 1057 Different tasks were used for: i) familiarization task, and ii) learning, with three levels of
- 1058 difficulty.
- 1059

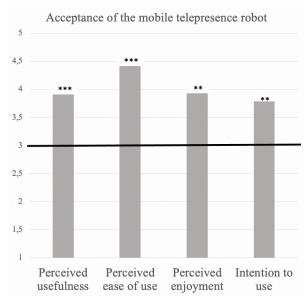


1060

- 1062 Figure 2.
- 1063 The MTR *Ubbo*. See details in the text.

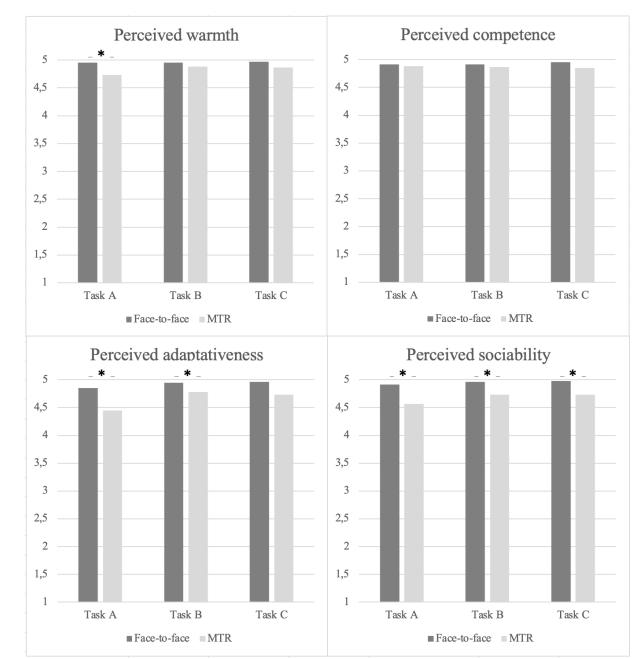


- 1071 Figure 3.
- 1072 Comparison of scores of perceived usefulness, perceived ease of use, perceived enjoyment,
- 1073 and intention to use with the mean of the scale.



Notes. ** p < .01, *** p < .001, the bold horizontal line indicates the mean of the scale.

- 1079 Figure 4.
- 1080 Comparison of scores of perceived warmth, perceived competence, perceived adaptiveness,

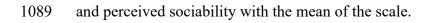


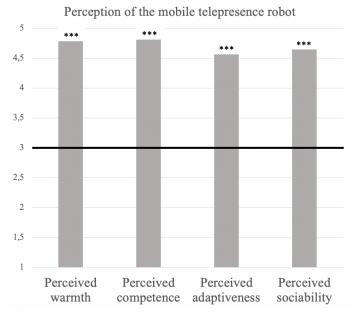
and perceived sociability according to condition (Face-to-face vs. MTR) and tasks.

1083Notes. -*- indicates a significant difference at p < .05 between the Face-to-face and MTR1084conditions; the error bars are not represented on the graph, but the exact values of the standard1085deviations are indicated in table n°2.1086

1087 Figure 5.

1088 Comparison of scores of perceived warmth, perceived competence, perceived adaptiveness,





Notes. *** p < .001, the bold horizontal line indicates the mean of the scale (i.e., 3).

1093 Table 1.

1094 Descriptive statistics, skewness, and kurtosis for acceptance of the MTR.

	Condition	Pr	·e-test	Post-test		
Variables		M/SD	Sk. / Ku.	M/SD	Sk. / Ku.	
Perceived usefulness	Face-to-face	3.58 / 1.22	-0.24 /-1.36	3.73 / 0.95	-0.27 / -0.97	
	MTR	3.98 / 1.07	-1.24 / 1.81	3.98 / 1.11	-1.25 / 1.31	
Perceived ease of use	Face-to-face	4.15 / 0.82	-0.37 / -1.38	4.48 / 0.72	-1.07 / -0.20	
	MTR	3.90 / 0.84	0.27 / -1.63	4.43 / 1.00	-1.47 / 6.98	
Perceived enjoyment	Face-to-face	4.05 / 0.91	-0.84 / 0.84	4.18 / 1.07	-1.21 / 0.53	
	MTR	3.97 / 1.26	-1.28 / 0.78	3.93 / 1.43	-1.04 / -0.48	
Intention to use	Face-to-face	3.47 / 1.45	-0.57 /-1.01	3.32 / 1.29	-0.68 / -0.51	
	MTR	4.02 / 1.14	-1.11 / 0.91	3.78 / 1.15	-0.76 / 0.01	
Let M Mary CD	$C_{4} = 1 = 1 D_{4}$		Classes Ver	Variation		

 $\overline{Note. M} = Mean, SD = Standard Deviation, Sk. = Skewness, Ku. = Kurtosis$

1098 Table 2.

- 1099 Descriptive statistics, skewness, and kurtosis for the perception of the APA teacher and for
- 1100 task performance.

		Task A		Task B		Task C	
Variables	Cond.	M/SD	Sk. / Ku.	M/SD	Sk. / Ku.	M/SD	Sk. / Ku.
Perceived warmth	Face-to-face	4.95 / 0.16	-3.44 / 11.89	4.95 / 0.16	-3.44 / 11.89	4.97 / 0.15	-4.47 / 20.00
	MTR	4.73 / 0.44	-1.47 / 0.73	4.88 / 0.27	-2.50 / 5.95	4.87 / 0.36	-2.82 / 7.21
Perceived competence	Face-to-face	4.92 / 0.21	-2.44 / 4.78	4.92 / 0.26	-3.11 / 9.05	4.95 / 0.16	-3.44 / 11.88
	MTR	4.88 / 0.33	-3.19 / 10.51	4.87 / 0.31	-2.43 / 4.97	4.85 / 0.38	-2.47 / 5.16
Perceived adaptiveness	Face-to-face	4.85 / 0.31	-1.82 / 1.93	4.95 / 0.22	-4.47 / 20.00	4.97 / 0.10	-2.89 / 7.04
	MTR	4.45 / 0.82	-1.78 / 3.21	4.78 / 0.36	-1.34 / 0.23	4.73 / 0.64	-2.54 / 5.82
Perceived sociability	Face-to-face	4.92 / 0.21	-2.44 / 4.77	4.97 / 0.15	-4.47 / 20.00	4.98 / 0.07	-4.47 / 20.00
	MTR	4.57 / 0.63	-1.27 0.63	4.73 / 0.07	-1.08 / -0.76	4.73 / 0.47	-1.55 / 1.04
Time (seconds)	Face-to-face	7.16 / 1.92	0.36 / 0.36	7.14 / 2.06	1.00 / -0.05	18.48 / 3.93	0.38 / -1.18
		5.61 / 5.34	1.05 / 1.34	5.48 / 1.16	0.95 / 1.47	13.76 / 3.17	0.02 / -1.09
	MTR	7.23 / 2.17	0.22 /-0.77	7.20 / 2.22	0.44 / -0.24	19.18 / 5.60	0.76 / -0.36
		5.34 / 1.51	0.72 / -0.28	5.47 / 1.48	0.87 / 0.98	12.82 / 2.77	0.84 / -0.45
Number of errors	Face-to-face	0.53 / 0.44	0.65 / -0.42	0.63 / 0.75	2.35 / 7.58	1.90 / 1.19	0.66 / -0.40
		0.39 / 0.48	0.93 / -0.68	0.41 / 0.44	1.12 / 0.80	1.74 / 1.28	1.24 / 1.10
	MTR	0.83 / 1.11	2.16 / 5.61	1.17 / 1.56	1.90 / 2.99	3.16 / 2.20	1.85 / 4.56
		0.41 / 0.48	2.10 / 5.94	0.57 / 0.59	1.04 / 0.65	2.24 / 2.32	1.79 / 2.94

1101 *Notes. M* = Mean, *SD* = Standard Deviation, Cond. = Condition, Sk. = Skewness, Ku. =

1102 Kurtosis. The time and number of errors scores are presented for each condition on the top 1103 row for the trials 1-4 and on the bottom row for the trials 5-8.

1104

1105