

Fostering access to cultural heritage knowledge: iterative design for the visit of historical monuments

Adrien Fallot¹, Aurélien Bénel¹, Ines Di Loreto¹ ¹ University of Technology of Troyes

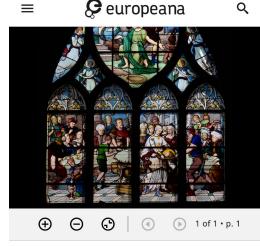
TPDL 2023 - 28 / 09 / 2023 - Adrien FALLOT

Europeana, Europeana Foundation and Commission europe

Accessing cultural heritage through knowledge bases

Cultural Open Data / Cultural heritage knowledge bases (Mathis, 2014)

- (Inter-)national inventories (eg. Europeana, POP)
- Museums online collections (eg. Rijksstudio, Louvre Collection)
- Private actors (eg. WikiData, Google Art&Culture)



Stained glass window

Stained glass windows in the church of St.
Seweryn in Paris made in the 19th century
according to the design of Émile Hirsch. Stained
glass window depicting the beheading of St.
John the Baptist and bringing the head of St.
John on a platter during Herod's feast.

Good to know	All metadata	Location		
Subject artistic technique; stained glass art				
Type of item				





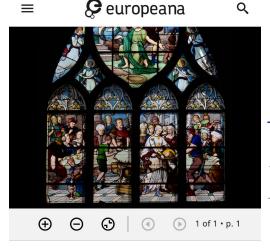
Europeana ♠ 1 of 1 • p. 1

Accessing cultural heritage through knowledge bases

Cultural Open Data / Cultural heritage knowledge bases (Mathis, 2014)

- (Inter-)national inventories (eg. Europeana, POP)
- **Museums online collections** (eg. Rijksstudio, Louvre Collection)
- **Private actors** (eg. WikiData, Google Art&Culture)

Accessibility to the knowledge in these bases is not only a problem of openness or even ergonomics. There is also the problem of how users can understand the knowledge available



Stained glass window

Stained glass windows in the church of St. Seweryn in Paris made in the 19th century according to the design of Émile Hirsch. Stained glass window depicting the beheading of St. John the Baptist and bringing the head of St. John on a platter during Herod's feast.

Good to know	All metadata	Location
Subject artistic techniqu	e;stained glass	art
Type of item <u>Stained glass</u> ; s	stained glass wind	low ; stain

(Kanellos, 2009)

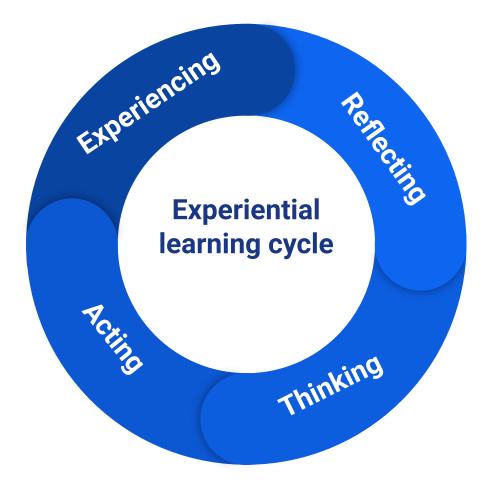
From knowledge to knowing: interacting with information

Knowing not come from the text, but from the reflective attitude of the visitor (Denis, 1995)

"Learning by doing" approaches

Experiential learning (Kolb, 2014)

- 1. Experiencing
- 2. Reflecting
- 3. Thinking
- 4. Acting

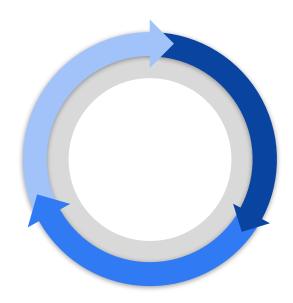


Kolb's experiential learning model



What are the design challenges to foster access to stained glass knowledge during an in situ visit?

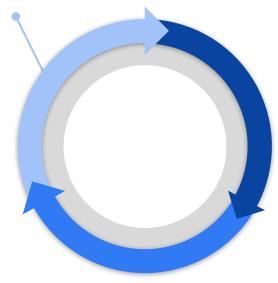








Observing
Shadowing, Interviews
and open-ended
questionnaires

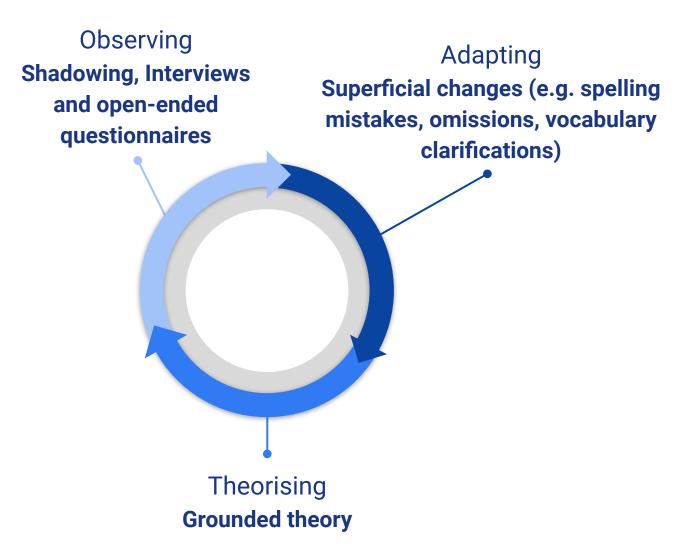




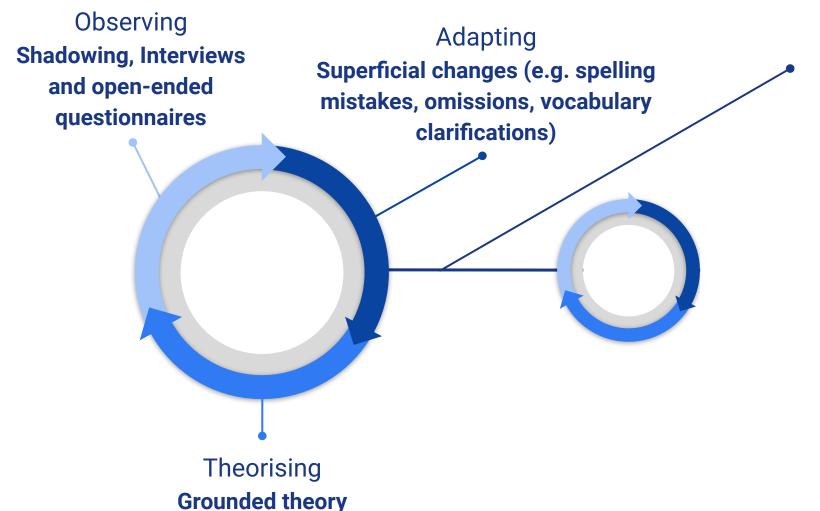


Observing Adapting **Shadowing, Interviews** Superficial changes (e.g. spelling and open-ended mistakes, omissions, vocabulary questionnaires clarifications)





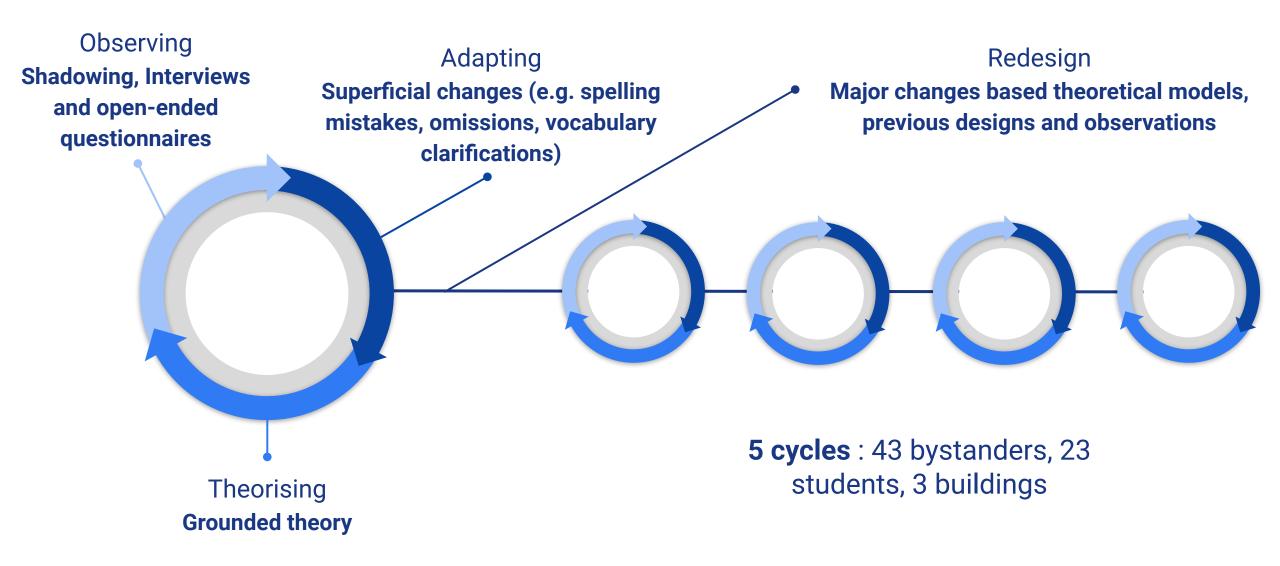




Redesign

Major changes based theoretical models, previous designs and observations







Design challenges to enhance historical monument visits

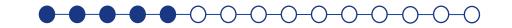
What are the design challenges to foster access to stained glass knowledge during an in situ visit?

Challenge 1: Linking the physical space with the documentary space.

Challenge 2: Associating information to the corresponding part of the stained-glass windows.

Challenge 3: Matching subjects and representations.

Challenge 4: Remobilisation of knowledge and skills.





Design challenges to enhance historical monument visits

What are the design challenges to foster access to stained glass knowledge during an in situ visit?

Challenge 1: Linking the physical space with the documentary space.

Challenge 2: Associating information to the corresponding part of the stained-glass windows.

Challenge 3: Matching subjects and representations.


Challenge 4: Remobilisation of knowledge and skills.





Challenge 1: Linking the physical space with the documentary space.

Problem: Visitors need to know which stained glass window is being explained.






Challenge 1: Linking the physical space with the documentary space.

Problem: Visitors need to know which stained glass window is being explained.

Propositions:

- Reusable identification (e.g. standardized identification based on location)
- Map with photography for orientation
- Move visitors regularly



Design challenges to enhance historical monument visits

What are the design challenges to foster access to stained glass knowledge during an in situ visit?

Challenge 1: Linking the physical space with the documentary space.

Challenge 2: Associating information to the corresponding part of the stained-glass windows.

Challenge 3: Matching subjects and representations.

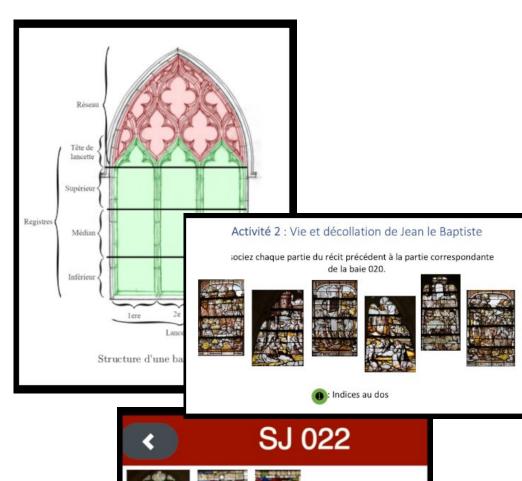
Challenge 4: Remobilisation of knowledge and skills.





Challenge 2: Associating information to the corresponding part of the stained-glass windows.

Problem: Visitors need to know which part of the stained glass window is being explained.







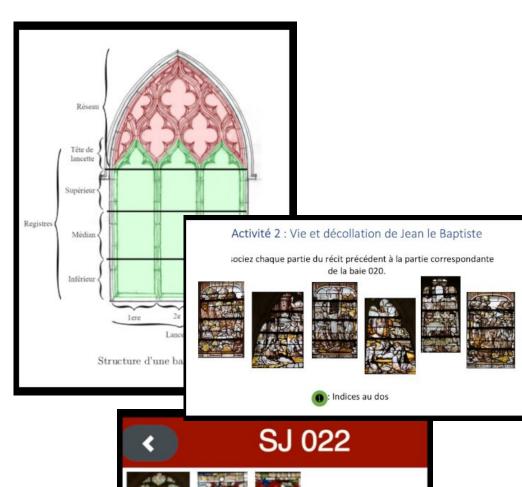


Challenge 2: Associating information to the corresponding part of the stained-glass windows.

Problem: Visitors need to know which part of the stained glass window is being explained.

Propositions:

- Reusable identification (e.g. architectural vocabulary of a window)
- Practical activities to find an element inside a stained glass window
- Entries for the whole stained glass window and for its details.







Design challenges to enhance historical monument visits

What are the design challenges to foster access to stained glass knowledge during an in situ visit?

Challenge 1: Linking the physical space with the documentary space.

Challenge 2: Associating information to the corresponding part of the stained-glass windows.

Challenge 3: Matching subjects and representations.

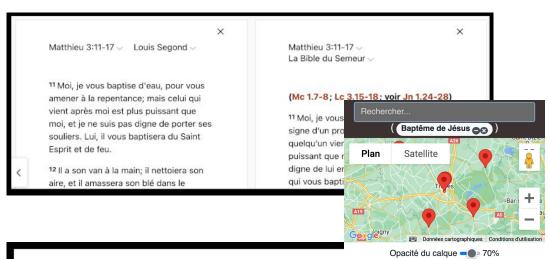
Challenge 4: Remobilisation of knowledge and skills.





Challenge 3: Matching subjects and representations.

Problem: Visitors need to associate the **right** subjects with the right representations.



Lancette 2: Baptême de Jésus

- Nom de la source : Évangile selon Matthieu 3:11-17
- Auteur selon la tradition : Matthieu
- Auteur selon les historiens : Source Q & autre
- Datation de la source : entre 70 et 90 (historique)
- Résumé de la source : Le baptême de Jésus par Jean le Baj une fois baptisé, l'Esprit de Dieu descendit des cieux comme : et une voix fit entendre des cieux : « Celui-ci est mon Fils b qui j'ai mis toute mon affection. ».

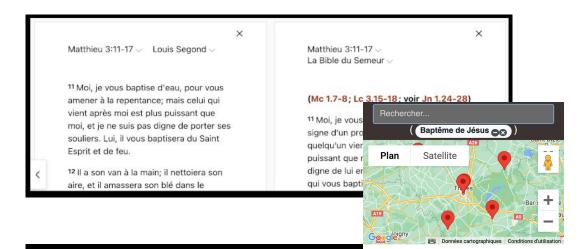


Challenge 3: Matching subjects and representations.

Problem: Visitors need to associate the right subjects with the right representations.

Propositions:

- Introduce visitors to historical sciences skills
- **Describe with themes** with a source for each (e.g., excerpts from ancient texts, encyclopaedia articles)
- **Encourage comparisons** (for sources and works of art)



Lancette 2: Baptême de Jésus

- Nom de la source : Évangile selon Matthieu 3:11-17
- Auteur selon la tradition : Matthieu
- Auteur selon les historiens : Source Q & autre
- Datation de la source : entre 70 et 90 (historique)
- Résumé de la source : Le baptême de Jésus par Jean le Ba une fois baptisé, l'Esprit de Dieu descendit des cieux comme et une voix fit entendre des cieux : « Celui-ci est mon Fils b qui j'ai mis toute mon affection. ».















Design challenges to enhance historical monument visits

What are the design challenges to foster access to stained glass knowledge during an in situ visit?

Challenge 1: Linking the physical space with the documentary space.

Challenge 2: Associating information to the corresponding part of the stained-glass windows.

Challenge 3: Matching subjects and representations.


Challenge 4: Remobilisation of knowledge and skills.





Challenge 4: Remobilisation of knowledge and skills.

Problem: Visitors need to **be empowered and reuse skills on subsequent visits.**





Challenge 4: Remobilisation of knowledge and skills.

Problem: Visitors need to **be empowered and reuse skills on subsequent visits.**

Propositions:

- Thematic approach rather than a singular description
- Reusable knowledge and skills (e.g. standardised identification and architectural vocabulary)
- Keep knowledge and skills alive (e.g. practising steps)







Conclusion

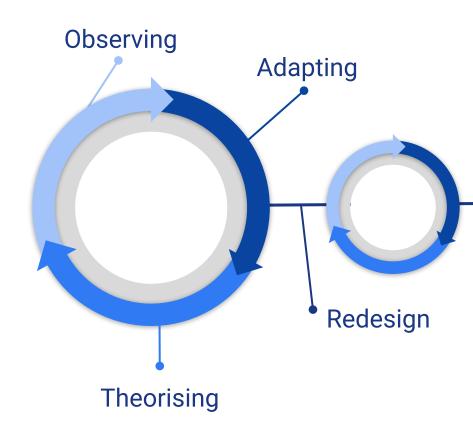
What are the design challenges to foster access to stained glass knowledge during an in situ visit?

Challenge 1: Linking the physical space with the documentary space.

Challenge 2: Associating information to the corresponding part of the stained-glass windows.

Challenge 3: Matching subjects and representations.

Challenge 4: Remobilisation of knowledge and skills.







Limits of our study

No information on medium and long term knowledge retention

Last cycle tested with **students**

Conducted in a **very specific visiting context** (stained-glass windows in a French historic monument)



Thank you!

Bibliography

Edson, M.P.: Fire and Frost: The Virtues of Treating Museums, Libraries and Archives as Commons. In: Patterns of commoning. Commons Strategy Group and Off the Common Press, Amherst, Massachusetts (2015)

Mathis, R.: L'Open Data culturel. Documentaliste-Sciences de l'Information. 51, 56-67 (2014). https://doi.org/10.3917/docsi.512.0056

Kanellos, I.: Les musées virtuels et la question de la lecture : pour une muséologie numérique centrée sur le visiteur. Revue des Interactions Humaines Médiatisées (RIHM) = Journal of Human Mediated Interactions. 10, 3-33 (2009)

Denis, S.: Nous sommes tous des poissons : les stratégies de lecture des visiteurs d'exposition., https://bibliotheque-archives.canada.ca:443/eng/services/services-libraries/theses/Pages/item.aspx?idNumber= 46529972, (1995)

Kolb, D.A.: Experiential Learning: Experience as the Source of Learning and Development. FT Press (2014)

A La Recherche de La Couleur Magique, Troyes Champagne Tourisme, 2022

How can we foster access to cultural heritage knowledge during an in situ visit?

Global but generic





Can we design a "global and flexible" approach for a large number of points of interest?

Flexible but specific





Pokémon GO, Niantic, 2016

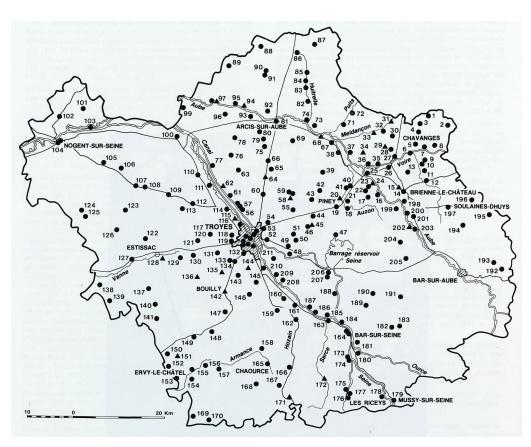
Cultural heritage outside museums

Geographical: elements are scattered over an area (e.g. cities, natural parks)

Functional: places used for other than cultural purposes (e.g. institutional buildings)

Legal: Restrictions on what can be done (e.g. protected natural areas, historical monuments)

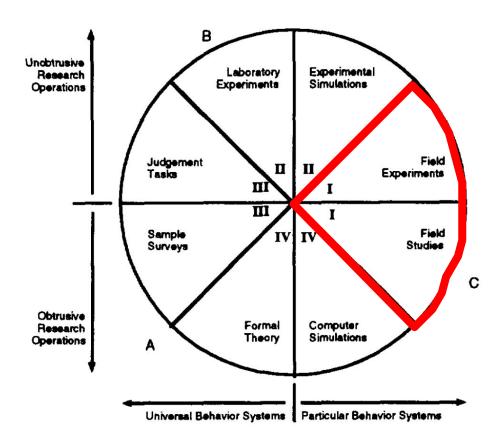
Physical: Difficult or impossible to control scenography (e.g. churches)



Map of the Aube with all the towns with stained glass windows.

Inventaire général des monuments et des richesses artistiques de la France. Les vitraux de Champagne-Ardenne, Éditions du Centre National de la Recherche Scientifique, 1992





- I. Settings in Natural systems
- II. Contrived and created settings
- III. Behavior not setting dependent
- IV. No observation of behavior required
- A. Point of maximum concern with generality over actors.
- B. Point of maximum concern with precision of measurement of behavior.
- Point of maximum concern with system character of context.

The eight major research strategies can be related to one another along several dimensions. Source: Mackay WE, Fayard AL. HCI, natural science and design: a framework for triangulation across disciplines. In: *Proceedings of the Conference on Designing Interactive Systems Processes, Practices, Methods, and Techniques - DIS* '97. ACM Press; 1997:223-234. doi:10.1145/263552.263612

