

#### Fine-grained sediment alluviation alters the response of plant CSR strategies on the gravel bars of regulated rivers

Philippe Janssen, Hervé Piégay, André Evette

#### ► To cite this version:

Philippe Janssen, Hervé Piégay, André Evette. Fine-grained sediment alluviation alters the response of plant CSR strategies on the gravel bars of regulated rivers. Annual meeting of the COST Action CONVERGES, Feb 2020, Thessaloniki, Greece. hal-04145857

#### HAL Id: hal-04145857 https://hal.science/hal-04145857

Submitted on 29 Jun 2023

**HAL** is a multi-disciplinary open access archive for the deposit and dissemination of scientific research documents, whether they are published or not. The documents may come from teaching and research institutions in France or abroad, or from public or private research centers.

L'archive ouverte pluridisciplinaire **HAL**, est destinée au dépôt et à la diffusion de documents scientifiques de niveau recherche, publiés ou non, émanant des établissements d'enseignement et de recherche français ou étrangers, des laboratoires publics ou privés.



Distributed under a Creative Commons Attribution - NonCommercial - NoDerivatives 4.0 International License

# Fine-grained sediment deposition alters the response of plant CSR strategies on the gravel bars of a regulated river

Philippe JANSSEN (philippe.janssen@inrae.fr)<sup>1</sup>, Hervé PIEGAY (herve.piegay@ens-lyon.fr)<sup>2</sup>, André EVETTE (andre.evette@inrae.fr)<sup>1</sup>

Univ. Grenoble Alpes, INRAE, LESSEM, 2 rue de la Papeterie-BP 76, F-38402 St-Martin-d'Hères, France

<sup>2</sup> Univ. Lyon, UMR 5600 EVS, CNRS, ENS de Lyon, F-69342, Lyon, France

# **Introduction - Objectives**

Understanding the responses of plant communities to human-mediated environmental gradients is essential for ecosystem management. In riverine ecosystems, variations in disturbance and stress intensities along the flood gradient shape the community structure. However, human modifications to the flood regime may change the magnitudes of disturbance and stress, leading to a shift in the distribution of plant species.

Grime's CSR (competitor, stress tolerator, ruderal) theory (Grime, 1977) allows understanding the assembly and successional processes of communities. By describing the functional responses of plants to various disturbance and stress intensities, this theory can predict changes in the community structure along environmental gradients.

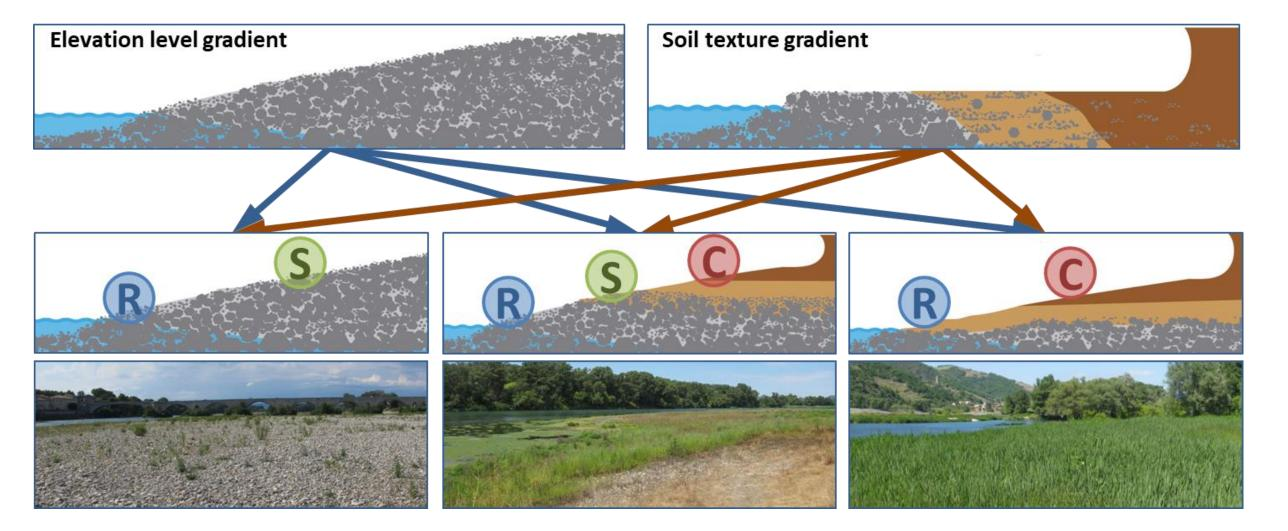


## At the local-scale:

- > Plant species with contrasting ecological strategies (i.e. dispersion values) co-occurred less on gravel bars subject to fine sediment alluviation;
- > Also, local-scale environmental gradients have non-independent effects and induce a shift in the response of stress-tolerant and ruderal communities to the flood gradient:
  - ✓ Bars subject to fine grained deposition favor the spread of stress-tolerators at low

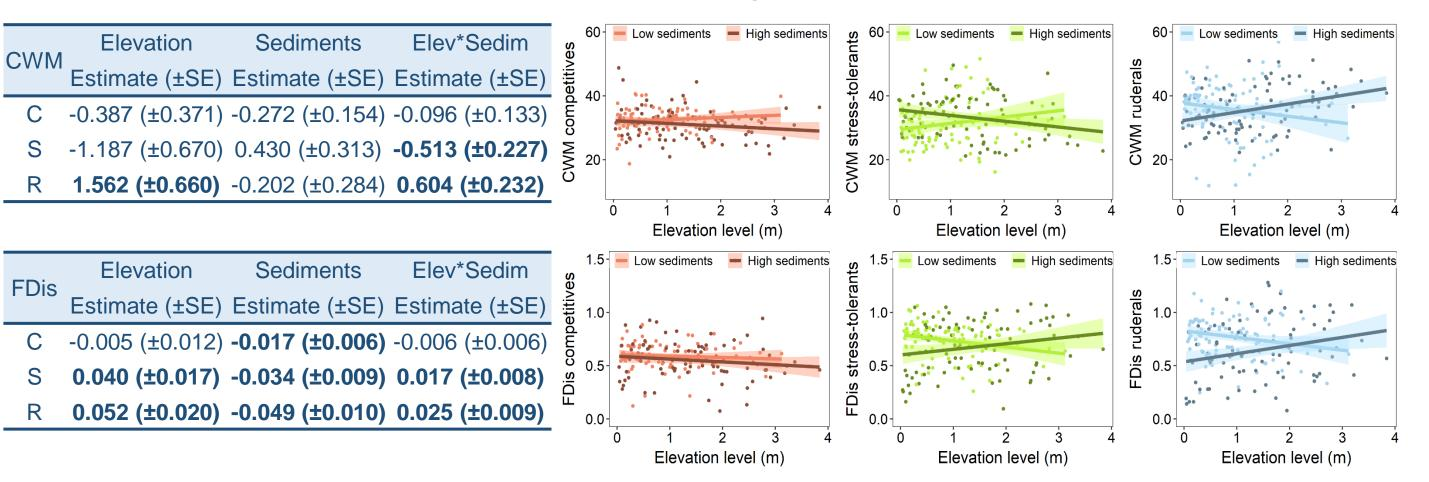
Using a highly regulated river as a case study, we investigated how riparian communities were structured by two local-scale (elevation level and soil texture) and one broad-scale environmental gradients (climate). The following three hypotheses were explored:

- > Competitors increase from low to high proportions of subsoil fine sediments at middle/high elevations along the northern gravel bars of the river corridor;
- > Stress-tolerators increase from high to low proportions of subsoil fine sediments at middle/high elevations along the southern gravel bars of the river corridor;
- > Ruderals increase from high to low elevations, regardless of the proportion of subsoil fine sediments and the mean annual temperature.



## **Materials and Methods**

- elevation and a low co-occurrence of species with different strategies (S, R);
- Gravel bars support ruderal dominated communities at low elevation and a high cooccurrence of species with different strategies (S, R).

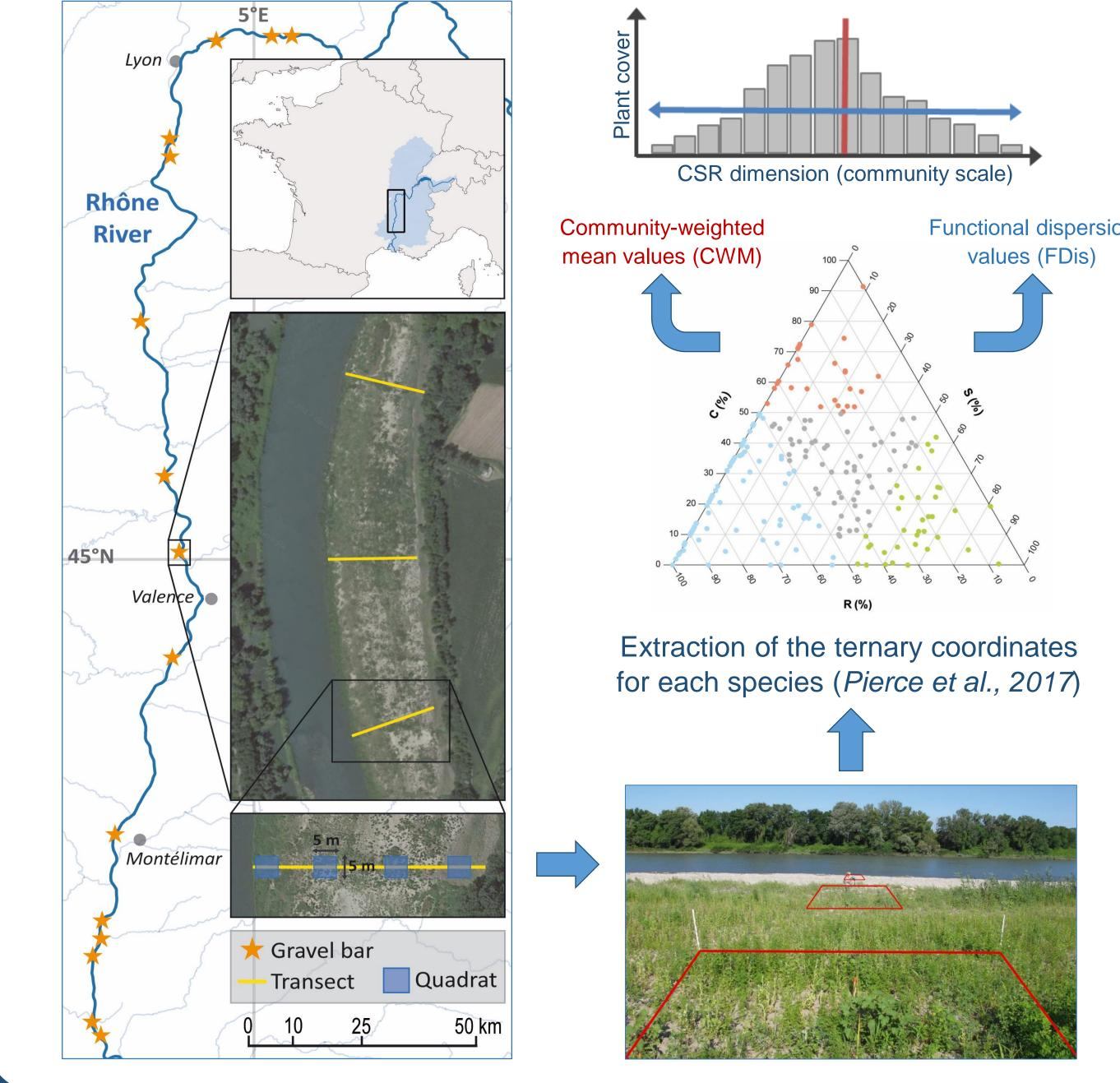


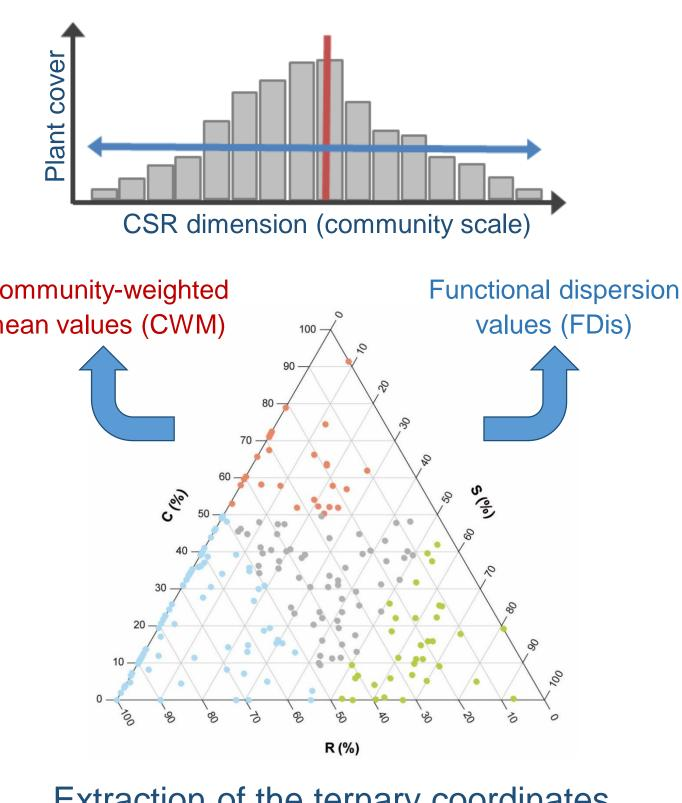
### At the broad-scale

- > Warmer climate benefits ruderals, i.e. fast-growing annual species better adapted to exploit environments that become intermittently favorable;
- > Also, the co-occurrence of different ruderal species increases more with elevation level in the south, possibly related to the arrival of new species, increasing the species pool, with downstream position of gravel bars in the river network (Kuglerová et al. 2015);
- Finally, fine-grained sediment deposition mitigates the effect of climate by promoting less stressful environmental conditions, which induce:
  - ✓ A convergence in CWM values between north and south gravel bars ;
  - ✓ A more pronounced decrease in the co-occurrence of different stress tolerant species in the north, increasing the functional similarity of gravel bars communities.

CWM	Temperature	Elev*Temp	Sedim*Temp	60- ഗ്ല	📕 Low temperat. 📕 High temperat.	09 nts	Low temperat.	<ul> <li>High terr</li> </ul>
	/I · Estimate (+SE)	· Estimate (+SE)	Estimate (+SE)	itive	•	lera		

- > Study system: the Rhône, a large and highly regulated and channelized river (total length = 810 km, catchment area = 96,500 km<sup>2</sup>, mean annual discharge = 1,700 m3/s);
- $\succ$  Sampling design: 15 gravel bars (n quadrats = 180) along an approximately 250 km north-south reach (mean annual temperatures, north = 11.6°C, south = 13.6°C);
- Analysis strategy: mixed models and multi-model inference.





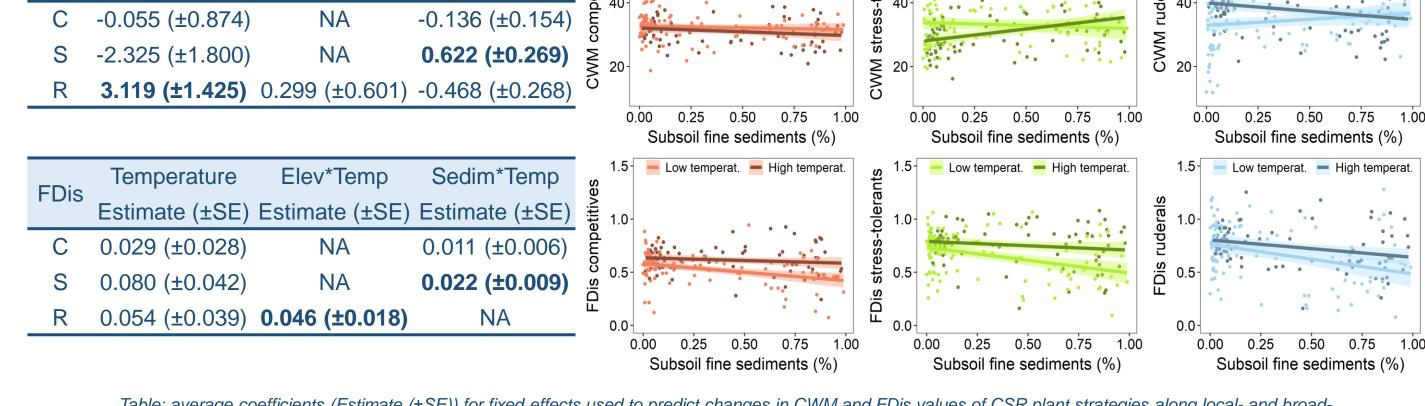


Table: average coefficients (Estimate (±SE)) for fixed effects used to predict changes in CWM and FDis values of CSR plant strategies along local- and broadscale environmental gradients of the Rhône River. Coefficients in bold excluded 0 from the 95% confidence intervals. NA, not available estimate and associated standard errors in multi-model inference.

## Conclusion

- $\succ$  In regulated rivers, fine-grained sediment deposition may strongly alter the strategyenvironment relationships of riparian plant communities on gravel bars by:
  - $\checkmark$  Alleviating the intensity of stress along the flood and climatic gradients;
  - $\checkmark$  Homogenizing the functional composition of riparian plant communities.
- These changes in environmental conditions fosters the spread of competitive and stress-tolerant communities at low elevation to the detriment of ruderal communities;
- Restoring the functionality of riparian zones in highly regulated rivers requires an increase in the intensity of (i) disturbance, through the reactivation of bedload supply and transport, and (ii) stress, through increased flow dynamics.

