

Superimposed oscillations in the WMAP data?

Jérôme Martin, Christophe Ringeval

▶ To cite this version:

Jérôme Martin, Christophe Ringeval. Superimposed oscillations in the WMAP data?. Physical Review D, 2004, 69, 418, p.393-411. 10.1103/PhysRevD.69.083515 . hal-04111341

HAL Id: hal-04111341 https://hal.science/hal-04111341

Submitted on 7 Jun2023

HAL is a multi-disciplinary open access archive for the deposit and dissemination of scientific research documents, whether they are published or not. The documents may come from teaching and research institutions in France or abroad, or from public or private research centers. L'archive ouverte pluridisciplinaire **HAL**, est destinée au dépôt et à la diffusion de documents scientifiques de niveau recherche, publiés ou non, émanant des établissements d'enseignement et de recherche français ou étrangers, des laboratoires publics ou privés.

Superimposed oscillations in the WMAP data?

Jérôme Martin*

Institut d'Astrophysique de Paris, GReCO-FRE 2435, 98bis boulevard Arago, 75014 Paris, France

Christophe Ringeval[†]

Département de Physique Théorique, Université de Genève, 24 quai Ernest Ansermet, 1211 Genève 4, Switzerland (Received 14 October 2003; published 20 April 2004)

The possibility that the cosmic variance outliers present in the recently released Wilkinson Microwave Anisotropy Probe (WMAP) multipole moments are due to oscillations in the primordial power spectrum is investigated. Since the most important contribution to the WMAP likelihood originates from the outliers at a relatively small angular scale (around the first Doppler peak), special attention is paid to these in contrast with previous studies on the subject which have concentrated on the large scales outliers only (i.e., the quadrupole and octupole). As a physically motivated example, the case where the oscillations are of trans-Planckian origin is considered. It is shown that the presence of the oscillations causes an important drop in the WMAP χ^2 of about 15. The F test reveals that such a drop has a probability less than 0.06% to occur by chance and can therefore be considered as statistically significant.

DOI: 10.1103/PhysRevD.69.083515

PACS number(s): 98.80.Cq, 98.70.Vc

I. INTRODUCTION

The recently released Wilkinson Microwave Anisotropy Probe (WMAP) data [1] have confirmed the standard paradigm of adiabatic scale invariant primordial fluctuations [2,3]. This paradigm can be justified in the framework of inflation and can explain the most important cosmological observations [4,5]. This remarkable success has led the cosmologists to take an interest in more subtle features of the WMAP multipole moments. In particular, recently many studies have been devoted to the so-called cosmic variance outliers, i.e. points that lie outside the one sigma cosmic variance error [6-13]. These outliers have been considered as intriguing since the probability for their presence would be very small [14]. So far, all the studies have concentrated on the seeming lack of power at large scales, i.e. on the quadrupole and the octupole outliers. In the literature, two possibilities have been envisaged. In Ref. [13] it has been argued that the outliers are not a problem at all, the crucial point being the way the probability of their presence is estimated. In Refs. [7-10], it has been envisaged that the outliers could be a signature of new physics even if it has also been recognized in these papers that the cosmic variance could be responsible for their presence. In particular, in Ref. [7] it has been proposed that the inflationary scale invariant initial power spectrum could be modified by some new physics such that a sharp cutoff at large scales appears while it remains unchanged elsewhere. It has been shown that this can cause a decrease of the χ^2 of order $\Delta \chi^2 \approx 2-4$ for one additional free parameter given by the scale of the cutoff.

However, as revealed by Fig. 4 of Ref. [14], the main contribution to the WMAP χ^2 does not come from the large scales but rather from scales that correspond to the first and second Doppler peaks (more precisely, according to Ref. [14], the three main contributions come from the angular scales $\ell \simeq 120, 200$ and 340). In other words, if the presence of outliers is taken seriously into account, modifications of the standard power spectrum seem to be required on a different range of scales and, in any case, not only at very large scales. In addition, the small scale outliers can be above or below the theoretical error bar and, therefore, the required modifications do not seem to have the form of a systematic lack or excess of power. This naturally leads to the idea that the power spectrum could possess superimposed oscillations. The aim of this paper is to study whether this idea has any statistical support. Of course, a physical justification for the presence of oscillations in the power spectrum is needed. Interestingly enough, such a justification exists precisely in the context of the theory of inflation [15-17] and we now discuss this question in more details.

One of the main advantages of the inflationary scenario is that it permits us to fix sensible initial conditions. Because the Hubble radius was constant during inflation, the wavelength of a mode of astrophysical interest today was much smaller than the Hubble scale at the beginning of inflation whereas, without a phase of inflation, the same mode would have been a super-Hubble mode. Contrary to the super-Hubble case, the vacuum is defined without ambiguity in the sub-Hubble regime. This state is the starting point of the subsequent cosmological perturbations evolution. This leads to a nearly scale-invariant spectrum for density perturbations, a prediction which is now confirmed to a high level of accuracy [1-5].

However, this remarkable success carries in itself a potential problem. In a typical model of inflation, the modes are initially not only sub-Hubble but also sub-Planckian, which is to say their wavelength is smaller than the Planck length $m_{\rm pl}^{-1}$ [16,17]. In this regime the physical principles that underlie the calculations of the power spectrum are likely not to be valid anymore. This problem is specific to the perturbative approach and does not affect the background model. Indeed, since the energy density of the inflaton field is nearly con-

^{*}Electronic address: jmartin@iap.fr

[†]Electronic address: christophe.ringeval@physics.unige.ch

stant during inflation, we face in fact a situation where the wavelength of the Fourier modes is smaller than the Planck length whereas the energy density that drives inflation can still be well below the Planck energy density. The problem described above mainly concerns the modes of cosmological (still in the linear regime) interest today which are, in the inflationary paradigm, a pure relic of the trans-Planckian regime. It should be added that the scale at which the new physics shows up is not necessarily the Planck length but could be everywhere between this scale and the Hubble radius. In this paper we denote the new energy scale M_c and assume that $\sigma_0 \equiv H/M_c$ is a free parameter (*H* denotes the Hubble parameter during inflation). If the physics is different beyond the scale M_c , this should leave some imprints on the spectrum of inflationary cosmological perturbations and therefore modify the cosmic microwave background (CMB) anisotropies [15–17].

The next question is how to calculate these modifications. Roughly speaking, the calculation of the power spectrum of the fluctuations reduces to the calculation of the evolution of a free quantum scalar field in a time-dependent background. Various methods have been used to model the physics beyond M_c such as changing the free dispersion relation [16– 19], using stringy uncertainty relations [20-25] or noncommutative geometry [26]. Yet another approach has been to assume that the Fourier modes are "created" when their wavelength equal the critical scale M_c^{-1} [27–31]. A generic prediction, first made in Refs. [16,17], which appears to be independent of the settings used to model the new physics, is the presence of oscillations in the power spectrum (of course, the detailed properties of these oscillations do depend on the model utilized). This can be understood easily. In the standard calculation, initially, the scalar field is just given by an in-going wave. If the evolution proceeds according to the WKB approximation [32], at Hubble scale exit the scalar field will just differ by a phase which will drop out when the power spectrum is calculated. On the other hand, if the WKB approximation is violated at some time before Hubble scale exit or if the modes are created at a fixed length in some α vacuum, then the scalar field will be a combination of ongoing and out-going waves. This combination gives the oscillations in the power spectrum. To put it differently, one can say that the existence of a preferred scale plus the standard inflationary theory generically imply a power spectrum given by a nearly scale invariant component plus superimposed oscillations.

The aim of this paper is to use the previous generic trans-Planckian prediction as a tool to analyze whether the WMAP multipole moments exhibit oscillations originating from oscillations in the primordial spectrum. It should be stressed again that, in this work, the trans-Planckian effects are only considered as an example of models where oscillations could show up. Indeed, the analysis presented in this paper would still be useful for any alternative model which predicts a similar oscillatory pattern.

This paper is organized as follows. In the next section we briefly recall the standard calculation of the inflationary spectrum when the trans-Planckian effects are taken into account. In Sec. III we compare the theoretical predictions with the WMAP data. Finally, we discuss the data analysis and give our conclusions in Sec. IV.

II. THE TRANS-PLANCKIAN POWER SPECTRA

In this paper we assume that inflation of the spatially flat FLRW (Friedmann-Lemaître-Robertson-Walker) spacetime is driven by a single scalar field $\phi_0(\eta)$. Scalar perturbations of the geometry can be characterized by the gauge-invariant Bardeen potentials Φ and fluctuations in the scalar field are characterized by the gauge-invariant quantity $\delta \phi$. If $\phi'_0 \neq 0$ (a prime denotes derivative with respect to conformal time η), then everything can be reduced to the study of a single gauge-invariant variable (the so-called Mukhanov-Sasaki variable) defined by [33] $v \equiv a(\delta \phi + \phi'_0 \Phi / \mathcal{H})$, where \mathcal{H} =aH is the conformal Hubble parameter. In fact, it turns out to be more convenient to work with the variable μ_s defined by $\mu_{\rm s} \equiv -\sqrt{2\kappa}v$, where $\kappa \equiv 8\pi/m_{\rm Pl}^2$. Density perturbations are often characterized by the so-called conserved quantity ζ [34] defined by $\zeta \equiv (2/3)(\mathcal{H}^{-1}\Phi' + \Phi)/(1+w) + \Phi$, where w is the equation of state parameter. The quantity μ_s is related to ζ by $\mu_s = -2a\sqrt{\gamma}\zeta$, where $\gamma = 1 - \mathcal{H}'/\mathcal{H}^2$. On the other hand, the primordial gravitational waves are described by the transverse and traceless tensor h_{ii} , the Fourier transform of which is μ_{T} (up to a polarization tensor). Both types of perturbations obey the same type of equation of motion, namely the equation of a parametric oscillator [34]

$$\mu_{\rm S,T}'' + \omega_{\rm S,T}^2(k,\eta)\mu_{\rm S,T} = 0, \qquad (1)$$

with $\omega_s^2 = k^2 - (a\sqrt{\gamma})''/(a\sqrt{\gamma})$, $\omega_T^2 = k^2 - a''/a$, and k is the wave number of a given Fourier mode. Finally, the quantities of interest for computing the CMB anisotropies are the power spectra which read [34]

$$k^{3}P_{\zeta}(k) = \frac{k^{3}}{8\pi^{2}} \left| \frac{\mu_{s}}{a\sqrt{\gamma}} \right|^{2}, \quad k^{3}P_{h}(k) = \frac{2k^{3}}{\pi^{2}} \left| \frac{\mu_{T}}{a} \right|^{2}.$$
 (2)

In order to compute $k^3 P_{\zeta}(k)$ and $k^3 P_h(k)$, one must integrate the equation of motion (1) and specify what the initial conditions are. The integration of the equations of motion is possible for a large class of inflationary models provided they satisfy the slow-roll conditions [35]. The slow-roll approximation is controlled by a set of parameters given by $\epsilon \equiv \gamma$, $\delta \equiv \phi_0'' (\mathcal{H}\phi_0') - 1$ and $\xi \equiv (\epsilon' - \delta')/\mathcal{H}$. The slow-roll conditions are satisfied if ϵ and δ are much smaller than one and if $\xi = \mathcal{O}(\epsilon^2, \delta^2, \epsilon \delta)$. At first order, the parameters ϵ and δ can be considered as constant.

Here, the initial conditions are fixed under the assumption that the Fourier modes never penetrate the trans-Planckian region. In other words, a Fourier mode is supposed to "appear" when its wavelength becomes equal to a new fundamental characteristic scale ℓ_c . The time η_k of mode "appearance" with comoving wave number *k* can be computed from the condition

$$\lambda(\eta_k) = \frac{2\pi}{k} a(\eta_k) = \ell_c \equiv \frac{2\pi}{M_c},\tag{3}$$

which implies that η_k is a function of k. This has to be compared with the standard inflationary calculations where the initial time is taken to be $\eta_k = -\infty$ for any Fourier mode k and where, in a certain sense, the initial time does not depend on k (see, however, Ref. [36]). In the framework of trans-Planckian inflation, a crucial question is in which state the Fourier mode is created at the time η_k . Here, we consider the most general conditions, also called a truncated α -vacuum [37–42]

$$\mu_{\rm S,T}(\eta_k) = \mp \frac{c_k + d_k}{\sqrt{2\omega_{\rm S,T}(\eta_k)}} \frac{4\sqrt{\pi}}{m_{\rm Pl}},$$
(4)

$$\mu_{\rm S,T}'(\eta_k) = \pm i \sqrt{\frac{\omega_{\rm S,T}(\eta_k)}{2}} \frac{4\sqrt{\pi}(c_k - d_k)}{m_{\rm Pl}}.$$
(5)

The coefficients c_k and d_k are *a priori* two arbitrary complex numbers satisfying the condition $|c_k|^2 - |d_k|^2 = 1$. Since there are two energy scales in the problem, namely the Hubble parameter *H* during inflation and the new scale M_c , the final result will be expressed in terms of the ratio σ_0 $\equiv H/M_c$, which is a small parameter. As a result, we typically expect that $c_k = 1 + y\sigma_0 + \cdots$ and $d_k = x\sigma_0 + \cdots$ since the initial conditions are expressed at time η_k [30]. The parameters *x* and *y* are considered as free parameters that are not fixed by any existing well-established theories (see also Ref. [30]) except, of course, that they should be such that the relation $|c_k|^2 - |d_k|^2 = 1$ is satisfied. One easily shows that this implies $y + y^* = 0$ at leading order in σ_0 . Expanding everything in terms of σ_0 , one arrives at [31]

$$k^{3}P_{\zeta} = \frac{H^{2}}{\pi\epsilon m_{P_{I}}^{2}} \left\{ 1 - 2(C+1)\epsilon - 2C(\epsilon-\delta) - 2(2\epsilon-\delta)\ln\frac{k}{k_{*}} - 2|x|\sigma_{0}\left[1 - 2(C+1)\epsilon - 2C(\epsilon-\delta) - 2(2\epsilon-\delta)\ln\frac{k}{k_{*}}\right] \cos\left[\frac{2}{\sigma_{0}}\left(1 + \epsilon + \epsilon\ln\frac{k}{a_{0}M_{c}}\right) + \varphi\right] - 2|x|\sigma_{0}\pi(2\epsilon-\delta)\sin\left[\frac{2}{\sigma_{0}}\left(1 + \epsilon + \epsilon\ln\frac{k}{a_{0}M_{c}}\right) + \varphi\right] \right\},$$

$$k^{3}P_{h} = \frac{16H^{2}}{\pi m_{P_{I}}^{2}} \left\{1 - 2(C+1)\epsilon - 2\epsilon\ln\frac{k}{k_{*}} - 2|x|\sigma_{0}\left[1 - 2(C+1)\epsilon - 2\epsilon\ln\frac{k}{k_{*}}\right] \cos\left[\frac{2}{\sigma_{0}}\left(1 + \epsilon + \epsilon\ln\frac{k}{a_{0}M_{c}}\right) + \varphi\right] \right\}$$

$$(6)$$

$$-2|x|\sigma_{0}\pi\epsilon\sin\left[\frac{2}{\sigma_{0}}\left(1+\epsilon+\epsilon\ln\frac{k}{a_{0}M_{c}}\right)+\varphi\right]\right\},$$
(7)

where φ is the argument of the complex number x, i.e. x $\equiv |x|e^{i\varphi}$. The constant *C* is given by $C \equiv \gamma_E + \ln 2 - 2$, γ_E being the Euler constant. The scales k_* is the pivot scale [43,44]. The parameter σ_0 and the scale factor a_0 are evaluated at the time η_0 during inflation which is *a priori* arbitrary but, and this is the important point, does not depend on k. In the following we will choose this time such that k_*/a_0 $=M_{c}$. One sees that we obtain a scale-invariant spectrum plus logarithmic corrections in k the amplitude of which is determined by the slow-roll parameters. In addition, superimposed oscillations coming from the trans-Planckian initial conditions of Eqs. (4) and (5) appear. The magnitude of the trans-Planckian corrections are linear in the parameter σ_0 and their amplitude is given by $|x|\sigma_0$, a result in agreement with Ref. [30]. Let us also remark that the parameter y does not appear at the leading order considered in Eqs. (6) and (7). The wavelength of the oscillations can be expressed as

$$\frac{\Delta k}{k} = \frac{\sigma_0 \pi}{\epsilon},\tag{8}$$

in agreement with Ref. [45]. The presence of the factor |x| in the amplitude of the trans-Planckian corrections plays an important role in what follows. As stressed in Ref. [30], Refs. [27,45,46] assume that |x| = 1. This has the consequence that high frequency waves have necessarily a small amplitude [see Eq. (8)]. The factor |x| allows us to break this degeneracy. As a result the amplitude and the wavelength of the corrections become two independent quantities. The data analysis can then proceed in a larger parameter space. This explains why we can obtain results different from those derived in Ref. [46] without being in contradiction with that paper. However, let us also remark that a coefficient $|x| \neq 1$ implies that the corresponding initial state cannot belong to the class of vacua often considered in previous works as, for instance, the instantaneous Minkowski vacuum state or the initial state considered in Ref. [27]. In this case, and as it will be discussed below, we face the issue of back reaction [37–40]. Finally, let us also notice that the power spectra depend on both parameters ϵ and δ and not only on the parameter ϵ , contrary to some results recently obtained in the literature.

The initial power spectra of Eqs. (6) and (7) are related to the CMB anisotropy through the multipole moments which are in turn defined through the two-point correlation function of the temperature fluctuations. Explicitly, we have

$$\left\langle \frac{\delta T}{T}(\mathbf{e}_1) \frac{\delta T}{T}(\mathbf{e}_2) \right\rangle = \sum_{\ell=2}^{+\infty} \frac{2\ell+1}{4\pi} C_\ell P_\ell(\cos\theta), \qquad (9)$$

where θ is the angle between the two directions \mathbf{e}_1 and \mathbf{e}_2 . The WMAP satellite has also measured the polarization and therefore we will also be interested in the "TE" cross polarization multipole moments C_{ℓ}^{TE} [47]. The (temperature) multipole moments are the sum of the scalar contribution and of the tensor contribution, $C_{\ell} = C_{\ell}^{\rm S} + C_{\ell}^{\rm T}$. From Eqs. (6) and (7) we see that in the context of slow-roll inflation, with or without trans-Planckian corrections, the contribution of gravitational waves cannot be put to zero arbitrarily. Indeed, the ratio of the two types of perturbations is predicted by the form of the power spectra and reads $k^3 P_h / k^3 P_{\ell} = 16\epsilon(1)$ $+\cdots$), where the dots stand for the trans-Planckian corrections. The fact that the trans-Planckian physics modifies the consistency check of inflation was first noticed in Ref. [48]. Finally, we notice that, since we work at first order in the slow-roll parameters, there is no running of the spectral indices.

The derivation of the trans-Planckian corrections in the power spectra (6) and (7) assumes that the backreaction effects are not too important. For consistency, the energy density of the perturbations must be smaller than or equal to that of the inflationary background. This leads to the condition $|x| \le \sqrt{3 \pi m_{pl}}/M_c$, an estimate which is in agreement with that derived in Ref. [30]. In order to put numerics on the above constraint, we can use the large scale approximation of the multipole moments

$$C_{\ell}^{\rm S} \simeq \frac{4\pi}{25} \int_{0}^{+\infty} j_{\ell}^{2}(kr_{\rm lss})k^{3}P_{\zeta}\frac{\mathrm{d}k}{k}, \qquad (10)$$

where j_{ℓ} is a spherical Bessel function of order ℓ and $r_{\rm lss}$ is the distance to the last scattering surface. This approximation is valid for $\ell \leq 10$ and also requires a vanishing cosmological constant with no integrated Sachs-Wolfe effect. Neglecting the logarithmic corrections in the power spectrum gives $\ell(\ell+1)C_{\ell}^{\rm s} \simeq 2H^2/(25\epsilon m_{\rm Pl}^2)$. On the other hand, since the COBE-WMAP normalization is $6T^2C_2^{\rm s} \times 10^{12}/(2\pi) \simeq 10^3$, where $T \simeq 2.72$ K, this implies that $H \simeq m_{\rm Pl} \sqrt{\epsilon} 10^{-4}$. Finally, using the fact that $M_c = H/\sigma_0$, one arrives at

$$|x|\sigma_0 \leq 10^4 \times \frac{\sigma_0^2}{\sqrt{\epsilon}},\tag{11}$$

where, in order to derive an order of magnitude estimate, the unimportant factors of order one have been neglected. It is important to emphasize that the above constraint is only a sufficient condition, but by no means, unless proven otherwise, a necessary condition for the validity of the power spectra calculations.

III. COMPARISON WITH THE CMB DATA

In this section the compatibility of the trans-Planckian models described in the previous section with the WMAP data is studied. More precisely, we now use the trans-Planckian power spectra derived previously to test the idea that the cosmic variance outliers could be due to oscillations in the WMAP data. In order to compute the multipole moments C_{ℓ} and C_{ℓ}^{TE} , we have used a modified version of the CAMB code [49] based on its slow-roll inflation module [50]. Following the analysis of Ref. [8], the parameters space that we consider is h, Ω_b , Ω_{dm} , z_{re} (or τ), ϵ , δ , P_{scalar} and the trans-Planckian parameters σ_0 , x. The parameter h is the dimensionless Hubble constant, Ω_b the amount of baryons, $\Omega_{\rm dm}$ the amount of dark matter and $z_{\rm re}$ the redshift of reionization. P_{scalar} is the normalization of the scalar power spectrum, and as mentioned above, it also fixes the normalization of the gravitational waves. We have restricted ourselves to flat models, i.e. the cosmological constant is given by Ω_{Λ} $=1-\Omega_{dm}-\Omega_{b}$. The choice $\varphi=0$ has been made since we have checked that the value of φ has no real influence for our purpose. Therefore, we deal with a nine-dimensional parameter space. In order to estimate the parameters, we have used Monte Carlo methods implemented in the COSMOMC code [51] with our modified CAMB version, together with the likelihood code developed by the WMAP team [3,2].

We have first checked that, without trans-Planckian effects, i.e. by setting $|x|\sigma_0 = 0$ in the expressions of the scalar and tensor power spectra, the standard results are recovered. The best WMAP fit given in Ref. [14] is well reproduced, as well as the values for the slow-roll parameters derived in Refs. [4,5,52]. Concerning the likelihood computation, by setting the input parameters to the best fit values given in Ref. [14], we obtain $\chi^2 \approx 1430.92$ for 1342 degrees of freedom, also in good agreement with Ref. [14] (see the first line in Table I).

In a second step, we have taken into account the oscillations present in the primordial power spectrum. Roughly speaking, the multipole moments C_{ℓ} are given by the convolution of a spherical Bessel function with the initial power spectrum [see Eq. (10)]. It is therefore not obvious that the oscillations in the primordial spectra will be transferred into oscillations in the multipole moments. As shown in Ref. [53], fine structures in the initial power spectra are strongly broadened and damped by the transfer function. However, the oscillations considered here are not localized at a given momentum scale but are rather spread all over the k space. One may therefore expect constructive interferences to appear at some angular scale ℓ even in presence of the damping mentioned above. From the analytical point of view, the integral in Eq. (10) can be evaluated exactly for the case $2\epsilon = \delta$ (i.e. $n_s = 1$) and this allows us to gain some intuition with regards to the behavior of the trans-Planckian multipole moments. They can be expressed as

$$\ell(\ell+1)C_{\ell}^{S} \approx \frac{2H^{2}}{25\epsilon m_{\rm Pl}^{2}}(1-2\epsilon) \left[1-|x|\sigma_{0}\sqrt{\pi}\ell(\ell+1) \right] \times \Re\left(\frac{\exp\left\{ i\frac{2}{\sigma_{0}} \left[1+\epsilon-\epsilon\ln(a_{0}M_{c}r_{\rm Iss})\right]+i\varphi\right\}}{\left(\ell-i\frac{\epsilon}{\sigma_{0}}\right)\left(\ell+1-i\frac{\epsilon}{\sigma_{0}}\right)} \frac{\Gamma\left(1-i\frac{\epsilon}{\sigma_{0}}\right)\Gamma\left(\ell+i\frac{\epsilon}{\sigma_{0}}\right)}{\Gamma\left(\frac{3}{2}-i\frac{\epsilon}{\sigma_{0}}\right)\Gamma\left(\ell-i\frac{\epsilon}{\sigma_{0}}\right)} \right) \right],$$
(12)

where Γ stands for the Euler's integral of the second kind [55], and with $\ell \leq 10$. Although this equation is not especially illuminating, we can already conclude that because of the presence of the Euler functions with complex arguments, the oscillations are indeed passed to the multipole moments. This is already an important conclusion since this means that the oscillations in the primordial power spectrum are not killed by the convolution. In the limit $\epsilon/\sigma_0 \geq \ell$, the above formula simplifies a lot and reads

$$\ell(\ell+1)C_{\ell}^{S} \approx \frac{2H^{2}}{25\epsilon m_{\rm Pl}^{2}}(1-2\epsilon) \left\{ 1 + \sqrt{\pi} \frac{|x|\sigma_{0}\ell(\ell+1)}{(\epsilon/\sigma_{0})^{5/2}} \times \cos\left[\pi\ell + \frac{2}{\sigma_{0}}\left(1+\epsilon\ln\frac{\epsilon/\sigma_{0}}{a_{0}M_{c}r_{\rm Iss}}\right) + \varphi - \frac{\pi}{4}\right] \right\}.$$
(13)

One sees that, at small ℓ , these oscillations are damped by a factor of $(\epsilon/\sigma_0)^{5/2}$, for a given primordial amplitude $|x|\sigma_0$. Note that at larger ℓ , this effect may be compensated by the factor $\ell(\ell+1)$. Therefore, in practice, we expect the oscillations to appear only at relatively small scales and to be absent at large angular scales. Of course, at large ℓ , or for not too small values of σ_0 , the above equation quickly becomes invalid and an accurate estimation can be made only with the help of numerical calculations.

These computations are not trivial and require the CAMB accuracy to be increased in order to correctly transfer the superimposed oscillations in the power spectra to the multipole moments. Indeed, the CAMB default computation target accuracy of 1% for the scalars is only valid for non-extreme models. Since we precisely consider fine structures in the power spectra, the corresponding models do not enter into this class and modifications in the default values of the CAMB code parameters are therefore required for small values of σ_{0} . Without these modifications (i.e. with the default accuracy), random structures in the multipole moments were found to appear at large scales for models with $\sigma_0 < 10^{-2}$. The modified accuracy of the code has been chosen such that it allows us to treat models with sufficiently small values of $\sigma_{_0}$ (in practice, up to $\sigma_{_0} \!=\! 10^{-4})$ and to avoid prohibitive computation time. Then, the strong damping of the high frequency oscillations is recovered at large scale. In Fig. 1 the difference between the trans-Planckian and inflationary angular power spectra, $C_{\ell}^{\text{TPL}} - C_{\ell}^{\text{WMAP}}$, has been plotted for three different values of σ_0 . As mentioned above, the previous qualitative considerations are recovered: the smaller σ_0 and ℓ , the more damped the oscillations in the angular power spectrum. For values of $\sigma_0 < 10^{-3}$, the remaining oscillations

TABLE I. Best fit parameters from the WMAP data for the standard model of inflation compared to the best fit parameters obtained for the trans-Planckian model. The pivot scale and the time η_0 (see the text) are chosen such that $k_*/a_0 = M_c = 0.01 \text{ Mpc}^{-1}$. The quantities ϵ_1 and ϵ_2 are two different slow-roll parameters, defined in Ref. [54], and used in Ref. [5] to express the observational constraints obtained from the WMAP data. These parameters are linearly related with ϵ and δ .

$ x \sigma_0$	$\sigma_{_0}$	h	$\Omega_{\rm b} h^2$	$\Omega_{\rm dm} h^2$	Ω_Λ	au	$P_{\rm scalar}$	$\boldsymbol{\epsilon}_{1} = \boldsymbol{\epsilon}$	δ	$\epsilon_2 = 2(\epsilon - \delta)$	$n_{\rm s} \equiv 1 - 4\epsilon + 2\delta$	χ^2 /d.o.f.
0	_	0.68	0.023	0.127	0.66	0.11	24.5×10^{-10}	0.001	-0.013	0.028	0.97	1430.92/1342
0.29	1.6×10^{-4}	0.79	0.025	0.103	0.79	0.21	25.2×10^{-10}	0.020	0.061	-0.083	1.04	1415.38/1340

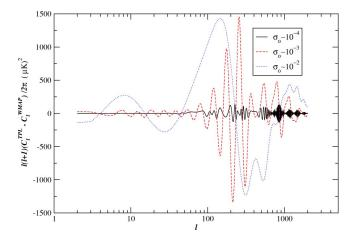


FIG. 1. Difference between the trans-Planckian and the standard inflationary multipole moments, plotted for three values of σ_0 and for an amplitude of $|x|\sigma_0 = 0.3$. A strong damping of the oscillations is observed at large angular scales.

are even washed out at small ℓ and only show up at the rise of the first acoustic peak. We also notice a similar behavior for C_{ℓ}^{TE} (see Fig. 2).

Having checked that the numerical calculations are well under control, one can now move to parameters estimation. The main result of this paper is that, with the oscillations taken into account, it is possible to decrease the χ^2 significantly. The best fit that has been found by COSMOMC and the result of its Markov chains exploration of the parameter space is summarized in Table I. It leads to $\chi^2 \approx 1415.38$ for 1340 degrees of freedom, i.e. $\Delta \chi^2 \approx 15$ compared to the WMAP one. The corresponding multipole moments C_{ℓ} and C_{ℓ}^{TE} together with the WMAP data are represented in the bottom panels of Fig. 2. The reason for such an important improvement of the χ^2 is clear from these figures: the presence of the oscillations allows a better fit of the cosmic variance outliers at small scales.

In order to make this statement more quantitative, the difference between the cumulative χ^2 with and without the oscillations (in this last case this is nothing but the WMAP cumulative χ^2) has been plotted in Fig. 3 as function of the angular scale ℓ .

This permits a direct comparison with the Fig. 4 of Ref. [14]. Clearly, the significant decrease of the χ^2 comes from the outliers around the first acoustic peak which are well fitted by the oscillating component of our initial power spectra. Notice also that the outliers at large scales, $\ell < 50$, cannot be well fitted in this model due to the strong damping described above [see Eq. (13)]. But, as already mentioned several times, this is not a problem since the outliers that

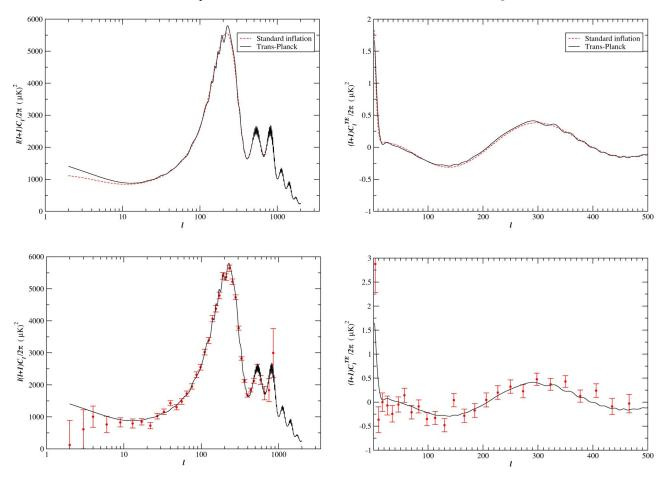


FIG. 2. Top left and right panels: the best fit obtained for trans-Planckian angular TT and TE power spectra compared to the best fit standard inflationary power spectra. Bottom left and right panels: the same best fit trans-Planckian TT and TE power spectra but this time compared to the binned WMAP data [1].

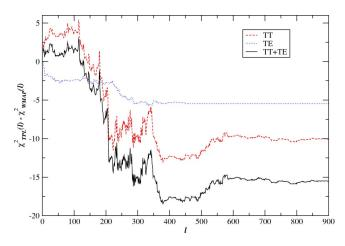


FIG. 3. Cumulative residual $\Delta \chi^2(\ell)$ between the trans-Planckian fit and the WMAP best fit. The contributions stemming from the temperature and the polarization angular power spectra are also plotted. The final $\Delta \chi^2$ improvement is of order 15.

contributes the most to the χ^2 are not located at large scales but around the first acoustic peak.

To conclude this section, let us remark that we have not given confidence values for the best fit model parameters in Table I. This is due to the fact that the high-accuracy CAMB version, which is necessary to obtain physical results when the oscillations are included, takes a few minutes to compute only one model instead of a few seconds in the standard inflationary case. Although minima in the χ^2 hypersurface can be "rapidly" found with COSMOMC, the Markov chains take a much longer time to scan the "one-sigma" neighborhood. In addition, as studied in Ref. [46], the likelihood function looks like a hedgehog in the parameters space forbidding a smooth convergence of the Markov chains around a given χ^2 minimum.

IV. DISCUSSION AND CONCLUSION

Given the previous result, $\Delta \chi^2 \approx 15$, the first question that one may ask is whether the improvement is statistically significant? We have introduced two new parameters, σ_0 and x, and one may wonder whether it was worth it, given the decrease observed in the χ^2 . Indeed, it could just be due to statistical fluctuations in the larger parameters space. Since it is not possible to directly compare the χ^2 of models with different degrees of freedom, i.e. with different number of parameters, we need another reliable statistical test. The *F* test [56] is an efficient tool to deal with this problem. This test works as follows. Given a first fit with n_1 degrees of freedom and with a χ_1^2 and a second fit with $n_2 < n_1$ degrees of freedom and a new $\chi_2^2 < \chi_1^2$, the *F*-test gives the probabil-

ity that the decrease in the χ^2 is only due to statistical fluctuations and not to the fact that the underlying model is actually a better fit. Generally, one considers that the improvement is significant if this probability is less than a few percent. For our case, the *F* probability is $F_{\text{proba}} \approx 0.06\%$.

A possible loophole would be that since the F test is only valid for Gaussian statistics, it could not be applied to the

case at hand since the multipole moments obey a different statistics. However, since our result comes from relatively small scales, the central limit theorem applies and the statistics should not deviate too much from the Gaussian one. Therefore, we expect the *F* test to give a rather fair estimate. Another test has been to check that a spectrum with a different oscillatory pattern, e.g. with a *k* dependence instead of ln *k* in the cosine function, does not provide us with a fit as good as the trans-Planckian one, in the *F*-test sense and for the same amount of computed models with COSMOMC. This is indeed the case since we have found $\Delta \chi^2 \approx 4$ only (with two new parameters) which is not very statistically significant.

Let us now analyze and discuss the result itself in more details. The first remark is that the baryons contribution is standard since we have $\Omega_{\rm b}h^2 \simeq 0.025$. It is therefore compatible with big bang nucleosynthesis even if this is slightly less compatible than the value obtained without oscillations but this difference does not seem to be significant. In the same way, the value of Ω_{dm} is not significantly modified compared to the standard one. The same is true for the energy scale of inflation, i.e. for P_{scalar} . On the other hand, we see that the value of Ω_{Λ} is particularly high, as the values of h and the optical depth. However, this still seems to be admissible, in particular with the SNIa measurements. However, the slowroll parameters differ significantly compared to their standard values [4,5,52] and, as a consequence, the spectral index is modified. This is not surprising and should even be expected: since the trans-Planckian parameters seem to be as statistically significant as the slow-roll ones, their inclusion in the best fit search should have an effect on the determination of the slow-roll parameters. The fact that the best fit cosmological parameters with or without oscillations are not exactly the same illustrates the fact that the determination of these cosmological parameters depends on the shape of the primordial power spectra [57].

Let us now study the trans-Planckian parameters in more details. First of all, we see that the best fit is such that the preferred scale M_{c} is almost four orders of magnitude higher than the Hubble scale during inflation. However, this does not provide us with a measure of M_c since the energy scale of inflation cannot be deduced directly from the data. Nevertheless, a constraint on H has been given in Ref. [5] and leads to $M_{\rm c}/m_{\rm pl} < 0.1$. On the other hand, from Table I one obtains that $4 \times 10^4 \sigma_0^2 / \sqrt{\epsilon} \simeq 10^{-2}$. This means that the trans-Planckian amplitude, $|x|\sigma_0 = 0.29$, is not compatible with the requirement of negligible backreaction effects [see Eq. (11)]. This is certainly a major difficulty not for the presence of oscillations in the multipole moments (since we have proven that this is statistically significant anyway) but rather for the physical interpretation of those oscillations in terms of trans-Planckian physics. At this point, two remarks are in order. First, the previous calculation does not predict what the modifications coming from the inclusion of the backreaction effects are and, in particular, it does not tell that the backreaction effects will modify the power spectra. It just signals when the backreaction effects must be taken into account. Therefore, despite the fact that we are not able to prove it, it could very well be that the backreaction effects do not modify the k dependence of the oscillations (for instance, it could only renormalize the values of the trans-Planckian parameters). Clearly, this is a very difficult technical question since a check of the above speculation would require a calculation at second order in the framework of the relativistic theory of cosmological perturbations with the trans-Planckian effects taken into account. This is beyond the scope of the present paper. Secondly, the physical origin of the oscillations could be different. For instance, in Refs. [58,59], initial power spectra with oscillations were also found but with different physical justifications. In the model of Ref. [58], the presence of the oscillations is due to nonstandard initial conditions in the framework of hybrid inflation, while in Ref. [59] a sudden transition during inflation is involved. Of course, it remains to be proven that a different model could produce an oscillatory pattern similar to the trans-Planckian one but since, on a purely phenomenological level, it seems that the significant increase of the likelihood requires superimposed oscillation in the initial power spectra, this is a question that is certainly worth studying. Let us also signal that a primordial bouncing phase, as described for instance in Ref. [60], may also do the job. Finally, let us note that the main goal of the paper was to study whether the idea that oscillations are present in the WMAP data can be statistically demonstrated and that the trans-Planckian power

spectra used before were just one possible example.

As a conclusion, a word of caution is in order. From the previous considerations it is clear that, in the absence of outliers around the first acoustic peak, there would be no reason, in the *F*-test sense, to include oscillations with a large amplitude (i.e. $|x| \neq 1$) in the power spectra. Therefore, the future WMAP data release will be extremely important to check whether the presence of these outliers is confirmed or if they are just observational artifacts. However, if the last possibility turns out to be true, it is clear that it would still be worth looking for small trans-Planckian effects (i.e. |x|=1) in the future very high-accuracy Planck data and the ideas put forward in the present paper would still be useful for this purpose.

ACKNOWLEDGMENTS

We wish to thank G. Hébrard, A. Lecavelier des Etangs, M. Lemoine, M. Peloso, P. Peter, S. Prunet and B. Revenu for helpful comments and/or a careful reading of the manuscript. We are especially indebted to S. Leach for his help and many enlightening discussions. It is also a pleasure to thank R. Trotta for his useful advice on the CAMB and COS-MOMC armory. We would like to thank the CINES for providing us one year of CPU time on their SGI–O3800 supercomputers.

- [1] C.L. Bennet et al., Astrophys. J., Suppl. Ser. 148, 1 (2003).
- [2] G. Hinshaw et al., Astrophys. J., Suppl. Ser. 148, 135 (2003).
- [3] L. Verde et al., Astrophys. J., Suppl. Ser. 148, 195 (2003).
- [4] H.V. Peiris et al., Astrophys. J., Suppl. Ser. 148, 213 (2003).
- [5] S. Leach and A. Liddle, Phys. Rev. D 68, 123508 (2003).
- [6] G. Efstathiou, Mon. Not. R. Astron. Soc. 343, L95 (2003).
- [7] C. Contaldi, M. Peloso, L. Kofman, and A. Linde, J. Cosmol. Astropart. Phys. 07, 005 (2003).
- [8] J.M. Cline, P. Crotty, and J. Lesgourgues, J. Cosmol. Astropart. Phys. 09, 010 (2003).
- [9] B. Feng and X. Zhang, Phys. Lett. B 570, 145 (2003); B. Feng,
 M. Li, R.-J. Zhand, and X. Zhang, Phys. Rev. D 68, 103511 (2003).
- [10] S. Tsujikawa, R. Maartens, and R.H. Brandenberger, Phys. Lett. B **574**, 141 (2003).
- [11] J.-P. Luminet et al., Nature (London) 425, 593 (2003).
- [12] Q.-G. Huang and M. Li, J. Cosmol. Astropart. Phys. 11, 001 (2003); J. High Energy Phys. 06, 014 (2003).
- [13] G. Efstathiou, Mon. Not. R. Astron. Soc. 346, L26 (2003); 348, 885 (2004).
- [14] D.N. Spergel et al., Astrophys. J., Suppl. Ser. 148, 175 (2003).
- [15] X. Wang, B. Feng, and M. Li, astro-ph/0209242.
- [16] J. Martin and R.H. Brandenberger, Phys. Rev. D 63, 123501 (2001).
- [17] R.H. Brandenberger and J. Martin, Mod. Phys. Lett. A 16, 999 (2001).
- [18] J.C. Niemeyer, Phys. Rev. D 63, 123502 (2001).
- [19] M. Lemoine, M. Lubo, J. Martin, and J.P. Uzan, Phys. Rev. D 65, 023510 (2002).

- [20] A. Kempf, Phys. Rev. D 63, 083514 (2001).
- [21] R. Easther, B.R. Greene, W.H. Kinney, and G. Shiu, Phys. Rev. D 64, 103502 (2001).
- [22] R. Easther, B.R. Greene, W.H. Kinney, and G. Shiu, Phys. Rev. D 67, 063508 (2003).
- [23] A. Kempf and J.C. Niemeyer, Phys. Rev. D 64, 103501 (2001).
- [24] R.H. Brandenberger and P.M. Ho, Phys. Rev. D 66, 023517 (2002).
- [25] S.F. Hassan and M.S. Sloth, Nucl. Phys. B674, 434 (2003).
- [26] F. Lizzi, G. Mangano, G. Miele, and M. Peloso, J. High Energy Phys. 06, 049 (2002).
- [27] U.H. Danielsson, Phys. Rev. D 66, 023511 (2002).
- [28] R. Easther, B.R. Greene, W.H. Kinney, and G. Shiu, Phys. Rev. D 66, 023518 (2002).
- [29] G.L. Alberghi, R. Casadio, and A. Tronconi, Phys. Lett. B 579, 1 (2004).
- [30] C. Armendáriz-Picón and E.A. Lim, J. Cosmol. Astropart. Phys. 12, 006 (2003).
- [31] J. Martin and R.H. Brandenberger, Phys. Rev. D 68, 063513 (2003).
- [32] J. Martin and D.J. Schwarz, Phys. Rev. D 67, 083512 (2003).
- [33] V.F. Mukhanov, H.A. Feldman, and R.H. Brandenberger, Phys. Rep. 215, 203 (1992).
- [34] J. Martin and D.J. Schwarz, Phys. Rev. D 57, 3302 (1997).
- [35] E.D. Stewart and D.H. Lyth, Phys. Lett. B 302, 171 (1993).
- [36] D.J.H. Chung, A. Notari, and A. Riotto, J. Cosmol. Astropart. Phys. 10, 012 (2003).
- [37] T. Banks and L. Mannelli, Phys. Rev. D 67, 065009 (2003).
- [38] M.B. Einhorn and F. Larsen, Phys. Rev. D 67, 024001 (2003).

- [39] N. Kaloper et al., J. High Energy Phys. 11, 037 (2002).
- [40] K. Goldstein and D.A. Lowe, Nucl. Phys. B669, 325 (2003).
- [41] H. Collins, R. Holman, and M.R. Martin, Phys. Rev. D 68, 124012 (2003).
- [42] H. Collins and R. Holman, hep-th/0312143.
- [43] J. Martin and D.J. Schwarz, Phys. Rev. D 62, 103520 (2000).
- [44] J. Martin, A. Riazuelo, and D.J. Schwarz, Astrophys. J. Lett. 543, L99 (2000).
- [45] L. Bergstrom and U.H. Danielsson, J. High Energy Phys. 12, 038 (2002).
- [46] Ø. Elgarøy and S. Hannestad, Phys. Rev. D 68, 123513 (2003).
- [47] A. Kogut et al., Astrophys. J., Suppl. Ser. 148, 161 (2003).
- [48] L. Hui and W. Kinney, Phys. Rev. D 65, 103507 (2002).
- [49] A. Lewis, A. Challinor, and A. Lasenby, Astrophys. J. 538, 473 (2000), http://camb.info.
- [50] S. Leach, http://astronomy.sussex.ac.uk/~sleach/inflation/ camb_inflation.html.
- [51] A. Lewis and S. Bridle, Phys. Rev. D 66, 103511 (2002),

http://cosmologist.info/cosmomc.

- [52] V. Barger, H.-S. Lee, and D. Marfatia, Phys. Lett. B 565, 33 (2003).
- [53] W. Hu and T. Okamoto, Phys. Rev. D 69, 043004 (2004). .
- [54] D.J. Schwarz, C.A. Terrero-Escalante, and A.A. Garcia, Phys. Lett. B 517, 243 (2001).
- [55] I.S. Gradshteyn and I.M. Ryzhik, *Tables of Integrals, Series and Products* (Academic, New York, 1981).
- [56] CETAMA (Commission d'établissement des méthodes d'analyses du Commissariat à l'Énergie Atomique), Statistique Appliquée à l'Exploitation des Mesures" (Masson, Paris, 1986).
- [57] S. Leach, A.R. Liddle, J. Martin, and D.J. Schwarz, Phys. Rev. 66, 023515 (2002).
- [58] C.P. Burgess, J.M. Cline, F. Lemieux, and R. Holman, J. High Energy Phys. 02, 048 (2003).
- [59] N. Kaloper and M. Kaplinghat, Phys. Rev. 68, 123522 (2003).
- [60] J. Martin and P. Peter, Phys. Rev. D 68, 103517 (2003).