

# Quantile-like measures on multi-dimensional distributions of closed sets

Johann Dreo

#### ▶ To cite this version:

Johann Dreo. Quantile-like measures on multi-dimensional distributions of closed sets: Application in stochastic optimization. Doctoral. Innovation, Design, and Engineering, Västerås [Sweden], France. 2023. hal-04110682

HAL Id: hal-04110682

https://hal.science/hal-04110682

Submitted on 30 May 2023

**HAL** is a multi-disciplinary open access archive for the deposit and dissemination of scientific research documents, whether they are published or not. The documents may come from teaching and research institutions in France or abroad, or from public or private research centers.

L'archive ouverte pluridisciplinaire **HAL**, est destinée au dépôt et à la diffusion de documents scientifiques de niveau recherche, publiés ou non, émanant des établissements d'enseignement et de recherche français ou étrangers, des laboratoires publics ou privés.





### **Abstract**

- Algorithm to compute quantiles of 2D (and 3D) distributions.
- Well-founded statistics on top of them.
- Useful for multi-objective optimization problems.
- Example: automated tuning of stochastic optimization solvers.




Figure 3: Projections of the performance front of the D&E method, for a setting of two mutation parameters against two objectives. Right plot shows the superimposition of the 30 performances fronts, left one shows a density estimation with gaussian kernels.

[Dre09]



# Summary





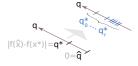




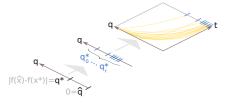
### **Optimization**



#### **Terminal qualities**

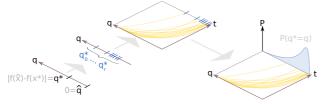


### **Convergence trajectories**



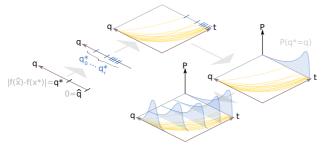


#### **Terminal distributions**



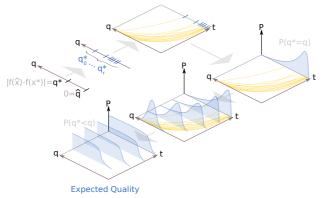


### **Convergence distributions**

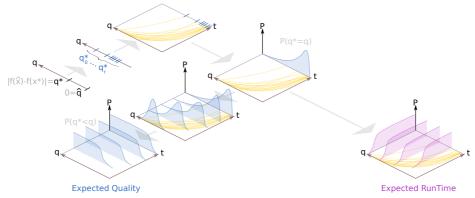




### **Expected Quality ECDF** (BBComp 2015)

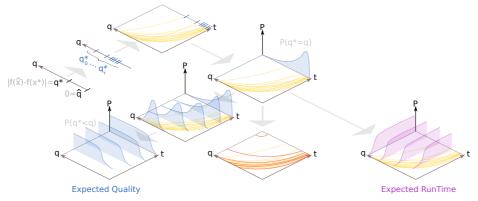


### Expected RunTime ECDF [HAB+16]

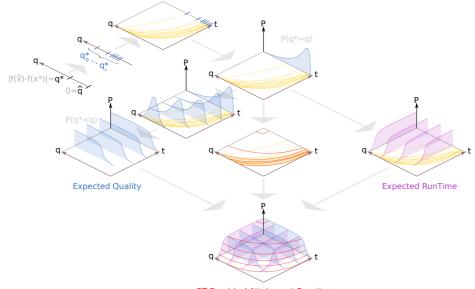




### QT Empirical Attainment Function Levelsets [LIS14]



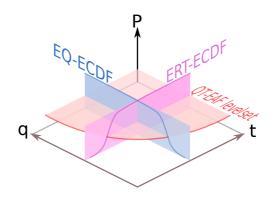







# Quality-Time Empirical Attainment Function

- EQ- and ERT-ECDF are trivialy computed:
  - fix a target quality (resp. time),
  - traverse all runs across time (resp. quality),
  - compute the ratio of better-than-target.
- QT-EAF requires a more complex algorithm [GdFF02].







### **Properties**

#### **Closeness**

- A set of optimization trajectories forms a closed-set.
- Bounded by:
  - optimal solution,  $q \in [0, bound[$ ,
  - time budget,  $t \in [1, budget[,$
  - *P* ∈ [0,1]



### **Properties**

### **Monotony**

- Convergence trajectories are Pareto-optimal.
- Sequence of non-dominated points<sup>a</sup>.

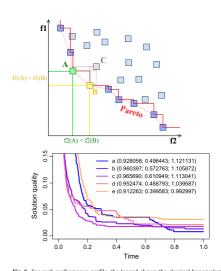


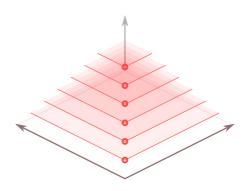
Fig. 6. For each performance profile, the legend shows the classical hypervolume, and the weighted hypervolume variants  $w^{\mathrm{qual}}$  and  $w^{\mathrm{squal}}$ .



<sup>&</sup>lt;sup>a</sup>Example from [LIS14].

#### Levelsets on finite sample

- Computes level sets of the distribution [GdFFH01].
- Which are essentially equivalent to quantiles.
- Because the sample is finite, there is a finite number of levelsets.
- At most r level sets for r input sets.



#### Example (From [LIPS10])




Fig. 9.1: Ten independent outcomes obtained by an SLS algorithm applied to an instance of a biobjective optimization problem. In the right plot, the same outcomes are shown but points belonging to the same run are joined with a line




Fig. 9.3: Three plots of attainment surfaces for 15 (left), 50 (middle), and 200 (right) independent runs of the same algorithm on the same problem instance



#### 2 dimensions

- (Assuming minimization on both axis).
- "Peel" level sets.
- Sweep one axis in increasing values,
- sweep the other in decreasing values.
- Essentially computes incremental Pareto-optimal archives.
- $O(m \log m + nm)$ , m points in n runs (asymptotically optimal).






#### 3 dimensions

- $O(n^2 m \log m)$ , m points in n runs,
- a logarithmic factor worse than the upper bound.
- Output surfaces instead of level sets.








### 2D Empirical Attainment

#### **EAF** and **EAH**

- Two options:
  - EA Function (metric space)
  - EA Histogram (discrete buckets)



### 2D Empirical Attainment

#### **Pros and cons**

- If all level sets are computed, EAF is the true function (given the sample).
- EAH is an approximation (which converges with the discretization)...
- ... but can be computed on log-log scales, for better resolution.

- EAH scales better regarding the number of points...
- ... but require more memory.



### 2D Empirical Attainment

- C++ implementation.
- Within IOHexperimenter https://iohprofiler.github. io/IOHexp/.
- May be ported if needed.





### Statistics for bi-objective problems

#### Why?

- Multi-objective problems:
  - either Pareto-optimal approaches (heavy on user),
  - either objectives aggregation (not good math properties).
  - How to aggregate randomized observations?



### Statistics for bi-objective problems

#### Why?

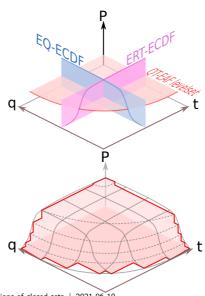
- Multi-objective problems:
  - either Pareto-optimal approaches (heavy on user),
  - either objectives aggregation (not good math properties).
  - How to aggregate randomized observations?
- EA[FH] is a way to aggregate Pareto-optimal fronts.
- One can compute statistics on it.




### Statistics for bi-objective problems

### **Examples**

- Orthogonal partial section statistics:
  - Area Under curves (EQ-ECDF and ERT-ECDF).
  - Attainment surface (EAF).
- Global statistics:
  - Volume under the EAF  $\approx$  sum/mean-like.
  - Volume under a levelset pprox quantile-like.
  - Volume under a subset of levelsets (scaling approximation).
  - Covariance [GdFFH01].









### Example of use

### **Automated design**

- Consider the automated design of an optimization solver as a (meta) bi-ojbective optimization problem [Dre03].
- We want to optimize both quality and time.
- Because we have no clue about budget or target in advance.
- Maximize an average aggregate?
   No.
- Maximize volume under the EAF.

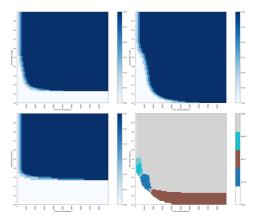


Figure 2: Dominance map for three instances CMA-ES on the BBOB Katsuura Lunacek Bi-Rastrigin function, dimension 50, first instance, with different population sizes (upper-left/blue: default population size, lower-left/eyar. 1/2 times the default, upper-right/brown: 2 times the default). White area shows the domain never attained by any algorithm, while gray area shows the domain attained by at least two algorithms with the same probability and colored area the domain where a single algorithm attain the higher probability.



### Conclusion

#### Recall

- Algorithm to compute quantiles of 2D (and 3D) distributions.
- Well-founded statistics on top of them.
- Useful for multi-objective optimization problems.
- Example: automated tuning of stochastic optimization solvers.



### Conclusion

#### **Perspective**

- Quantify the time/memory/loss compromises.
- Impact of the statistic choice on the optimization sub-problem.
- Use in multi-objective problems.



#### Time for questions

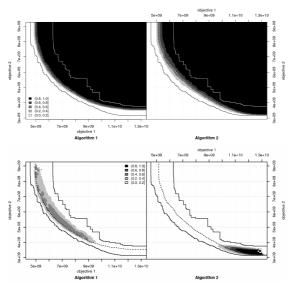
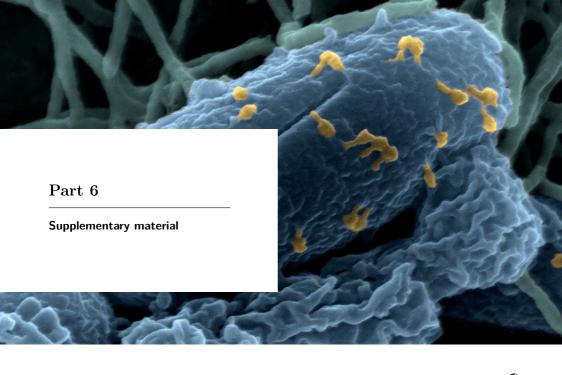


Fig. 4 Visualization of the EAFs associated to the outcomes of two algorithms (top) and the corresponding differences between the EAFs (bottom left: differences in favour of Algorithm 1; bottom right: differences in favour of Algorithm 2). In the top, the gray level encodes the value of the EAF. In the bottom, the gray level encodes the magnitude of the observed difference.





### Bibliography



Johann Dreo.

Adaptation de la métaheuristique des colonies de fourmis pour l'optimisation difficile en variables continues. Application en génie biologique et médical.

Theses, Université Paris XII Val de Marne, December 2003.



Johann Dreo.

Using performance fronts for parameter setting of stochastic metaheuristics.

In Franz Rothlauf, editor, *Genetic and Evolutionary Computation Conference, GECCO 2009, Proceedings, Montreal, Québec, Canada, July 8-12, 2009, Companion Material*, pages 2197–2200. ACM, 2009.



Viviane Grunert da Fonseca and Carlos M. Fonseca.

A link between the multivariate cumulative distribution function and the hitting function for random closed sets.

Statistics & Probability Letters, 57(2):179-182, April 2002.



### Bibliography



Viviane Grunert da Fonseca, Carlos M. Fonseca, and Andreia O. Hall.

Inferential Performance Assessment of Stochastic Optimisers and the Attainment Function.

In Eckart Zitzler, Lothar Thiele, Kalyanmoy Deb, Carlos Artemio Coello Coello, and David Corne, editors, *Evolutionary Multi-Criterion Optimization*, Lecture Notes in Computer Science, pages 213–225, Berlin, Heidelberg, 2001. Springer.



Nikolaus Hansen, Anne Auger, Dimo Brockhoff, Dejan Tušar, and Tea Tušar.

COCO: Performance Assessment.

arXiv:1605.03560 [cs], May 2016.

arXiv: 1605.03560.



### Bibliography



Joshua Knowles.

A summary-attainment-surface plotting method for visualizing the performance of stochastic multiobjective optimizers.

In 5th International Conference on Intelligent Systems Design and Applications (ISDA'05), pages 552–557, September 2005.

ZSCC: 0000142 ISSN: 2164-7151.



Manuel López-Ibáñez, Luís Paquete, and Thomas Stützle.

Exploratory Analysis of Stochastic Local Search Algorithms in Biobjective Optimization.

pages 209-222. Springer, Berlin, Heidelberg, 2010.

ZSCC: NoCitationData[s0].



Manuel López-Ibáñez and Thomas Stützle.

Automatically improving the anytime behaviour of optimisation algorithms.

European Journal of Operational Research, 235(3):569-582, June 2014.



#### Introduction

 Optimization = find the optimum x\* minimizing an objective function f:

$$\hat{\mathbf{x}} = \underset{\mathbf{x} \in X}{\operatorname{arg \, min}} f(\mathbf{x})$$
 IMG

 Randomized search heuristics approximates the optimum:

$$f(x_r^*) \le f(\hat{\mathbf{x}}) + \epsilon$$

#### **Terminal distribution**

 The output distribution of a randomized search heuristic is the probability to reach a given quality target:

$$F(q) = P[0 < Q \le q] =$$

$$\int_0^q \lim_{r \to \infty} P[\exists r \in \mathbb{N}^+ | f(\mathbf{x}_r^*) \le q] dq$$

**IMG** 



#### **Temporal convergence**

Because any solver (should) be quasi-ergodic:

$$P[\mathbf{x}^* = \hat{\mathbf{x}}] > 0$$

• then it (should) converge in a finite time:

$$\lim_{t \to \infty} P[f(\mathbf{x}_t^*) = f(\hat{\mathbf{x}})] = 1$$

• Thus the probability of attaining the target should not decrease over time:

$$F(t) := P[f(\mathbf{x}_t^*) = f(\hat{\mathbf{x}})]$$

$$P[\exists r \in \mathbb{N}^+ | F_r(t-1) \le F_r(t)] > 0$$

Hence the trajectory in objective space of a run is monotonic.



#### **Pareto Optimality**

• We say that  $\mathbf{u}$  dominates  $\mathbf{v}$  ( $\mathbf{u} \prec \mathbf{v}$ ) iff

$$\mathbf{u} \neq \mathbf{v} \wedge q(\mathbf{u}) \leq q(\mathbf{v}) \wedge t(\mathbf{u}) \leq t(\mathbf{v})$$

 The trajectory in objective space being monotonic, all its points are non-dominated, and the set is Pareto-optimal.



#### **QT-EAF**

Given a set of non-dominated sets:

$$X_p = \{(t_1, q_1) \dots (t_m, q_m)\} \setminus \{(t_1, q_1) \dots (t_m, q_m)| \\ \not\equiv (t_a, q_a), (t_a, q_a) \\ \land a \neq b \\ \land (t_a, q_a) \leq (t_b, q_b)\}$$

- Given the indicator function  $I(\cdot): \mathbb{R}^2 \mapsto \{0,1\}$
- The Empirical Attainment Function  $EAF_r(\cdot): \mathbb{R}^2 \mapsto [0,1]$  is:

$$EAF_r(\mathbf{z}) = EAF_r(X_1, \dots, X_r, \mathbf{z}) := \frac{1}{r} \sum_{i=1}^r I(X_i \leq \mathbf{z})$$



#### **QT-EAF** level set

• The *k* level sets *QAL* of the *EAF*:

$$Z_k(\epsilon) = \{ \mathbf{z} \in \mathbb{R}^2 | EAF_r(\mathbf{z}) \ge k \land EAF_r(\mathbf{z} - \epsilon) < k \}$$
$$QAL_k(\mathbf{z}) = \lim_{\epsilon \to 0} Z_k(\epsilon)$$