

High order asymptotic preserving scheme for linear kinetic equations with diffusive scaling

Megala Anandan, Benjamin Boutin, Nicolas Crouseilles

▶ To cite this version:

Megala Anandan, Benjamin Boutin, Nicolas Crouseilles. High order asymptotic preserving scheme for linear kinetic equations with diffusive scaling. 2023. hal-04103000

HAL Id: hal-04103000 https://hal.science/hal-04103000v1

Preprint submitted on 24 May 2023

HAL is a multi-disciplinary open access archive for the deposit and dissemination of scientific research documents, whether they are published or not. The documents may come from teaching and research institutions in France or abroad, or from public or private research centers. L'archive ouverte pluridisciplinaire **HAL**, est destinée au dépôt et à la diffusion de documents scientifiques de niveau recherche, publiés ou non, émanant des établissements d'enseignement et de recherche français ou étrangers, des laboratoires publics ou privés.

1 HIGH ORDER ASYMPTOTIC PRESERVING SCHEME FOR 2 LINEAR KINETIC EQUATIONS WITH DIFFUSIVE SCALING

3

M. ANANDAN^{*}, B. BOUTIN[†], AND N. CROUSEILLES[‡]

Abstract. In this work, high order asymptotic preserving schemes are constructed and analysed 4 for kinetic equations under a diffusive scaling. The framework enables to consider different cases: 5 6 the diffusion equation, the advection-diffusion equation and the presence of inflow boundary conditions. Starting from the micro-macro reformulation of the original kinetic equation, high order time integrators are introduced. This class of numerical schemes enjoys the Asymptotic Preserving (AP) 8 property for arbitrary initial data and degenerates when ϵ goes to zero into a high order scheme which 9 10 is implicit for the diffusion term, which makes it free from the usual diffusion stability condition. The space discretization is also discussed and high order methods are also proposed based on classical 11 finite differences schemes. The Asymptotic Preserving property is analysed and numerical results 12 13 are presented to illustrate the properties of the proposed schemes in different regimes.

14 Key words. collisional kinetic equation, diffusive scaling, high order Runge-Kutta schemes, 15 asymptotic preserving property.

16 **MSC codes.** 82C40, 85A25, 65M06, 65L04, 65L06.

1. Introduction. In this work, we are concerned with the numerical approxima-17 tion of linear kinetic transport equations in a diffusive scaling. Such models are widely 18 used in applications such as rarefied gas dynamics, neutron transport, and radiative 19 transfer. Due to the presence of a small parameter ϵ (which is the normalized mean 20free path of the particles), standard schemes suffer from a severe restriction on the 21 numerical parameters, making the simulations very costly. In the last decades, the 22so-called Asymptotic-Preserving (AP) schemes have been proposed to make possible 23 the numerical passage between the micro and macro scale [14, 15]. Indeed, these AP 24 schemes are uniformly stable and degenerate when $\epsilon \to 0$ to a scheme which is con-25sistent with the asymptotic diffusion model. This makes them very attractive to deal 26with multi-scale phenomena as an alternative to domain decomposition approaches. 27

The goal of this work is to design high order in time AP schemes for collisional 28kinetic equations in the diffusive scaling. Several works can be found in the litera-29 30 ture on this topic [17, 14, 15, 18, 19, 20, 20, 26, 10, 21, 22, 25, 23, 28]. Our work is based on a micro-macro decomposition as introduced in [25] where the unknown f of the stiff kinetic equation is split into an equilibrium part ρ plus a remainder 32 g. A micro-macro model (equivalent to the original kinetic one) satisfied by ρ ad g 33 can be derived. This micro-macro strategy turns out to be the starting point of sev-34 eral numerical approximations in phase space (using particles method, Discontinuous 36 Galerkin method or low rank approximation [6, 5, 13, 11, 12]). In addition, a suitable first order semi-implicit time discretization of the micro-macro model is used as in [25] for which however the asymptotic diffusion equation is solved explicitly. This 38 drawback is overcome following [23, 6, 5] in which the AP scheme degenerates into 39 an implicit treatment of the diffusion equation. This improvement enables to get a 40 41 numerical scheme which is asymptotically free from the usual parabolic condition.

42

2 The derivation of high order in time AP schemes for stiff kinetic problem has

^{*}Indian Institute of Science, C.V. Raman Road, 560012, Bangalore, India (megalaa@iisc.ac.in). [†]Univ Rennes, CNRS, IRMAR UMR 6625, 35000 Rennes, France (benjamin.boutin@univrennes.fr).

[‡]Univ Rennes, CNRS, IRMAR UMR 6625 & centre Inria de l'Université de Rennes (MINGuS) & ENS Rennes, France (nicolas.crouseilles@inria.fr)

43 been performed by several authors [7, 8, 9, 1, 13] using the so-called high order IMEX 44 methods [4, 2, 27]. In this work, a family of high order IMEX schemes is proposed 45 for linear collisional kinetic equations in the diffusive scaling, which degenerates when 46 $\epsilon \to 0$ to a high order IMEX scheme for the diffusion equation. From the first order 47 semi-implicit AP numerical scheme [6], the family of high order schemes proposed in 48 this work is obtained using globally stiffly accurate high order IMEX Runge-Kutta 49 methods, namely type A and type CK [8, 13].

In addition to the standard diffusion scaling, we also consider two other examples that enter in our framework. First, we consider a modification of the collision operator that enables to derive a transport-diffusion asymptotic model [17, 13]. Second, we discuss half moments micro-macro decomposition which naturally incorporates the incoming boundary conditions [24].

Lastly, we address the space discretization in order to get a fully high order solver of the kinetic equation. High order space approximation based on finite difference methods is considered. Staggered or non-staggered strategies are proposed to achieve high order accuracy in space.

The paper is organized as follows. First in Section 2, the kinetic and asymptotic diffusion models are introduced. Then in Section 3, high order time integrators (using globally stiffly accurate IMEX Runge-Kutta temporal discretization) are proposed, and their AP property in the diffusive limit is addressed in Section 4. Section 5 is devoted to the space approximation. In Section 6, we discuss some extensions to other collision operators and to half moments. In Section 7, numerical results are presented, illustrating high order accuracy and the main properties of the schemes.

66 **2.** Kinetic equation, diffusion limit and micro-macro decomposition. 67 In this section, we introduce the kinetic model in the diffusive scaling, and recall the 68 asymptotic limit. Then, the micro-macro decomposition is performed to derive the 69 micro-macro model which serves as a basis for the numerical developments.

2.1. Linear kinetic equation with diffusive scaling. Let $\Omega \subset \mathbb{R}^d$ be the position space and $V \subseteq \mathbb{R}^d$ be the velocity space with measure $d\mu(v)$. We consider the linear kinetic equation with diffusive scaling,

73 (2.1)
$$\partial_t f + \frac{1}{\epsilon} v \cdot \nabla_x f = \frac{1}{\epsilon^2} L f, \quad (t, x, v) \in \mathbb{R}^+ \times \Omega \times V$$

where $f(t, x, v) \in \mathbb{R}$ is the distribution function (depending on time $t \in \mathbb{R}^+$, space $x \in \Omega \subset \mathbb{R}^d$ and velocity $v \in V \subset \mathbb{R}^d$) and $\epsilon > 0$ measures the dimensionless mean free path of particles or the inverse of relaxation time. We consider the initial condition,

77 (2.2)
$$f(0,x,v) = f^{\mathsf{init}}(x,v), \quad (x,v) \in \Omega \times V$$

and boundary conditions are imposed in space. In this work, we will consider periodic boundary conditions or inflow boundary conditions. The linear collision operator Lin (2.1) acts only on the velocity dependence of f, and it relaxes the particles to an equilibrium M(v) which is positive and even. We denote for all velocity dependent distribution functions h,

83 (2.3)
$$\langle h \rangle_V = \frac{\int_V h(v) \, d\mu}{\int_V M(v) \, d\mu}.$$

In particular, we obtain $\langle M \rangle_V = 1$ and $\langle vM \rangle_V = 0$. Further, the operator L is nonpositive and self-adjoint in $L^2(V, M^{-1}d\mu)$, with the following null space and range:

86 (2.4)
$$\mathcal{N}(L) = \{ f : f \in \text{Span}(M) \}, \ \mathcal{R}(L) = (\mathcal{N}(L))^{\perp} = \{ f : \langle f \rangle_{V} = 0 \}.$$

 $\mathbf{2}$

Therefore, L is invertible on $\mathcal{R}(L)$ and we denote its pseudo-inverse by L^{-1} . We also assume that L is invariant under orthogonal transformations of \mathbb{R}^d .

2.2. Diffusion limit. In the limit $\epsilon \to 0$, it is seen from (2.1) that $f \to f_0$ where f_0 belongs to $\mathcal{N}(L)$. Thus, $f_0 = \rho(t, x)M$ where f_0 solves $Lf_0 = 0$ and where the limiting density ρ is the solution of the asymptotic diffusion equation. To derive the diffusion equation, a Chapman-Enskog expansion has to be performed to get $f = f_0 + \epsilon L^{-1}(vM) \cdot \nabla_x \rho + \mathcal{O}(\epsilon^2)$. Integrating with respect to the velocity variable enables to get the diffusion limit

95 (2.5)
$$\partial_t \rho - \nabla_x \cdot (\kappa \nabla_x \rho) = 0 \text{ with } \kappa = -\left\langle v \otimes L^{-1}(vM) \right\rangle_V > 0.$$

2.3. Micro-macro decomposition. In this part, we derive a micro-macro model which is equivalent to (2.1), and this is the model that will be discretized in the next sections. First, we consider the standard micro-macro decomposition of the unknown f [25, 23],

100 (2.6)
$$f = \rho M + g$$
, with $\rho(t, x) = \langle f \rangle_V$ and $\langle g \rangle_V = 0$.

101 We introduce the orthogonal projector Π in $L^2(V, M^{-1}d\mu)$ onto $\mathcal{N}(L)$: $\Pi h = \langle h \rangle_V M$, 102 which will be useful to derive the micro-macro model. Substituting (2.6) into (2.1) 103 and applying successively Π and $(I - \Pi)$ enables to get the micro-macro model satisfied 104 by (ρ, g)

105 (2.7)
$$\partial_t \rho + \frac{1}{\epsilon} \nabla_x \cdot \langle vg \rangle_V = 0,$$

$$\begin{array}{l} 106\\ 107 \end{array} (2.8) \qquad \qquad \partial_t g + \frac{1}{\epsilon} \left(I - \Pi \right) \left(v \cdot \nabla_x g \right) + \frac{1}{\epsilon} v M \cdot \nabla_x \rho = \frac{1}{\epsilon^2} Lg. \end{array}$$

108 Initial conditions for macro and micro equations become

109 (2.9)
$$\rho(0,x) = \rho^{\mathsf{init}}(x) = \langle f^{\mathsf{init}}(x,\cdot) \rangle_{V},$$

$$\lim_{t \to 0} (2.10) \qquad \qquad g(0, x, v) = g^{\mathsf{init}}(x, v) = f^{\mathsf{init}}(x, v) - \rho^{\mathsf{init}}(x)M(v),$$

whereas the boundary conditions for ρ and g become periodic if f is periodic. From the micro part (2.8), a Chapman-Enskog expansion of g can be performed to get

$$g = -\epsilon \left(\epsilon^2 \partial_t - L\right)^{-1} \left(\left(I - \Pi\right) \left(v \cdot \nabla_x g\right) + vM \cdot \nabla_x \rho \right) = \epsilon L^{-1}(vM) \cdot \nabla_x \rho + \mathcal{O}(\epsilon^2)$$

under some suitable smoothness assumptions. Inserting this expression in (2.7) leads to (2.5) in the limit $\epsilon \to 0$.

3. Time integrators. In this part, we present the family of high order time integrators for the micro-macro model (2.7)-(2.8). We will keep the phase space variables continuous to ease the reading. We first recall the first order temporal scheme which leads to the implicit treatment of the asymptotic diffusion model before introducing the high order version.

119 **3.1. First order accurate time integrator.** Given ρ^n, g^n that approximate 120 ρ, g at time $t = n\Delta t$, we obtain the solution ρ^{n+1}, g^{n+1} from the following time 121 integration of (2.7) and (2.8) respectively. We use the following first order implicit-122 explicit (IMEX) strategy to attain the asymptotic preserving property

123 (3.1)
$$\rho^{n+1} = \rho^n - \frac{\Delta t}{\epsilon} \nabla_x \cdot \left\langle v g^{n+1} \right\rangle_V,$$

$$g^{124} \quad (3.2) \qquad g^{n+1} = g^n - \frac{\Delta t}{\epsilon} \left(I - \Pi\right) \left(v \cdot \nabla_x g^n\right) - \frac{\Delta t}{\epsilon} v M \cdot \nabla_x \rho^{n+1} + \frac{\Delta t}{\epsilon^2} L g^{n+1}.$$

Let us observe that this scheme is different from the IMEX strategies employed in [25, 13], due to our implicit treatment of density gradient in micro equation (3.2) and fully implicit treatment of the macro equation. This strategy enables us to get an

129 implicit scheme for diffusion equation in the limit $\epsilon \to 0$.

Although the macro equation is treated in a fully implicit manner, ρ^{n+1} and g^{n+1} can be updated using (3.1) and (3.2) in an explicit manner. From (3.2), we get

132 (3.3)
$$g^{n+1} = \left(\epsilon^2 I - \Delta t L\right)^{-1} \left(\epsilon^2 g^n - \epsilon \Delta t \left(I - \Pi\right) \left(v \cdot \nabla_x g^n\right) - \epsilon \Delta t v M \cdot \nabla_x \rho^{n+1}\right).$$

133 Inserting this in (3.1), we obtain the following implicit scheme for the macro unknown

134
$$\rho^{n+1} = \rho^n - \Delta t \nabla_x \cdot \langle v \left(\epsilon^2 I - \Delta t L \right)^{-1} \left(\epsilon g^n - \Delta t \left(I - \Pi \right) \left(v \cdot \nabla_x g^n \right) - \Delta t v M \cdot \nabla_x \rho^{n+1} \right) \rangle_V,$$

135 or, expressing ρ^{n+1} as quantities at iteration n136

137
$$\rho^{n+1} = \left(I - \Delta t^2 \nabla_x \cdot (\mathcal{D}_{\epsilon,\Delta t} \nabla_x)\right)^{-1} \left(\rho^n - \Delta t \nabla_x \cdot \left\langle v \left(\epsilon^2 I - \Delta t L\right)^{-1} \left(\epsilon g^n - \Delta t \left(I - \Pi\right) \left(v \cdot \nabla_x g^n\right)\right) \right\rangle_V \right)$$
138

140 with $\mathcal{D}_{\epsilon,\Delta t} = \langle v \otimes (\epsilon^2 I - \Delta t L)^{-1} (vM) \rangle_V$. Thanks to this time integrator, ρ^{n+1} can 141 be updated by inverting a diffusion type operator. Following this, g^{n+1} can be found 142 explicitly from the knowledge of ρ^{n+1} . This first order scheme introduced in [23, 6] is 143 the basis of the high order scheme presented below.

3.2. High order accurate time integrators. Following previous works [8, 13,
3], we will consider globally stiffly accurate (GSA) IMEX Runge-Kutta (RK) schemes
to construct high order time integrators for the micro-macro model (2.7) and (2.8).
An IMEX RK scheme is represented using the double Butcher tableau [4, 2]

148 (3.4)
$$\begin{array}{c|c} \tilde{c} & A \\ \hline \tilde{b}^T & \hline b^T \\ \hline b^T \end{array}$$

where $\tilde{A} = (\tilde{a}_{ij})$ and $A = (a_{ij})$ are $s \times s$ matrices which correspond to the explicit and implicit parts of the scheme (A and \tilde{A} respectively are lower triangular and strictly lower triangular matrices). The coefficients \tilde{c} and c are given by $\tilde{c}_i = \sum_{j=1}^{i-1} \tilde{a}_{ij}$, $c_i = \sum_{j=1}^{i} a_{ij}$, and the vectors $\tilde{b} = (\tilde{b}_j)$ and $b = (b_j)$ give quadrature weights that combine the stages. For GSA IMEX RK scheme, we have

154 (3.5)
$$c_s = \tilde{c}_s = 1 \text{ and } a_{sj} = b_j, \ \tilde{a}_{sj} = \tilde{b}_j, \ \forall j \in \{1, 2.., s\}.$$

An IMEX RK method is type A if the matrix A is invertible, and it is type CK if the first row of matrix A has zero entries and the square sub-matrix formed by excluding the first column and row of A is invertible. In the special case where the first column of A has zero entries, the scheme is said to be of type CK-ARS. The reader is referred to [8] for more details. In this work, we employ both type A and CK-ARS schemes.

160 The first order GSA IMEX RK scheme employed in (3.1) and (3.2) follows the type 161 CK-ARS double Butcher tableau (known as ARS(1,1,1)),

We now use the general IMEX RK scheme from (3.4) with GSA property (3.5) for obtaining high order accurate time integration of macro and micro (2.7) and (2.8) respectively. We introduce the following notations in the presentation of our scheme.

166 (3.7)
$$\mathcal{T}h^{(k)} = (I - \Pi) \left(v \cdot \nabla_x h^{(k)} \right),$$

167 (3.8)
$$\mathcal{D}_{\epsilon,\Delta t}^{(j)} = \left\langle v \otimes \left(\epsilon^2 I - a_{jj} \Delta t L\right)^{-1} \left(v M\right) \right\rangle_V,$$

$$\mathcal{I}_{\epsilon,\Delta t}^{(j)} = \left(\epsilon^2 I - a_{jj} \Delta t L\right)^{-1}.$$

170 We will construct high order IMEX RK schemes following the first order guidelines 171 (fully implicit treatment of macro equation, implicit treatment of density gradient and 172 relaxation terms and explicit treatment of transport term in micro equation). Given 173 ρ^n, g^n that approximate ρ, g at time $t = n\Delta t$, we obtain the internal RK stage values 174 $\rho^{(j)}$ and $g^{(j)}, j = 1, \dots, s$ as

175 (3.10)
$$\rho^{(j)} = \rho^n - \sum_{k=1}^j a_{jk} \frac{\Delta t}{\epsilon} \nabla_x \cdot \left\langle v g^{(k)} \right\rangle_V$$

176 (3.11)
$$g^{(j)} = g^n - \sum_{k=1}^{j-1} \tilde{a}_{jk} \frac{\Delta t}{\epsilon} \mathcal{T}g^{(k)} - \sum_{k=1}^j a_{jk} \frac{\Delta t}{\epsilon} vM \cdot \nabla_x \rho^{(k)} + \sum_{k=1}^j a_{jk} \frac{\Delta t}{\epsilon^2} Lg^{(k)},$$

where, as usual, the summation $\sum_{k=1}^{j-1}$ in the explicit term is zero for j=1.

Although the expressions above are implicit, the stage values $\rho^{(1)}$, $g^{(1)}$ can be found in an explicit manner by using the known quantities ρ^n , g^n , and the stage values $\rho^{(j)}$, $g^{(j)}$, $\forall j \in \{2, 3, \dots, s\}$ can be found explicitly from ρ^n , g^n and the previous stage values $\rho^{(l)}$, $g^{(l)}$, $\forall l \in \{1, 2, \dots, j-1\}$. Indeed, proceeding similarly as for the first order scheme, we get the following expression of $g^{(j)}$, $j = 1, \dots, s$ from (3.11), (3.12)

184
$$g^{(j)} = \mathcal{I}_{\epsilon,\Delta t}^{(j)} \left(\epsilon^2 g^n - \epsilon \sum_{k=1}^{j-1} \tilde{a}_{jk} \Delta t \mathcal{T} g^{(k)} - \epsilon \sum_{k=1}^j a_{jk} \Delta t v M \cdot \nabla_x \rho^{(k)} + \sum_{k=1}^{j-1} a_{jk} \Delta t L g^{(k)} \right).$$

185 Further, we write (3.10) by splitting the summation on k as

186
$$\rho^{(j)} = \rho^n - \sum_{k=1}^{j-1} a_{jk} \frac{\Delta t}{\epsilon} \nabla_x \cdot \left\langle vg^{(k)} \right\rangle_V - a_{jj} \frac{\Delta t}{\epsilon} \nabla_x \cdot \left\langle vg^{(j)} \right\rangle_V,$$

and inserting (3.12) in the last term leads to the update of $\rho^{(j)}$ for $j = 1, \ldots, s$

188 (3.13)
$$\rho^{(j)} = \left(I - a_{jj}^2 \Delta t^2 \nabla_x \cdot \left(\mathcal{D}_{\epsilon,\Delta t}^{(j)} \nabla_x\right)\right)^{-1} \left(\rho^n - \sum_{k=1}^{j-1} a_{jk} \frac{\Delta t}{\epsilon} \nabla_x \cdot \left\langle vg^{(k)} \right\rangle_V\right)^{-1}$$

189
$$-a_{jj}\Delta t\nabla_x \cdot \left\langle v\mathcal{I}_{\epsilon,\Delta t}^{(j)} \left(\epsilon g^n - \sum_{k=1}^{j-1} \tilde{a}_{jk}\Delta t\mathcal{T}g^{(k)}\right) \right\rangle$$

190
$$-\sum_{k=1}^{j-1} a_{jk} \Delta t v M \cdot \nabla_x \rho^{(k)} + \frac{1}{\epsilon} \sum_{k=1}^{j-1} a_{jk} \Delta t L g^{(k)} \Big\rangle_V \bigg)$$

where the definition of $\mathcal{T}, \mathcal{D}_{\epsilon,\Delta t}^{(j)}$ and $\mathcal{I}_{\epsilon,\Delta t}^{(j)}$ are given by (3.7)–(3.9). After this reformulation, $\rho^{(j)}$ can be computed from (3.13) by inverting a linear elliptic type problem

This manuscript is for review purposes only.

and following this, $g^{(j)}$ can be found from (3.12). The GSA property in (3.5) guarantees that the solution at $t^{n+1} = (n+1)\Delta t$ is same as the last RK stage values, that is, $\rho^{n+1} = \rho^{(s)}$ and $g^{n+1} = g^{(s)}$.

4. Asymptotic preserving property. In this section, we show that the time integrated scheme (3.13)-(3.12) becomes a consistent scheme for the diffusion equation (2.5) in the limit $\epsilon \to 0$. We will discuss the asymptotic preserving property for both CK-ARS and type A time integrators as performed in [8] for the fluid limit. First, we recall the definition of well-prepared initial data in our context.

DEFINITION 4.1 (Well-prepared initial data). The initial data $\rho(0, x)$ and g(0, x, v)in (2.9) and (2.10) are said to be well-prepared if $g(0, x, v) = O(\epsilon)$.

203 LEMMA 4.2. Assume that ϵ is sufficiently small. Let \tilde{a}_{jk} and a_{jk} be the coefficients 204 of the RK method (3.4) applied to the scheme (3.10)-(3.11). Then, the following holds: 205 1. CK-ARS case: If $a^n = O(\epsilon)$, then $a^{(1)} = a^n = O(\epsilon)$ and

206
$$g^{(j)} = \epsilon L^{-1}(vM) \cdot \nabla_x \rho^{(j)} + O(\epsilon^2), \ \forall j \in \{2, \dots, s\}.$$

207 2. Type A case:
$$g^{(j)} = \epsilon L^{-1}(vM) \cdot \nabla_x \rho^{(j)} + O(\epsilon^2), \ \forall j \in \{1, ..., s\}.$$

208 Proof. Let $j \in \{1, ..., s\}$ such that $a_{jj} \neq 0$. Observe that the operator $\mathcal{I}_{\epsilon,\Delta t}^{(j)}$ 209 defined in (3.9) admits, for small ϵ , the following expansion:

210 (4.1)
$$\mathcal{I}_{\epsilon,\Delta t}^{(j)} = -(a_{jj}\Delta tL)^{-1} + O(\epsilon^2).$$

Consider now an A-type time integrator, so with $a_{jj} \neq 0$ for any $j \in \{1, \ldots, s\}$, and assume $g^n = O(1)$. From (3.12) and the previous expansion, we obtain

²¹³₂₁₄
$$g^{(1)} = -(a_{11}\Delta tL)^{-1} \left[-\epsilon a_{11}\Delta tvM \cdot \nabla_x \rho^{(1)} \right] + O(\epsilon^2) = \epsilon L^{-1}(vM) \cdot \nabla_x \rho^{(1)} + O(\epsilon^2).$$

Now, the proof is performed by induction on $j \in \{2, ..., s\}$ assuming that for any $k \in \{1, ..., j-1\}, g^{(k)} = \epsilon L^{-1}(vM) \cdot \nabla_x \rho^{(k)} + O(\epsilon^2)$. In particular $g^{(k)} = O(\epsilon)$ and the formula (3.12) has therefore the following expansion:

218
$$g^{(j)} = -(a_{jj}\Delta tL)^{-1} \left[O(\epsilon^2) - \epsilon \sum_{k=1}^j a_{jk}\Delta tvM \cdot \nabla_x \rho^{(k)} + \sum_{k=1}^{j-1} a_{jk}\Delta tLg^{(k)} \right] + O(\epsilon^2).$$

Inserting the induction hypothesis in the last sum, most of the terms in the two sums eliminate so that finally $g^{(j)} = \epsilon L^{-1}(vM) \cdot \nabla_x \rho^{(j)} + O(\epsilon^2)$.

The case of a CK-ARS time integrator is slightly different. First $a_{11} = 0$ so that $g^{(1)} = g^n = O(\epsilon)$ by the particular well-prepared assumption. Now $a_{22} \neq 0$ and (3.12) has the following expansion for j = 2:

$$g^{224}_{225} \quad g^{(2)} = -(a_{22}\Delta tL)^{-1} \Big[O(\epsilon^2) - \epsilon a_{22}\Delta tvM \cdot \nabla_x \rho^{(2)} \Big] + O(\epsilon^2) = \epsilon L^{-1}(vM) \cdot \nabla_x \rho^{(2)} + O(\epsilon^2).$$

Again, the proof is by induction on $j \in \{3, ..., s\}$ assuming for any $k \in \{2, ..., j-1\}$, $g^{(k)} = \epsilon L^{-1}(vM) \cdot \nabla_x \rho^{(k)} + O(\epsilon^2)$. The same computation as above is available since $g^{(1)} = O(\epsilon)$. One has (note that $a_{j1} = 0$ for any j so that the sums start at k = 2):

229
$$g^{(j)} = -(a_{jj}\Delta tL)^{-1} \left[O(\epsilon^2) - \epsilon \sum_{k=2}^j a_{jk}\Delta tvM \cdot \nabla_x \rho^{(k)} + \sum_{k=2}^{j-1} a_{jk}\Delta tLg^{(k)} \right] + O(\epsilon^2)$$
239
$$= \epsilon L^{-1}(vM) \cdot \nabla_x \rho^{(j)} + O(\epsilon^2).$$

Due to the GSA property of both time integrators, we have $g^{n+1} = g^{(s)} = \epsilon L^{-1}(vM) \cdot \nabla_x \rho^{(s)} + O(\epsilon^2) = \epsilon L^{-1}(vM) \cdot \nabla_x \rho^{n+1} + O(\epsilon^2)$ for sufficiently small ϵ . Thus, the following are evident from Lemma 4.2:

1. For type CK-ARS, if the initial data is well-prepared (that is, $g^0 = O(\epsilon)$), then $g^n = O(\epsilon), \forall n > 0$.

237 2. For type A, if the initial data is such that $g^0 = O(1)$, then $g^n = O(\epsilon)$, $\forall n > 0$. 238 As observed in [8], the initial data does not need to be well-prepared for type A time 239 integrator, unlike type CK-ARS, to ensure AP property.

THEOREM 4.3. Consider the scheme (3.10)-(3.11) approximating the macro-micro model (2.7)-(2.8), with the RK method (3.4) of type A or of type CK-ARS (with wellprepared initial data $g^0 = O(\epsilon)$). Then in the limit $\epsilon \to 0$, the scheme (3.10)-(3.11) degenerates to the following scheme for the diffusion equation

244 (4.2)
$$\rho^{(j)} = \rho^n + \sum_{k=1}^j a_{jk} \Delta t \nabla_x \cdot \left(\kappa \nabla_x \rho^{(k)} \right), \quad \forall j = 1, \dots, s, \ \kappa = -\left\langle v \otimes L^{-1}(vM) \right\rangle_V.$$

245 Proof. Corresponding to each case (CK-ARS or type A), we have the following: 246 **Type CK-ARS** Assumptions in criterion 1 of Lemma 4.2 are satisfied, and its im-247 plications can be utilised. Hence, inserting $g^{(\ell)} = \epsilon L^{-1}(vM) \cdot \nabla_x \rho^{(\ell)} +$ 248 $O(\epsilon^2), \forall \ell \in \{2, 3, ..., s\}$ into (3.10), we get (recall that $a_{j1} = 0$)

249
$$\rho^{(j)} = \rho^n - \frac{\Delta t}{\epsilon} \sum_{k=2}^j a_{jk} \nabla_x \cdot \left\langle v \epsilon L^{-1}(vM) \cdot \nabla_x \rho^{(k)} \right\rangle_V + O(\epsilon),$$

250
251
$$=\rho^n - \Delta t \sum_{k=2}^J a_{jk} \nabla_x \cdot \left(\left\langle v \otimes L^{-1}(vM) \right\rangle_V \nabla_x \rho^{(k)} \right) + O(\epsilon).$$

Type A Assumptions in criterion 2 of Lemma 4.2 are satisfied, and its implications can be utilised. Hence, inserting $g^{(\ell)} = \epsilon L^{-1}(vM) \cdot \nabla_x \rho^{(\ell)} + O(\epsilon^2), \ \forall \ell \in \{1, 2, .., s\}$ into (3.10), we get the required result by following the same simplification as before. The only difference is that here $\sum_{k=1}^{j}$ instead of $\sum_{k=2}^{j} \Box$

256 Remark 4.4. For type CK-ARS, if the initial data is not well-prepared, computing 257 $g^{(2)}$ from (3.11) involves $\epsilon \frac{\tilde{a}_{21}}{a_{22}} L^{-1} (I - \Pi) (v \cdot \nabla_x g^{(1)})$ which is not of $O(\epsilon^2)$. Thus,

258
$$g^{(2)} = \epsilon \frac{\tilde{a}_{21}}{a_{22}} L^{-1} (I - \Pi) (v \cdot \nabla_x g^{(1)}) + \epsilon L^{-1} (vM) \cdot \nabla_x \rho^{(2)} + O(\epsilon^2),$$

and inserting in the macro equation (3.10) for j = 2 leads to (since $a_{21} = 0$) 260

$$\begin{aligned}
261 \qquad \rho^{(2)} &= \rho^n - \frac{\dot{a}_{21}}{a_{22}} \Delta t \left\langle v \otimes L^{-1} \left((I - \Pi) v \nabla_x^2 g^{(1)} \right) \right\rangle_V \\
&= a_{22} \Delta t \nabla_x \cdot \left(\left\langle v \otimes L^{-1} (vM) \right\rangle_V \nabla_x \rho^{(2)} \right) + O(\epsilon),
\end{aligned}$$

which is not consistent with the diffusion equation. Thus, for CK-ARS, asymptotic consistency cannot be attained if the initial data is not well-prepared.

5. Space and velocity discretization. In this section, we present the spatial (for both non-staggered and staggered grids) and velocity discretization strategies that we employ in our numerical scheme. **5.1. Discrete velocity method.** For the velocity discretization, we will follow the discrete velocity method [16]. Thus, the velocity domain is truncated as $v \in$ $[-v_{\max}, v_{\max}]$, and a uniform mesh is used $v_k = -v_{\max} + k\Delta v$, $k = 1, \ldots, N_v(N_v \in \mathbb{N}^*)$ and $\Delta v = 2v_{\max}/N_v$. Further, f(t, x, v) and M(v) are represented as:

273
$$f_k(t,x) := f(t,x,v_k), \quad M_k := M(v_k) \text{ for } k = 1, \dots, N_v.$$

Then, according to the definitions (2.3) and (2.6), we have for $j = 1, \ldots, N_v$

275
$$\rho(t,x) \approx \frac{\sum_{k=0}^{N_v - 1} f_k \Delta v}{\sum_{k=0}^{N_v - 1} M_k \Delta v} \text{ and } (\Pi f(t,x,v))_j \approx \frac{\sum_{k=0}^{N_v - 1} f_k \Delta v}{\sum_{k=0}^{N_v - 1} M_k \Delta v} M_j.$$

277 For the presentation, we will skip the velocity part to focus on space discretization.

5.2. Space discretization using staggered grid. First, we will consider staggered grid to approximate $g^{(j)}$ and $\rho^{(j)}$ in space following [25]: the two meshes of the space interval [0, 1] are $x_i = i\Delta x$ and $x_{i+1/2} = (i+1/2)\Delta x$ for $i = 0, \ldots, N_x(N_x \in \mathbb{N}^*)$, with $\Delta x = L/N_x$. Periodic boundary conditions will be considered in this section.

The expressions for $g^{(j)}$ and $\rho^{(j)}$ in (3.12)-(3.13) are spatially discretised by considering staggered grid: $\rho^{(j)}$ is stored at x_i ($\rho_i^{(j)} \approx \rho^{(j)}(x_i)$), and $g^{(j)}$ is stored at $x_{i+1/2}$ ($g_{i+1/2}^{(j)}(v) \approx g^{(j)}(x_{i+1/2}, v)$). The term $v \cdot \nabla_x g^{(k)}$ in (3.12) and (3.13) is discretised in an upwind fashion as $v \cdot \nabla_x \approx v^+ \cdot \mathbf{G}_{upw}^- + v^- \cdot \mathbf{G}_{upw}^+$ where $v^{\pm} = (v \pm |v|)/2$, \mathbf{G}_{upw}^{\pm} denote the $N_x \times N_x$ matrices that approximate ∇_x . For instance, the first order version is

288 (5.1)
$$\mathbf{G}_{\mathsf{upw}}^{-} = \frac{1}{\Delta x} \operatorname{circ}([-1,\underline{1}]), \qquad \mathbf{G}_{\mathsf{upw}}^{+} = \frac{1}{\Delta x} \operatorname{circ}([-1,1]),$$

where the notation circ is defined in Appendix A. With these notations, we get

290
$$\left(v\partial_x g^{(j)}\right)_{x_{i+1/2}} \approx v^+ \frac{g_{i+\frac{1}{2}}^{(j)} - g_{i-\frac{1}{2}}^{(j)}}{\Delta x} + v^- \frac{g_{i+\frac{3}{2}}^{(j)} - g_{i+\frac{1}{2}}^{(j)}}{\Delta x} = \left(\left(v^+ \mathbf{G}_{\mathsf{upw}}^- + v^- \mathbf{G}_{\mathsf{upw}}^+\right)g^{(j)}\right)_i,$$

where in the last term, the *i* index has to be understood as the *i*-th component of the vector. Instead of first order upwind discretization, one can also use high order upwind discretizations so that the matrices \mathbf{G}_{upw}^{\pm} will be different. Further, the term $vM \cdot \nabla_x \rho^{(k)}$ in (3.12)-(3.13) and the terms of the form $\nabla_x \cdot \langle (\cdot) \rangle_V$ in (3.13) are discretised using second order central differences as in [25]. In particular, the term $vM \cdot \nabla_x \rho^{(k)}$ is approximated by

297 (5.2)
$$\left(vM\partial_x\rho^{(k)}\right)_{x_{i+1/2}} \approx vM \frac{\rho_{i+1}^{(k)} - \rho_i^{(k)}}{\Delta x} = \left(vM\mathbf{G}_{\mathsf{cen}_g}\rho^{(k)}\right)_i, \ \mathbf{G}_{\mathsf{cen}_g} = \frac{1}{\Delta x}\mathsf{circ}([-1, 1]).$$

298 Finally, the gradient terms $\nabla_x \cdot \langle (\cdot) \rangle_V$ in (3.13) are approximated as follows

299 (5.3)
$$(\partial_x \langle \cdot \rangle_V)_{x_i} = \frac{(\langle \cdot \rangle_V)_{i+1/2} - (\langle \cdot \rangle_V)_{i-1/2}}{\Delta x} = (\mathbf{G}_{\mathsf{cen}_{\rho}} \langle \cdot \rangle_V)_i, \mathbf{G}_{\mathsf{cen}_{\rho}} = \frac{1}{\Delta x} \mathsf{circ}([-1,\underline{1}]).$$

Again, high order centered finite differences methods can be used so that it will give different expressions for $\mathbf{G}_{\operatorname{cen}_{\rho}}$ and $\mathbf{G}_{\operatorname{cen}_{g}}$. Let us remark that the term $\nabla_x \cdot \nabla_x = \nabla_x^2$ in (3.13) is approximated by $\mathbf{G}_{\operatorname{cen}_{\rho}}\mathbf{G}_{\operatorname{cen}_{g}}$, ie $\mathbf{G}_{\operatorname{cen}_{\rho}}\mathbf{G}_{\operatorname{cen}_{g}} = \frac{1}{\Delta x^2}\operatorname{circ}([1, -2, 1])$, which gives the standard second order approximation of the Laplacian. To ease the reading, we present the fully discrete scheme for first order ARS(1, 1, 1)but the generalization to high order can be done using the elements of Section 3

306
$$g^{n+1} = \left(\epsilon^2 I - \Delta t L\right)^{-1} \left(\epsilon^2 g^n - \epsilon \Delta t \left(I - \Pi\right) \left(v^+ \mathbf{G}^-_{\mathsf{upw}} + v^- \mathbf{G}^+_{\mathsf{upw}}\right) g^n - \epsilon \Delta t v M \mathbf{G}_{\mathsf{cen}_g} \rho^{n+1}\right)$$

$$307 \quad \rho^{n+1} = \left(I - \Delta t^{2} \mathbf{G}_{\mathsf{cen}_{\rho}}\left(\left\langle v \otimes \left(\epsilon^{2} I - \Delta t L\right)^{-1} \left(v M\right)\right\rangle_{V} \mathbf{G}_{\mathsf{cen}_{g}}\right)\right) \quad \times \\ 308 \qquad \left(\rho^{n} - \Delta t \mathbf{G}_{\mathsf{cen}_{\rho}}\left\langle v \left(\epsilon^{2} I - \Delta t L\right)^{-1} \left(\epsilon g^{n} - \Delta t \left(I - \Pi\right) \left(\left(v^{+} \mathbf{G}_{\mathsf{upw}}^{-} + v^{-} \mathbf{G}_{\mathsf{upw}}^{+}\right) g^{n}\right)\right)\right\rangle_{V}\right).$$

5.3. Space discretization using non-staggered grid. We also address the case of non-staggered grids which may be more appropriate when high dimensions are considered in space since only one spatial mesh is used: $x_i = i\Delta x$, for $i = 0, 1, ..., N_x$, with $\Delta x = L/N_x$. Let $g^{(j)}$ and $\rho^{(j)}$ in (3.12)-(3.13) $\forall j \in \{1, 2, ..., s\}$ be approximated in space by $g_i^{(j)}(v) \approx g^{(j)}(x_i, v)$ and $\rho_i^{(j)} \approx \rho^{(j)}(x_i)$. The term $v \cdot \nabla_x g^{(k)}$ in (3.12)-(3.13) is discretised in an upwind fashion as $v \cdot \nabla_x = v^+ \mathbf{G}_{upw}^- + v^- \mathbf{G}_{upw}^+$, where $v^{\pm} = (v \pm |v|)/2$. Here, \mathbf{G}_{upw}^{\pm} denote the matrices that represent an upwind approximation of ∇_x . For instance, the definition (5.1) can be used, but also its third order version

317 (5.4)
$$\mathbf{G}_{upw}^{-} = \frac{1}{6\Delta x} \operatorname{circ}([1, -6, \underline{3}, 2]), \quad \mathbf{G}_{upw}^{+} = \frac{1}{6\Delta x} \operatorname{circ}([-2, \underline{-3}, 6, -1]),$$

where circ represents the matrix notation described in Appendix A can be used. The term $vM \cdot \nabla_x \rho^{(k)}$ in (3.12)-(3.13) and the terms of the form $\nabla_x \cdot \langle (\cdot) \rangle_V$ in (3.13) are discretised in central fashion, since these terms act as source in (3.12) and diffusion in (3.13). Here, ∇_x is approximated by central differences as in (5.3) or (5.2) but in the non-staggered case, the same matrix can be used for both terms. As an example, the fourth order central difference produces:

324 (5.5)
$$\mathbf{G}_{cen} = \frac{1}{12\Delta x} \operatorname{circ}([1, -8, \underline{0}, 8, -1])$$

The term $\nabla_x \cdot \nabla_x = \nabla_x^2$ in (3.13) is discretised as the matrices product $\mathbf{G}_{cen}^2 = \mathbf{G}_{cen}\mathbf{G}_{cen}$. Like in the staggered grid case, we present the fully discrete scheme for first order ARS(1, 1, 1) time discretization to ease the reading:

328
$$g^{n+1} = (\epsilon^{2}I - \Delta tL)^{-1} (\epsilon^{2}g^{n} - \epsilon\Delta t (I - \Pi) (v^{+}\mathbf{G}_{\mathsf{upw}}^{-} + v^{-}\mathbf{G}_{\mathsf{upw}}^{+}) g^{n} - \epsilon\Delta tvM\mathbf{G}_{\mathsf{cen}}\rho^{n+1})$$
329
$$\rho^{n+1} = \left(I - \Delta t^{2}\mathbf{G}_{\mathsf{cen}} \left(\left\langle v \otimes \left(\epsilon^{2}I - \Delta tL\right)^{-1} (vM)\right\rangle_{V}\mathbf{G}_{\mathsf{cen}}\right)\right)^{-1} \times \left(\rho^{n} - \Delta t\mathbf{G}_{\mathsf{cen}} \left\langle v \left(\epsilon^{2}I - \Delta tL\right)^{-1} \left(\epsilon g^{n} - \Delta t (I - \Pi) \left(\left(v^{+}\mathbf{G}_{\mathsf{upw}}^{-} + v^{-}\mathbf{G}_{\mathsf{upw}}^{+}\right)g^{n}\right)\right)\right\rangle_{V}\right)$$
330
$$\left(\rho^{n} - \Delta t\mathbf{G}_{\mathsf{cen}} \left\langle v \left(\epsilon^{2}I - \Delta tL\right)^{-1} \left(\epsilon g^{n} - \Delta t (I - \Pi) \left(\left(v^{+}\mathbf{G}_{\mathsf{upw}}^{-} + v^{-}\mathbf{G}_{\mathsf{upw}}^{+}\right)g^{n}\right)\right)\right\rangle_{V}\right)$$

Remark 5.1. We know that the term $\sum_{k=1}^{j} a_{jk} \frac{\Delta t}{\epsilon} \nabla_x \cdot \langle vg^{(k)} \rangle_V$ in (3.10) is split 331 into first j - 1 and last j contributions, and $g^{(j)}$ is substituted for the last j contribution, as in (3.13). The gradient in $\sum_{k=1}^{j-1} a_{jk} \frac{\Delta t}{\epsilon} \nabla_x \cdot \langle vg^{(k)} \rangle_V$ of (3.13) is discretised 332 333 using $\mathbf{G}_{\mathsf{cen}_{\rho}}$. Further, the substitution of $g^{(j)}$ for the last j hints the combination of 334 $\nabla_x \cdot \nabla_x$ as ∇_x^2 for the terms of $g^{(j)}$ involving $\nabla_x g$ and $\nabla_x \rho$. However, if we choose 335 a spatial discretization for ∇_x^2 as $\mathbf{G}_{\mathsf{diff}}$, then these terms will experience $\mathbf{G}_{\mathsf{cen}_a}\mathbf{G}_{\mathsf{cen}_a}$ 336 for the first j-1 contributions and \mathbf{G}_{diff} for the last j contribution of the $\rho^{(j)}$ update 337 338 equation. This disrupts the ODE structure present in RK time discretization, and hence reduction to first order time accuracy was observed numerically. Therefore, 339 in order to retain high order time accuracy, it is important to carry out the space 340 discretization carefully. Hence, we do not introduce a different discretization for ∇_x^2 . 341and we retain $\mathbf{G}_{\mathsf{cen}_{q}}\mathbf{G}_{\mathsf{cen}_{q}}$ even for the last *j* contribution of $\rho^{(j)}$ equation. 342

Remark 5.2. The matrices introduced for spatial discretization do not change the Chapman-Enskog expansion so that the AP property is still true in the fully discrete form. Thus, we have $g^{(k)} = \epsilon L^{-1}(vM)\mathbf{G}_{\mathsf{cen}_g}\rho^{(k)} + O(\epsilon^2)$ for $k \in \{1, \ldots, s\}$ by using type A. For CK-ARS with well-prepared data, we have $g^{(k)} = \epsilon L^{-1}(vM)\mathbf{G}_{\mathsf{cen}_g}\rho^{(k)} + O(\epsilon^2)$ for $k \in \{2, \ldots, s\}$. Inserting this in macro equation, we get the corresponding RK scheme for the diffusion

349 350

$$\rho^{(j)} = \rho^n - \Delta t \sum_{k=1}^{j} a_{jk} \mathbf{G}_{\mathsf{cen}_{\rho}} \left(\left\langle v \otimes L^{-1}(vM) \right\rangle_V \mathbf{G}_{\mathsf{cen}_g} \rho^{(k)} \right) + O(\epsilon).$$

6. Extensions to other collision operator and inflow boundary problems. In this section, we show that our high order AP schemes can be extended to other problems involving advection-diffusion asymptotics and inflow boundaries.

6.1. Advection-diffusion asymptotics. In this part, an advection-diffusion collision operator is considered (see [17, 13]),

356 (6.1)
$$\mathcal{L}f := Lf + \epsilon v M \cdot A \langle f \rangle_V, \quad A \in \mathbb{R}^d, \ |\epsilon A| < 1,$$

where L denotes a collision satisfying the properties listed in Section 2. A famous simple example is $Lf = \langle f \rangle_V M - f$.

Using the notations introduced in Section 2, we can derive the micro-macro model satisfied by $\rho = \langle f \rangle_V$ and $g = f - \rho M$ by applying Π and $I - \Pi$ to (2.1) with collision \mathcal{L} to get the macro and micro equations in this context

362 (6.2)
$$\partial_t \rho + \frac{1}{\epsilon} \nabla_x \cdot \langle vg \rangle_V = 0,$$

363 (6.3)
$$\partial_t g + \frac{1}{\epsilon} \left(I - \Pi \right) \left(v \cdot \nabla_x g \right) + \frac{1}{\epsilon} v M \cdot \nabla_x \rho = \frac{1}{\epsilon^2} Lg + \frac{1}{\epsilon} v M \cdot A\rho.$$

A Chapman-Enskog expansion can be performed to get $g = \epsilon L^{-1}(vM) \cdot \nabla_x \rho - \epsilon L^{-1}(vM) \cdot A\rho + \mathcal{O}(\epsilon^2)$. Inserting this in the macro equation (6.2) enables to obtain an advection-diffusion equation in the limit $\epsilon \to 0$:

367 (6.4)
$$\partial_t \rho + \nabla_x \cdot \left(\left\langle v \otimes L^{-1}(vM) \right\rangle_V \nabla_x \rho \right) - \nabla_x \cdot \left(\left\langle v \otimes L^{-1}(vM) \right\rangle_V A \rho \right) = 0.$$

The goal is to design a uniformly stable high order time integrators for (6.2)-(6.3) so that they degenerate into a high order time integrator for (6.4) as $\epsilon \to 0$. The extension of the schemes introduced in Section 3 will lead to an IMEX discretization of the asymptotic model (6.4), where the advection term is treated explicitly while the diffusion term is implicit.

6.1.1. High order time integrator. In this subsection, we present the discretization of macro and micro equations (6.2)-(6.3). As in Section 3, in the micro equation, we treat $\frac{1}{\epsilon^2} Lg$ implicitly to ensure uniform stability and the additional term $\frac{1}{\epsilon}vM \cdot A\rho$ explicitly since it will be stabilized by the implicit treatment of the stiffest term. Regarding the macro equation and the remaining terms in micro equation, we follow the lines from previous Section 3. We thus obtain the following high order IMEX RK scheme to approximate (6.2)-(6.3)

380 (6.5)
$$\rho^{(j)} = \rho^n - \sum_{k=1}^J a_{jk} \frac{\Delta t}{\epsilon} \nabla_x \cdot \left\langle v g^{(k)} \right\rangle_V,$$

$$\begin{array}{ccc} {}_{381} & (6.6) & g^{(j)} = g^n - \frac{\Delta t}{\epsilon} \Big[\sum_{k=1}^{j-1} \tilde{a}_{jk} \mathcal{T}g^{(k)} + \sum_{k=1}^{j} a_{jk} v M \cdot \nabla_x \rho^{(k)} - \sum_{k=1}^{j} \frac{a_{jk}}{\epsilon} Lg^{(k)} - \sum_{k=1}^{j-1} \tilde{a}_{jk} v M \cdot A\rho^{(k)} \Big] \\ {}_{382} & \end{array}$$

where the coefficients a_{jk} , \tilde{a}_{jk} are given by the Butcher tableaux. As in Section 3, some calculations are required to make the algorithm explicit. First, we have

$$\begin{array}{ll}
386 \quad (6.7) \quad g^{(j)} = \mathcal{I}_{\epsilon,\Delta t}^{(j)} \left(\epsilon^2 g^n - \epsilon \Delta t \Big[\sum_{k=1}^{j-1} \tilde{a}_{jk} \mathcal{T} g^{(k)} + \sum_{k=1}^{j} a_{jk} v M \cdot \nabla_x \rho^{(k)} \\ & -\frac{1}{\epsilon} \sum_{k=1}^{j-1} a_{jk} L g^{(k)} - \sum_{k=1}^{j-1} \tilde{a}_{jk} v M \cdot A \rho^{(k)} \Big] \right), \\
388 \quad & -\frac{1}{\epsilon} \sum_{k=1}^{j-1} a_{jk} L g^{(k)} - \sum_{k=1}^{j-1} \tilde{a}_{jk} v M \cdot A \rho^{(k)} \Big] \right),$$

with $\mathcal{T}g^{(k)} = (I - \Pi) \left(v \cdot \nabla_x g^{(k)} \right)$ and $\mathcal{I}_{\epsilon,\Delta t}^{(j)} = \left(\epsilon^2 I - a_{jj} \Delta t L \right)^{-1}$. Then, $\rho^{(j)}$ is obtained by inserting $g^{(j)}$ given by (6.7) in the macro equation (6.5) to get

391 (6.8)
$$\rho^{(j)} = \left(I - a_{jj}^2 \Delta t^2 \nabla_x \cdot \left(\mathcal{D}_{\epsilon,\Delta t}^{(j)} \nabla_x\right)\right)^{-1} \left(\rho^n - \sum_{k=1}^{j-1} a_{jk} \frac{\Delta t}{\epsilon} \nabla_x \cdot \left\langle vg^{(k)} \right\rangle_V$$

$$392 \qquad -a_{jj}\Delta t\nabla_x \cdot \left\langle v\mathcal{I}_{\epsilon,\Delta t}^{(j)} \left(\epsilon g^n - \sum_{k=1}^{j-1} \tilde{a}_{jk}\Delta t\mathcal{T}g^{(k)} - \sum_{k=1}^{j-1} a_{jk}\Delta tvM \cdot \nabla_x \rho^{(k)} \right. \right.$$

393

385

$$+\frac{1}{\epsilon}\sum_{k=1}^{s}a_{jk}\Delta tLg^{(k)} + \sum_{k=1}^{s}\tilde{a}_{jk}\Delta tvM \cdot A\rho^{(k)}\right)\Big\rangle_{V}\bigg)$$

where $\mathcal{D}_{\epsilon,\Delta t}^{(j)} = \langle v \otimes (\epsilon^2 I - a_{jj} \Delta t L)^{-1} (vM) \rangle_V$. Thus, $\rho^{(j)}$ can be updated by using (6.8) and $g^{(j)}$ can be found explicitly by using (6.7).

6.1.2. Asymptotic preserving property. This part is dedicated to the asymptotic preserving property of the scheme (6.8)-(6.7). We first show the AP property of type A time integrator, and we later remark how this property is true for the CK-ARS time integrator with well-prepared initial data. First we have

400 LEMMA 6.1. If $g^n = O(1)$ and $g^{(k)} = O(\epsilon), \forall k \in \{1, 2, ..., j - 1\}$, then $g^{(j)} = O(\epsilon), \forall j \in \{2, 3, ..., s\}$ for small ϵ . In particular, we have $\forall j \in \{2, 3, ..., s\}$ (6.9)

402
$$g^{(j)} = \epsilon \sum_{k=1}^{j} \frac{a_{jk}}{a_{jj}} L^{-1}(vM) \cdot \nabla_x \rho^{(k)} - \sum_{k=1}^{j-1} \frac{a_{jk}}{a_{jj}} g^{(k)} - \epsilon \sum_{k=1}^{j-1} \frac{\tilde{a}_{jk}}{a_{jj}} L^{-1}(vM) \cdot A \rho^{(k)} + O(\epsilon^2)$$

403 Proof. Plugging in (6.7) the expansion (4.1) of $\mathcal{I}_{\epsilon,\Delta t}^{(j)}$ given by (3.9), along with the 404 assumptions stated in the Lemma, we obtain (6.9) from which we deduce $g^{(j)} = \mathcal{O}(\epsilon)$ 405 for all $j \in \{2, 3, ..., s\}$.

406 Remark 6.2. For type A time integrator, if $g^n = \mathcal{O}(1)$, we have from (6.7):

407
$$g^{(1)} = \epsilon \frac{a_{11}}{a_{11}} v M \cdot \nabla_x \rho^{(1)} + O(\epsilon^2) = O(\epsilon).$$

This satisfies the induction hypothesis in Lemma 6.1. Further, (6.9) holds by omitting $\sum_{k=1}^{j-1}$ terms for j = 1. Thus, (6.9) is true for $j \in \{1, 2, ..., s\}$.

410 Lemma 6.1 enables to get an expansion of $g^{(j)}$ that can be inserted in (6.8) to identify

the time discretization of the asymptotic limit. However, this leads to quite involved calculations which requires to introduce some notations. 413 DEFINITION 6.3. For $j \in \{1, 2, ..., s\}$ and $k_1, m \in \{1, 2, ..., j\}$ we define

414 (6.10)
$$\Pi_{j,k_1}^m = \left\langle v \frac{a_{jk_1}}{a_{k_1k_1}} \left(\mathcal{S}^{k_0} \mathcal{S}^{k_1} \mathcal{S}^{k_2} \dots \mathcal{S}^{k_{m-1}} \right) \left(\mathcal{R}^{k_m} \right) \right\rangle_V,$$

415 *with*

416
$$\mathcal{S}^{k_0} = 1, \qquad \mathcal{S}^{k_l} = \sum_{k_{l+1}=1}^{k_l-1} \frac{a_{k_l k_{l+1}}}{a_{k_{l+1} k_{l+1}}} \text{ for } l \in \{1, 2, ..., m-1\}, \ m \ge 2,$$

417
$$\mathcal{R}^{k_m} = \sum_{k_{m+1}=1}^{k_m} a_{k_m k_{m+1}} L^{-1}(vM) \cdot \nabla_x \rho^{(k_{m+1})} - \sum_{k_{m+1}=1}^{k_m-1} \tilde{a}_{k_m k_{m+1}} L^{-1}(vM) \cdot A \rho^{(k_{m+1})}.$$

419 As usual, we will use the convention $\sum_{j=1}^{q} \equiv 0$ if $q \in \mathbb{Z} \setminus \mathbb{N}$.

420 The term \prod_{j,k_1}^m will be useful in the following study and deserves some remarks: 421 the index m denotes the depth of the embedded sums, j corresponds to the current 422 stage and k_1 corresponds to the indexing over previous stages. We continue with the 423 following lemma which gives an induction relation on \prod_{j,k_1}^m .

424 LEMMA 6.4. For $j \ge 2$, we have

425
$$\Pi_{j,j}^m = \sum_{k_1=1}^{j-1} \Pi_{j,k_1}^{m-1} \text{ for } m \in \{2,3,..,j\}, \text{ and } \Pi_{j,k_1}^j = 0 \text{ for } k_1 \in \{1,2,..,j-1\}.$$

426 Proof. For the first relation, considering $k_1 = j$ (with $j \ge 2$) in (6.10) leads to

427
$$\Pi_{j,j}^{m} = \left\langle v \left(\mathcal{S}^{k_0} \mathcal{S}^j \mathcal{S}^{k_2} \dots \mathcal{S}^{k_{m-1}} \right) \left(\mathcal{R}^{k_m} \right) \right\rangle_V$$

428 since $a_{jj} \neq 0$. Further, since $S^{k_1=j} = \sum_{k_2=1}^{j-1} \frac{a_{jk_2}}{a_{k_2k_2}}$, we get

429
$$\Pi_{j,j}^{m} = \left\langle v \sum_{k_{2}=1}^{j-1} \frac{a_{jk_{2}}}{a_{k_{2}k_{2}}} \left(\mathcal{S}^{k_{0}} \mathcal{S}^{k_{2}} ... \mathcal{S}^{k_{m-1}} \right) \left(\mathcal{R}^{k_{m}} \right) \right\rangle_{V}$$

430 By employing the change of variables as $k_{\ell} \to k_{\ell-1}$ for $\ell \in \{2, 3, ..., m\}$ in the right 431 hand side of above expression, we get

432
$$\Pi_{j,j}^{m} = \left\langle v \sum_{k_{1}=1}^{j-1} \frac{a_{jk_{1}}}{a_{k_{1}k_{1}}} \left(\mathcal{S}^{k_{0}} \mathcal{S}^{k_{1}} \dots \mathcal{S}^{k_{m-2}} \right) \left(\mathcal{R}^{k_{m-1}} \right) \right\rangle_{V}$$

433
$$= \sum_{k_1=1}^{j-1} \left\langle v \frac{a_{jk_1}}{a_{k_1k_1}} \left(\mathcal{S}^{k_0} \mathcal{S}^{k_1} \dots \mathcal{S}^{k_{m-2}} \right) \left(\mathcal{R}^{k_{m-1}} \right) \right\rangle_V = \sum_{k_1=1}^{j-1} \Pi_{j,k_1}^{m-1}$$

434 which proves the first identity.

435 For the second relation, considering m = j in (6.10) leads to

436
$$\Pi_{j,k_1}^j = \left\langle v \frac{a_{jk_1}}{a_{k_1k_1}} \left(\mathcal{S}^{k_0} \mathcal{S}^{k_1} \mathcal{S}^{k_2} \dots \mathcal{S}^{k_{j-1}} \right) \left(\mathcal{R}^{k_j} \right) \right\rangle_V$$

We first prove the relation for j = 2. It is clear from Definition 6.3 that the summation in S^{k_1} goes from $k_2 = 1$ to $k_2 = k_1 - 1$. For $k_1 = 1$, the summation goes to

12

 $k_2 = k_1 - 1 = 0$. Thus, since \mathcal{S}^{k_1} involves \sum_{1}^{0} for $k_1 = 1$, it is zero according to the 439 convention. Hence $\prod_{j,k_1}^j = 0$ for $k_1 = 1$. We now prove the relation for j > 2. From Definition 6.3, it can be seen that the summations in S^{k_1} and S^{k_2} go from $k_2 = 1$ to $k_2 = k_1 - 1$ and $k_3 = 1$ to $k_3 = k_2 - 1$ 440

441

442respectively. Thus, the summation in S^{k_2} can go to atmost $k_3 = k_2 - 1 = (k_1 - 1) - 1 =$ 443

 $k_1 - 2$. Proceeding in this manner, we see that the summation in $\mathcal{S}^{k_{j-1}}$ can go to 444 atmost $k_j = k_1 - (j - 1)$. 445

For $k_1 \in \{1, 2, ..., j-1\}$, $k_j = k_1 - (j-1) \in \mathbb{Z} \setminus \mathbb{N}$ so that $\mathcal{S}^{k_{j-1}} = 0$ and hence $\prod_{j,k_1}^j = 0$ for $k_1 \in \{1, 2, ..., j-1\}$ which ends the proof. 446 447

- Now, we can use the previous Lemma to identify the asymptotic numerical scheme. 448
- LEMMA 6.5. When $\epsilon \to 0$, the numerical scheme (6.5)-(6.6) degenerates into 449

450 (6.11)
$$\rho^{(j)} = \rho^n + \Delta t \sum_{k_1=1}^j \nabla_x \cdot \left(\sum_{\ell=1}^j (-1)^\ell \Pi_{j,k_1}^\ell \right) \quad \text{for } j \in \{1, 2, ..., s\},$$

where \prod_{i,k_1}^{ℓ} is given by Definition 6.3. 451

Proof. We start with the macro equation in (6.5)452

453
$$\rho^{(j)} = \rho^n - \sum_{k_1=1}^j a_{jk_1} \frac{\Delta t}{\epsilon} \nabla_x \cdot \langle vg^{(k_1)} \rangle_V,$$

in which we insert $g^{(k_1)}$ given by (6.9) to get 454

$$455 \quad \rho^{(j)} = \rho^{n} - \Delta t \sum_{k_{1}=1}^{j} \nabla_{x} \cdot \left\langle v \frac{a_{jk_{1}}}{a_{k_{1}k_{1}}} \left(\sum_{k_{2}=1}^{k_{1}} a_{k_{1}k_{2}} L^{-1}(vM) \cdot \nabla_{x} \rho^{(k_{2})} - \sum_{k_{2}=1}^{k_{1}-1} \tilde{a}_{k_{1}k_{2}} L^{-1}(vM) \cdot A \rho^{(k_{2})} \right) \right\rangle_{V}$$

$$456 \qquad + \frac{\Delta t}{\epsilon} \sum_{k_{1}=1}^{j} \nabla_{x} \cdot \left\langle v \frac{a_{jk_{1}}}{a_{k_{1}k_{1}}} \left(\sum_{k_{2}=1}^{k_{1}-1} a_{k_{1}k_{2}} g^{(k_{2})} \right) \right\rangle_{V} + O(\epsilon)$$

$$\frac{j}{\epsilon} \sum_{k_{1}=1}^{j} \left\langle a_{k_{1}k_{1}} \left(\sum_{k_{2}=1}^{k_{2}-1} a_{k_{1}k_{2}} g^{(k_{2})} \right) \right\rangle_{V} + O(\epsilon)$$

457
$$= \rho^{n} - \Delta t \sum_{k_{1}=1}^{J} \nabla_{x} \cdot \left\langle v \frac{a_{jk_{1}}}{a_{k_{1}k_{1}}} \left(\mathcal{S}^{k_{0}} \mathcal{R}^{k_{1}} \right) \right\rangle_{V} + \frac{\Delta t}{\epsilon} \sum_{k_{1}=1}^{J} \nabla_{x} \cdot \left\langle v \frac{a_{jk_{1}}}{a_{k_{1}k_{1}}} \left(\sum_{k_{2}=1}^{L} a_{k_{1}k_{2}} g^{(k_{2})} \right) \right\rangle_{V} + O(\epsilon)$$

458
$$= \rho^n - \Delta t \sum_{k_1=1}^j \nabla_x \cdot \Pi_{j,k_1}^1 + \frac{\Delta t}{\epsilon} \sum_{k_1=1}^j \nabla_x \cdot \left\langle v \frac{a_{jk_1}}{a_{k_1k_1}} \left(\sum_{k_2=1}^{k_1-1} a_{k_1k_2} g^{(k_2)} \right) \right\rangle_V + O(\epsilon).$$

Inserting $g^{(k_2)}$ from (6.9) in the above equation and simplifying as before, we get, 459

$$460 \quad \rho^{(j)} = \rho^n - \Delta t \sum_{k_1=1}^j \nabla_x \cdot \left(\Pi_{j,k_1}^1 - \Pi_{j,k_1}^2 \right) - \frac{\Delta t}{\epsilon} \sum_{k_1=1}^j \nabla_x \cdot \left\langle v \frac{a_{jk_1}}{a_{k_1k_1}} \left(\sum_{k_2=1}^{k_1-1} \frac{a_{k_1k_2}}{a_{k_2k_2}} \sum_{k_3=1}^{k_2-1} a_{k_2k_3} g^{(k_3)} \right) \right\rangle_V + O(\epsilon).$$

П

This manuscript is for review purposes only.

This procedure can be continued (j-1) times to finally get, 461

462
$$\rho^{(j)} = \rho^n + \Delta t \sum_{k_1=1}^j \nabla_x \cdot \left(\sum_{\ell=1}^{j-1} (-1)^\ell \Pi_{j,k_1}^\ell \right)$$

463

$$-(-1)^{j-1}\frac{\Delta t}{\epsilon}\sum_{k_{1}=1}^{j}\nabla_{x}\cdot\left\langle v\frac{a_{jk_{1}}}{a_{k_{1}k_{1}}}\left(\sum_{k_{2}=1}^{k_{1}-1}\frac{a_{k_{1}k_{2}}}{a_{k_{2}k_{2}}}\cdots\sum_{k_{j}-1}^{k_{j}-2-1}\frac{a_{k_{j}-2}k_{j-1}}{a_{k_{j}-1}k_{j-1}}\sum_{k_{j}=1}^{k_{j-1}-1}a_{k_{j-1}k_{j}}g^{(k_{j})}\right)\right\rangle_{V}+O(\epsilon)$$

$$-o^{n}+\Delta t\sum_{k_{j}}^{j}\nabla_{x}\cdot\left(\sum_{k_{j}-1}^{j-1}(-1)^{\ell}\Pi^{\ell}\right)$$

464
$$= \rho^{n} + \Delta t \sum_{k_{1}=1}^{j} \nabla_{x} \cdot \left(\sum_{\ell=1}^{j-1} (-1)^{\ell} \Pi_{j,k_{1}}^{\ell} \right)$$

465
$$-(-1)^{j-1} \frac{\Delta t}{\epsilon} \sum_{k_1=1}^{j} \nabla_x \cdot \left\langle v \frac{a_{jk_1}}{a_{k_1k_1}} \left(\mathcal{S}^{k_0} \mathcal{S}^{k_1} \dots \mathcal{S}^{k_{j-2}} \sum_{k_j=1}^{k_{j-1}-1} a_{k_{j-1}k_j} g^{(k_j)} \right) \right\rangle_V + O(\epsilon).$$

We know from Definition 6.3 that the summations in S^{k_1} and S^{k_2} go from $k_2 = 1$ to 466 $k_2 = k_1 - 1$ and $k_3 = 1$ to $k_3 = k_2 - 1$ respectively. Thus, the summation in \mathcal{S}^{k_2} can go 467 to at most $k_3 = k_2 - 1 = (k_1 - 1) - 1 = k_1 - 2$. Proceeding in this manner, we see that the summations in $\mathcal{S}^{k_{j-2}}$ and $\sum_{k_j=1}^{k_{j-1}-1} a_{k_{j-1}k_j} g^{(k_j)}$ go to at most $k_{j-1} = k_1 - (j-2)$ 468469and $k_i = k_1 - (j - 1)$ respectively. 470

Since the summation in k_1 goes to at most j in the above equation, k_j in the term 471 $\sum_{k_j=1}^{k_{j-1}-1} a_{k_{j-1}k_j} g^{(k_j)} \text{ goes to atmost } k_j = k_1 - (j-1) = j - (j-1) = 1, \text{ and } k_{j-1}$ 472in $\mathcal{S}^{k_{j-2}}$ goes to at most $k_{j-1} = k_1 - (j-2) = j - (j-2) = 2$ and so on. Thus, 473only $k_j = 1$ remains in the last summation so that $\sum_{k_j=1}^{k_{j-1}-1} a_{k_{j-1}k_j} g^{(k_j)} = a_{21}g^{(1)} = \epsilon a_{21}L^{-1}(vM) \cdot \nabla_x \rho^{(1)} + \mathcal{O}(\epsilon^2) = \frac{a_{21}}{a_{11}}\epsilon a_{11}L^{-1}(vM) \cdot \nabla_x \rho^{(1)} + \mathcal{O}(\epsilon^2) = \epsilon \mathcal{S}^{k_{j-1}}\mathcal{R}^{k_j} + \mathcal{O}(\epsilon^2).$ 474475476 Thus, we have

477
$$\rho^{(j)} = \rho^n + \Delta t \sum_{k_1=1}^j \nabla_x \cdot \left(\sum_{\ell=1}^{j-1} (-1)^\ell \Pi_{j,k_1}^\ell \right)$$

 $-(-1)^{j-1}\Delta t \sum_{k_1=1}^{j} \nabla_x \cdot \left\langle v \frac{a_{jk_1}}{a_{k_1k_1}} \left(\mathcal{S}^{k_0} \mathcal{S}^{k_1} \dots \mathcal{S}^{k_{j-1}} \mathcal{R}^{k_j} \right) \right\rangle_V + O(\epsilon)$ 478

479
$$= \rho^n + \Delta t \sum_{k_1=1}^{j} \left[\nabla_x \cdot \left(\sum_{\ell=1}^{j-1} (-1)^\ell \Pi_{j,k_1}^\ell \right) + \nabla_x \cdot \left((-1)^j \Pi_{j,k_1}^j \right) \right] + O(\epsilon).$$

480 We can now prove the asymptotic property of the scheme (6.5)-(6.6).

 $\overline{k=1}$

THEOREM 6.6. When $\epsilon \to 0$, the scheme (6.5)-(6.6) degenerates into 481 482

$$483 \quad (6.12) \quad \rho^{(j)} = \rho^n - \Delta t \sum_{k=1}^j a_{jk} \nabla_x \cdot \left(\left\langle v \otimes L^{-1}(vM) \right\rangle_V \nabla_x \rho^{(k)} \right) \\ + \Delta t \sum_{k=1}^{j-1} \tilde{a}_{jk} \nabla_x \cdot \left(\left\langle v \otimes L^{-1}(vM) \right\rangle_V A \rho^{(k)} \right), \text{ for } j \in \{1, 2, \dots, s\}.$$

Proof. From Lemma 6.5, the asymptotic limit $\epsilon \to 0$ of the macro equation in 486

This manuscript is for review purposes only.

$$487 \quad (6.5) \text{ is } (\text{for } j \in \{1, 2, ..., s\})$$

$$488 \quad \rho^{(j)} = \rho^n + \Delta t \sum_{k_1=1}^j \nabla_x \cdot \left(\sum_{\ell=1}^j (-1)^\ell \Pi_{j,k_1}^\ell\right) = \rho^n + \Delta t \nabla_x \cdot \left(\sum_{\ell=1}^j (-1)^\ell \left(\Pi_{j,j}^\ell + \sum_{k_1=1}^{j-1} \Pi_{j,k_1}^\ell\right)\right)$$

$$489 \qquad = \rho^n + \Delta t \nabla_x \cdot \left(-\Pi_{j,j}^1 + \sum_{\ell=2}^j (-1)^\ell \Pi_{j,j}^\ell + \sum_{\ell=1}^j (-1)^\ell \sum_{k_1=1}^{j-1} \Pi_{j,k_1}^\ell\right).$$

491 Using the recurrence relation given by Lemma 6.4 and a change of indices lead to

492
$$\rho^{(j)} = \rho^{n} + \Delta t \nabla_{x} \cdot \left(-\Pi_{j,j}^{1} + \sum_{\ell=2}^{j} (-1)^{\ell} \sum_{k_{1}=1}^{j-1} \Pi_{j,k_{1}}^{\ell-1} + \sum_{\ell=1}^{j} (-1)^{\ell} \sum_{k_{1}=1}^{j-1} \Pi_{j,k_{1}}^{\ell} \right)$$
493
$$= \rho^{n} + \Delta t \nabla_{x} \cdot \left(-\Pi_{j,j}^{1} - \sum_{\ell=1}^{j-1} (-1)^{\ell} \sum_{k_{1}=1}^{j-1} \Pi_{j,k_{1}}^{\ell} + \sum_{\ell=1}^{j} (-1)^{\ell} \sum_{k_{1}=1}^{j-1} \Pi_{j,k_{1}}^{\ell} \right)$$

493
$$= \rho^{n} + \Delta t \nabla_{x} \cdot \left(-\prod_{j,j}^{i} - \sum_{\ell=1}^{i} (-1)^{\ell} \sum_{k_{1}=1}^{i} \prod_{j,k_{1}}^{\ell} + \sum_{\ell=1}^{i} (-1)^{\ell} \sum_{k_{1}=1}^{i} \right)$$

494
495
$$= \rho^n + \Delta t \nabla_x \cdot \left(-\Pi_{j,j}^1 + (-1)^j \sum_{k_1=1}^{j-1} \Pi_{j,k_1}^j \right).$$

From Lemma 6.4, we have $\sum_{k_1=1}^{j-1} \prod_{j,k_1}^j = 0$, so that from Definition 6.3 we get 496

$$497 \quad \rho^{(j)} = \rho^{n} + \Delta t \nabla_{x} \cdot \left(-\Pi_{j,j}^{1}\right) = \rho^{n} - \Delta t \nabla_{x} \cdot \left(\left\langle v \frac{a_{jj}}{a_{jj}} \mathcal{S}^{k_{0}} \mathcal{R}^{k_{1}=j}\right\rangle_{V}\right)$$

$$498 \qquad = \rho^{n} - \Delta t \nabla_{x} \cdot \left(\left\langle v \left(\sum_{k_{2}=1}^{k_{1}} a_{k_{1}k_{2}} L^{-1}(vM) \cdot \nabla_{x} \rho^{(k_{2})} - \sum_{k_{2}=1}^{k_{1}-1} \tilde{a}_{k_{1}k_{2}} L^{-1}(vM) \cdot A \rho^{(k_{2})}\right)\right\rangle_{V}\right)_{k_{1}=j}$$

$$499 \qquad = \rho^{n} - \Delta t \sum_{k_{2}=1}^{j} a_{jk_{2}} \nabla_{x} \cdot \left(\left\langle v \otimes L^{-1}(vM) \right\rangle_{V} \nabla_{x} \rho^{(k_{2})}\right) + \Delta t \sum_{k_{2}=1}^{j-1} \tilde{a}_{jk_{2}} \nabla_{x} \cdot \left(\left\langle v \otimes L^{-1}(vM) \right\rangle_{V} A \rho^{(k_{2})}\right),$$

which ends the proof. 501

Remark 6.7. For CK-ARS schemes with well-prepared initial data, we obtain 502 $g^{(1)} = g^n = O(\epsilon)$ and $\rho^{(1)} = \rho^n$. The presentation in this section will apply for 503CK-ARS from the second RK stage onwards. For instance, Definition 6.3 applies for 504 CK-ARS with the following change in indexes: $j \in \{2, 3, .., s\}, k_1, m \in \{2, 3, .., j\}$ and 505all the summations involved start from 2 instead of 1 since $a_{11} = 0$. The lemmas and 506507 theorems that follow also undergo the corresponding change in indexes, and the AP property for CK-ARS can be observed for $j \in \{2, 3, ..., s\}$. 508

Remark 6.8. Upon incorporating the spatial matrices corresponding to staggered 509grid in place of the continuous gradient operator, we obtain in the limit $\epsilon \to 0$, 510511

512 (6.13)
$$\rho^{(j)} = \left(I + a_{jj}\Delta t \mathbf{G}_{\mathsf{cen}_{\rho}} \left(\left\langle v \otimes L^{-1}(vM) \right\rangle_{V} \mathbf{G}_{\mathsf{cen}_{g}}\right)\right)^{-1} \times \left(\rho^{n} - \sum_{j=1}^{j-1} a_{jk}\Delta t \mathbf{G}_{\mathsf{cen}_{\rho}} \left(\left\langle v \otimes L^{-1}(vM) \right\rangle_{V} \mathbf{G}_{\mathsf{cen}_{g}} \rho^{(k)}\right)\right)$$

107

$$\left(\rho^{n} - \sum_{k=1}^{j} a_{jk} \Delta t \mathbf{G}_{\mathsf{cen}_{\rho}}\left(\left\langle v \otimes L^{-1}(vM) \right\rangle_{V} \mathbf{G}_{\mathsf{cen}_{g}} \rho^{(\kappa)}\right)\right)$$

514
515
$$+\sum_{k=1}^{j-1} \tilde{a}_{jk} \Delta t \mathbf{G}_{\mathsf{cen}_{\rho}} \left(\left\langle v \otimes L^{-1}(vM) \right\rangle_{V} \mathbf{G}_{avg_{g}} A \rho^{(k)} \right) \right).$$

The matrices $\mathbf{G}_{cen_{\rho}}$, $\mathbf{G}_{cen_{g}}$ are given in subsection 5.2 and $\mathbf{G}_{avg_{g}} = \frac{1}{2} \operatorname{circ}([\underline{1}, 1])$. Thus, $A(\rho^{(k)})_{x_{i+1/2}} = \frac{1}{2}A(\rho_{i+1}^{(k)} + \rho_{i}^{(k)}) = (\mathbf{G}_{avg_{g}}A\rho^{(k)})_{i}$. This results in a central discretization of the advection term in the macro equation. Thus, we obtain a consistent internal RK stage approximation of the advection-diffusion equation in the limit $\epsilon \to 0$.

520 **6.2. Inflow Boundaries.** So far, periodic boundary conditions were considered. 521 In this part, we consider inflow boundary conditions for f solution to (2.1)

522 (6.14)
$$f(t, x, v) = f_b(t, x, v), \quad (x, v) \in \partial\Omega \times V \text{ such that } v \cdot n(x) < 0, \quad \forall t, t < 0 \leq 0$$

where f_b is a given function and n(x) denotes the unitary outgoing normal vector to $\partial\Omega$. As mentioned in [25, 24], such boundary conditions cannot be adapted naturally to the standard micro-macro unknown $\rho(t, x)$ and g(t, x, v) solution to (2.6). To overcome this drawback, another micro-macro decomposition is introduced in [24]

527 (6.15)
$$f = \overline{\rho}M + \overline{g}, \ \overline{\rho}(t,x) = \langle f(t,x,\cdot) \rangle_{V_{-}}, \ \langle \overline{g}(t,x,\cdot) \rangle_{V_{-}} = 0, \ \langle f \rangle_{V_{-}} = \frac{\int_{V_{-}} f d\mu}{\int_{V_{-}} M d\mu},$$

528 where the velocity domain V_{-} is defined by

529 (6.16)
$$V_{-}(x) = \{ v \in V, \omega(x, v) < 0 \}, \quad V_{+}(x) = V \setminus V_{-}(x).$$

The function $\omega(x, v)$ extends $v \cdot n(x)$ in the interior of domain. Some examples of $\omega(x, v)$ for different geometries are provided in [24]. It can be seen that the boundary conditions for $\overline{\rho}(t, x)$ and $\overline{g}(t, x, v)$ can be evaluated from the inflow boundary condition in (6.14). Indeed, for $(x, v) \in \partial\Omega \times V$ such that $v \cdot n(x) < 0, \forall t$, we define

534 (6.17)
$$\overline{\rho}_b(t,x) = \langle f_b(t,x,\cdot) \rangle_{V_-}, \ \overline{g}_b(t,x,v) = f_b(t,x,v) - \overline{\rho}_b(t,x) M(v).$$

The derivation of the micro-macro model needs to be adapted to this decomposition. The projector Π^- is defined as $\Pi^- h = \langle h \rangle_{V_-} M$. Then, substituting (6.15) into (2.1) and applying Π^- and $I - \Pi^-$ enable to get the macro and micro equations:

538 (6.18)
$$\partial_t \overline{\rho} + \frac{1}{\epsilon} \langle vM \rangle_{V_-} \cdot \nabla_x \overline{\rho} + \frac{1}{\epsilon} \nabla_x \cdot \langle v\overline{g} \rangle_{V_-} = \frac{1}{\epsilon^2} \langle L\overline{g} \rangle_{V_-} ,$$

$$\begin{array}{l} 539\\540 \end{array} \quad (6.19) \qquad \partial_t \overline{g} + \frac{1}{\epsilon} \left(I - \Pi^- \right) \left(v \cdot \nabla_x \overline{g} \right) + \frac{1}{\epsilon} \left(I - \Pi^- \right) v M \cdot \nabla_x \overline{\rho} = \frac{1}{\epsilon^2} \tilde{L} \overline{g}$$

where $\tilde{L} = (I - \Pi^{-}) L$. Moreover, it can be seen that $\tilde{L} = (I - \Pi^{-}) L (I - \Pi^{-}) = (I - \Pi^{-}) L (I - \Pi)$ since $\Pi^{-}h, \Pi h \in \mathcal{N}(L), \forall h$.

The macro equation (6.18) turns out to be more complicated than the one obtained for standard micro-macro decomposition. It can be made simpler by using $\rho = \overline{\rho} + \langle \overline{g} \rangle_V$, $f = \rho M - \langle \overline{g} \rangle_V M + \overline{g}$, obtained from the decompositions (2.6) and (6.15). Applying Π to (2.1) instead of Π^- , we obtain the simpler macro equation,

547 (6.20)
$$\partial_t \rho + \frac{1}{\epsilon} \nabla_x \cdot \langle v \overline{g} \rangle_V = 0,$$

and the micro-macro system that we will consider in the sequel is (6.19)-(6.20).

This manuscript is for review purposes only.

6.2.1. Numerical scheme. In this part, we present the fully discretized scheme to approximate (6.19)-(6.20). The boundary conditions on $\overline{\rho}_b$ and \overline{g}_b in (6.17) will be utilised along with the relation $\rho = \overline{\rho} + \langle \overline{g} \rangle_V$ that allows to link ρ and $\overline{\rho}$ in the interior of the domain. We will use a staggered grid in space following [24] and a high order scheme in time, following the strategy developed previously. To ease the reading, only the first order version will be presented.

First, we present the space approximation based on a staggered grid. Let us consider the space interval [0, L] with two grids: $x_i = i\Delta x$ and $x_{i+1/2} = (i + 1/2)\Delta x$, $\Delta x = <math>L/(N_x - 1)$. The 'interior' variables such as $\rho, \overline{\rho}$ are stored at grid points x_i with $i = 1, \ldots, N_x - 2$) and \overline{g} is stored at $i + 1/2 = 1/2, \cdots, N_x - 3/2$. We also use the variable $\overline{g}_{cl} = \overline{g} \cup \overline{g}_b \in \mathbb{R}^{N_x+1}$. The whole domain including boundary will be considered for the micro unknown \overline{g} so that the components of \overline{g}_{cl} correspond to the grid indices $i + 1/2 = -1/2, \cdots, N_x - 1/2$. The matrices corresponding to spatial operators are given by

563 (6.21)
$$\mathbf{B}_{upw}^{-} = \frac{1}{\Delta x} \operatorname{circ}([\underline{-1}, 1])_{(N_x - 1) \times (N_x + 1)}, \mathbf{B}_{upw}^{+} = \frac{1}{\Delta x} \operatorname{circ}([\underline{0}, -1, 1])_{(N_x - 1) \times (N_x + 1)}, \mathbf{B}_{upw}^{+} = \frac{1}{\Delta x} \operatorname{circ}([\underline{0}, -1, 1])_{(N_x - 1) \times (N_x + 1)}, \mathbf{B}_{upw}^{+} = \frac{1}{\Delta x} \operatorname{circ}([\underline{0}, -1, 1])_{(N_x - 1) \times (N_x + 1)}, \mathbf{B}_{upw}^{+} = \frac{1}{\Delta x} \operatorname{circ}([\underline{0}, -1, 1])_{(N_x - 1) \times (N_x + 1)}, \mathbf{B}_{upw}^{+} = \frac{1}{\Delta x} \operatorname{circ}([\underline{0}, -1, 1])_{(N_x - 1) \times (N_x + 1)}, \mathbf{B}_{upw}^{+} = \frac{1}{\Delta x} \operatorname{circ}([\underline{0}, -1, 1])_{(N_x - 1) \times (N_x + 1)}, \mathbf{B}_{upw}^{+} = \frac{1}{\Delta x} \operatorname{circ}([\underline{0}, -1, 1])_{(N_x - 1) \times (N_x + 1)}, \mathbf{B}_{upw}^{+} = \frac{1}{\Delta x} \operatorname{circ}([\underline{0}, -1, 1])_{(N_x - 1) \times (N_x + 1)}, \mathbf{B}_{upw}^{+} = \frac{1}{\Delta x} \operatorname{circ}([\underline{0}, -1, 1])_{(N_x - 1) \times (N_x + 1)}, \mathbf{B}_{upw}^{+} = \frac{1}{\Delta x} \operatorname{circ}([\underline{0}, -1, 1])_{(N_x - 1) \times (N_x + 1)}, \mathbf{B}_{upw}^{+} = \frac{1}{\Delta x} \operatorname{circ}([\underline{0}, -1, 1])_{(N_x - 1) \times (N_x + 1)}, \mathbf{B}_{upw}^{+} = \frac{1}{\Delta x} \operatorname{circ}([\underline{0}, -1, 1])_{(N_x - 1) \times (N_x + 1)}, \mathbf{B}_{upw}^{+} = \frac{1}{\Delta x} \operatorname{circ}([\underline{0}, -1, 1])_{(N_x - 1) \times (N_x + 1)}, \mathbf{B}_{upw}^{+} = \frac{1}{\Delta x} \operatorname{circ}([\underline{0}, -1, 1])_{(N_x - 1) \times (N_x + 1)}, \mathbf{B}_{upw}^{+} = \frac{1}{\Delta x} \operatorname{circ}([\underline{0}, -1, 1])_{(N_x - 1) \times (N_x + 1)}, \mathbf{B}_{upw}^{+} = \frac{1}{\Delta x} \operatorname{circ}([\underline{0}, -1, 1])_{(N_x - 1) \times (N_x + 1)}, \mathbf{B}_{upw}^{+} = \frac{1}{\Delta x} \operatorname{circ}([\underline{0}, -1, 1])_{(N_x - 1) \times (N_x + 1)}, \mathbf{B}_{upw}^{+} = \frac{1}{\Delta x} \operatorname{circ}([\underline{0}, -1, 1])_{(N_x - 1) \times (N_x + 1)}, \mathbf{B}_{upw}^{+} = \frac{1}{\Delta x} \operatorname{circ}([\underline{0}, -1, 1])_{(N_x - 1) \times (N_x + 1)}, \mathbf{B}_{upw}^{+} = \frac{1}{\Delta x} \operatorname{circ}([\underline{0}, -1, 1])_{(N_x - 1) \times (N_x + 1)}, \mathbf{B}_{upw}^{+} = \frac{1}{\Delta x} \operatorname{circ}([\underline{0}, -1, 1])_{(N_x - 1) \times (N_x + 1)}, \mathbf{B}_{upw}^{+} = \frac{1}{\Delta x} \operatorname{circ}([\underline{0}, -1, 1])_{(N_x - 1) \times (N_x + 1)}, \mathbf{B}_{upw}^{+} = \frac{1}{\Delta x} \operatorname{circ}([\underline{0}, -1, 1])_{(N_x - 1) \times (N_x + 1)}, \mathbf{B}_{upw}^{+} = \frac{1}{\Delta x} \operatorname{circ}([\underline{0}, -1, 1])_{(N_x - 1) \times (N_x + 1)}, \mathbf{B}_{upw}^{+} = \frac{1}{\Delta x} \operatorname{circ}([\underline{0}, -1, 1])_{(N_x - 1) \times (N_x + 1)}, \mathbf{B}_{upw}^{+} = \frac{1}{\Delta x} \operatorname{circ}([\underline{0}, -1, 1])_{(N_x - 1) \times (N_x + 1)}, \mathbf{B}_{upw}^$$

564 (6.22)
$$\mathbf{B}_{\operatorname{cen}_{\rho}} = \frac{1}{\Delta x} \operatorname{circ}([-1,1])_{(N_x-2)\times(N_x-1)}, \ \mathbf{B}_{\operatorname{avg}} = \frac{1}{2} \operatorname{circ}([1,1])_{(N_x-2)\times(N_x-1)},$$

565 (6.23)
$$\mathbf{B}_{\mathsf{cen}_g} = \frac{1}{\Delta x} \mathsf{circ}_{\mathsf{b}}([-1,\underline{1}])_{(N_x-1)\times(N_x-2)}$$

The circ_b definition is presented in Appendix A. Further, we also introduce a vector containing the boundary values of $\overline{\rho}$ as $\overline{\rho}_{bd} = \frac{1}{\Delta x} \left[-\overline{\rho}_{b_{i=0}}, 0, 0, ..., 0, \overline{\rho}_{b_{i=N_x-1}} \right]_{(N_x-1)\times 1}^T$. We now present our scheme by using this matrix notation. For simplicity, we assume that $\overline{\rho}_{bd}$ is time invariant. We also use the following notations:

570
$$\overline{\mathcal{T}}h = (I - \Pi^{-}) \left(v^{+} \mathbf{B}_{upw}^{-} + v^{-} \mathbf{B}_{upw}^{+} \right) h, \overline{\mathcal{D}}_{\epsilon,\Delta t} = \left\langle v \left(\epsilon^{2} I - \Delta t \tilde{L} \right)^{-1} \Delta t \left(I - \Pi^{-} \right) (vM) \right\rangle_{V},$$

572
$$\overline{\mathcal{E}}_{\epsilon,\Delta t} = \left\langle \left(\epsilon^{2} I - \Delta t \tilde{L} \right)^{-1} \Delta t \left(I - \Pi^{-} \right) (vM) \right\rangle_{V}, \quad \overline{\mathcal{I}}_{\epsilon,\Delta t} = \left(\epsilon^{2} I - \Delta t \tilde{L} \right)^{-1}, \quad \overline{\mathcal{J}} = \left(I - \Pi^{-} \right) (vM).$$

573 The micro equation (6.19) is discretised in time as in the previous (periodic) case

574 (6.24)
$$\overline{g}^{n+1} = \overline{\mathcal{I}}_{\epsilon,\Delta t} \left(\epsilon^2 \overline{g}^n - \epsilon \Delta t \overline{\mathcal{T}} \overline{g}^n_{cl} - \epsilon \Delta t \overline{\mathcal{J}} \mathbf{B}_{\mathsf{cen}_g} \overline{\rho}^{n+1} - \epsilon \Delta t \overline{\mathcal{J}} \overline{\rho}_{bd} \right),$$

575 and for the macro equation (6.20), we obtain

576
$$\frac{\rho^{n+1} - \rho^n}{\Delta t} + \frac{1}{\epsilon} \left\langle v \mathbf{B}_{\mathsf{cen}_{\rho}} \overline{g}^{n+1} \right\rangle_V = 0$$

577 Substituting \overline{g}^{n+1} in the above equation, we get

578 (6.25)
$$\rho^{n+1} = \rho^n - \Delta t \mathbf{B}_{\mathsf{cen}_{\rho}} \left\langle v \overline{\mathcal{I}}_{\epsilon,\Delta t} \left(\epsilon \overline{g}^n - \Delta t \overline{\mathcal{T}} \overline{g}_{cl}^n - \Delta t \overline{\mathcal{J}} \mathbf{B}_{\mathsf{cen}_{g}} \overline{\rho}^{n+1} - \Delta t \overline{\mathcal{J}} \overline{\rho}_{bd} \right) \right\rangle_V.$$

579 In index notation, we use $\rho_i^{n+1} = \overline{\rho}_i^{n+1} + \frac{1}{2} \langle \overline{g}_{i-1/2}^{n+1} + \overline{g}_{i+1/2}^{n+1} \rangle_V$ (since $\rho = \overline{\rho} + \langle \overline{g} \rangle_V$) to 580 match the two grids. In matrix notation, this becomes $\rho^{n+1} = \overline{\rho}^{n+1} + \mathbf{B}_{avg} \langle \overline{g}^{n+1} \rangle_V$ 581 with \mathbf{B}_{avg} given by (6.22). Substituting this into the above equation and inserting the 582 expression for \overline{g}^{n+1} into $\mathbf{B}_{avg} \langle \overline{g}^{n+1} \rangle_V$ enable to update the interior macro unknown 583

584 (6.26)
$$\overline{\rho}^{n+1} = \left(I - \epsilon \mathbf{B}_{\mathsf{avg}}\left(\overline{\mathcal{E}}_{\epsilon,\Delta t}\mathbf{B}_{\mathsf{cen}_g}\right) - \Delta t \mathbf{B}_{\mathsf{cen}_\rho}\left(\overline{\mathcal{D}}_{\epsilon,\Delta t}\mathbf{B}_{\mathsf{cen}_g}\right)\right)^{-1} \times \left(\rho^n - \mathbf{B}_{\mathsf{avg}}\left\langle\overline{\mathcal{I}}_{\epsilon,\Delta t}\left(\epsilon^2 \overline{g}^n - \epsilon \Delta t \overline{\mathcal{T}} \overline{g}^n_{cl} - \epsilon \Delta t \overline{\mathcal{J}} \overline{\rho}_{bd}\right)\right\rangle_V$$

$$-\Delta t \mathbf{B}_{\mathsf{cen}_{\rho}} \left\langle v \overline{\mathcal{I}}_{\epsilon,\Delta t} \left(\epsilon \overline{g}^n - \Delta t \overline{\mathcal{T}} \overline{g}^n_{cl} - \Delta t \overline{\mathcal{J}} \overline{\rho}_{bd} \right) \right\rangle_V \right).$$

The right hand side of above expression involves only known quantities so that $\overline{\rho}^{n+1}$ can be updated from (6.26) which can then be used to update \overline{g}^{n+1} in (6.24). Then, we update \overline{g}_{cl}^{n+1} thanks to the boundary conditions (6.17), and finally ρ^{n+1} can be computed from $\rho^{n+1} = \overline{\rho}^{n+1} + \mathbf{B}_{avg} \langle \overline{g}^{n+1} \rangle_V$. In the limit $\epsilon \to 0$, the above equation becomes,

593
$$\overline{\rho}^{n+1} = \left(I + \Delta t \mathbf{B}_{\mathsf{cen}_{\rho}}\left(\left\langle v \otimes \tilde{L}^{-1} \overline{\mathcal{J}} \right\rangle_{V} \mathbf{B}_{\mathsf{cen}_{g}}\right)\right)^{-1} \left(\rho^{n} - \Delta t \mathbf{B}_{\mathsf{cen}_{\rho}}\left(\left\langle v \otimes \tilde{L}^{-1} \overline{\mathcal{J}} \right\rangle_{V} \overline{\rho}_{bd}\right)\right)$$

This is a consistent discretization of the diffusion equation in (2.5) since $\langle v \otimes \tilde{L}^{-1} \overline{\mathcal{J}} \rangle_V = \langle v \otimes L^{-1} (vM) \rangle_V = -\kappa$. Further, the high order scheme in time can be constructed in a similar manner as before.

7. Numerical results. In this section, we present the numerical validation of our high order asymptotic preserving schemes in different configurations.

7.1. Diffusion asymptotics. First, we check time and space accuracy for the micro-macro scheme in the diffusion limit.

601 **7.1.1. Time order of accuracy.** The spatial domain $L = [0, 2\pi]$ of the prob-602 lem is discretized using $N_x = 50$ grid points. The velocity domain is truncated to 603 $[-v_{\max}, v_{\max}]$ with $v_{\max} = 5$ and we take $\Delta v = 1$. The initial condition is:

- 604 $\rho(0, x) = 1 + \cos(x)$
- 605

 $\rho(0,x) = 1 + \cos(x)$

- Well-prepared data (WP): $g(0, x, v) = \epsilon^2 (I \Pi) (v^2 M) \rho(0, x)$
- Non-well prepared data (N-WP): $g(0, x, v) = (I \Pi) (v^2 M) \rho(0, x),$

with $M(v) = \frac{1}{\sqrt{2\pi}} e^{-v^2/2}$. Periodic boundary conditions are used on both ρ and g. 608 The spatial terms are discretised by using the atmost-third order accurate matri-609 ces on non-staggered grid presented in subsection 5.3. The final time is T = 0.5, 610 611 and the following Δt are considered to validate the different high order time integrators: $\Delta t = 0.5, 0.1, 0.05, 0.01, 0.005, 0.001$. The type A micro-macro schemes 612constructed using the Butcher tableau corresponding to DP-A(1, 2, 1), DP2-A(2, 4, 2)613 and DP1-A(2, 4, 2) are considered. Although DP1-A(2, 4, 2) is second order accurate, 614 the implicit part of it when used separately is third order accurate. Further, we also 615 consider the type CK-ARS micro-macro schemes constructed using Butcher tableau 616 corresponding to ARS(1,1,1), ARS(2,2,2) and ARS(4,4,3). The Butcher tableau of 617 different time integrators utilised are presented in Appendix B. 618 619

In Figure 1, we plot the time error for the different time integrators in both WP 620 and N-WP cases and for different values of ϵ . Note that the reference solution for 621 each curve is obtained by using the same micro-macro scheme corresponding to that 622 curve with $\Delta t = 10^{-4}$. For $\epsilon = 1$, the required orders of accuracy are recovered for 623 type A schemes with both N-WP and WP initial data, as observed in Figures 1a 624 and 1b. For $\epsilon = 10^{-4}$, due to the asymptotic degeneracy of our scheme into a fully-625 implicit scheme for diffusion equation, only the implicit part of the Butcher tableau 626 plays a role. Hence DP1-A(2, 4, 2) becomes third order accurate in time, while DP-628 A(1,2,1) and DP2-A(2,4,2) are first and second order accurate respectively. This is shown in Figures 1c and 1d. On the other hand, CK-ARS schemes with both N-WP 629 and WP initial data for $\epsilon = 1$ recover the required orders of accuracy as shown in 630 Figures 1e and 1f. However, for $\epsilon = 10^{-4}$, orders of accuracy are observed only when 631 632 WP initial data are used (Figure 1h). As shown in the analyses presented in previous

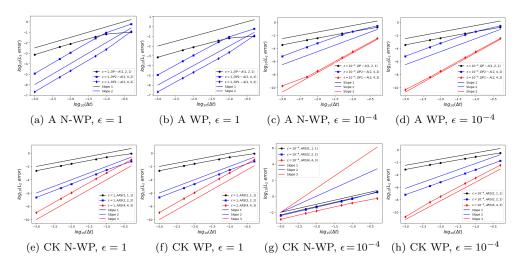


FIG. 1. Accuracy in time for different type A and CK-ARS time integrators (both WP and N-WP initial data). The reference solution is obtained from the micro-macro with $\Delta t = 10^{-4}$.

633 sections, usage of N-WP initial data for CK-ARS time integrators does not allow the 634 asymptotic accuracy (Figure 1g), as discussed in [8].

Since we proved the asymptotic preserving property, the diffusion solution is used as reference solution in the asymptotic regime ($\epsilon = 10^{-4}$) with $\Delta t = 10^{-4}$ (in Figure 2) to check the orders of accuracy of high order integrators. The results are similar to the ones obtained for $\epsilon = 10^{-4}$ in Figure 1, except that here we observe a plateau for third order scheme and small Δt . This is due to the $\mathcal{O}(\epsilon^2)$ difference between the schemes based on micro-macro and diffusion models. This error dominates $\mathcal{O}(\Delta t^3)$ error, and hence it is observed.

7.1.2. Space order of accuracy. The problem set-up is the same as described 642 in the previous subsection, except for the following changes. Here, we consider the 643 final time to be T = 0.01 and $\Delta t = 0.001$ so that the error in time is small enough to 644 study the spatial accuracy. To do so, we consider the following number of points in 645 space: $N_x = 20, 24, 30, 40$ and 60. The reference solution is obtained with $N_x = 120$. 646 Since the spatial accuracy plots obtained from different time integrators are quite 647 similar, we present only the plots obtained by using DP1-A(2, 4, 2) and ARS(4, 4, 3)648 for different values of ϵ ($\epsilon = 10^{-4}, 0.2, 1$) in Figures 3a and 3b. For the spatial 649 discretization, we only show the results obtained by the third order spatial matrices 650 on non-staggered grid presented in subsection 5.3 so that the scheme is expected to 651 652 be third order accurate in space. In Figures 3a and 3b, the expected order is observed 653 for the two time integrators and for the three considered values of ϵ .

7.1.3. Qualitative results. In this part, we compare the density obtained by the micro-macro equation (MM), the linear kinetic equation with BGK collision operator (BGK) and the asymptotic diffusion equation, for different values of ϵ . The MM scheme described in previous sections is utilised, the BGK is discretized using an IMEX (implicit treatment of collision term and explicit treatment of transport term) scheme whereas for the diffusion model, an implicit scheme is used. For all three models, the Butcher tableau corresponding to DP1-A(2, 4, 2) time integrator is used. For the spatial discretization, we use third order scheme on non-staggered grid.

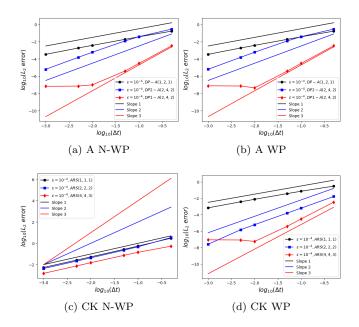


FIG. 2. Accuracy in time for different type A and CK-ARS time integrators (both WP and N-WP initial data). The reference solution is obtained from the diffusion equation with $\Delta t = 10^{-4}$.

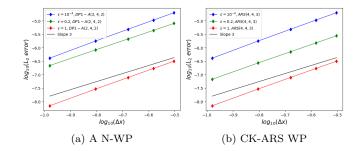


FIG. 3. Accuracy in space for the third order spatial scheme coupled with DP1-A(2,4,2) (left) and ARS(4,4,3) (right) for the time approximation.

The problem domain $L = [0, 2\pi]$ is discretised using $N_x = 20$ grid points for all the three models. The final time is T = 0.5, and $\Delta t = 0.005$. We use the same N-WP initial and boundary conditions described in the previous subsection. Further, we also consider the same velocity discretization as before for both MM and BGK models.

In Figure 4a for rarefied regime ($\epsilon = 1$), the MM and BGK models compare very well, while the diffusion model is different as expected. In the intermediate regime ($\epsilon = 0.2$), the BGK and MM models match very well while the diffusion model is slightly different. For $\epsilon = 10^{-4}$, we only compare MM and the diffusion in Figure 4c and illustrate the AP property of the time integrators used for MM.

7.2. Advection-diffusion asymptotics. In this subsection, we present the time accuracy of our high order micro-macro scheme for the advection-diffusion case. As in the diffusion case, the spatial domain $L = [0, 2\pi]$ is discretised using $N_x = 20$ grid points whereas the velocity domain is $[-v_{\text{max}}, v_{\text{max}}]$ with $v_{\text{max}} = 5$ and $\Delta v = 1$.

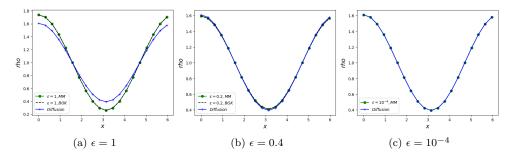


FIG. 4. Qualitative results for diffusion asymptotics

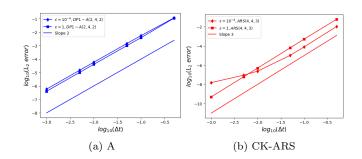


FIG. 5. Accuracy in time. Left: DP1-A(2,4,2) (N-WP initial data). Right: ARS(4,4,3) (WP initial data). The reference solution is obtained from the micro-macro scheme with $\Delta t = 10^{-4}$.

675 The initial condition for the problem is:

676 (7.1) $\rho(0, x) = \sin(x)$

677 (7.2) Well-prepared data (WP): $g(0, x, v) = \epsilon^2 (I - \Pi) (v^2 M) \rho(0, x)$

[73] (7.3) Non-well prepared data (N-WP): $g(0, x, v) = (I - \Pi) (v^2 M) \rho(0, x),$

with $M(v) = \frac{1}{\sqrt{2\pi}} e^{-v^2/2}$. Periodic boundary conditions are used on both ρ and g. 680 The spatial terms are discretised by using the atmost-first order accurate matrices 681 on staggered grid presented in subsection 5.2. The final time is T = 0.5, and the 682 following time steps are considered: $\Delta t = 0.5, 0.1, 0.05, 0.01, 0.005, 0.001$. We observe 683 the time order of accuracy for both $\epsilon = 1$ and $\epsilon = 10^{-4}$. We choose the highest order 684 time integrator in both type A and CK-ARS schemes for studying the time accuracy. 685 Hence, we consider DP1-A(2, 4, 2) and ARS(4, 4, 3) with N-WP and WP data respec-686 tively. 687 Asymptotically, our micro-macro scheme degenerates to a consistent scheme for the 688

Asymptotically, our micro-macro scheme degenerates to a consistent scheme for the advection-diffusion equation with advection and diffusion terms being treated explicitly and implicitly respectively. Hence, unlike the case of diffusion asymptotics for which an extra order is observed asymptotically, DP1-A(2, 4, 2) remains second order accurate for $\epsilon = 10^{-4}$ since both explicit and implicit matrices of the Butcher tableau are involved here (Figure 5a). For $\epsilon = 1$, the required second order accuracy is observed. Further, the required third order accuracy of ARS(4, 4, 3) is observed for both $\epsilon = 10^{-4}$, 1 in Figure 5b, since well-prepared initial data is considered.

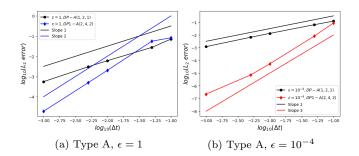


FIG. 6. Accuracy in time with type A schemes for $\epsilon = 1$ (left) and $\epsilon = 10^{-4}$ (right). The reference solution is obtained from the micro-macro for inflow boundaries scheme with $\Delta t = 10^{-4}$.

7.3. Inflow boundary condition. In this subsection, the high order numerical scheme for micro-macro model that allows inflow boundary conditions is validated numerically. We first present the time accuracy results for high order schemes. Then, some qualitative plots are shown for two tests with zero inflow at the right boundary, and equilibrium and non-equilibrium inflows respectively at the left boundary.

701 **7.3.1. Time order of accuracy.** If the domain of the problem is a half-plane, 702 $\omega(x,v) = [-v,0,0,\cdots]$ can be chosen $\forall x$ as described in [24]. Here, for numerical 703 purposes, we consider a domain of L = [0,2] and assume that the right boundary 704 does not influence the dynamics.

The spatial domain is discretised using $N_x = 20$ grid points and the velocity domain is $[-v_{\max}, v_{\max}]$ with $v_{\max} = 5$ with $\Delta v = 1$. The initial conditions at all interior points and right boundary conditions for the variables $\rho, \overline{\rho}$ and \overline{g} are considered to be 0. The left boundary conditions (for $v_k > 0$) are:

709 (7.4)
$$f(t, x_i = 0, v_k) = M(v_k), \quad \overline{\rho}(t, x_i = 0) = 1, \quad \overline{g}(t, x_{i+1/2} = -\Delta x/2, v_k) = 0,$$

with $M(v) = \frac{1}{\sqrt{2\pi}} e^{-v^2/2}$. The final time is T = 0.1, and the following time steps are considered to check the accuracy in time: $\Delta t = 0.1, 0.05, 0.01, 0.005, 0.001$. Like in the 710 711previous problems, we observe the time order of accuracy for both $\epsilon = 1$ and $\epsilon = 10^{-4}$. 712 The time integrators considered are DP-A(1,2,1) and DP1-A(2,4,2). The reference 713 714 solution for each curve in Figure 6 is obtained by using the same micro-macro scheme corresponding to that curve with $\Delta t = 10^{-4}$. For type A time integrators with $\epsilon = 1$ 715in Figure 6a, first and second order accuracies of DP-A(1,2,1) and DP1-A(2,4,2)716 are observed. In Figure 6b for $\epsilon = 10^{-4}$, first and third order accuracies of DP-717 A(1,2,1) and DP1-A(2,4,2) respectively are observed. As for the (periodic) diffusion 718 719 case, DP1-A(2, 4, 2) turns out to be third order accurate since only the implicit part of Butcher tableau is involved asymptotically. For ARS(2, 2, 2) and ARS(4, 4, 3) time 720 721 integrators (not shown here), order reduction to first order for $\epsilon = 1$ (due to the initial condition). However, for $\epsilon = 10^{-4}$, the required second and third orders respectively 722 are observed. 723

724 **7.3.2.** Qualitative results for equilibrium inflow. In this part, we consider 725 the same problem as before and present a comparison of density plots obtained by 726 using schemes based on micro-macro (MM), full-kinetic (BGK) and diffusion models, 727 for different regimes of ϵ . The boundary conditions for diffusion model $\rho(t, x = 0) = 1$ 728 and $\rho(t, x = 2) = 0$. The final time is T = 0.1, $N_x = 40$ and $\Delta t = 0.001$. Further,

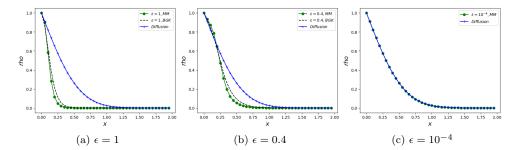


FIG. 7. Qualitative results for equilibrium inflow at the left boundary.

we consider the same velocity discretization as before for both MM and BGK models. The results for MM are obtained by DP1-A(2, 4, 2) time integrator.

In Figure 7a for rarefied regime ($\epsilon = 1$), the MM and BGK results are in good agreement. In the intermediate regime ($\epsilon = 0.4$) in Figure 7b, the MM and BGK results are still close, and still different from the diffusion one. For $\epsilon = 10^{-4}$, only MM and the diffusion are plotted and are found to be in very good agreement, thereby illustrating the AP property of the numerical scheme for MM.

736 **7.3.3. Qualitative results for non-equilibrium inflow.** In this part, we con-737 sider the same problem as before, but the left boundary condition is chosen as (for 738 $v_k > 0$)

739 (7.5)
$$f(t, x_i = 0, v_k) = v_k M_k, \quad \overline{\rho}(t, x_i = 0) = \langle f(t, x_i = 0, v_k) \rangle_{V_-}$$

$$\overline{g}\left(t, x_{i+1/2} = -\frac{\Delta x}{2}, v_k\right) = 2\left(f\left(t, x_i = 0, v_k\right) - \overline{\rho}\left(t, x_i = 0\right) M_k\right) - \overline{g}\left(t, x_{i+1/2} = \frac{\Delta x}{2}, v_k\right).$$

The number of grid points, velocity discretization, final time and time step are the 742 same as in the previous (equilibrium inflow) case. Here, we present a comparison of 743 plots obtained by using schemes based on MM, BGK and diffusion models, for different 744 regimes of ϵ . The scheme described in subsection 6.2.1 is used for the micro-macro 745 model and a standard BGK approximation where only inflow boundary condition is 746 747 needed serves as a reference. For diffusion, the diffusion term is treated implicitly and the left boundary condition for diffusion model is obtained from [18] which translates 748 in our context 749

 $v_k)\Delta v$

751
$$\rho(t, x_i = 0) = \frac{\sum_{v_k > 0} v_k f(t, x_i = 0)}{2}$$

$$\sum_{v_k>0} v_k M_k \Delta v$$

$$\frac{752}{753} + \frac{1}{\kappa \sum_{v_k} M_k \Delta v} \sum_{v_k > 0} v_k^2 \left(f(t, x_i = 0, v_k) - M_k \frac{\sum_{v_k > 0} v_k f(t, x_i = 0, v_k) \Delta v}{\sum_{v_k > 0} v_k M_k \Delta v} \right) \Delta v.$$

In Figure 8a for rarefied regime ($\epsilon = 1$), the MM and BGK models compare very well, while the diffusion model is driven by the macro boundary condition. In the intermediate regime ($\epsilon = 0.4$) in Figure 8b, in the MM and BGK results (which are in a good agreement), a boundary layer starts to be created whereas it is not the case for the diffusion model. For $\epsilon = 10^{-4}$, one can see that MM model develops a boundary layer at the left boundary before aligning with the diffusion model in the

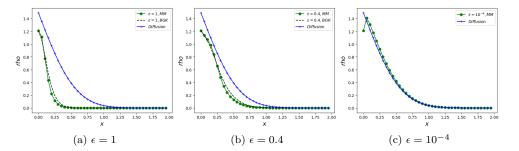


FIG. 8. Qualitative results for non-equilibrium inflow at the left boundary.

interior of the domain. This is consistent with the results observed in the literature [18, 24, 25, 6].

762 Appendix A. Appendix: Matrix notation. The circ function is given by:

763 (A.1)
$$\operatorname{circ}([a_1, a_2, ..., \underline{a_m}, ..., a_M]) = \begin{bmatrix} a_m & a_{m+1} & ... & a_M & 0 & ... & 0 & a_1 & ... & a_{m-1} \\ a_{m-1} & a_m & a_{m+1} & ... & a_M & 0 & ... & 0 & a_1 & ... \\ a_{m+2} & ... & a_M & 0 & ... & 0 & a_1 & ... & a_m & a_{m+1} \\ a_{m+1} & ... & a_M & 0 & ... & 0 & a_1 & ... & a_m & a_m \end{bmatrix}$$

765 The $\operatorname{circ}_{\mathsf{b}}([-1,\underline{1}])_{(N_x-1)\times(N_x-2)}$ function is given by:

Appendix B. Appendix: Butcher tableau. The following is the 2-stage
 second order accurate Butcher tableau ARS(2, 2, 2):

Here, $\gamma = 1 - \frac{1}{\sqrt{2}}$ and $\delta = 1 - \frac{1}{2\gamma}$. The following is the 4-stage third order accurate Butcher tableau ARS(4,4,3):

For type A, we use 2-stage first order accurate Butcher tableau DP-A(1, 2, 1) ($\gamma \ge \frac{1}{2}$)

	0	0	0	0	0	γ	γ	0	0	0
				0		0	$-\gamma$	γ	0	0
3	1	0	1	0	0	1	0	$1 - \gamma$	γ	0
				1/2					$1/2 - \gamma$	
		0	1/2	1/2	0		0	1/2	$1/2 - \gamma$	γ

The following is the 4-stage second order accurate Butcher tableau DP2-A(2, 4, 2):

The following is the 4-stage second order accurate Butcher tableau DP1-A(2, 4, 2)which achieves third order accuracy on the DIRK part:

				0		1/2	1/2	0	0	0
	1/3	1/3	0	0	0	2/3	1/6	1/2	0	0
781	1	1	0	0	0	1/2	-1/2	1/2	1/2	0
	1	1/2	0	1/2	0	1	3/2	1 - 3/2	1/2	1/2
		1/2	0	1/2	0		3/2	1 - 3/2	1/2	1/2

Acknowledgement. Megala Anandan sincerely acknowledges the indispensable
 support provided by Prof. S. V. Raghurama Rao, whose encouragement was instru mental in the successful completion of this research work.

785

778

REFERENCES

- [1] G. ALBI, G. DIMARCO, AND L. PARESCHI, Implicit-explicit multistep methods for hyperbolic
 systems with multiscale relaxation, SIAM J. of Scientific Comput., 42 (2020), pp. 2402–
 2435.
- [2] U. ASCHER, S. RUUTH, AND R. SPITERI, Implicit-explicit runge-kutta methods for time dependent partial differential equations, Appl. Numer. Math., 25 (1997), pp. 151–167.
- [3] S. BOSCARINO, L. PARESCHI, AND G. RUSSO, Implicit-Explicit Runge-Kutta Schemes for Hyperbolic Systems and Kinetic Equations in the Diffusion Limit, SIAM J. on Scientific Comput., 35 (2013), pp. A22-A51.
- [4] M. CARPENTER AND C. KENNEDY, Additive runge-kutta schemes for convection-diffusionreaction equations, Appl. Numer. Math., 44 (2003), pp. 139–181.
- [5] A. CRESTETTO, N. CROUSEILLES, G. DIMARCO, AND M. LEMOU, Asymptotically complexity diminishing schemes (ACDS) for kinetic equations in the diffusive scaling, J. Comput.
 Phys., 394 (2019), pp. 243-262.
- [6] N. CROUSEILLES AND M. LEMOU, An asymptotic preserving scheme based on a micro-macro decomposition for collisional Vlasov equations: diffusion and high-field scaling limits, Kin.
 Rel. Models, 4 (2011), pp. 441–477.
- [7] G. DIMARCO AND L. PARESCHI, Exponential Runge-Kutta methods for stiff kinetic equations,
 SIAM J. of Numer. Anal., 49 (2011), pp. 2057–2077.
- [8] G. DIMARCO AND L. PARESCHI, Asymptotic Preserving Implicit-Explicit Runge-Kutta Methods for Nonlinear Kinetic Equations, SIAM J. on Numer. Anal., 51 (2013), pp. 1064–1087.
- [9] G. DIMARCO AND L. PARESCHI, Implicit explicit linear multistep methods for stiff kinetic equations, SIAM J. of Numer. Anal., 55 (2017), pp. 664–690.
- [10] G. DIMARCO, L. PARESCHI, AND G. SAMAEY, Asymptotic Preserving Monte Carlo methods for transport equations in the diffusive limit, SIAM J. Sci. Comput., 40 (2018), pp. 504–528.
- [11] Z. DING, L. EINKEMMER, AND Q. LI, Dynamical low-rank integrator for the linear boltzmann
 equation: error analysis in the diffusion limit, SIAM J. on Numer. Anal., 59 (2021).
- [12] L. EINKEMMER, J. HU, AND Y. WANG, An asymptotic-preserving dynamical low-rank method for the multi-scale multi-dimensional linear transport equation, J. of Comput. Phys., 439 (2021), p. 110353.
- [13] J. JANG, F. LI, J.-M. QIU, AND T. XIONG, High order asymptotic preserving DG-IMEX
 schemes for discrete-velocity kinetic equations in a diffusive scaling, J. of Comput. Phys.,
 281 (2015), pp. 199–224.
- [14] S. JIN, Efficient asymptotic-preserving (ap) schemes for some multiscale kinetic equations,
 SIAM J. on Scientific Comput., 21 (1999), pp. 441–454.

- [15] S. JIN, Asymptotic preserving (ap) schemes for multiscale kinetic and hyperbolic equations: a
 review, Riv. Mat. Univ. Parma, (2012), pp. 177–216.
- [16] S. JIN AND D. LEVERMORE, The discrete-ordinate method in diffusive regimes, Transport The ory Stat. Phys., 22 (1993), pp. 739–791.
- [17] S. JIN, L. PARESCHI, AND G. TOSCANI, Uniformly accurate diffusive relaxation schemes for multiscale transport equations, SIAM J. Num. Anal., 38 (2000), pp. 913–936.
- [18] A. KLAR, Asymptotic-induced domain decomposition methods for kinetic and drift diffusion semiconductor equations, SIAM J. on Scientific Comput., 19 (1998), pp. 2032–2050.
- [19] A. KLAR, Asymptotic-induced scheme for nonstationary transport equations in the diffusive
 limit, SIAM J. Numer. Anal., 35 (1998), pp. 1073–1094.
- [20] A. KLAR AND C. SCHMEISER, Numerical passage from radiative heat transfer to nonlinear diffusion models, Math. Models Methods Appl. Sci., 11 (2001), pp. 749–767.
- [21] P. LAFITTE AND G. SAMAEY, Asymptotic-preserving projective integration schemes for kinetic
 equations in the diffusion limit, SIAM J. Sci. Comp., 34 (2012), pp. 579–602.
- [22] E. LARSEN AND J. KELLER, Asymptotic solution of neutron transport problems for small mean
 free paths, J. Math. Phys., 15 (1974), pp. 75–81.
- [23] M. LEMOU, Relaxed micro-macro schemes for kinetic equations, Comptes Rendus Mathema tique, 348 (2010), pp. 455–460.
- [24] M. LEMOU AND F. MÉHATS, Micro-Macro Schemes for Kinetic Equations Including Boundary Layers, SIAM J. on Scientific Comput., 34 (2012), pp. B734–B760.
- [25] M. LEMOU AND L. MIEUSSENS, A New Asymptotic Preserving Scheme Based on Micro-Macro
 Formulation for Linear Kinetic Equations in the Diffusion Limit, SIAM J. on Scientific
 Comput., 31 (2008), pp. 334–368.
- [26] G. NALDI AND L. PARESCHI, Numerical schemes for kinetic equations in diffusive regimes,
 Appl. Math. Lett., 11 (1998), pp. 29–35.
- [27] L. PARESCHI AND G. RUSSO, Implicit-explicit runge-kutta methods and applications to hyperbolic systems with relaxation, J. of Scientific Comput., 25 (2005), pp. 129–155.
- [28] Z. PENG, Y. CHENG, J.-M. QIU, AND F. LI, Stability-enhanced AP IMEX-LDG schemes for
 linear kinetic transport equations under a diffusive scaling, J. of Comput. Phys., 415 (2020),
 p. 109485.

26