

Sensitivity analysis of a tool for the design of photovoltaic installations coupled to buildings and under shaded scenarios

Katherine Alvino Saavedra, Nicolas Zalachas, Boutros Ghannam, Maroun

Nemer

▶ To cite this version:

Katherine Alvino Saavedra, Nicolas Zalachas, Boutros Ghannam, Maroun Nemer. Sensitivity analysis of a tool for the design of photovoltaic installations coupled to buildings and under shaded scenarios. TTI.5 Phd's seminar, Apr 2023, Paris, France. hal-04102460

HAL Id: hal-04102460 https://hal.science/hal-04102460

Submitted on 22 May 2023 $\,$

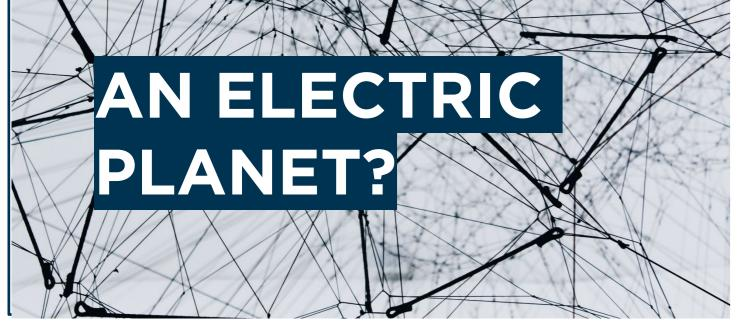
HAL is a multi-disciplinary open access archive for the deposit and dissemination of scientific research documents, whether they are published or not. The documents may come from teaching and research institutions in France or abroad, or from public or private research centers. L'archive ouverte pluridisciplinaire **HAL**, est destinée au dépôt et à la diffusion de documents scientifiques de niveau recherche, publiés ou non, émanant des établissements d'enseignement et de recherche français ou étrangers, des laboratoires publics ou privés.



Sensitivity analysis of a tool for the design of photovoltaic installations coupled to buildings and under shaded scenarios Katherine ALVINO*, Nicolas ZALACHAS, Boutros GHANNAM, Maroun NEMER *katherine.alvino@minesparis.psl.eu



Renewable energy production is a key driver of the energetic transition and photovoltaic performance tools allow to plan and to take decisions for an enhanced integration.



The reliability of photovolatic systems can benefit greatly from the identification of critical/interesting regions in the space of the input factors of the models



PRISMS

Context

One of the key conditions for the successful integration of photovoltaic systems is the accuracy of the predicted energy but the variance between predicted and observed hourly values is often significant.

A number of uncertainty sources is identified in the literature but a global analysis including the interactions between those uncertainties at the hourly level is yet missing.

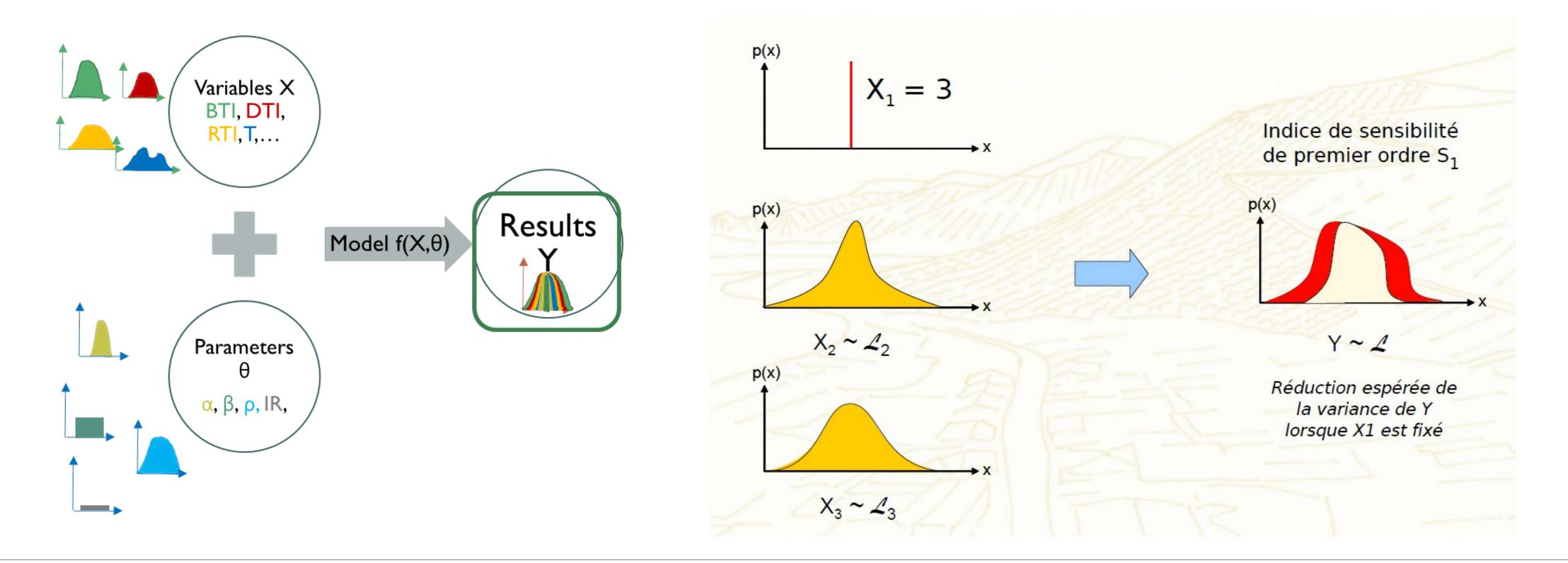
Challenges

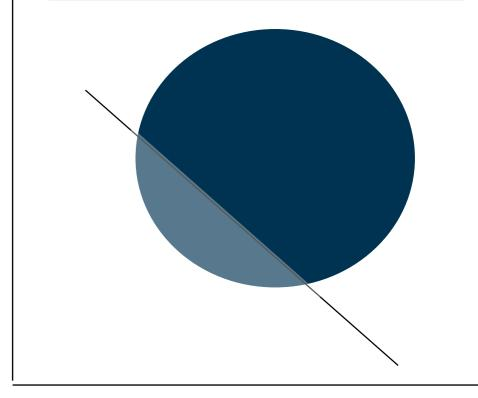
Most planning tools use an interface to allow the user to describe their project with clarity. While a great number of simulations is needed to take into account the extended quantity of existing parameters in a planning tool, the presence of graphic interfaces make the automation of simulations not simple, although it is necessary to find out the uncertainties that are originated by coding or graphic treatment.

1. Uncertainty propagation

2. Sobol's sensitivity indices

3. Optimisation





Strategy
A global sensitivity analysis is applied to a PV estimation tool, PV Prod by BBS Logiciels, aiming to enhance its

robustness. By doing this, we aim to better explain the scope of validity of a photovoltaic tool, the limitations per scenario and the predictive uncertainty of the models of photovoltaic performance. We aim to incorporate a confidence interval to the generated results and we include in our study both uncertain factors and factors that can be modified for the design, thus determining the shading factor. This method is intended to sort out the scenarios with uncertain results and to quantify the uncertainty per groups of settings.

