



# **gSDF: Geometry-Driven Signed Distance Functions for 3D Hand-Object Reconstruction**

Zerui Chen, Shizhe Chen, Cordelia Schmid, Ivan Laptev

## **► To cite this version:**

Zerui Chen, Shizhe Chen, Cordelia Schmid, Ivan Laptev. gSDF: Geometry-Driven Signed Distance Functions for 3D Hand-Object Reconstruction. CVPR 2023 - IEEE/CVF Conference on Computer Vision and Pattern Recognition 2023, Jun 2023, Vancouver, Canada. <hal-04095352>

**HAL Id: hal-04095352**

**<https://hal.science/hal-04095352v1>**

Submitted on 11 May 2023

**HAL** is a multi-disciplinary open access archive for the deposit and dissemination of scientific research documents, whether they are published or not. The documents may come from teaching and research institutions in France or abroad, or from public or private research centers.

L'archive ouverte pluridisciplinaire **HAL**, est destinée au dépôt et à la diffusion de documents scientifiques de niveau recherche, publiés ou non, émanant des établissements d'enseignement et de recherche français ou étrangers, des laboratoires publics ou privés.



HAL Authorization

# gSDF: Geometry-Driven Signed Distance Functions for 3D Hand-Object Reconstruction

Zerui Chen      Shizhe Chen      Cordelia Schmid      Ivan Laptev  
Inria, École normale supérieure, CNRS, PSL Research Univ., 75005 Paris, France

firstname.lastname@inria.fr

<https://zerchen.github.io/projects/gsdf.html>

## Abstract

*Signed distance functions (SDFs) is an attractive framework that has recently shown promising results for 3D shape reconstruction from images. SDFs seamlessly generalize to different shape resolutions and topologies but lack explicit modelling of the underlying 3D geometry. In this work, we exploit the hand structure and use it as guidance for SDF-based shape reconstruction. In particular, we address reconstruction of hands and manipulated objects from monocular RGB images. To this end, we estimate poses of hands and objects and use them to guide 3D reconstruction. More specifically, we predict kinematic chains of pose transformations and align SDFs with highly-articulated hand poses. We improve the visual features of 3D points with geometry alignment and further leverage temporal information to enhance the robustness to occlusion and motion blurs. We conduct extensive experiments on the challenging ObMan and DexYCB benchmarks and demonstrate significant improvements of the proposed method over the state of the art.*

## 1. Introduction

Understanding how hands interact with objects is becoming increasingly important for widespread applications, including virtual reality, robotic manipulation and human-computer interaction. Compared to 3D estimation of sparse hand joints [24, 39, 52, 54, 68], joint reconstruction of hands and object meshes [11, 18, 21, 26, 63] provides rich information about hand-object interactions and has received increased attention in recent years.

To reconstruct high-quality meshes, some recent works [9, 17, 62] explore multi-view image inputs. Multi-view images, however, are less common both for training and testing scenarios. In this work, we focus on a more practical and user-friendly setting where we aim to reconstruct hand and object meshes from monocular RGB images. Given the ill-posed nature of the task, many existing methods [7, 19, 21, 55, 63]

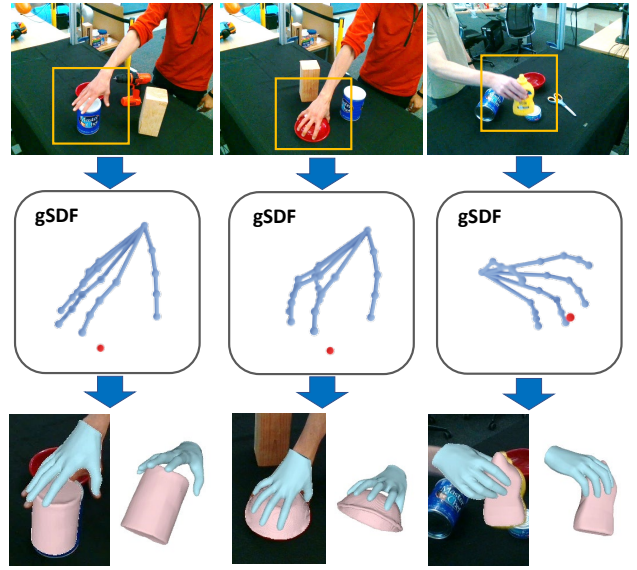


Figure 1. We aim to reconstruct 3D hand and object meshes from monocular images (*top*). Our method gSDF (*middle*) first predicts 3D hand joints (blue) and object locations (red) from input images. We use estimated hand poses and object locations to incorporate strong geometric priors into SDF by generating hand- and object-aware kinematic features for each SDF query point. Our resulting gSDF model generates accurate results for real images with various objects and grasping hand poses (*bottom*).

employ parametric mesh models (*e.g.*, MANO [47]) to impose prior knowledge and reduce ambiguities in 3D hand reconstruction. MANO hand meshes, however, have relatively limited resolution and can be suboptimal for the precise capture of hand-object interactions.

To reconstruct detailed hand and object meshes, another line of efforts [11, 26] employ signed distance functions (SDFs). Grasping Field [26] makes the first attempt to model hand and object surfaces using SDFs. However, it does not explicitly associate 3D geometry with image cues and has no prior knowledge incorporated in SDFs, leading to unrealistic

meshes. AlignSDF [11] proposes to align SDFs with respect to global poses (*i.e.*, the hand wrist transformation and the object translation) and produces improved results. However, it is still challenging to capture geometric details for more complex hand motions and manipulations of diverse objects, which involve the articulation of multiple fingers.

To address limitations of prior works, we propose a geometry-driven SDF (gSDF) method that encodes strong pose priors and improves reconstruction by disentangling pose and shape estimation (see Figure 1). To this end, we first predict sparse 3D hand joints from images and derive full kinematic chains of local pose transformations from joint locations using inverse kinematics. Instead of only using the global pose as in [11], we optimize SDFs with respect to poses of all the hand joints, which leads to a more fine-grained alignment between the 3D shape and articulated hand poses. In addition, we project 3D points onto the image plane to extract geometry-aligned visual features for signed distance prediction. The visual features are further refined with spatio-temporal contexts using a transformer model to enhance the robustness to occlusions and motion blurs.

We conduct extensive ablation experiments to show the effectiveness of different components in our approach. The proposed gSDF model greatly advances state-of-the-art accuracy on the challenging ObMan and DexYCB benchmarks. Our contributions can be summarized in three-fold: (i) To embed strong pose priors into SDFs, we propose to align the SDF shape with its underlying kinematic chains of pose transformations, which reduces ambiguities in 3D reconstruction. (ii) To further reduce the misalignment induced by inaccurate pose estimations, we propose to extract geometry-aligned local visual features and enhance the robustness with spatio-temporal contexts. (iii) We conduct comprehensive experiments to show that our approach outperforms state-of-the-art results by a significant margin.

## 2. Related Work

This paper focuses on jointly reconstructing hands and hand-held objects from RGB images. In this section, we first review previous works on the 3D hand pose and shape estimation. We then discuss relevant works on the joint reconstruction of hands and objects.

**3D hand pose and shape estimation.** The topic of 3D hand pose estimation has received widespread attention since the 90s [23, 46] and has seen significant progress in recent years [31, 66]. Methods which take RGB images as input [24, 37, 39, 40, 49, 51, 52, 54, 60, 68] often estimate sparse 3D hand joint locations from visual data using well-designed deep neural networks. Though these methods can achieve high estimation accuracy, their outputs of 3D sparse joints provide limited information about the 3D hand surface, which is critical in AR/VR applications. Following the introduction of the anthropomorphic parametric hand mesh model

MANO [47], several works [2, 5, 10, 18, 29, 30, 33, 35, 41, 58] estimate the MANO hand shape and pose parameters to recover the full hand surface. However, MANO has a limited mesh resolution and cannot produce fine surface details. Neural implicit functions [13, 25] have the potential to reconstruct more realistic high resolution hand surfaces [12, 38, 43]. In this work, we combine the advantages of sparse, parametric and implicit modelling. We predict sparse 3D joints accurately from images and estimate the MANO parameters using inverse kinematics. We then optimize neural implicit functions with respect to underlying kinematic structures and reconstruct realistic meshes.

**3D hand and object reconstruction.** Joint reconstruction of hand and object meshes provides a more comprehensive view about how hands interact with manipulated objects in the 3D space and has received more attention in the past few years. Previous works often rely on multi-view correspondence [3, 9, 17, 42, 59, 62] or additional depth information [15, 16, 50, 56, 57] to approach this task. In this work, we focus on a more challenging setting and perform a joint reconstruction from monocular RGB images. Given the ill-posed nature of this problem, many works [7, 18–21, 55, 61, 63] deploy MANO, which encodes hand prior knowledge learned from hand scans, to reconstruct hand meshes. To further simplify the object reconstruction task, several works [18, 61, 63] make a strong assumption that the ground-truth object model is available at test time. Our work and some previous efforts [11, 21, 26] relax this assumption and assume unknown object models. Hasson *et al.* [21] employ a differentiable MANO layer to estimate the hand shape and AtlasNet [14] to reconstruct the manipulated object. However, both MANO and AtlasNet can only produce meshes of limited resolution, which prevents the modelling of detailed contacts between hands and objects. To generate more detailed surfaces, Karunratanakul *et al.* [26] introduce grasping fields and propose to use SDFs to reconstruct both hand and object meshes. However, such a model-free approach does not capture any prior knowledge about hands or objects, which can lead to predicting unrealistic 3D geometry. To mitigate this, Ye *et al.* [64] propose to use hand poses estimated from an off-the-shelf model to help reconstruct the hand-held object mesh. The main difference with our work is that we jointly reconstruct hand meshes and object meshes using our proposed model, which is more challenging. Also, in addition to using hand poses to help capture the object shapes, we predict object poses and show their benefits for SDF-based object reconstruction. Another work AlignSDF [11] optimizes SDFs with respect to estimated hand-object global poses and encodes pose priors into SDFs. In addition to using global poses as a guide for SDFs, we propose to learn SDFs from the full kinematic chains of local pose transformations, and achieve a more precise alignment between the 3D shape and the underlying poses.

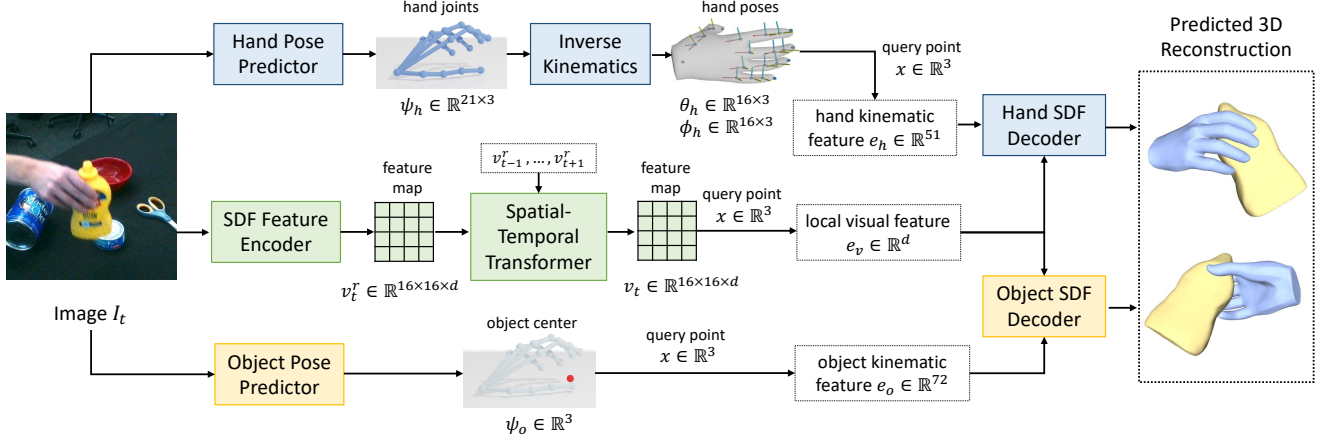


Figure 2. The overview of our proposed single-frame model. Our method reconstructs realistic hand and object meshes from a single RGB image. Marching Cubes algorithm [34] is used at test time to extract meshes.

To further handle hard cases induced by occlusion or motion blur where pose estimations are inaccurate, we leverage a transformer to accumulate corresponding image features from multiple frames and benefit the geometry recovery.

### 3. Method

This section presents our geometry-driven SDF (gSDF) method for 3D hand and object reconstruction from monocular RGB images. We aim to learn two signed distance functions  $\text{SDF}_{hand}$  and  $\text{SDF}_{obj}$  to implicitly represent 3D shapes for the hand and the object. The  $\text{SDF}_{hand}$  and  $\text{SDF}_{obj}$  map a query 3D point  $x \in \mathbb{R}^3$  to a signed distance from the hand surface and object surface, respectively. The Marching Cubes algorithm [34] can thus be employed to reconstruct the hand and the object from  $\text{SDF}_{hand}$  and  $\text{SDF}_{obj}$ .

#### 3.1. Overview of gSDF

Figure 2 illustrates the overview of our gSDF reconstruction approach. Given an image  $I_t$ , we extract two types of features to predict the signed distance for each query point  $x$ , namely kinematic features and visual features.

The kinematic feature encodes the position of  $x$  under the coordinate system of the hand or the object, which can provide strong pose priors to assist SDF learning. Since the feature is based on canonical hand and object poses, it helps to disentangle shape learning from pose learning.

The existing work [64] proposes to use hand poses for reconstructing object meshes but does not consider using pose priors to reconstruct hand meshes. Another work [11] only deploys coarse geometry in terms of the hand wrist object locations, which fails to capture fine-grained details. In this work, we aim to strengthen the kinematic feature with geometry transformation of  $x$  to poses of all the hand joints (see Figure 3) for both the hand and the object reconstruction.

However, it is challenging to directly predict hand pose parameters [6, 28, 67]. To improve the hand pose estimation, we propose to first predict sparse 3D joint locations  $j_h$  from the image and then use inverse kinematics to derive pose transformations  $\theta_h$  from the predicted joints. In this way, we are able to obtain kinematic features  $e_h$  and  $e_o$  for the hand and the object respectively.

The visual feature encodes the visual appearance for the point  $x$  to provide more shape details. Prior works [11, 26] use the same global visual feature for all the points, *e.g.*, averaging the feature map of a SDF feature encoder on the spatial dimension. Such global visual features suffers from imprecise geometry alignment between a point and its visual appearance. To alleviate the limitation, inspired by [48], we apply the geometry transformation to extract aligned local visual features. Moreover, to address hard cases with occlusions and motion blur in a single image  $I_t$ , we propose to enhance the local visual feature with its temporal contexts from videos using a spatio-temporal transformer. We denote the local visual feature of a point as  $e_v$ . Finally, we concatenate the kinematic feature and local visual feature to predict the signed distance for  $x$ :

$$\begin{aligned} \text{SDF}_{hand}(x) &= f_h([e_v; e_h]), \\ \text{SDF}_{object}(x) &= f_o([e_v; e_o]), \end{aligned} \quad (1)$$

where  $f_h$  and  $f_o$  are the hand SDF decoder and the object SDF decoder respectively.

In the following, we first present the proposed geometry-driven kinematic feature and visual feature encodings in Section 3.2 and 3.3 respectively. Then, in Section 3.4 we introduce different strategies of sharing image backbones for hand and object pose predictors as well as the SDF feature encoder. Finally, the training strategy of our model is described in Section 3.5.



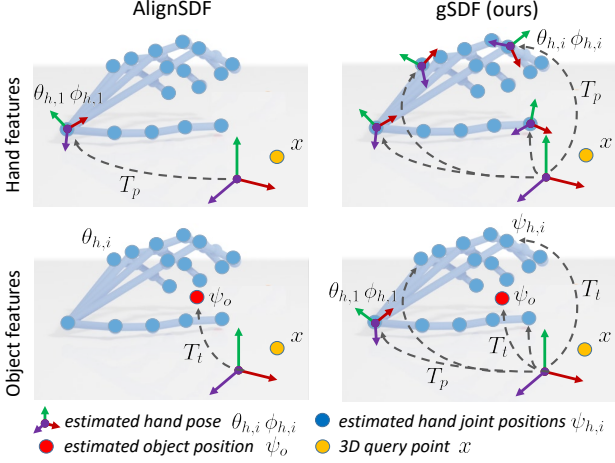


Figure 3. We define hand and object features by transforming queries  $x$  into hand- and object-centered coordinate systems. Compared to AlignSDF [11] (left), each hand joint in our method defines its own coordinate frame.

### 3.2. Kinematic Feature Encoding

**Hand and object pose estimation.** Directly regressing hand pose parameters of MANO from image features [11, 19, 21] has proved to be difficult [6, 28, 67]. In contrast, predicting sparse 3D joint locations is easier and can achieve higher accuracy. Therefore, we first train a 3D hand joint prediction model which produces volumetric heatmaps [39, 45] for 21 hand joints. We use a differentiable soft-argmax operator [51] to extract 3D coordinates  $\psi_h \in \mathbb{R}^{21 \times 3}$  of hand joints from the heatmaps. We then obtain an analytic solution for hand poses  $\theta_h \in \mathbb{R}^{16 \times 3}, \phi_h \in \mathbb{R}^{16 \times 3}$  from estimated 3D joints  $\psi_h$  using inverse kinematics, where each  $\theta_{h,i} \in \mathbb{R}^3$  and  $\phi_{h,i} \in \mathbb{R}^3$  denote the relative pose of  $i_{th}$  joint in terms of rotation and translation with respect to its ancestor joint. Here, we only calculate the rotation and use the default limb lengths provided by the MANO model. Specifically, we first compute the pose of the hand wrist using the template pose defined in MANO, and then follow the hand kinematic chain to solve the pose of other finger joints recursively. More details are presented in the appendix.

For the object pose estimation, it is often difficult to accurately estimate the rotation of the object since many objects have a high degree of symmetry and are often occluded by hands. We therefore follow [11] and only estimate the center position of the object  $\psi_o \in \mathbb{R}^3$  relative to the hand wrist.

**Hand kinematic feature.** Given the 3D point  $x$ , we generate the hand kinematic feature  $e_h \in \mathbb{R}^{51}$  by transforming  $x$  into canonical coordinate frames defined by hand joints. Figure 3(top,right) illustrates the proposed geometry transformation for the hand. For the  $i_{th}$  hand joint pose  $\theta_{h,i}, \phi_{h,i}$ , the pose transformation  $T_p(x, \theta_{h,i}, \phi_{h,i})$  to obtain the local

hand kinematic feature  $e_{h,i} \in \mathbb{R}^3$  is defined as

$$G_{h,i} = \prod_{j \in A(i)} \left[ \frac{\exp(\theta_{h,j})}{0} \mid \frac{\phi_{h,j}}{1} \right], \quad (2)$$

$$e_{h,i} = T_p(x, \theta_{h,i}, \phi_{h,i}) = \tilde{H}(G_{h,i}^{-1} \cdot H(x)),$$

where  $A(i)$  denotes the ordered set of ancestors of the  $i_{th}$  joint. We use *Rodrigues formula*  $\exp(\cdot)$  to convert  $\theta_{h,i}$  into the form of a rotation matrix. By traversing the hand kinematic chain, we obtain the global transformation  $G_{h,i} \in \mathbb{R}^{4 \times 4}$  for the  $i_{th}$  joint. Then, we take the inverse of  $G_{h,i}$  to transform  $x$  into the  $i_{th}$  hand joint canonical coordinates.  $H(\cdot)$  transforms  $x$  into homogeneous coordinates while  $\tilde{H}(\cdot)$  transforms homogeneous coordinates back to Euclidean coordinates. Given local kinematic features  $e_{h,i}$ , the hand kinematic feature  $e_h \in \mathbb{R}^{51}$  is defined as:

$$e_h = [x, e_{h,1}, \dots, e_{h,16}]. \quad (3)$$

**Object kinematic feature.** To obtain geometry-aware SDF for object reconstruction, we propose object kinematic feature  $e_o \in \mathbb{R}^{72}$ . Following [11], we use estimated object center  $\psi_o$  to transform  $x$  into the object canonical coordinate frame by the translation transformation  $x_{oc} = T_t(x, \psi_o) = x - \psi_o$ . As the grasping hand pose also gives hints about the shape of the manipulated object, similar to [64] we incorporate the knowledge of hand poses into object reconstruction. To this end, for each joint  $i$  and its estimated 3D location  $\psi_{h,i}$ , we transform  $x$  by translation as

$$e_{o,i} = T_t(x, \psi_{h,i}) = x - \psi_{h,i}. \quad (4)$$

Given the importance of the wrist motion for object grasping, we also transform  $x$  into the canonical coordinate system of the hand wrist  $x_{ow} = T_p(x, \theta_{h,1}, \phi_{h,1}) = \tilde{H}(G_{h,1}^{-1} \cdot H(x))$ , which normalizes the orientation of the grasping and further simplifies the task for the SDF object decoder. The object kinematic feature is then defined by  $e_o \in \mathbb{R}^{72}$  as

$$e_o = [x, x_{oc}, e_{o,1}, \dots, e_{o,21}, x_{ow}]. \quad (5)$$

Figure 3(bottom,right) illustrates the proposed geometry transformation for the object kinematic feature.

### 3.3. Visual Feature Encoding

**Geometry-aligned visual feature.** Previous works [11, 26] typically predict signed distances from global image features that lack spatial resolution. Motivated by [48], we aim to generate geometry-aligned local image features for each input point  $x$ . Assume  $v_t^r \in \mathbb{R}^{16 \times 16 \times d}$  is the feature map generated from the SDF feature encoder, e.g. a ResNet model [22], where  $16 \times 16$  is the spatial feature resolution and  $d$  is the feature dimension. We project the 3D input point  $x$  to  $\hat{x}$

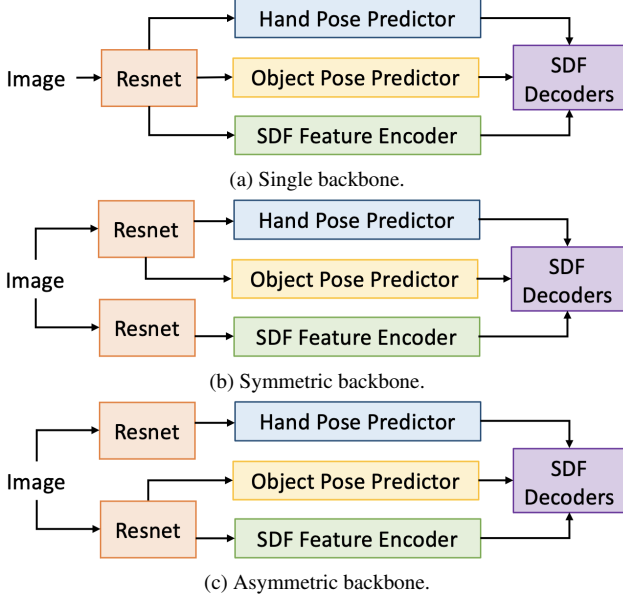


Figure 4. Illustrations of three image backbone sharing strategies.

on the image plane with the camera projection matrix and use bilinear sampling to obtain a local feature  $e_v$  from the location on the feature map corresponding to  $\hat{x}$ .

**Temporally-enhanced visual feature.** To improve the robustness of visual features in a single frame  $I_t$  from occlusion or motion blur, we propose to exploit temporal information from videos to refine  $v_t^r$ . Note that due to non-rigid hand motions, we do not assume video frames to contain different views of the same rigid scene. We make use of the spatial-temporal transformer architecture [1, 4] to efficiently propagate image features across frames. Assume  $v_{t-1}^r, \dots, v_{t+1}^r$  are the feature maps from neighboring frames of  $I_t$  in a video. We flatten all the feature maps as a sequence in the spatial-temporal dimension leading to  $3 \times 16 \times 16$  tokens fed into the transformer model. We reshape the output features of the transformer into a feature map again for  $I_t$ , denoted as  $v_t \in \mathbb{R}^{16 \times 16 \times d}$ . By aggregating spatial and temporal information from multiple frames,  $v_t$  becomes more robust to the noise and can potentially produce more stable reconstruction results compared to  $v_t^r$ . Our full gSDF model relies on the feature map  $v_t$  to compute the local visual feature  $e_v$  for the given input point  $x$ .

### 3.4. Image Backbone Sharing Strategy

As shown in Figure 2, our model contains three branches for hand and object pose estimations as well as for SDF feature encoding. These different branches may share image backbones which might be beneficial with the multi-task learning. In this section, we describe three alternative strategies for sharing image backbones in our model.

**Single image backbone** (Figure 4a). We only employ one

single image backbone for both pose and shape predictions. This is the strategy used in AlignSDF [11].

**Symmetric image backbone** (Figure 4b). To disentangle pose and shape learning, we share the image backbone for hand and object pose estimation, but use a different backbone to extract visual features for SDFs learning.

**Asymmetric image backbone** (Figure 4c). Since hand pose estimation plays a critical role in the task, we use a separate backbone to predict the hand pose, while share the image backbone for object pose predictor and SDF feature encoder.

### 3.5. Training

We apply a two-stage training strategy. In the first stage, we train the hand pose predictor to predict hand joint coordinates  $\psi_h$  with  $\ell_2$  loss  $\mathcal{L}_{hp}$  and an ordinal loss [44]  $\mathcal{L}_{ord}$  to penalize the case if the predicted depth order between the  $i_{th}$  joint and the  $j_{th}$  joint is misaligned with the ground-truth relation  $\mathbb{1}_{i,j}^{ord}$ , which are:

$$\mathcal{L}_{hp} = \frac{1}{21} \sum_{i=1}^{21} \left\| \psi_{h,i} - \hat{\psi}_{h,i} \right\|_2^2, \quad (6)$$

$$\mathcal{L}_{ord} = \sum_{j=2}^{21} \sum_{i=1}^{j-1} \mathbb{1}_{i,j}^{ord} \times \left| (\psi_{h,i} - \psi_{h,j}) \cdot \vec{n} \right|, \quad (7)$$

where  $\vec{n} \in \mathbb{R}^3$  denotes the viewpoint direction. We randomly sample twenty virtual views to optimize  $\mathcal{L}_{ord}$ . Since the proposed kinematic features are based on the predicted hand joints  $\psi_h$ , we empirically find that pretraining the hand joint predictor in the first stage and then freezing its weights can achieve better performance.

In the second training stage, we learn all the modules except the hand joint predictor in an end-to-end manner. We use the  $\ell_2$  loss  $\mathcal{L}_{op}$  to predict the object pose  $\psi_o$  as follows:

$$\mathcal{L}_{op} = \left\| \psi_o - \hat{\psi}_o \right\|_2^2 \quad (8)$$

where  $\hat{\psi}_o$  denote the ground-truth location for the object center. To train the SDFs, we sample many 3D points around the hand-object surface and calculate their ground-truth signed distances to the hand mesh and the object mesh. We use  $\ell_1$  loss to optimize the SDF decoders:

$$\begin{aligned} \mathcal{L}_{hsdf} &= \left\| \text{SDF}_{hand} - \hat{\text{SDF}}_{hand} \right\|_1^1, \\ \mathcal{L}_{osdf} &= \left\| \text{SDF}_{obj} - \hat{\text{SDF}}_{obj} \right\|_1^1, \end{aligned} \quad (9)$$

where  $\hat{\text{SDF}}_{hand}$  and  $\hat{\text{SDF}}_{obj}$  denote ground-truth signed distances to the hand and the object, respectively. The overall training objective  $\mathcal{L}_{shape}$  in the second training stage is:

$$\mathcal{L}_{shape} = \mathcal{L}_{op} + 0.5 \times \mathcal{L}_{hsdf} + 0.5 \times \mathcal{L}_{osdf}. \quad (10)$$

## 4. Experiments

We conduct extensive experiments on two 3D hand-object reconstruction benchmarks to evaluate the effectiveness of our proposed gSDF model.

### 4.1. Datasets

**ObMan** [21] is a large-scale synthetic dataset that contains diverse hand grasping poses on a wide range of objects imported from ShapeNet [8]. We follow previous methods [11, 26, 43, 64] to generate data for SDFs training. First, we remove meshes that contain too many double-sided triangles, which results in 87,190 hand-object meshes. Then, we fit the hand-object mesh into a unit cube and sample 40,000 points inside the cube. For each sampled point, we compute its signed distance to the ground-truth hand mesh and object mesh, respectively. At test time, we report the performance on the whole ObMan test set of 6,285 testing samples.

**DexYCB** [9] is currently the largest real dataset that captures hand and object interactions in videos. Following [11, 61], we focus on right-hand samples and use the official s0 split. We follow the same steps as in ObMan to obtain SDF training samples. To reduce the temporal redundancy, we downsample the video data to 6 frames per second, which results in 29,656 training samples and 5,928 testing samples.

### 4.2. Evaluation metrics

We follow prior works to comprehensively evaluate the 3D reconstructions with multiple metrics as below.

**Hand Chamfer Distance ( $CD_h$ )**. We evaluate Chamfer distance ( $cm^2$ ) between our reconstructed hand mesh and the ground-truth hand mesh. We follow previous works [11, 26] to optimize the scale and translation to align the reconstructed mesh with the ground truth and sample 30,000 points on both meshes to compute Chamfer distance. We report the median Chamfer distance on the test set to reflect the quality of our reconstructed hand mesh.

**Hand F-score ( $FS_h$ )**. Since Chamfer distance is vulnerable to outliers [53, 64], we also report the F-score to evaluate the predicted hand mesh. After aligning the hand mesh with its ground truth, we report F-score at 1mm ( $FS_h@1$ ) and 5mm ( $FS_h@5$ ) thresholds.

**Object Chamfer Distance ( $CD_o$ )**. Following [11, 26], we first use the optimized hand scale and translation to transform the reconstructed object mesh. Then, we follow the same process as  $CD_h$  to compute  $CD_o$  ( $cm^2$ ) and evaluate the quality of our reconstructed object mesh.

**Object F-score ( $FS_o$ )**. We follow the previous work [64] to evaluate the reconstructed object mesh using F-score at 5 mm ( $FS_o@5$ ) and 10 mm ( $FS_o@10$ ) thresholds.

**Hand Joint Error ( $E_h$ )**. To measure the hand pose estimation accuracy, we compute the mean joint error (cm) relative to the hand wrist over all 21 joints in the form of  $\ell_2$  distance.

Table 1. Hand reconstruction performance with different hand kinematic features  $K_*^h$  and visual feature  $V_1$  on DexYCB dataset.

	Wrist only	All joints	$CD_h \downarrow$	$FS_h@1 \uparrow$	$FS_h@5 \uparrow$
$K_1^h$	$\times$	$\times$	0.364	0.154	0.764
$K_2^h$	$\checkmark$	$\times$	0.344	0.167	0.776
$K_3^h$	$\times$	$\checkmark$	<b>0.317</b>	<b>0.171</b>	<b>0.788</b>

Table 2. Object reconstruction performance with different object kinematic features  $K_*^o$  and visual feature  $V_1$  on DexYCB dataset.

	Obj pose	Hand pose	$CD_o \downarrow$	$FS_o@5 \uparrow$	$FS_o@10 \uparrow$
$K_1^o$	$\times$	$\times$	2.06	0.392	0.660
$K_2^o$	$\checkmark$	$\times$	1.93	0.396	0.668
$K_3^o$	$\checkmark$	$\checkmark$	<b>1.71</b>	<b>0.418</b>	<b>0.689</b>

**Object Center Error ( $E_o$ )**. To evaluate the accuracy of our predicted object translation, we report the  $\ell_2$  distance (cm) between the prediction and its ground truth.

Additionally, we report Contact ratio ( $C_r$ ), Penetration depth ( $P_d$ ) and Intersection volume ( $I_v$ ) [11, 21, 26, 61, 63] to present more details about the interaction between the hand mesh and the object mesh. Please see the appendix for more details.

### 4.3. Implementation details

**Model architecture**. We use ResNet-18 [22] as our image backbone. For hand and object pose estimation, we adopt volumetric heatmaps of spatial resolution  $64 \times 64 \times 64$  to localize hand joints and the object center in 3D space. For the spatial-temporal transformer, we use 16 transformer layers with 4 attention heads. We present more details about our model architecture in the appendix.

**Training details**. We take the image crop of the hand-object region according to their bounding boxes for DexYCB benchmark. Then, we modify camera intrinsic and extrinsic parameters [36, 65] accordingly and take the cropped image as the input to our model. The spatial size of input images is  $256 \times 256$  for all our models. We perform data augmentation including rotation ( $[-45^\circ, 45^\circ]$ ) and color jittering. During SDF training, we randomly sample 1000 points (500 points inside the mesh and 500 points outside the mesh) for the hand and the object, respectively. We train our model with a batch size of 256 for 1600 epochs on both ObMan and DexYCB using the Adam optimizer [27] with 4 NVIDIA RTX 3090 GPUs. We use an initial learning rate of  $1 \times 10^{-4}$  and decay it by half every 600 epochs. It takes 22 hours for training on DexYCB and 60 hours on ObMan dataset.

### 4.4. Ablation studies

We carry out ablations on the DexYCB dataset to validate different components in our gSDF model. We evaluate different settings of hand kinematic features ( $K_*^h$  in Table 1), object kinematic features ( $K_*^o$  in Table 2), and visual features

Table 3. Hand-object reconstruction performance with different visual features on DexYCB dataset. The visual features are combined with the best kinematic features  $K_3^h$  (Table 1) and  $K_3^o$  (Table 2) to reconstruct hand and object respectively.

	Transformer				$CD_h \downarrow$	$FS_h@1 \uparrow$	$FS_h@5 \uparrow$	$CD_o \downarrow$	$FS_o@5 \uparrow$	$FS_o@10 \uparrow$	$E_h \downarrow$	$E_o \downarrow$
	Global	Local	Spatial	Temp.								
$V_1$	✓	×	×	×	0.317	0.171	0.788	1.71	0.418	0.689	1.44	<b>1.91</b>
$V_2$	×	✓	×	×	0.310	0.172	0.795	1.71	0.426	0.694	1.44	1.98
$V_3$	×	✓	✓	×	0.304	0.174	0.797	1.60	0.434	0.703	1.44	1.94
$V_4$	×	✓	✓	✓	<b>0.302</b>	<b>0.177</b>	<b>0.801</b>	<b>1.55</b>	<b>0.437</b>	<b>0.709</b>	<b>1.44</b>	1.96

Table 4. Hand-object reconstruction performance using different image backbone sharing strategies on DexYCB dataset. The ablation is carried out with visual features  $V_1$  and kinematic features  $K_3^h$  and  $K_3^o$ .

Backbone	$CD_h \downarrow$	$FS_h@1 \uparrow$	$FS_h@5 \uparrow$	$CD_o \downarrow$	$FS_o@5 \uparrow$	$FS_o@10 \uparrow$	$E_h \downarrow$	$E_o \downarrow$
Single	0.411	0.148	0.741	1.88	0.402	0.674	1.72	<b>1.83</b>
Symmetric	0.324	0.168	0.779	1.84	0.405	0.672	1.46	1.93
Asymmetric	<b>0.317</b>	<b>0.171</b>	<b>0.788</b>	<b>1.71</b>	<b>0.418</b>	<b>0.689</b>	<b>1.44</b>	1.91

( $V_*$  in Table 3). We use the asymmetric image backbone if not otherwise mentioned.

**Hand kinematic feature.** In Table 1, we evaluate the contribution of the proposed hand kinematic features for 3D hand reconstruction. The model in  $K_1^h$  does not use any pose priors to transform the 3D point. The model in  $K_2^h$  only uses the hand wrist pose to transform the 3D point as AlignSDF [11]. Our model in  $K_3^h$  computes the transformations to all the hand joints, which achieves the best performance on all the evaluation metrics. Compared to  $K_1^h$  without any pose priors, our model achieves more than 12% and 9% improvement on  $CD_h$  and  $FS_h@1$ , respectively. Compared to  $K_2^h$  with only hand wrist, our model greatly reduces the hand Chamfer distance from  $0.344 \text{ cm}^2$  to  $0.317 \text{ cm}^2$ , leading to 7.8% relative gains. These results demonstrate the significance of pose priors and the advantage of gSDF for 3D hand reconstruction.

**Object kinematic feature.** In Table 2, we validate the effectiveness of our proposed object kinematic feature. The model in  $K_1^o$  does not contain any pose priors, while the model in  $K_2^o$  aligns query points to the object center as in [11]. Our model in  $K_3^o$  further employs the hand pose to produce the object kinematic feature, which significantly boosts the performance for the object reconstruction on different metrics. Compared to  $K_2^o$ , our proposed object kinematic feature achieves more than 11% and 5.5% improvement on  $CD_o$  and  $FS_o@5$ , respectively.

**Visual features.** We compare different visual features for SDF prediction in Table 3.  $V_1$  uses the global visual feature *e.g.* the average pooling of ResNet feature map as in previous works [11, 26]. Our local visual features  $V_2$  derived from the geometry alignment with the query point reduces the hand Chamfer distance from  $0.317 \text{ cm}^2$  to  $0.310 \text{ cm}^2$ . However, it shows less improvement on the object shape accuracy. In  $V_3$  and  $V_4$ , we use the transformer model to refine the feature maps. To ablate the improvement from the transformer architecture and from the temporal information




Figure 5. The qualitative comparison between our single-frame model built with the transformer and our video model.

in videos, we only use transformer for each single frame in  $V_3$  while use it for multiple frames in  $V_4$ . We can see that the transformer architecture alone is beneficial for the reconstruction. Enhancing the visual features with temporal contexts further improves the performance in terms of all the evaluation metrics especially for the objects. In Figure 5, compared with our single-frame model built with the transformer, our video model can make more robust predictions under some hard cases (*e.g.*, motion blur). Although the reconstruction of the *can* is not accurate in the first example, our model tends to produce more regular shapes.

**Image backbone sharing strategy.** Results of using different strategies for image backbone sharing are presented in Table 4. We train all the three models using the two-stage strategy described in Section 3.5. The model with one single backbone achieves the worst performance under most of the evaluation metrics. This is because the pose learning and shape learning compete with each other during training. The symmetric strategy to separate backbones for pose and SDFs performs better than the single backbone model. Our asymmetric strategy with a separate backbone for hand pose estimation and a shared backbone for object pose and SDF feature encoder achieves the best performance. We also em-



Table 5. Comparison with state-of-the-art methods on the image ObMan dataset.

Methods	CD <sub>h</sub> ↓	FS <sub>h</sub> @1 ↑	FS <sub>h</sub> @5 ↑	CD <sub>o</sub> ↓	FS <sub>o</sub> @5 ↑	FS <sub>o</sub> @10 ↑	E <sub>h</sub> ↓	E <sub>o</sub> ↓
Hasson <i>et al.</i> [21]	0.415	0.138	0.751	3.60	0.359	0.590	1.13	-
Karunratanakul <i>et al.</i> [26]	0.261	-	-	6.80	-	-	-	-
Ye <i>et al.</i> [64]	-	-	-	-	0.420	0.630	-	-
Chen <i>et al.</i> [11]	0.136	0.302	0.913	3.38	0.404	0.636	1.27	<b>3.29</b>
gSDF (Ours)	<b>0.112</b>	<b>0.332</b>	<b>0.935</b>	<b>3.14</b>	<b>0.438</b>	<b>0.660</b>	<b>0.93</b>	3.43

Table 6. Comparison with state-of-the-art methods on the video DexYCB dataset.

Methods	CD <sub>h</sub> ↓	FS <sub>h</sub> @1 ↑	FS <sub>h</sub> @5 ↑	CD <sub>o</sub> ↓	FS <sub>o</sub> @5 ↑	FS <sub>o</sub> @10 ↑	E <sub>h</sub> ↓	E <sub>o</sub> ↓
Hasson <i>et al.</i> [21]	0.537	0.115	0.647	1.94	0.383	0.642	1.67	-
Karunratanakul <i>et al.</i> [26]	0.364	0.154	0.764	2.06	0.392	0.660	-	-
Chen <i>et al.</i> [11]	0.358	0.162	0.767	1.83	0.410	0.679	1.58	<b>1.78</b>
Chen <i>et al.</i> [11] <sup>1†</sup>	0.344	0.167	0.776	1.81	0.413	0.687	1.57	1.93
gSDF (Ours)	<b>0.302</b>	<b>0.177</b>	<b>0.801</b>	<b>1.55</b>	<b>0.437</b>	<b>0.709</b>	<b>1.44</b>	1.96



Figure 6. Qualitative results of our model on test images from the ObMan and DexYCB benchmarks. Our model produces convincing results for different grasping poses and diverse objects.

pirically find that learning the object pose and SDFs together improves both the pose accuracy and the shape accuracy. The possible reason is that estimating object pose also helps our model to focus more on hand-object regions and boosts the 3D reconstruction accuracy.

#### 4.5. Comparison with state of the art

We compare our gSDF model with state-of-the-art methods on ObMan and DexYCB benchmarks. In Figure 6, we qualitatively demonstrate that our approach can produce convincing 3D hand-object reconstruction results.

<sup>1†</sup>To make more fair comparison with Chen *et al.* [11], we adapt their model to the same asymmetric backbone structure as used in our method.

**ObMan.** Table 5 shows the comparison of hand and object reconstruction results on the synthetic ObMan dataset. Since ObMan does not contain video data, we do not use the spatial-temporal transformer in this model. The proposed gSDF outperforms previous methods by a significant margin. Compared with the recent method [64] that only reconstructs hand-held objects, our joint method produces more accurate object meshes. gSDF achieves a 17.6% improvement on CD<sub>h</sub> and a 7.1% improvement on CD<sub>o</sub> over the state-of-the-art accuracy, which indicates that our model can better reconstruct both hand meshes and diverse object meshes.

**DexYCB.** Table 6 presents results on the DexYCB benchmark. We also show the performance of AlignSDF [11] with two backbones ([11]-2BB). Our model demonstrates a large improvement over recent methods. In particular, it advances the state-of-the-art accuracy on CD<sub>h</sub> and CD<sub>o</sub> by 12.2% and 14.4%, respectively. The high accuracy of gSDF on DexYCB demonstrates that it generalizes well to real images.

## 5. Conclusion

In this work, we propose a geometry-driven SDF (gSDF) approach for 3D hand and object reconstruction. We explicitly model the underlying 3D geometry to guide the SDF learning. We first estimate poses of hands and objects according to kinematic chains of pose transformations, and then derive kinematic features and local visual features using the geometry information for signed distance prediction. Extensive experiments on ObMan and DexYCB datasets demonstrate the effectiveness of our proposed method.

**Acknowledgements.** This work was granted access to the HPC resources of IDRIS under the allocation AD011013147 made by GENCI. This work was funded in part by the French government under management of Agence Nationale de la Recherche as part of the “Investissements d’avenir” program, reference ANR19-P3IA-0001 (PRAIRIE 3IA Institute) and by Louis Vuitton ENS Chair on Artificial Intelligence. We thank Yana Hasson for helpful discussions.

## References

- [1] Anurag Arnab, Mostafa Dehghani, Georg Heigold, Chen Sun, Mario Lučić, and Cordelia Schmid. ViViT: A video vision transformer. In *ICCV*, 2021. 5
- [2] Seungryul Baek, Kwang In Kim, and Tae-Kyun Kim. Pushing the envelope for RGB-based dense 3D hand pose estimation via neural rendering. In *CVPR*, 2019. 2
- [3] Luca Ballan, Aparna Taneja, Jürgen Gall, Luc Van Gool, and Marc Pollefeys. Motion capture of hands in action using discriminative salient points. In *ECCV*, 2012. 2
- [4] Gedas Bertasius, Heng Wang, and Lorenzo Torresani. Is space-time attention all you need for video understanding? In *ICML*, 2021. 5
- [5] Adnane Boukhayma, Rodrigo de Bem, and Philip HS Torr. 3D hand shape and pose from images in the wild. In *CVPR*, 2019. 2
- [6] Romain Brégier. Deep regression on manifolds: a 3D rotation case study. In *3DV*, 2021. 3, 4
- [7] Zhe Cao, Ilija Radosavovic, Angjoo Kanazawa, and Jitendra Malik. Reconstructing hand-object interactions in the wild. In *ICCV*, 2021. 1, 2
- [8] Angel X Chang, Thomas Funkhouser, Leonidas Guibas, Pat Hanrahan, Qixing Huang, Zimo Li, Silvio Savarese, Manolis Savva, Shuran Song, Hao Su, et al. ShapeNet: An information-rich 3D model repository. *arXiv preprint arXiv:1512.03012*, 2015. 6
- [9] Yu-Wei Chao, Wei Yang, Yu Xiang, Pavlo Molchanov, Ankur Handa, Jonathan Tremblay, Yashraj S Narang, Karl Van Wyk, Umar Iqbal, Stan Birchfield, et al. DexYCB: A benchmark for capturing hand grasping of objects. In *CVPR*, 2021. 1, 2, 6
- [10] Xingyu Chen, Yufeng Liu, Chongyang Ma, Jianlong Chang, Huayan Wang, Tian Chen, Xiaoyan Guo, Pengfei Wan, and Wen Zheng. Camera-space hand mesh recovery via semantic aggregation and adaptive 2D-1D registration. In *CVPR*, 2021. 2
- [11] Zerui Chen, Yana Hasson, Cordelia Schmid, and Ivan Laptev. AlignSDF: Pose-Aligned signed distance fields for hand-object reconstruction. In *ECCV*, 2022. 1, 2, 3, 4, 5, 6, 7, 8, 12, 13, 14
- [12] Zhiqin Chen and Hao Zhang. Learning implicit fields for generative shape modeling. In *CVPR*, 2019. 2
- [13] Enric Corona, Tomas Hodan, Minh Vo, Francesc Moreno-Noguer, Chris Sweeney, Richard Newcombe, and Lingni Ma. LISA: Learning implicit shape and appearance of hands. In *CVPR*, 2022. 2
- [14] Thibault Groueix, Matthew Fisher, Vladimir G Kim, Bryan C Russell, and Mathieu Aubry. A papier-mâché approach to learning 3D surface generation. In *CVPR*, 2018. 2
- [15] Henning Hamer, Juergen Gall, Thibaut Weise, and Luc Van Gool. An object-dependent hand pose prior from sparse training data. In *CVPR*, 2010. 2
- [16] Henning Hamer, Konrad Schindler, Esther Koller-Meier, and Luc Van Gool. Tracking a hand manipulating an object. In *ICCV*, 2009. 2
- [17] Shreyas Hampali, Mahdi Rad, Markus Oberweger, and Vincent Lepetit. HOnnotate: A method for 3D annotation of hand and object poses. In *CVPR*, 2020. 1, 2
- [18] Shreyas Hampali, Sayan Deb Sarkar, Mahdi Rad, and Vincent Lepetit. Keypoint Transformer: Solving joint identification in challenging hands and object interactions for accurate 3D pose estimation. In *CVPR*, 2022. 1, 2
- [19] Yana Hasson, Bugra Tekin, Federica Bogo, Ivan Laptev, Marc Pollefeys, and Cordelia Schmid. Leveraging photometric consistency over time for sparsely supervised hand-object reconstruction. In *CVPR*, 2020. 1, 2, 4
- [20] Yana Hasson, Gül Varol, Cordelia Schmid, and Ivan Laptev. Towards unconstrained joint hand-object reconstruction from RGB videos. In *3DV*, 2021. 2
- [21] Yana Hasson, Gul Varol, Dimitrios Tzionas, Igor Kalevtykh, Michael J Black, Ivan Laptev, and Cordelia Schmid. Learning joint reconstruction of hands and manipulated objects. In *CVPR*, 2019. 1, 2, 4, 6, 8, 12, 13
- [22] Kaiming He, Xiangyu Zhang, Shaoqing Ren, and Jian Sun. Deep residual learning for image recognition. In *CVPR*, 2016. 4, 6
- [23] Tony Heap and David Hogg. Towards 3D hand tracking using a deformable model. In *FG*, 1996. 2
- [24] Umar Iqbal, Pavlo Molchanov, Thomas Breuel Juergen Gall, and Jan Kautz. Hand pose estimation via latent 2.5D heatmap regression. In *ECCV*, 2018. 1, 2
- [25] Korrawe Karunratanakul, Adrian Spurr, Zicong Fan, Otmar Hilliges, and Siyu Tang. A skeleton-driven neural occupancy representation for articulated hands. In *3DV*, 2021. 2
- [26] Korrawe Karunratanakul, Jinlong Yang, Yan Zhang, Michael J Black, Krikamol Muandet, and Siyu Tang. Grasping Field: Learning implicit representations for human grasps. In *3DV*, 2020. 1, 2, 3, 4, 6, 7, 8, 12, 13
- [27] Diederik P Kingma and Jimmy Ba. Adam: A method for stochastic optimization. *arXiv preprint arXiv:1412.6980*, 2014. 6
- [28] Nikos Kolotouros, Georgios Pavlakos, Michael J Black, and Kostas Daniilidis. Learning to reconstruct 3D human pose and shape via model-fitting in the loop. In *ICCV*, 2019. 3, 4
- [29] Dominik Kulon, Riza Alp Güler, I. Kokkinos, M. Bronstein, and S. Zafeiriou. Weakly-supervised mesh-convolutional hand reconstruction in the wild. In *CVPR*, 2020. 2
- [30] Dominik Kulon, Haoyang Wang, Riza Alp Güler, Michael M. Bronstein, and Stefanos Zafeiriou. Single image 3D hand reconstruction with mesh convolutions. In *BMVC*, 2019. 2
- [31] Vincent Lepetit. Recent advances in 3D object and hand pose estimation. *arXiv preprint arXiv:2006.05927*, 2020. 2
- [32] Jiefeng Li, Chao Xu, Zhicun Chen, Siyuan Bian, Lixin Yang, and Cewu Lu. HybriK: A hybrid analytical-neural inverse kinematics solution for 3D human pose and shape estimation. In *CVPR*, 2021. 12
- [33] Mengcheng Li, Liang An, Hongwen Zhang, Lianpeng Wu, Feng Chen, Tao Yu, and Yebin Liu. Interacting attention graph for single image two-hand reconstruction. In *CVPR*, 2022. 2
- [34] William E Lorensen and Harvey E Cline. Marching Cubes: A high resolution 3D surface construction algorithm. *TOG*, 1987. 3

- [35] Jun Lv, Wenqiang Xu, Lixin Yang, Sucheng Qian, Chongzhao Mao, and Cewu Lu. HandTailor: Towards high-precision monocular 3D hand recovery. In *BMVC*, 2021. 2
- [36] Dushyant Mehta, Helge Rhodin, Dan Casas, Pascal Fua, Oleksandr Sotnychenko, Weipeng Xu, and Christian Theobalt. Monocular 3D human pose estimation in the wild using improved CNN supervision. In *3DV*, 2017. 6
- [37] Hao Meng, Sheng Jin, Wentao Liu, Chen Qian, Mengxiang Lin, Wanli Ouyang, and Ping Luo. 3D interacting hand pose estimation by hand de-occlusion and removal. In *ECCV*, 2022. 2
- [38] Lars Mescheder, Michael Oechsle, Michael Niemeyer, Sebastian Nowozin, and Andreas Geiger. Occupancy Networks: Learning 3D reconstruction in function space. In *CVPR*, 2019. 2
- [39] Gyeongsik Moon, Ju Yong Chang, and Kyoung Mu Lee. V2V-PoseNet: Voxel-to-voxel prediction network for accurate 3D hand and human pose estimation from a single depth map. In *CVPR*, 2018. 1, 2, 4
- [40] Franziska Mueller, Florian Bernard, Oleksandr Sotnychenko, Dushyant Mehta, Srinath Sridhar, Dan Casas, and Christian Theobalt. Generated hands for real-time 3D hand tracking from monocular RGB. In *CVPR*, 2018. 2
- [41] Franziska Mueller, Micah Davis, Florian Bernard, Oleksandr Sotnychenko, Miekeal Verschoor, Miguel A Otaduy, Dan Casas, and Christian Theobalt. Real-time pose and shape reconstruction of two interacting hands with a single depth camera. *TOG*, 2019. 2
- [42] Iason Oikonomidis, Nikolaos Kyriazis, and Antonis A Argyros. Full DOF tracking of a hand interacting with an object by modeling occlusions and physical constraints. In *ICCV*, 2011. 2
- [43] Jeong Joon Park, Peter Florence, Julian Straub, Richard Newcombe, and Steven Lovegrove. DeepSDF: Learning continuous signed distance functions for shape representation. In *CVPR*, 2019. 2, 6
- [44] Georgios Pavlakos, Xiaowei Zhou, and Kostas Daniilidis. Ordinal depth supervision for 3D human pose estimation. In *CVPR*, 2018. 5
- [45] Georgios Pavlakos, Xiaowei Zhou, Konstantinos G Derpanis, and Kostas Daniilidis. Coarse-to-fine volumetric prediction for single-image 3D human pose. In *CVPR*, 2017. 4
- [46] James M Rehg and Takeo Kanade. Visual tracking of high DOF articulated structures: an application to human hand tracking. In *ECCV*, 1994. 2
- [47] Javier Romero, Dimitrios Tzionas, and Michael J. Black. Embodied Hands: Modeling and capturing hands and bodies together. *TOG*, 2017. 1, 2
- [48] Shunsuke Saito, Zeng Huang, Ryota Natsume, Shigeo Morishima, Angjoo Kanazawa, and Hao Li. PiFu: Pixel-aligned implicit function for high-resolution clothed human digitization. In *ICCV*, 2019. 3, 4
- [49] Adrian Spurr, Aneesh Dahiya, Xi Wang, Xucong Zhang, and Otmar Hilliges. Self-supervised 3D hand pose estimation from monocular RGB via contrastive learning. In *ICCV*, 2021. 2
- [50] Srinath Sridhar, Franziska Mueller, Michael Zollhöfer, Dan Casas, Antti Oulasvirta, and Christian Theobalt. Real-time joint tracking of a hand manipulating an object from RGB-D input. In *ECCV*, 2016. 2
- [51] Xiao Sun, Bin Xiao, Fangyin Wei, Shuang Liang, and Yichen Wei. Integral human pose regression. In *ECCV*, 2018. 2, 4
- [52] Danhang Tang, Hyung Jin Chang, Alykhan Tejani, and Tae-Kyun Kim. Latent regression forest: Structured estimation of 3D articulated hand posture. In *CVPR*, 2014. 1, 2
- [53] Maxim Tatarchenko, Stephan R Richter, René Ranftl, Zhuwen Li, Vladlen Koltun, and Thomas Brox. What do single-view 3D reconstruction networks learn? In *CVPR*, 2019. 6
- [54] Bugra Tekin, Federica Bogo, and Marc Pollefeys. H+O: Unified egocentric recognition of 3D hand-object poses and interactions. In *CVPR*, 2019. 1, 2
- [55] Tze Ho Elden Tse, Kwang In Kim, Ales Leonardis, and Hyung Jin Chang. Collaborative learning for hand and object reconstruction with attention-guided graph convolution. In *CVPR*, 2022. 1, 2
- [56] Aggeliki Tsoli and Antonis A Argyros. Joint 3D tracking of a deformable object in interaction with a hand. In *ECCV*, 2018. 2
- [57] Dimitrios Tzionas and Juergen Gall. 3D object reconstruction from hand-object interactions. In *ICCV*, 2015. 2
- [58] Jiayi Wang, Franziska Mueller, Florian Bernard, Suzanne Sorli, Oleksandr Sotnychenko, Neng Qian, Miguel A Otaduy, Dan Casas, and Christian Theobalt. RGB2Hands: Real-time tracking of 3D hand interactions from monocular RGB video. *TOG*, 2020. 2
- [59] Yangang Wang, Jianyuan Min, Jianjie Zhang, Yebin Liu, Feng Xu, Qionghai Dai, and Jinxiang Chai. Video-based hand manipulation capture through composite motion control. *TOG*, 2013. 2
- [60] Fu Xiong, Boshen Zhang, Yang Xiao, Zhiguo Cao, Taidong Yu, Joey Tianyi Zhou, and Junsong Yuan. A2J: Anchor-to-joint regression network for 3D articulated pose estimation from a single depth image. In *ICCV*, 2019. 2
- [61] Lixin Yang, Kailin Li, Xinyu Zhan, Jun Lv, Wenqiang Xu, Jiefeng Li, and Cewu Lu. ArtiBoost: Boosting articulated 3D hand-object pose estimation via online exploration and synthesis. In *CVPR*, 2022. 2, 6
- [62] Lixin Yang, Kailin Li, Xinyu Zhan, Fei Wu, Anran Xu, Liu Liu, and Cewu Lu. OakInk: A large-scale knowledge repository for understanding hand-object interaction. In *CVPR*, 2022. 1, 2
- [63] Lixin Yang, Xinyu Zhan, Kailin Li, Wenqiang Xu, Jiefeng Li, and Cewu Lu. CPF: Learning a contact potential field to model the hand-object interaction. In *ICCV*, 2021. 1, 2, 6
- [64] Yufei Ye, Abhinav Gupta, and Shubham Tulsiani. What's in your hands? 3D reconstruction of generic objects in hands. In *CVPR*, 2022. 2, 3, 4, 6, 8, 13
- [65] Frank Yu, Mathieu Salzmann, Pascal Fua, and Helge Rhodin. PCLs: Geometry-aware neural reconstruction of 3D pose with perspective crop layers. In *CVPR*, 2021. 6
- [66] Shanxin Yuan, Guillermo Garcia-Hernando, Björn Stenger, Gyeongsik Moon, Ju Yong Chang, Kyoung Mu Lee, Pavlo Molchanov, Jan Kautz, Sina Honari, Lihao Ge, Junsong

- Yuan, Xinghao Chen, Guijin Wang, Fan Yang, Kai Akiyama, Yang Wu, Qingfu Wan, Meysam Madadi, Sergio Escalera, Shile Li, Dongheui Lee, Iason Oikonomidis, Antonis Argyros, and Tae-Kyun Kim. Depth-based 3D hand pose estimation: From current achievements to future goals. In *CVPR*, June 2018. 2
- [67] Yi Zhou, Connelly Barnes, Jingwan Lu, Jimei Yang, and Hao Li. On the continuity of rotation representations in neural networks. In *CVPR*, 2019. 3, 4
- [68] Christian Zimmermann and Thomas Brox. Learning to estimate 3D hand pose from single RGB images. In *ICCV*, 2017. 1, 2



## Appendix

In the appendix, we provide more details of our method and additional results. We first present details of our model architecture in Section A. Then in Section B, we provide more details about solving hand poses from predicted 3D joints using inverse kinematics. Finally, we discuss additional experimental results in Section C.

### A. Network Architecture

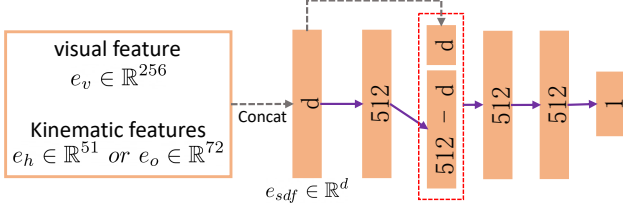


Figure 7. Network architecture used for our hand and object SDF decoders. Following [11, 26], we use five fully-connected layers (marked in purple) for the SDF decoder. The number in the box denotes the dimension of features.

For our SDF decoders (see Figure 2 in the original paper) we adopt the model architecture used in [11, 26] which employ five fully-connected layers as the decoder as illustrated in Figure 7. Given visual feature  $e_v \in \mathbb{R}^{256}$  from the input image (Section 3.2) and kinematic features  $e_h \in \mathbb{R}^{51}$  or  $e_o \in \mathbb{R}^{72}$  from the query point (Section 3.3), we concatenate them together to build a  $d$ -dimensional vector  $e_{sdf}$  and feed it into the SDF decoder.

### B. Hand Kinematics

In this section, we first introduce the forward kinematics and inverse kinematics for the hand as shown in Figure 8(a). Then we present how to use inverse kinematics to calculate hand poses from predicted 3D joints in our method.

**Forward Kinematics.** Forward kinematics is usually defined as the process to compute posed hand joints  $\psi_p \in \mathbb{R}^{21 \times 3}$  from given hand poses (*i.e.*, relative rotations  $\theta \in \mathbb{R}^{16 \times 3}$  and relative translations  $\phi \in \mathbb{R}^{16 \times 3}$ ) and template hand joints  $\psi_t \in \mathbb{R}^{21 \times 3}$ . The  $k_{th}$  joint in  $\psi_p$  can be computed as:

$$\begin{aligned} \psi_{p,k} &= R_k \cdot \phi_k + \psi_{p,pa(k)}, \\ R_k &= R_{pa(k)} \cdot \exp(\theta_k), \end{aligned} \quad (11)$$

where  $R_k$  denotes the global rotation matrix for the  $k_{th}$  joint and  $pa(\cdot)$  returns the parent index of the  $k_{th}$  joint.  $\exp(\cdot)$  denotes *Rodrigues formula* to convert  $\theta_k$  into the form of the rotation matrix. We follow the inverse order of the kinematic chain to derive the global rotation for the  $k_{th}$  joint. For simplicity, we assume that all hands share the same template and set the relative translation as  $\phi_k = \psi_{t,k} - \psi_{t,pa(k)}$ , which

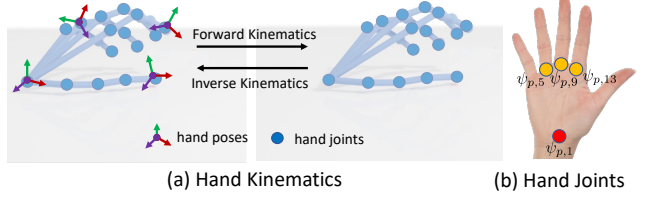


Figure 8. Illustration of hand kinematics. In Figure (a), we show functions of forward kinematics and inverse kinematics. In Figure (b), we show relevant joints (marked in yellow) that are involved in the computation of the hand wrist rotation.

Table 7. Comparison with state-of-the-art methods on ObMan.

Method	$C_r$	$P_d$	$I_v$
Hasson <i>et al.</i> [21]	94.8%	1.20	6.25
Karunratanakul <i>et al.</i> [26]	69.6%	0.23	0.20
Chen <i>et al.</i> [11]	95.5%	0.66	2.81
gSDF (Ours)	89.8%	0.42	1.17

simplifies the computation of Equation 11 to:

$$\begin{aligned} \psi_{p,k} &= R_k \cdot (\psi_{t,k} - \psi_{t,pa(k)}) + \psi_{p,pa(k)}, \\ R_k &= R_{pa(k)} \cdot \exp(\theta_k). \end{aligned} \quad (12)$$

**Inverse Kinematics.** Given posed hand joints  $\psi_p$  and template hand joints  $\psi_t$ , inverse kinematics solves relative hand poses ( $\theta, \phi$ ) that defines the transformations from  $\psi_t$  to  $\psi_p$ . As we do in forward kinematics, we also omit  $\phi$  in the computation of inverse kinematics and only solves relative hand rotations  $\theta$ . We first derive the hand wrist rotation matrix  $R_1 \in \mathbb{R}^{3 \times 3}$  from the orientation of three connected joints as shown in Figure 8(b) and formulate it as an optimization problem:

$$R_1 = \arg \min_{R \in \mathbb{SO}^3} \sum_{i \in \{5,9,13\}} \|\psi_{p,i} - R \cdot \psi_{t,i}\|_2^2, \quad (13)$$

where we can apply Singular Value Decomposition (SVD) as in [32] to solve this problem. Then, we follow the hand kinematic chain and solve the 3D rotation recursively for each joint. To this end, we rewrite Equation 12 defined in forward kinematics:

$$R_{pa(k)}^{-1}(\psi_{p,k} - \psi_{p,pa(k)}) = \exp(\theta_k)(\psi_{t,k} - \psi_{t,pa(k)}). \quad (14)$$

Then, we could derive the norm and orientation of  $\theta_k$  by computing the dot product and cross product between the vector  $R_{pa(k)}^{-1}(\psi_{p,k} - \psi_{p,pa(k)})$  and the vector  $\psi_{t,k} - \psi_{t,pa(k)}$ , respectively.

Table 8. Comparison with state-of-the-art methods on DexYCB.

Method	$C_r$	$P_d$	$I_v$
Hasson <i>et al.</i> [21]	95.7%	1.15	9.64
Karunratanakul <i>et al.</i> [26]	96.0%	0.92	6.62
Chen <i>et al.</i> [11]	96.6%	1.08	8.40
gSDF (Ours)	95.4%	0.94	6.55

Table 9. Object reconstruction performance with different object kinematic features on DexYCB dataset. \* denotes our re-implementation of the method proposed in Ye *et al.* [64].

Model	Obj. Pose	$CD_o \downarrow$	$FS_o@5 \uparrow$	$FS_o@10 \uparrow$
R1 Ye <i>et al.</i> [64]	×	-	0.420	0.630
R2 Ye <i>et al.</i> *	×	2.09	0.404	0.663
R3 gSDF	×	1.78	0.411	0.676
R4 (Ours)	✓	<b>1.71</b>	<b>0.418</b>	<b>0.689</b>

Table 10. Comparing computational requirements of different models when reconstructing hand and object meshes of resolution  $128 \times 128 \times 128$  from an image on an NVIDIA 1080Ti GPU.

Method	Input	GPU Memory	Latency
[26]	Image	2357Mb	2.87s
[11]	Image	2847Mb	3.17s
Ours	Image	3425Mb	3.23s
Ours	Video	3764Mb	4.14s

Table 11. Comparison of our method with AlignSDF [11] on DexYCB while using different numbers of backbones (BB).

Model	$CD_h \downarrow$	$FS_h@1 \uparrow$	$FS_h@5 \uparrow$	$CD_o \downarrow$	$FS_o@5 \uparrow$	$FS_o@10 \uparrow$
[11]-1BB	0.358	0.162	0.767	<b>1.83</b>	0.410	0.679
Ours-1BB	<b>0.329</b>	<b>0.166</b>	<b>0.787</b>	1.88	<b>0.420</b>	<b>0.689</b>
[11]-2BB	0.344	0.167	0.776	1.81	0.413	0.687
Ours-2BB	<b>0.310</b>	<b>0.172</b>	<b>0.795</b>	<b>1.71</b>	<b>0.426</b>	<b>0.694</b>
Ours-3BB	0.326	0.168	0.784	1.82	0.414	0.679

## C. Experimental Results

### C.1. Evaluations using additional metrics

To provide a more comprehensive view about our 3D reconstruction performance, we also report Contact Ratio ( $C_r$ ), Penetration Depth ( $P_d$ ) (cm) and Intersection Volume ( $I_v$ ) ( $cm^3$ ) for our models. We follow the same process as previous works [11, 26] to compute these metrics. As shown in Table 7 and Table 8, we can observe that our approach can generate results with relatively low Penetration Depth ( $P_d$ ) and Intersection Volume ( $I_v$ ) on both the ObMan and DexYCB benchmarks, which suggests that our model can produce physically plausible 3D reconstruction of hand and object meshes. Table 10 compares the speed and memory of

different models. Our image model only slightly increases compute compared to [11, 26].

### C.2. Comparison with Ye *et al.* [64]

As Ye *et al.* [64] is a close work related to ours, we provide more ablation results for comparison with Ye *et al.* [64] in Table 9. The main differences between Ye *et al.* [64] and our work are three-fold. Firstly, they focus on 3D hand-held object reconstruction instead of joint hand-object reconstruction. Secondly, they only consider the hand poses for object reconstruction without object poses, and the hand poses are predicted from an off-the-shelf model. Finally, a larger SDF decoder is used in their work while we follow [11, 26] and use a smaller decoder architecture. Therefore, in Table 9, we only compare the object reconstruction performance. We also re-implement Ye *et al.* [64] (R2 in Table 9) using the same SDF decoder and the same predicted hand poses as ours for a fair comparison. The model in R3 indicates that the joint optimization of hand-object reconstruction is beneficial compared to the model in R2. Our model in R4 uses both hand poses and object poses to produce object kinematic features and achieves the best performance on all the metrics for 3D object reconstruction.

### C.3. Ablations on the number of backbones

Table 11 reports additional results showing improvements of our method over [11] while using the same number of backbones. We note that all models in this table are trained with the local visual features  $V_2$  defined in Table 3. We observe that gSDF can still outperform AlignSDF [11] under a single backbone setting. For a better comparison, we also extend AlignSDF to two backbones and train it with the two-stage strategy. 2BB results in Table 11 show that our method outperforms [11] even when both methods use two backbones. We further conduct an experiment with three backbones, where we use three separate backbones for hand and object pose estimation and SDF learning. We observe that 3BB consumes more resources without improving performance. This shows that object pose estimation and SDF learning benefit from a shared backbone in our 2BB asymmetric architecture.

### C.4. Qualitative results

In this section, we include more qualitative examples in Figure 10 to show that our approach can reconstruct high-quality hand meshes and object meshes for some challenging cases. We also qualitatively compare our method with a most recent work AlignSDF [11] on both the ObMan and DexYCB benchmarks. As shown in Figure 9, we can observe that our method produces more realistic reconstruction results. Even for some objects with thin structures (*e.g.*, bowl), our method can still faithfully recover their 3D surfaces.




Figure 9. Qualitative comparison between AlignSDF [11] and our gSDF. Our approach can produce more realistic hand and object reconstruction results.

### C.5. Failure cases analysis

In this section, we analyze some typical patterns for our method on the DexYCB benchmark. As shown in Figure 11,

our method sometimes makes unreliable predictions in cluttered scenes. Our method uses a hand-relative coordinate system. Hence, the reconstruction of both hands and objects may fail for scenes with heavily occluded hands. Since





incorrect scales. For some objects with complex geometric topology, it is still difficult to produce accurate 3D reconstructions under strong motion blur.

Figure 10. Qualitative results of our model on test images from the ObMan and DexYCB benchmarks. Our approach can produce convincing 3D reconstruction results for different hand grasping poses and challenging objects.




Figure 11. Failure cases analysis of our method on the DexYCB benchmark.

our method takes monocular RGB frames as the input, reconstructed objects, especially for big objects, might have