



MAC Protocol for Cooperative Networks with Efficient Selection of Relay Terminals

Benoît Escrig

► To cite this version:

Benoît Escrig. MAC Protocol for Cooperative Networks with Efficient Selection of Relay Terminals. Consumer Communications and Networking Conference (CCNC 2011), IEEE, Jan 2011, Las Vegas, NV, United States. pp.1103-1107, <10.1109/CCNC.2011.5766339>. <hal-04087654>

HAL Id: hal-04087654

<https://hal.science/hal-04087654v1>

Submitted on 3 May 2023

HAL is a multi-disciplinary open access archive for the deposit and dissemination of scientific research documents, whether they are published or not. The documents may come from teaching and research institutions in France or abroad, or from public or private research centers.

L'archive ouverte pluridisciplinaire **HAL**, est destinée au dépôt et à la diffusion de documents scientifiques de niveau recherche, publiés ou non, émanant des établissements d'enseignement et de recherche français ou étrangers, des laboratoires publics ou privés.



HAL Authorization



Open Archive TOULOUSE Archive Ouverte (OATAO)

OATAO is an open access repository that collects the work of Toulouse researchers and makes it freely available over the web where possible.

This is an author-deposited version published in : <http://oatao.univ-toulouse.fr/>
Eprints ID : 4442

To link to this article : DOI: [10.1109/CCNC.2011.5766339](https://doi.org/10.1109/CCNC.2011.5766339)
URL : <http://dx.doi.org/10.1109/CCNC.2011.5766339>

To cite this version :

Escrig, Benoît *MAC Protocol for Cooperative Networks with Efficient Selection of Relay Terminals*. (2011) In: Consumer Communications and Networking Conference (CCNC' 2011), 09- 12 Jan 2011 , Las Vegas, USA .

Any correspondence concerning this service should be sent to the repository administrator: staff-oatao@listes-diff.inp-toulouse.fr

MAC Protocol for Cooperative Networks with Efficient Selection of Relay Terminals

Benoît Escrig
 Université de Toulouse
 Email: escrig@enseeiht.fr

Abstract—We propose a new cooperative Medium Access Control (MAC) protocol in the context of fixed wireless networks. The protocol implements on-demand cooperation and a selection of the best relay. Hence, cooperation between a source terminal and a destination terminal is activated only when needed. In that case, only the best relay among a set of available terminals is re-transmitting the source message to the destination terminal. We improve this typical approach using three additional features. First, we use a splitting algorithm to select the best relay. This ensures a fast selection process. Moreover, the duration of the selection process is now upper bounded by a known value. Second, only terminals that can improve the direct link are allowed to participate to the relay selection. By this mean, inefficient cooperation is now avoided. Finally, the destination terminal discards the source message when it fails to decode it. This saves processing time at the relay candidates. We prove that the proposed protocol achieves an optimal performance in terms of Diversity-Multiplexing Trade-off (DMT).

I. INTRODUCTION

Cooperative communications provide an interesting alternative to Multiple Input Multiple Output (MIMO) techniques when wireless systems cannot support multiple antenna terminals [1]–[4]. In a cooperative scenario, a source terminal

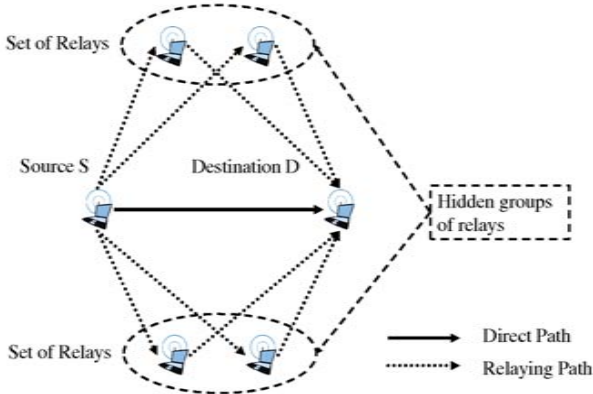


Fig. 1. Cooperation scenario with four relay terminals.

S sends data to a destination terminal D through a direct path. One or several relay terminals help the transmission by receiving the source message and forwarding it to D through a relaying path (see Figure 1). Hence the direct path is rendered more robust. However, this comes at the price of bandwidth consumption so that the system operates at

diminished capacity¹.

One common way to compare cooperative transmission techniques is to compute the Diversity-Multiplexing Tradeoff (DMT) [5]. The DMT analysis of a transmission scheme yields the diversity gain $d(r)$ achievable for a spatial multiplexing gain r . The diversity gain helps in quantifying the robustness of the S-D link and the multiplexing gain gives an hint on the capacity of the link. Both indicators should be maximized in order to get an optimal DMT curve. When $(m - 1)$ relay candidates are involved in a cooperative scenario, the optimal DMT curve, $d(r) = m(1 - r)$ for $0 \leq r \leq 1$, is achievable by protocols that implement both on-demand relaying and a selection of the best relay [6], [7]. In an on-demand relaying scenario [8], [9], the relay terminal is transmitting only when D fails in decoding the data transmitted by S. This approach allows maximization of the spatial multiplexing gain. Moreover, when cooperation is needed, only the best relay terminal retransmits the source message [10]. This allows maximization of the diversity order. Hence, the optimal DMT curve is achieved.

Two limitations arise when implementing cooperative protocols with the two features mentioned above. First, one relay may be chosen even if it cannot improve the direct path. Second, the selection of the best relay is not collision free so that it is not possible to predict the amount of time required to carry out this task. The first and the second issues have been addressed in [11] and in [12], [13] respectively. However, the proposed protocols have not been designed with the purpose of optimizing both the DMT of the transmission scheme and the signaling needed to select the relays.

To tackle these issues, we improve the cooperative MAC (Medium Access Control) protocols in [6], [7] with the following additional features:

- *splitting algorithm for fast relay selection*: splitting algorithm can find the best relay terminal, on average, within at most 2.507 slots even for an infinite number of relay candidates [14], [15]. Collision between relay candidates are not avoided but the contention time is now upper bounded.
- *pre-selection of the relay terminals*: the efficiency of the selection process is guaranteed by pre-selecting only

¹We use bandwidth as a general term for resource in a communication network. Bandwidth can be expressed in time slots, frequency bands, spreading codes or space time codes.

terminals that are able to improve the direct transmission. Inefficient cooperation is now avoided.

- *source message dropping*: the destination terminal discards the source message when it fails to decode it. This saves processing time without sacrificing the optimality of the DMT.

We show that this on-demand relaying protocol with selection of the best relay terminal provides an optimal performance in terms of DMT. This cooperative protocol has been designed in the context of IEEE 802.11-based mesh networks. Though restricted to this standard in this paper, we believe that our proposal can also be applied to other wireless systems such as wireless sensor networks, broadband wireless networks, and broadcast wireless systems. In section II, the protocol is described in details. Section III presents the DMT analysis of the protocol. In particular, we show the optimality of the DMT when the relaying scheme is based on a selective Decode-and-Forward (DF) method. We conclude in section IV.

II. ON-DEMAND RELAYING WITH SELECTION OF THE BEST RELAY TERMINAL

A. System model

We consider a slow Rayleigh fading channel model in which delay constraints are on the order of the channel coherence time. Each relay terminal cannot transmit and listen simultaneously (half duplex constraint). Moreover, transmissions are multiplexed in time, they use the same frequency band. The channel gain h_{ij} between a transmitting terminal i and a receiving terminal j , is assumed to be accurately measured by the receiver j , but not known to the transmitter i . We also assume that the channel gain h_{ij} is identical to the channel gain h_{ji} . This assumption is relevant since both channels are using the same frequency band. Statistically, channel gains h_{ij} are modeled as i.i.d circularly symmetric complex Gaussian random variables with zero mean and equal variance σ^2 . Let P be the power transmitted by each terminal and σ_w^2 be the variance of the AWGN (Additive White Gaussian Noise) in the wireless channel. We define $SNR = P/\sigma_w^2$ to be the effective signal-to-noise ratio.

We also restrict our study to a single source-destination pair. It is assumed that $(m-1)$ terminals are located in the range of both the source and the destination terminals. These terminals are available for implementing a cooperative transmission and they are not allocated to any other transmission. However, these $(m-1)$ terminals are likely to cause collision if they try to transmit data all at once. All other terminals are assumed to remain silent because they do not implement a cooperation functionality, or their cooperation functionality has been switched off. Hence, no extra interference occurs from neighboring terminals. In any case, if a terminal should interfere with the cooperative transmission, the proposed protocol is implementing classical error recovery mechanisms.

B. Protocol Description

1) *Cooperation Mode Activation*: The cooperation mode is activated at terminal R_i , $1 \leq i \leq (m-1)$, upon reception of a

data frame from any source terminal S. This triggers the relay selection process at the relay candidates. The data frame is stored when R_i is implementing the cooperation functionality and R_i is not already involved in any other transmission. When terminal D succeeds in decoding the data frame, it sends an acknowledgment frame (ACK). Otherwise, terminal D discards the data frame and sends a signaling frame (CFC for Claim For Cooperation) [9]. This saves processing time without sacrificing the optimality of the DMT. Note that the data frame from S contains an additional control field on the source address. Hence, when the checksum on the entire frame is wrong and the checksum on the source address is good, the destination terminal is able to send a CFC with the source address. When the CFC frame is lost, the protocol implements classical error recovery mechanisms². When a terminal R_i stores the source message, it waits for either an ACK frame or a CFC frame. If any of these two frames is not received within a given time-slot, the source message is discarded at terminal R_i . Hence, only terminals that have received both the data frame and the CFC frame trigger the relay selection process³.

2) *Splitting algorithm*: Consider a time-slotted system with $(m-1)$ relay candidates. Each terminal R_i has a suitability metric u_i , defined as the mutual information of the cooperative transmission from S to D, through terminal R_i . The goal is to select the terminal with the highest metric. The metrics are continuous and i.i.d. with complementary CDF (CCDF) denoted by $F_c(u) = \Pr[u_i > u]$. Therefore, the $F_c(\cdot)$ is monotonically decreasing and invertible. The algorithm is specified using three variables $H_L(k)$, $H_M(k)$, and $H_{\min}(k)$ following [14]. $H_L(k)$ and $H_M(k)$ are the lower and upper metric thresholds, respectively, such that a terminal R_i transmits at time slot k if and only if its metric u_i satisfies $H_L(k) < u_i < H_M(k)$. $H_{\min}(k)$ tracks the largest value of the metric known up to slot k above which the best metric surely lies.

Initialization: In the first slot ($k = 1$), the parameters are initialized as follows: $H_L(1) = F_c^{-1}(1/N_r)$, $H_H(1) = \infty$, and $H_{\min}(1) = 0$. The parameter N_r denotes the number of possible relays and should be set to $(m-1)$. So, each terminal should know the value of N_r . When this value is not known at each terminal, it can be overestimated by the number of terminals in the range of D. Terminal D generally knows this number through upper layer protocols. This overestimation has no impact on the latency induced by the splitting algorithm [15].

Transmission rule: At the beginning of each slot, each terminal locally decides to transmit if and only if its metric lies between $H_L(k)$ and $H_H(k)$.

Feedback generation: At the end of each slot, the destination terminal broadcasts to all terminals a two-bit feedback: (i) 0 if the slot was idle (when no terminal transmitted), (ii)

²Note that timeouts should be delayed to take into account possible cooperative transmissions.

³Terminals that just receive either an ACK frame or a CFC frame ignore the signaling frame.

1 if the outcome was a success (when exactly one terminal transmitted), or (iii) e if the outcome was a collision (when at least two terminals transmitted).

Response to feedback: Let $split(a, b) = F_c^{-1}(\frac{F_c(a) + F_c(b)}{2})$ be the split function. Then, depending on the feedback, the following possibilities occur:

- If the feedback (of the k th slot) is an idle (0) and no collision has occurred so far, then set $H_H(k+1) = H_L(k)$, $H_L(k+1) = F_c^{-1}(\frac{k+1}{N_r})$ and $H_{\min}(k+1) = 0$.
- If the feedback is a collision (e), then set $H_L(k+1) = split(H_L(k), H_H(k))$, $H_H(k+1) = H_H(k)$, and $H_{\min}(k+1) = H_L(k)$.
- If the feedback is an idle (0) and a collision has occurred in the past, then set $H_H(k+1) = H_L(k)$, $H_L(k+1) = split(H_{\min}(k), H_L(k))$, $H_{\min}(k+1) = H_{\min}(k)$.

Termination: The algorithm terminates when the outcome is a success (1).

3) *Data transmission:* When the destination terminal sends its last feedback, the best relay terminal sends a copy of the data frame using a selective DF forwarding scheme. The destination receives the signal from the best relay terminal. When D succeeds in decoding the data frame, D sends an ACK frame (see Figure 2). Otherwise, D remains silent and the timeout at the source terminal triggers a re-transmission.




Fig. 2. Frame exchange sequence in the protocol using the basic IEEE 802.11 access method (S is the source terminal, D is the destination terminal, B is the best relay terminal, and R_i is a relay candidate).

4) *Remarks:* We give here some additional comments on the protocol design:

- RTS/CTS optional access method: several cooperative MAC protocols rely on the exchange of modified Request-to-Send (RTS) and Clear-to-Send (CTS) signaling frames [11]–[13]. If CTS frames transmitted by the destination terminal D can be modified, we can infer that channel state information is available at the transmitter. Hence, the source can actually choose not to transmit when a target capacity cannot be supported. This gives rise to new cooperative protocols, the study of which is left for future work.
- NAV modification: the Network Allocation Vector (NAV) values at each terminal should be increased according to the new frame scheduling. This should avoid unnecessary soundings by neighboring terminals.
- Error recovery mechanism: as soon as a frame is missing, when a collision occurs, or when the set of efficient relays is empty, the source message is discarded at the relay terminals and the source terminal triggers a retransmission after a given timeout.

III. DMT ANALYSIS OF THE ON-DEMAND COOPERATIVE PROTOCOL

In this section, we study the DMT curve of the proposed protocol. We characterize our channel models using the system model described in the previous section, and a time-division notation; frequency-division counterparts to this model are straightforward. We use a base-band-equivalent, discrete-time channel model for the continuous-time channel. Three discrete time received signals are defined in the following. Here, $y_{ij}(n)$ denotes the signal received by terminal j and transmitted by terminal i . During a first time-slot, D and the best relay terminal B are receiving signals from S

$$y_{SD}(n) = h_{SD}x(n) + w_{SD}(n) \quad (1)$$

$$y_{SB}(n) = h_{SB}x(n) + w_{SB}(n) \quad (2)$$

for $n = 1, 2, \dots, T_M/2$, where T_M denotes the duration of time-slots reserved for each message. When terminal D succeeds in decoding the data frame from S, no signal is transmitted by the best relay terminal B. Otherwise, the best relay terminal sends a new signal using a selective DF scheme, i.e. if and only if it has been able to decode the source message. So we consider that the estimation of signal $x(n)$, denoted $\hat{x}(n)$, is error free. Hence, during the second time slot, D is receiving a signal from B

$$y_{BD}(n) = \begin{cases} h_{BD}x(n) + w_{BD}(n), & \text{if } I_{SB} > R \\ 0, & \text{if } I_{SB} \leq R \end{cases}$$

for $n = T_M/2 + 1, \dots, T_M$, where the mutual information I_{SB} is given by

$$I_{SB} = \log_2(1 + SNR|h_{SB}|^2) \quad (3)$$

The noise $w_{ij}(n)$ between transmitting terminal i and receiving terminal j are all assumed to be i.i.d. circularly symmetric complex Gaussian with zero mean and variance σ_w^2 . Symbols transmitted by the source terminal S are denoted $x(n)$. For simplicity, we impose the same power constraint at both the source and the relay: $E[|x(n)|^2] \leq P$. We assume that the source and the relay each transmit orthogonally on half of the time-slots. We also consider that a perfect synchronization is provided at the block, carrier, and symbol level.

We define the diversity gain $d(r)$ of the protocol by

$$d(r) = \lim_{SNR \rightarrow \infty} -\frac{\log[p^{out}(SNR, r)]}{\log(SNR)}$$

The probability $p^{out}(SNR, r)$ is the outage probability for a signal to noise ratio SNR and a spatial multiplexing gain r defined by

$$r = \lim_{SNR \rightarrow \infty} \frac{R}{\log_2(SNR)}$$

where R is the spectral efficiency of the transmission (in b/s/Hz). For high SNR values, we use

$$R = r \log_2(SNR)$$

As in [2] and [10], the event that the relay has successfully decoded the data transmitted by S with a spectral efficiency R is equivalent to the event that the mutual information of the channel between S and the best relay B, I_{SB} , lies above the spectral efficiency R . Assuming that $(m-1)$ terminals are available, the protocol is in outage if all the relay terminals fail in improving the direct transmission

$$p^{out}(SNR, r) = \Pr[I_D \leq R] \times \Pr\left[\bigcup_{i=1}^{m-1} (I^{(i)} \leq \frac{R}{2}) | I_D \leq R\right] \quad (4)$$

where $I^{(i)}$ is the mutual information of the relayed transmission using selective DF cooperation scheme at terminal R_i and implementing frame dropping at the destination terminal (the source message is discarded at the destination terminal when cooperation is needed)

$$I^{(i)} = \begin{cases} \frac{1}{2} \log_2(1 + SNR|h_{SD}|^2), & \text{if } I_{SR_i} \leq R \\ \frac{1}{2} \log_2(1 + SNR|h_{R_iD}|^2), & \text{if } I_{SR_i} > R \end{cases} \quad (5)$$

where the mutual information I_{SR_i} is defined by

$$I_{SR_i} = \log_2(1 + SNR|h_{SR_i}|^2)$$

and the mutual information I_{SD} is defined by

$$I_{SD} = \log_2(1 + SNR|h_{SD}|^2)$$

The probability $p^{out}(SNR, r)$ can be expressed as the sum of $2^{(m-1)}$ terms

$$p^{out}(SNR, r) = \sum_{j=1}^{2^{(m-1)}} P_j$$

where P_j is given by

$$P_j = P_j^E \prod_{i=1}^{m-1} \Pr[\epsilon_j^{(i)}] \quad (6)$$

where

$$P_j^E = \Pr[I_D \leq R] \times \Pr\left\{\bigcup_{i=1}^{m-1} [I^{(i)} \leq \frac{R}{2} | (\epsilon_j^{(i)}, I_D \leq R)]\right\}$$

and the event $\epsilon_j^{(i)}$ equals the event $I_{SR_i} \leq R$ or $I_{SR_i} > R$ according to the value of index j , $1 \leq j \leq 2^{(m-1)}$. The probability P_j in (6) is constituted with m components. The first component P_j^E is the probability denoted in (4) where each value of $I^{(i)}$ is conditioned to the value of I_{SR_i} . The $(m-1)$ last terms in the product exhibit the probabilities that the I_{SR_i} are above or beyond the threshold R , for $1 \leq i \leq (m-1)$.

Now, we assume that there are N passive relay terminals such that $\epsilon_j^k = [I_{SR_k} \leq R]$ in P_j . We define the set K such that $K = \{k/\epsilon_j^{(k)} = [I_{SR_k} \leq R], 1 \leq k \leq (m-1)\}$ with cardinality $|K| = N$. Thus, there are $(m-1) - N$ active relay terminals such that $\epsilon_j^{(l)} = [I_{SR_l} > R]$ in P_j . We define the set

L such that $L = \{l/\epsilon_j^{(l)} = [I_{SR_l} > R], 1 \leq l \leq (m-1)\}$ with cardinality $|L| = (m-1) - N$. Note also that $0 \leq N \leq (m-1)$. So, we have that

$$P_j^E = \Pr[I_D \leq R] \times \Pr\left\{\bigcup_{k \in K}^{m-1} [I^{(k)} \leq \frac{R}{2} | (\epsilon_j^{(k)}, I_D \leq R)], \bigcup_{l \in L}^{m-1} [I^{(l)} \leq \frac{R}{2} | (\epsilon_j^{(l)}, I_D \leq R)]\right\} \quad (7)$$

For the N passive relay terminals, we have that

$$I^{(k)} \leq \frac{R}{2} | \epsilon_j^{(k)} \iff I^{(k)} \leq \frac{R}{2} | I_{SR_k} \leq R \iff I_D \leq R$$

So, we have that

$$\Pr[(I^{(k)} \leq \frac{R}{2} | \epsilon_j^{(k)}) | I_D \leq R] = 1$$

Moreover, we have that

$$\Pr[\epsilon_j^{(k)}] = \Pr[I_{SR_k} \leq R] = \Pr[\log_2(1 + SNR|h_{SR_k}|^2) \leq R]$$

For the $(m-1) - N$ active relay terminals, we have that

$$I^{(l)} \leq \frac{R}{2} | \epsilon_j^{(l)} \iff I^{(l)} \leq \frac{R}{2} | I_{SR_l} > R \iff \log_2(1 + SNR|h_{R_lD}|^2) \leq \frac{R}{2}$$

and

$$\Pr[\epsilon_j^{(l)}] = \Pr[I_{SR_l} > R]$$

So, for high SNR values, we have a simpler expression for (7)

$$P_j^E = \Pr[\log_2(1 + SNR|h_{SD}|^2) \leq R] \times \Pr\left\{\bigcup_{l \in L} [\log_2(1 + SNR|h_{R_lD}|^2) \leq R]\right\}$$

For high SNR values, the $|h_{R_lD}|^2$ exponential variables being mutually independent, we have that

$$P_j^E = \Pr[|h_{SD}|^2 \leq SNRr^{-1}] \times \prod_{l \in L} \Pr[|h_{R_lD}|^2 \leq SNRr^{-1}]$$

For high SNR values, the random variables $|h_{SR_k}|^2$ and $|h_{R_lD}|^2$ being mutually independent, we have that

$$\prod_{i=1}^{m-1} \Pr[\epsilon_j^{(i)}] \leq \prod_{k \in K} \Pr[|h_{SR_k}|^2 \leq SNRr^{-1}] \quad (8)$$

So, using (8), we have that

$$P_j \leq \Pr[|h_{SD}|^2 \leq SNRr^{-1}] \times \prod_{l \in L} \Pr[|h_{R_lD}|^2 \leq SNRr^{-1}] \times \prod_{k \in K} \Pr[|h_{SR_k}|^2 \leq SNRr^{-1}]$$

The random variables $|h_{SD}|^2$, $|h_{R_l D}|^2$ for $l \in L$, and $|h_{SR_k}|^2$ for $k \in K$ are all exponential variables. Let $|h|^2$ be one of these random variables. From Lemma 2 in [10], we have that

$$\lim_{SNR \rightarrow \infty} \frac{\log\{\Pr[|h|^2 \leq SNR^{r-1}]\}}{\log(SNR)} = r - 1 \quad (9)$$

So, using (9), we have that

$$\lim_{SNR \rightarrow \infty} \frac{\log[P_j]}{\log SNR} = m(r - 1)$$

for every j , $1 \leq j \leq 2^{(m-1)}$, and

$$\lim_{SNR \rightarrow \infty} -\frac{\log[p^{out}(SNR, r)]}{\log SNR} = m(1 - r)$$

Hence, the diversity gain $d(r)$, i.e. the DMT curve of the protocol, is

$$d(r) = m(1 - r) \quad (10)$$

So, when there are $(m - 1)$ potential relay terminals, the proposed protocol achieves the optimal DMT curve reaching the two extremes points $d(0) = m$ and $d(1) = 0$ (see Figure 3). Note that the only information provided by the DMT curve is that the data rate of the overall transmission scales like a direct transmission, even in presence of a cooperative relaying. In particular, the overhead induced by the additional signaling frames (CFC, splitting algorithm) does not appear in (10) because the DMT analysis is just providing a rough estimate of the achieved multiplexing gain.

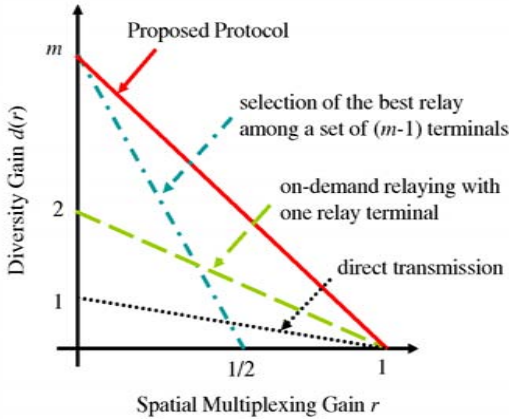


Fig. 3. DMT curves of four protocols: the proposed protocol, the direct transmission, the protocol implementing the selection of the best relay among a set of $(m - 1)$ terminals in [10], and the on-demand relaying with one relay in [8].

IV. CONCLUSION

The purpose of the study is the design of a DMT optimal access protocol in the context of IEEE 802.11 mesh networks. The designed protocol has two basic features: on-demand cooperation and selection of the best relay terminal. Cooperation is activated on-demand, i.e. only when a destination terminal fails in decoding the message of a source terminal. This approach allows maximization of the spatial multiplexing gain, i.e the capacity of the source-destination link. Moreover, when

cooperation is needed, only the best relay terminal retransmits the source message. This allows maximization of the diversity order, i.e the robustness of the link. Hence, an optimal DMT curve is achieved. We add three other features that guarantee both a fast and an efficient relay selection. Using a splitting algorithm, the time required to select a best relay terminal is both minimized and upper bounded. Moreover, only terminals that can improve the direct transmission are pre-selected. So inefficient cooperation is now avoided. Finally, the destination terminal discards the source message when it fails to decode it. This saves processing time without sacrificing the optimality of the DMT. When $(m - 1)$ terminals are situated in the range of both a source terminal S and a destination terminal D, a diversity gain of m is provided while a spatial multiplexing gain of one is achieved. Thus, the protocol implements a DMT optimal transmission scheme. The study focusses on a selective DF transmission scheme but it can also be applied to a fixed amplify-and-forward approach.

REFERENCES

- [1] J. N. Laneman and G. W. Wornell, "Energy-efficient antenna sharing and relaying for wireless networks," in *Proc. IEEE International Conference on Wireless Communications and Networking Conference (WCNC)*, 2000.
- [2] J. N. Laneman, G. W. Wornell, and S. Member, "Distributed space-time-coded protocols for exploiting cooperative diversity in wireless networks," *IEEE Trans. Inf. Theory*, vol. 49, pp. 2415–2425, 2003.
- [3] A. Sendonaris, E. Erkip, and B. Aazhang, "User cooperation diversity-part i: System description," *IEEE Trans. Commun.*, vol. 51, pp. 1927–1938, 2003.
- [4] T. E. Hunter and A. Nosratinia, "Diversity through coded cooperation," *IEEE Trans. Wireless Commun.*, vol. 5, pp. 283–289, february 2006.
- [5] L. Zheng and D. N. C. Tse, "Diversity and multiplexing: A fundamental tradeoff in multiple antenna channels," *IEEE Trans. Inf. Theory*, vol. 49, pp. 1073–1096, 2002.
- [6] A. Bletsas, A. Khisti, and M. Z. Win, "Opportunistic cooperative diversity with feedback and cheap radios," *IEEE Transactions on Wireless Communications*, vol. 7, no. 5-2, pp. 1823–1827, 2008.
- [7] B. Escrig, "On-Demand Cooperation MAC Protocols with Optimal Diversity-Multiplexing Tradeoff," in *Proc. IEEE International Conference on Wireless Communications and Networking Conference (WCNC)*, 2010.
- [8] J. N. Laneman, D. N. C. Tse, and G. W. Wornell, "Cooperative diversity in wireless networks: efficient protocols and outage behavior," *IEEE Trans. Inf. Theory*, vol. 50, pp. 3062–3080, 2004.
- [9] J. Gomez, J. Alonso-Zarate, C. Verikoukis, A. Perez-Neira, and L. Alonso, "Cooperation on demand protocols for wireless networks," in *Proc. IEEE International Symposium on Personal, Indoor and Mobile Radio Communications (PIMRC)*, september 2007.
- [10] A. Bletsas, A. Khisti, S. Member, and D. P. Reed, "A simple cooperative diversity method based on network path selection," *IEEE J. Sel. Areas Commun.*, vol. 24, pp. 659–672, 2006.
- [11] C.-T. Chou, J. Yang, and D. Wang, "Cooperative mac protocol with automatic relay selection in distributed wireless networks," in *Proc. IEEE Pervasive Computing and Communications Workshops (PerCom)*, march 2007.
- [12] A. Azgin, Y. Altunbasak, and G. AlRegib, "Cooperative mac and routing protocols for wireless ad hoc networks," in *Proc. IEEE Global Telecommunications Conference (GLOBECOM)*, vol. 5, december 2005.
- [13] P. Liu, Z. Tao, S. Narayanan, T. Korakis, and S. S. Panwar, "Coopmac: A cooperative mac for wireless lans," *IEEE J. Sel. Areas Commun.*, vol. 25, no. 2, pp. 340–354, 2007.
- [14] X. Qin and R. Berry, "Opportunistic splitting algorithms for wireless networks," in *Proc. INFOCOM*, march 2004, pp. 1391–1399.
- [15] V. Shah, N. B. Mehta, and R. Yim, "Splitting algorithms for fast relay selection: Generalizations, analysis, and a unified view," *IEEE Transactions on Wireless Communications*, pp. 1525–1535, april 2010.