

The amending potential of vermicompost, compost and digestate from urban biowaste: Evaluation using biochemical, Rock-Eval® thermal analyses and transmission electronic microscopy

Vincent Ducasse, Françoise Watteau, Isabelle Kowalewski, Herman Ravelojaona, Yvan Capowiez, Josephine Peigné

▶ To cite this version:

Vincent Ducasse, Françoise Watteau, Isabelle Kowalewski, Herman Ravelojaona, Yvan Capowiez, et al.. The amending potential of vermicompost, compost and digestate from urban biowaste: Evaluation using biochemical, Rock-Eval® thermal analyses and transmission electronic microscopy. Bioresource Technology Reports, 2023, 22, pp.1-34. 10.1016/j.biteb.2023.101405. hal-04087110

HAL Id: hal-04087110

https://hal.science/hal-04087110

Submitted on 2 May 2023

HAL is a multi-disciplinary open access archive for the deposit and dissemination of scientific research documents, whether they are published or not. The documents may come from teaching and research institutions in France or abroad, or from public or private research centers. L'archive ouverte pluridisciplinaire **HAL**, est destinée au dépôt et à la diffusion de documents scientifiques de niveau recherche, publiés ou non, émanant des établissements d'enseignement et de recherche français ou étrangers, des laboratoires publics ou privés.



The amending potential of vermicompost, compost and digestate from urban biowaste: evaluation using biochemical, Rock-Eval® thermal analyses and transmission electronic microscopy Vincent Ducasse^{a,b*}; Françoise Watteau^c; Isabelle Kowalewski^d; Herman Ravelojaona^d; Yvan Capowiez^a; Joséphine Peigné^b a INRAE, EMMAH, UMR 1114 INRAE-Avignon University, Domaine Saint Paul, F-84914 Avignon cedex 09, France b Department of Agroecology and Environment, ISARA (member of the University of Lyon), 23 rue Jean Baldassini, 69364, Lyon cedex 07, France c Laboratoire Sols et Environnement, Nancy Université, INRA, 2 Avenue de la Forêt de Haye, BP 172, F-54505 Vandœuvre-lès-Nancy, France d IFP Energies nouvelles - Sciences de la Terre et Technologies de l'Environnement, 1 et 4 avenue de Bois-Préau, 92852 Rueil-Malmaison Cedex - France * Corresponding author: vducasse@isara.fr Abstract: Organic fraction of municipal solid waste can be recovered using a variety of processes including composting, anaerobic digestion and vermicomposting. The impact of

Abstract: Organic fraction of municipal solid waste can be recovered using a variety of processes including composting, anaerobic digestion and vermicomposting. The impact of these products was evaluated using an innovative approach combining quantitative and qualitative analyses. Chemical analysis showed that the organic matter content of dry compost, digestate and vermicompost was 76%, 67.2% and 41.7%, respectively. Index of Recalcitrant Organic Carbon (I_{ROC}) was higher for vermicompost (87.2%) than for compost (77.9%) or digestate (66.9%). The Rock-Eval® approach was correlated to the I_{ROC} with its R-index (R²=0.97). Transmission electron microscopy was used to describe the microbial activity, the decomposition state and we observed more advanced maturity from vermicompost, compost to digestate. Finally, the digestate is predicted to have a fertilizing effect whereas the compost should have more an amending effect in the medium/long term. Due to a higher degree of stability, the vermicompost could have both a fertilizing and amending effect.

Keywords: organic fraction of municipal solid waste, organic matter quality, carbon dynamics,

32 biological potential, methodological approach.

33 Abbreviations:

- 34 AD: Anaerobic Digestion
- 35 Cmin: Carbon mineralization
- 36 EOM: Exogenous Organic Matter
- 37 HC: Hydrocarbon Compounds
- 38 MinC: Mineral Carbon
- 39 OFMSW: Organic Fraction of Municipal Solid Waste
- 40 OM: Organic Matter
- 41 I_{ROC}: Index of Recalcitrant Organic Carbon
- 42 PCA: Principal Component Analysis
- 43 RE: Rock-Eval®
- 44 SOM: Soil Organic Matter
- 45 TEM: Transmission Electron Microscopy
- 46 TOC: Total Organic Carbon

1. Introduction

47

Population growth and urbanization (55% will live in urban areas in 2050) (European Union et 48 al., 2021) as well as changing consumption patterns have led to an explosion in the quantity of 49 waste, which currently represents a real social, economic and environmental challenge (Sharma 50 and Jain, 2020). Among this urban waste, 20-30% and 50-80% is organic waste in high-income 51 and middle- to low-income countries, respectively (Lohri et al., 2017). The organic fraction of 52 municipal solid waste (OFMSW) is a potential source of organic matter (OM) for the 53 development of agriculture (Sharma et al., 2019) and many institutions such as the European 54 Union agree that it should be separated from other wastes for recycling and soil amendement 55 (European Union, 2018). OM losses from agricultural soils are estimated at 12Gt of carbon 56 57 from 1850 to 2000, thus many researchers are looking for techniques to restore this OM (Lal, 2009; Sparling et al., 2006). Exogenous organic matter (EOM) is one of the solutions for 58 restoring and/or preserving the level of soil OM (SOM) (Barral et al., 2009; Moinard et al., 59 2021) and contributing to soil carbon storage (Peltre et al., 2017). However, the quality of these 60 inputs varies greatly depending on the recycling technique used (Komakech et al., 2015) and 61 waste typologies (Fisgativa et al., 2016) despite generally positive effects on soils and crops 62 (Obriot et al., 2016). To evaluate the contribution of EOM on agricultural soils, it is necessary 63 to precisely characterize these products as they are very variable (Stewart-Wade, 2020), 64 65 especially for OFMSW (Hanc et al., 2011; Mendes et al., 2013). There are many recycling processes that can stabilize OFMSW and transform it into energy, 66 fertilizer or amendment (Ahmed et al., 2019; Lv et al., 2018). Among these techniques, 67 composting, vermicomposting, and anaerobic digestion (AD), are the most commonly used 68 processes to transform OFMSW into an agriculturally usable product (Lohri et al., 2017). In 69 composting, the organic constituents of plant and animal origin are degraded in a controlled 70 process involving a succession of microbial communities under aerobic conditions, which leads 71 72 to an increase in temperature and the development of a humified and stabilized OM: the 73 compost (Pergola et al., 2018; Sharma et al., 1997). Vermicomposting, like composting is also a controlled OM decomposition process (Alshehrei and Ameen, 2021). However, earthworms 74 upstream of the decomposition process assist and accelerate the waste stabilization process 75 (Lim et al., 2016). The earthworms used are usually epigeous (naturally living in the litter) 76 because they reproduce quickly and consume a large amount of OM (Blouin et al., 2013; 77 Bouché, 1977). AD is a biochemical process in which a series of microbial reactions convert 78 solid OM into biogas (CH₄ and CO₂ along with a small fraction of other gases such as H₂, NH₃, 79 H₂S, N₂, etc.) and a highly concentrated slurry, the digestate (Chatterjee and Mazumder, 2016). 80

This digestate generally has a solid content of less than 6% and the solid and liquid phases both have applications once separated with a decanter or separator (Bauer et al., 2009).

In order to predict the impact of organic products on agricultural soils, the characterization of

84

85

86

87

88

89

90

91

92

93

94

95

96

97

98

99

100

101

102

103

104

105

106

107

108

109

110

111

112

113

114

In order to predict the impact of organic products on agricultural soils, the characterization of products is a crucial issue for both researchers and farmers. Actually there are many different techniques to evaluate the maturity of organic products such as scanning electron microscopy (SEM), fourier transform infrared (FT-IR) spectroscopy, thermogravimetry, ultraviolet-visible (UV-vis) spectroscopy, evaluation of physico-chemical parameters and biological indicators (germination index) (Bhat et al., 2017). Each analysis method has advantages and disadvantages and the objective of this study was to characterize different products by comparing two classical and two innovative methods to highlight their complementarity and/or redundancy for assessing the potential effects of the products on soil.

The first classical method used was chemical elementary analyses, which estimates the agronomic parameters of organic amendments (organic carbon content, C:N ratio, nitrogen, phosphorus, potassium). However, the C:N ratio which is a good indicator of nutrient supply for crops (Tejada et al., 2009), does not appear to explain all the differences in N mineralization, since OM with similar C:N ratios can mineralize different amounts of N (Diacono and Montemurro, 2010). To specify the mineralization potential of the product, the Index of Recalcitrant Organic Carbon (I_{ROC}), based on kinetics of C mineralization (three days) and Van Soest fractionation under controlled conditions, was also determined (Lashermes et al., 2009). However, this index does not consider the quality and the complexity features of each organic fraction and other complementary protocols were thus investigated such as Rock-Eval® anaylsis (RE) (Albrecht et al., 2015; Barré et al., 2016; Jimenez et al., 2015; David Sebag et al., 2006 and 2022). Rock-Eval® thermal analysis was originally designed for petroleum evaluation (Espitalie et al., 1986) and is a tool that can also be used for soil issues (Gregorich et al., 2015; Saenger et al., 2015; Sebag et al., 2022 and 2016; Soucémarianadin et al., 2018). With this method, the quantity of organic and inorganic carbon in a product is estimated, but its quality in terms of labile and resistant or refractory organic carbon is also defined and its degree of thermal stability is evaluated. Another complementary approach is the evaluation of the amending and microbial potential of the product through morphological characterization of microstructures using transmission electron microscopy (TEM) analysis (Watteau and Villemin, 2018). This second innovative method is a non-quantitative technique allowing us to predict the mineralization potential of OM in the soil specifically by describing the microbial activity (active bacteria and fungi, or in form of a necromass). TEM characterization of OM microstructure provides information regarding the heterogeneity in size and composition of

organic constituents, features that are taken into account when attempting to specify compost quality parameters such as maturity and stability (Watteau and Villemin, 2011).

RE analysis was never previously applied on organic material derived from OFMSW and we chose to compare it to classical analysis models (chemical and I_{ROC}) to determine whether it could provide additional information on the carbon degradation dynamics on a long term basis, while reducing analysis time, costs and sample multiplication. To confirm the RE findings, we chose to deepen the analysis with the TEM approach. To apply this characterization strategy, we selected different products already used in the Lyon region which all contain at least 50% of urban OFMSW but different bulking agents (shredded wood, cardboard or manure). The characterization focused on optimized products rather than comparing them since the waste inputs are well known to be extremely variable for OFMSW (Fisgativa et al., 2016; Ho and Chu, 2019). The objective of this study was therefore to (i) test RE analysis for the first time on OM from urban waste, (ii) compare the analysis methods from the European standards (chemical and Iroc) which are the references for farmers, to the RE and TEM results, to specify the degree of maturity of the products and (iii) define the types of uses for composts, digestates and vermicomposts resulting from the OFMSW.

131

132

133

117

118

119

120

121

122

123

124

125

126

127

128

129

130

2. Materials and methods

2.1. Origin of different products

- 134 Three products generated from OFMSW were studied: (i) food waste compost produced from
- a selective collection of waste from professionals, (ii) digestate from an agricultural AD made
- with a mix of OFMSW and (iii) vermicompost from a mixture of four different collective
- vermicomposters.
- 138 The compost was made using an electromechanical composter (TIDY PLANET A900) mixed
- with food waste and shredded wood as the bulking agent (volume 50/50). The waste remained
- in the composter for an average of 12-14 days at 50-70°C before the compost matured in bins
- for three months and was sifted at 20 mm and then stored in a big bag.
- The digestate was produced by AD without phase separation in the form of sludge. At the time
- of digestate collection, the daily mixture consisted of 23 tons of slurry, five tons of cattle
- manure, five tons of paper sludge, one ton of caramel process residues, one ton of cereal, six
- tons of biowaste (in the form of soup) and seven tons of slaughterhouse grease. In total there
- was a mixture of 29 tons of agricultural residues (60%) and 19 tons of waste from the food and
- paper industry (40%).

The mixture of vermicompost was from collective vermicomposters in the same district of the city of Lyon and collected at maturity (stage ready for standardization and sale by producers). The vermicompost is made by citizens from biowaste and cardboard as the bulking agent (volume 60/40) and managed by an association and site referents. The earthworm litter (Eisenia fetida in this case) is deposited and the first bin filled to 80% with organic waste (maximum 1.5 m high). Then, the second bin (glued to the first one with space for earthworm circulation) is opened and once it is filled to 80%, the mature vermicompost is collected, from the first bin, without worms, and then waste is once again added to the first bin (principle of migration to separate vermicompost and earthworms). Once the first bin is refilled, it is then possible to harvest the vermicompost from the second bin and so on. The process of transformation in a vermicomposter takes four to five months for degradation and one month for maturation (migration to the other bin) on average. After harvesting, the vermicompost is homogenized by sifting it with a 50 mm screen. For each product, we took three samples of approximatively 20 to 40 liters at random before taking about 20 subsamples at different depths of the heap for compost and vermicompost and liquid samples at different levels of the tank for digestate). We then performed all the analyses

148

149

150

151

152

153

154

155

156

157

158

159

160

161

162

163

164

165

166

167

on each of these replicates.

Table 1 summarizes the purpose of each analysis performed in this study as well as the expected data obtained.

Table 1: Analytical comparison of the different methods applied in the study for the characterization of organic material from OFMSW.

	Index of Recalcitrant Organic Carbon (I _{ROC})	Rock-Eval® (RE)	Transmission Electron Microscopy (TEM)
Analysis type	Chemical fractionation	Thermal analysis	Morphological analysis
Measurement	Indicator derived from the fractionation of organic matter and the mineralization of carbon after 3 days to evaluate its potential storage in the soil at a long term (indicator of the amending potential).	Quantify the organic and inorganic carbon during the thermal cracking of molecules over time in order to evaluate the dynamics of mineralization and carbon stabilization.	Qualitatively characterize the organic microstructures and the microbiological potential (presence, nature and activity of microorganisms) of the products.
Available (or labile) OM (weight %)	Amount of easily degradable organic matter (not be stored in the soil as humic material).	Amount of thermally labile OM released at relatively low temperature (< 400°C) during pyrolysis.	Observed available organic matter, more or less degraded by microbial activity.
Stable OM (weight %)	Amount of organic matter likely to remain in the soil as humic matter over the long term.	Amount of thermally refractory OM released at relatively high temperature (> 400°C) during pyrolysis.	Observed stable organic matter, either due to its recalcitrant nature (i.e. polyphenolic compounds) or its evolution stage (humified microstructures).

2.2. Physico chemical characterization, Index of Recalcitrant Organic Carbon (IROC) and

sample preparation

For each of the samples we performed agronomic quality analysis according to the European 173 standards of organic amendments NFU44-051 (compost and vermicompost) and organic 174 fertilizers NFU42-001 (digestate). We also calculated the I_{ROC} based on the biochemical 175 fractionation of organic matter according to Van Soest, (i.e. into the soluble fraction (SOL), 176 cellulose (CEL), hemicellulose and lignin and cutin (LIC)) and the carbon mineralization 177 (Cmin) after three (3) incubation days (C3j) for each product according to French standards FD 178 U44-162 (AFNOR, 2016) and FD U44-163 (AFNOR, 2018), respectively. The following 179 formula allowed us to calculate the I_{ROC} : 44.5 + 0.5 SOL - 0.2 CEL + 0.7 LIC - 2.3 C3j. For 180 the two innovative methods (Rock-Eval® and transmission electron microscope), the digestate 181 was sieved (28.4% solids (still wet) and 71.6% liquid) in order to isolate the solids needed for 182 183 the analyses.

184 185

186

187

188

189

190

191

192

193

194

195

196

197

198

199

200

201

202

203

204

205

171

2.3. Thermal analysis: Rock-Eval® (RE)

RE thermal analyses were performed with a Rock-Eval 6 device manufactured by Vinci Technologies (Behar et al., 2001; Disnar et al., 2003; Espitalie et al., 1986, 1985a, 1985b, 1977; Lafargue et al., 1998; Sebag et al., 2006). For each replicate (three composts, three digestates and three vermicomposts), the RE analysis was replicated three times on 50 mg of dried and shredded sample (a similar amount of sample was precisely weighed for each analysis). The RE analysis is based on the continuous measurement of carbonaceous compounds during a progressive thermal degradation with an increasing temperature programmed at 25°C/min. The thermal degradation is performed in two successive steps: a pyrolysis under inert N₂ atmosphere (without O₂) at a temperature of 200°C for 3 min then from 200°C to 650°C at 25°C/min followed by a pyrolysis of the pyrolyzed residue in an oxidized atmosphere (oxidation with air) at a temperature at 200°C for 1 min then from 200 to 850 °C at 25°C/min. During pyrolysis the labile and pyrolysable organic compounds released from the samples are analyzed by a flame ionization detector (FID) while the CO₂ and CO gases released are analyzed by an infrared detector (IR). Then during the oxidation phase, the infrared detector analyses CO₂ and CO produced by the combustion of pyrolysed residue (refractory organic carbon for T < 650°C and inorganic carbon for T > 650°C). The conventional RE parameters : Total organic carbon (TOC), mineral carbon (MinC), hydrogen index (HI), and oxygen index (OI) were calculated by integrating the different signal areas as described in Lafargue et al. (1998) and Behar et al. (2001). However as far as SOM and even more fresh OM are concerned, corrections have to be applied for a better quantification of TOC and MinC (see Disnar et al., 2003; Sebag et al., 2022). The RE method analyzes temporal follow-up of OM cracking with deconvolution in five main peaks: S1 when hydrocarbons are released between 0 and 200°C); S2 showing hydrocarbons produced between 200 and 650°C: S3 obtained from pyrolysis of OM and composed of S3CO₂ (CO₂ from 200 to 500°C) and S3CO (CO from 200 to 500°C); S4 released from residual OM during the oxidation step of S4CO₂ (CO₂ from 200 to 650°C) and S4CO (CO from 200 to 650°C). MinC decomposition is defined during the pyrolysis by the S3'CO₂ peak (> 500 °C), the S3'CO peak (> 500 °C), and the S5 peak and during the oxidation by the S5 peak (CO₂ > 650 °C) (Albrecht et al., 2015). To characterize OM quality defined by the thermal stability and described by the thermolabile and thermostable carbon pools of our samples, we focused on the S2 peak. This S2 peak was divided into five thermal ranges (A1: 200-340 °C, A2: 340-400 °C, A3: 400-460 °C, A4: 460-520 °C and A5: 520-650 °C) according to Sebag et al. (2016), characterizing three thermal SOC pools: labile (A1 and A2) and stable (resistant (A3) and refractory (A4 and A5). Based on the integration of these five S2 sub-signals, Sebag et al. (2016) proposed two new indices: the I-index reflecting the amplitude of mineralization (I index = log (A1+A2/A3) and the R-index reflecting the carbon stability (R index = (A3+A4+A5)/100). Figure 1 summarizes the RE principle. All RE data (parameters table and thermal profiles) are presented in Annex 1.

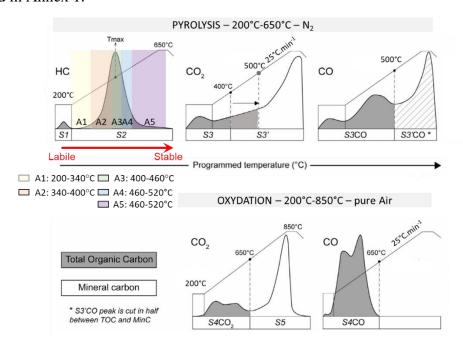


Figure 1: Schematic diagram of Rock-Eval principle modified from Behar et al. (2001).

2.4. Transmission Electron Microscopy

206

207

208

209

210

211

212

213

214

215

216

217

218

219

220

221

222

223

224

225

226

227

228

To morphologically characterize the products, we first defined the granulometric fraction (fraction < 2 mm and > 2 mm) for compost and vermicompost on wet and dry matter (three

replicates each). This fractionation could not be carried out on the digestate because it was drained before handling and could not be further suitably dried and sieved. The samples were then observed with a stereomicroscope, to take into account heterogeneities and select as many subsamples as there were recognized phases (particles, fine phase, wood pieces and all other particular components) within each product. Five replicates for each subsample were then processed for morphological characterization in TEM. All subsamples were fixed in 2% osmium tetroxide (OsO₄) in cacodylate buffer (pH 7) for 1 hour. They were then rinsed in cacodylate buffer and dehydrated with acetone in increasing concentration (10%, 20%, 40%, 60%, 80%, 95% and 100%). The acetone was then progressively replaced with epoxy resin. The subsamples in the resin were then placed in molds and once the resin was polymerized (60°C for 16 hours), solidified blocks were cut into ultra-thin sections (80nm thick) with a Reichert Ultracut S ultra-microtome. The 80 nm sections were collected on 200 mesh copper grids of 5 mm diameter, then stained with uranium acetate (Valentine, 1961) and lead citrate (Reynolds, 1963), in order to increase the contrast of the organic material when viewed under the electron beam. The sections were observed using a JEOL EXII transmission electron microscope (80 kV) equipped with an Erlangshen camera. A minimum of 20 observation fields at a magnification of 4,000 was observed before other magnifications were used to fully specify the origin (plant or microbial) as well as the constitution and biodegradation state of organic matter.

248249

250

251

252

253

254

255

256

229

230

231

232

233

234

235

236

237

238

239

240

241

242

243

244

245

246

247

2.5. Statistical analysis

We did not carry out statistical tests on chemical results because the primary objective was to verify if the products were within the standards applied to commercial soil amendments. For the I_{ROC} values, a one-way ANOVA was used to compare the different products after verifying the requirements of normality and independence with a Shapiro and Bartlett test. For the RE analysis, we also chose to compare the products graphically to each other. Indeed, the statistical comparisons of the I_{ROC} were sufficient to express the differences between the products (even if they are different from each other). All computations were carried out in RStudio software (version 1.4.17.17) (RStudio Team, 2020).

257258

259

260

3. Results

3.1. Results of classical methods

261 *3.1.1. Chemical elementary analysis*

The results of the chemical analysis (Table 2) validated the hypothesis that the products from OFMSW are usable in agriculture because they comply with European standards. Indeed, none of the products were found to contain pathogens, pollutants or heavy metals exceeding the limits of the standards. They also did not contain either inerts or plastics above 2%. Only the vermicompost had an OM content below (15.6%) the standard limit (20% OM of raw product). The sieved digestate used for RE and TEM analysis was also analyzed and the results are presented in table 3 (28.4% of solid product).

Table 2: Physico-chemical analyses of dry products; values are the average of the three analyses per product with their standard deviation; nd: not determined; abs: absence.

Compacted density	dry weight	pН	Ntot	N-NH4	N-NO3	Norg	OM	TOC
kg.l ⁻¹	%				g	.kg ⁻¹		
0.37 ± 0.03	51.93 ± 7.14	9.40 ± 0.1	39.80 ± 1.42	0.18 ± 0.03	0.47 ± 0.40	39.20 ± 1.45	760.33 ± 18.58	424.33 ± 8.39
nd	7.31 \pm 0.33	7.97 \pm 0.25	65 \pm 3.4	23.73 ± 0.42	0.05 ± 0.01	41.21 ± 2.99	672 ± 2	378.33 ± 1.53
0.59 ± 0.01	37.40 ± 2.2	8.67 \pm 0.75	22.13 ± 1.34	$<$ 0.05 \pm 0	1.09 ± 0.94	21 ± 2.1	417.33 ± 44.52	219 ± 25.36
C/N	Р	K	Ca	Mg	Helminth and	Fluo- ranthene	Benzo(b) fluoranthene	Benzo(a) pyrene
		g kg ⁻¹			Salmonella		mg kg ⁻¹	
10 ± 0	17.07 ± 1.40	30.57 ± 3.62	75.53 ± 2.15	5.25 ± 0.19	abs	<0.05 ± 0	< 0.05 ± 0	< 0.05 ± 0
5.83 ± 0.30	26.57 ± 1.52	50.73 ± 0.60	50.87 ± 0.60	10.11 ± 0.69	abs	$<$ 0.05 \pm 0	$<$ 0.05 \pm 0	$<$ 0.05 \pm 0
9.67 ± 0.42	13.37 ± 0.35	23.37 ± 6.12	165.67 ± 22.03	7.93 ± 0.39	abs	0.08 ± 0.05	$<$ 0.05 \pm 0	$<$ 0.05 \pm 0
As	Cd	Cr	Cu	Hg	Ni	Pb	Se	Zn
				mg.kg ⁻¹				
0,85 ± 0,12	0.27 ± 0.02	6.17 ± 0.56	25.57 ± 0.68	< 0.02 ± 0	4.58 ± 0.32	9.34 ± 2.30	<1.5 ± 0	113.33 ± 7.02
nd	0.25 ± 0	18.77 ± 1.81	47.07 ± 1.18	$<$ 0.02 \pm 0	7.56 ± 0.50	2.62 ± 0.21	$<$ 1.5 \pm 0	240.33 ± 5.51
3.62 ± 1.40	0.32 ± 0.03	20.63 ± 6.85	45.70 ± 1.22	$<$ 0.02 \pm 0	12.84 ± 3.90	50.6 \pm 37.42	nd	203.67 ± 61.26
59	density kg.l ⁻¹ 0.37 ± 0.03 nd 0.59 ± 0.01 C/N 10 ± 0 5.83 ± 0.30 0.67 ± 0.42 As 0.85 ± 0.12 nd	density kg.l ⁻¹ % 0.37 ± 0.03 51.93 ± 7.14 nd 7.31 ± 0.33 0.59 ± 0.01 37.40 ± 2.2 C/N P 10 ± 0 17.07 ± 1.40 5.83 ± 0.30 26.57 ± 1.52 0.67 ± 0.42 13.37 ± 0.35 As Cd 0.85 ± 0.12 0.27 ± 0.02 nd 0.25 ± 0	density kg.l ⁻¹ % 0.37 ± 0.03 51.93 ± 7.14 9.40 ± 0.1 nd 7.31 ± 0.33 7.97 ± 0.25 0.59 ± 0.01 37.40 ± 2.2 8.67 ± 0.75 C/N P K	density kg.l ⁻¹ % 0.37 ± 0.03 51.93 ± 7.14 9.40 ± 0.1 39.80 ± 1.42 nd 7.31 ± 0.33 7.97 ± 0.25 65 ± 3.4 0.59 ± 0.01 37.40 ± 2.2 8.67 ± 0.75 22.13 ± 1.34 C/N P K Ca g kg ⁻¹ 10 ± 0 17.07 ± 1.40 30.57 ± 3.62 75.53 ± 2.15 5.83 ± 0.30 26.57 ± 1.52 50.73 ± 0.60 50.87 ± 0.60 0.67 ± 0.42 13.37 ± 0.35 23.37 ± 6.12 165.67 ± 22.03 As Cd Cr Cu 0.85 ± 0.12 0.27 ± 0.02 6.17 ± 0.56 Cu 0.85 ± 0,12 0.25 ± 0 18.77 ± 1.81 47.07 ± 1.18	density kg.l ⁻¹ % 0.37 ± 0.03 51.93 ± 7.14 9.40 ± 0.1 39.80 ± 1.42 0.18 ± 0.03 nd 7.31 ± 0.33 7.97 ± 0.25 65 ± 3.4 23.73 ± 0.42 0.59 ± 0.01 37.40 ± 2.2 8.67 ± 0.75 22.13 ± 1.34 <0.05 ± 0 C/N P K Ca Mg	$\begin{array}{c ccccccccccccccccccccccccccccccccccc$	$\begin{array}{c ccccccccccccccccccccccccccccccccccc$	$ \begin{array}{c ccccccccccccccccccccccccccccccccccc$

Table 3: Physico-chemical analyses of liquid of sieved digestate.

dry weight	pН	Ntot	N- NH4	N- NO3	Norg	OM	TOC	C/N	P	K	Ca	Mg	As	Cd	Cr	Cu	Hg	Ni	Pb	Se	Zn
%	~ 1~~-1				$g.kg^{-1}$					mg.kg ⁻¹											
7.67	7.70	66	18.90	0.10	47	645	374	5.7	22.1	71.6	41.4	7.52	1.48	0.28	14.7	79.1	< 0.2	23.3	2.62	<1.5	252

276 *3.1.2. I_{ROC}*

277

278

279

280

281

282

283

284

285

286

287

288

289

290

291

292

293

The results for OM fractionation (soluble fraction, cellulose, hemicellulose and lignin and cutin), I_{ROC} and Cmin are shown in Table 4. A one-way ANOVA showed that the proportions of soluble fraction (p value = 2.474e-05 and F value = 99.959), lignin and cutin (p value = 1.479e-07 and F value = 564.23) are significantly different in the three products. Indeed the digestate has a high soluble fraction (48.5% of OM) and a low lignin and cutin content (22.6% of OM) while the vermicompost has a high lignin and cutin content (53.4% of OM) and a low soluble fraction content (24.8% of OM). Intermediate values were obtained for the compost, between those of the digestate and the vermicompost, although it is closer to the vermicompost with 30.1% soluble fraction and 40.8% lignin and cutin. Cellulose and hemicellulose, which are the most degradable fractions, were similar in each product with relatively low quantities compared to the other two fractions (between approximately 16 and 21% for cellulose and between 5 and 11% for hemicellulose). The I_{ROC} (p value = 2.3e-05 and F value = 102.49) shows that vermicompost is the most stable product (87.2% of OM) and therefore has a lower Cmin potential (p value = 1.364e-05 and F value = 122.56) than the other products (1.7% of OM after three days of incubation). The digestate is the least stable ($I_{ROC} = 66.9\%$ of OM and Cmin 6.2%) while the compost showed intermediary stability ($I_{ROC} = 77.9\%$ of OM and Cmin 2.7%).

Table 4: Biochemical fractionation and biological stability (% of OM) of the three products.

Values are the average of the three analyses per product with their standard deviation and different letters are at the 5% level (one-way anova).

Samples (n=3)	Soluble fraction	Cellulose	Hemicellulose	Lignin and Cutin	I_{ROC}	Cmin (3 days incubation)
Compost	$30.06 \pm 2.56 $ b	21.90 ± 2.23	6.77 ± 1.21	40.80 \pm 0.23 b	77.90 ± 1.57 b	$2.67 \pm 0.45 \text{ b}$
Digestate	$48.50 \pm 0.78 a$	17.60 ± 1.76	11.20 ± 2.20	$22.60 \pm 1.64 c$	$66.90 \pm 2.22 c$	6.17 \pm 0.38 a
Vermicompost	$24.80 \pm 2.57 c$	16.30 ± 3.70	5.50 \pm 5.07	$53.40 \pm 1.04 a$	$87.20 \pm 1.30 a$	$1.67 \pm 0.25 c$

297298

299

300

301

302

303

304

305

306

307

3.2. Rock-Eval® thermal analysis

The RE analysis revealed that the TOC content (expressed as a percentage of weight) is similar for the digestate (37.5 \pm 0.6 %) and compost (40.8 \pm 0.8 %) but much lower for the vermicompost (20.6 \pm 1.4 %) which also had the most heterogeneous OM (highest TOC variability) (see Annex 1). Moreover, by normalizing the percentage of carbon in the sieved digestate with the RE analysis, total carbon amount reached 36.6 \pm 0.5%. Highly labile organic compounds (peak S1 - see Annex 1) are present in greater quantities in the digestate (0.5 mgHC.g⁻¹ sample) than in the compost (0.1 mgHC.g⁻¹ sample) and vermicompost (<0.1 mgHC.g⁻¹ sample), even though they remain relatively small in all samples. The MinC content

(expressing the amount of carbon bonded to carbonate species and calculated from the S5 and part of the S3 peaks) is nearly absent in the digestate and accounts for $0.9 \pm 0.2\%$ in compost. However the highest inorganic carbon content is observed in the vermicompost $(2.4 \pm 0.6\%)$. If we assume that all the inorganic carbon in the S5 peak is associated with CaCO₃ species, this represents roughly 0.3% Ca in the digestate, 3% in compost and 8.1% in vermicompost. These differences in calcium content are similar to those observed with chemical analysis (Table 2) and represents 5.8, 39 and 49% of the total calcium, respectively. Furthermore, only the S3CO₂ and S3CO profiles of the compost show a peak at 520°C which could be attributed to the presence of specific mineral forms of calcium such as calcium oxalate (CaOx). Figure 2A shows a higher TOC and MinC variability for vermicompost compared to the other two products. The HI vs. OI plot (Figure 2B) shows that HI (S2*100.g⁻¹ TOC expressed in mg HC.g⁻¹ TOC), reflecting the hydrogen richness of the organic compounds of the samples, is higher for digestate (mean value = 403 mg HC.g⁻¹ TOC) followed by compost (mean value = 312 mg HC.g-1 TOC) and vermicompost (mean value = 269 mg HC.g-1 TOC). The oxygen index OI (S3*100.g⁻¹ TOC expressed in mg CO₂. .g⁻¹ TOC) is fairly consistent across the products with a slight increase in the average value from digestate, to compost to vermicompost (245.2 mg CO₂. .g⁻¹TOC, 280.1 mg CO₂.g⁻¹TOC and 321 mg CO₂. .g⁻¹TOC respectively).

308

309

310

311

312

313

314

315

316

317

318

319

320

321

322

323

325

326 327

328

329

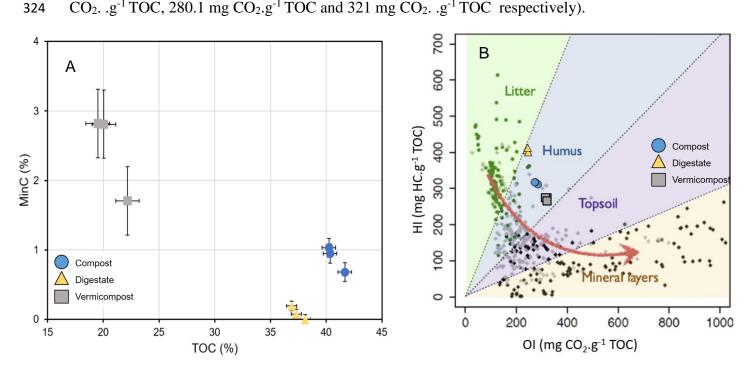


Figure 2: Overview of classic Rock-Eval® parameters with A. MinC vs TOC diagram. B. HI vs OI diagram ("pseudo Van Krevelen diagram").

The continuous analysis of thermal degradation of OM was used to characterize more precisely the quantity and quality of the different organic products from the OFMSW (mgHC and CO_{2.g}⁻

¹ of the organic products decomposed during S1 to S5 peaks). The pyrolysis profile, which represents the amount of HC containing compounds released by thermal cracking (pyrolysable OM), is shown in Figure 3. This pyrolysis S2 plot shows the ratio of the FID signal (pico amp) to the TOC (%) in relation to the temperature (pyrolysis phase from 200 to 650°C) and illustrates the resistance of carbon compounds related to the energy required for its cracking release (Figure 3); the higher the temperature, the higher thermal stability of the carbon. To evaluate the thermal stability using RE, the I and R indices were calculated based on the integration of the S2 peak into five range temperature areas (A1 to A5) (Figures 1 and 3). The S2 A1-A2 profiles were very different between the organic products but the S2 A3 to A5 profiles were relatively similar (Figure 3). These S2 profiles indicate that digestate contains organocompounds with a significantly higher carbon mineralization potential (labile carbon pool content) than compost and vermicompost; the contribution of areas A1-A2 into the S2 peak was much higher in the digestate (Figure 3). This carbon pool is even more important if we consider that the TOC is also higher in the digestate.

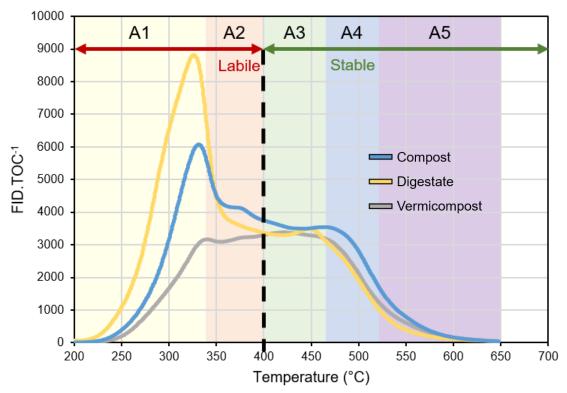


Figure 3: Pyrolysis S2 signal (FID. $TOC^{-1} = pA.TOC^{-1}$) vs temperature for the three products with different thermal limits (A1 to A5) according to Sebag et al. (2016).

This carbon stability is expressed by the I/R diagram shown in Figure 4. The I-index represents the amplitude of SOM mineralization and the R-index the SOM thermal stability. The samples are distributed along a regression line ("humic trend") that reflects a progressive microbial decomposition model for SOM. At the stage of the degradation process reached by each

OFMSW, the digestate has the highest remaining mineralization potential (0.58) followed by the compost (0.42) and finally the vermicompost (0.24) (Figure 4). Conversely, the R-index shows that vermicompost is composed of the most stable products (0.54) ahead of compost (0.44) and digestate (0.34). When the I/R diagram is superimposed on the Sebag et al. (2016) model (Figure 4), all the products fall within the OM category for soil litter and the organic horizon. Digestate is the most easily mineralizable product, closer to the undegraded organic tissue category. Vermicompost falls close to the junction of the litter and organo-layer categories while compost is perfectly centered within it.

360 361

362

363

364

365

366

367

368

369

370

371

372

373

374

375

376

377

378

352

353

354

355

356

357

358

359

With regards to oxygen content, the pyrolysis S3 peaks showed that the compost and digestate release more CO₂ (S3) and CO (S3CO) (mean value = 125.7 and 109.5 mg CO₂ + CO.g⁻¹ organic product respectively) than the vermicompost (mean value = $71.2 \text{ mg CO}_2 + \text{CO.g}^{-1}$ organic product) (see Annex 1 for the value and Annex 2 for the profiles). There are more oxygencontaining compounds in the compost than in the digestate and vermicompost (S3 peaks were not normalized to the TOC). Finally, the combustion peaks (S4 and S5 peaks), obtained during the oxidation step under air of the remaining pyrolysed OM, revealed carbon species mainly refractory to thermal cracking and suggests that compost and digestate contain more residual organic carbon (S4 peaks mean value = 774.2 and 689.9 mgCO₂+CO.g⁻¹ organic product respectively) than vermicompost (S4 peaks mean value = 437.7 mgCO₂+CO.g⁻¹ organic product). The same trend was observed after normalization to TOC, which is calculated via RC (in %) parameters (see annex 1): 57.3% for compost, 59.2% for digestate against 44% for vermicompost. However, the S4 profiles were very different and clearly indicate different chemical families and/or organo-mineral interactions impacting the combustion temperature range (see annex 1). The residual carbon pool is less thermally stable for the digestate compared to the compost and vermicompost, as the organic carbon was oxidized at a lower temperature (see Annex 1 and 3). The compost appears to contain the most thermally stable organocompounds that may be affected by the presence of calcium oxalate crystals.

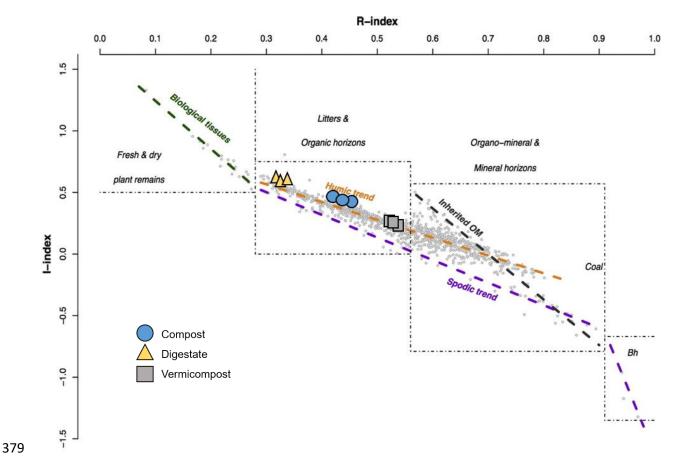


Figure 4: The I-index vs R-index for the three products modified from Sebag et al. (2016).

3.3. Transmission electron microscopy analysis

The fractionation of wet matter showed that the compost and vermicompost contain approximately the same percentage of fine particles (< 2mm) of 29.7% and 28.8%, respectively. However, after drying (water content of 60.62% for vermicompost versus 47.9% for compost), the compost had a larger fine particle than vermicompost (46.4% versus 38.1%). The observation of each product under the stereomicroscope defined five types of subsamples for the compost (fine particle, aggregates, white wood, wood associated with white rot fungi, small branches), three types of subsamples for the digestate (woody fragments associated with the fine particle, unidentified black beads and unidentified black residues) and six types of subsamples for the vermicompost (fine particle, eggshells, aggregates, wood fragments, seeds, avocado skin - presumed origin). Each of these subsamples was analyzed by TEM (see Annex 1) and only examples of the fine particle results are shown in Figure 5.

3.3.1 TEM characterization of the compost fine particles

The fine particle represented more than half the weight of the dry product since particle < 2 mm was evaluated at 46% of the dry mass. The majority of the aggregates, accounting for an

important proportion of the > 2 mm particle also consisted of fine particles associated with woody residues. The fine particle mainly consisted of woody residues (tissular or cellular) from the biodegradation of plant tissues and intracellular coatings of condensed substances of polyphenolic origin were frequently observed (Figure 5 - A). Parietal fragments could be reduced to the middle lamella and some woody cushions were persistent. We also found many active bacteria, including actinomycetes, as well as some fungi which were active or in the form of cellular residues. Some micro quartz and minerals were also observed. The aggregates were also composed of parietal remains, residues of polyphenolic nature, some strongly degraded woody residues, associated with abundant microflora, mainly bacteria still active in the walls remaining to be degraded and also active fungi (Figure 5 - B). Within the fine particle and the aggregates, numerous bacterial spores attest to the rise in temperature during the composting process. The other particle of the product (white wood + wood associated with white rot fungi + small branches) was composed of more or less degraded lignin elements (Annex 4 - A). These particles are recalcitrant to degradation because of their biochemical nature (lignin and polyphenolic substances) compared to the particles of the fine fraction (pecto-cellulosic walls). The biodegradation of the woody parts is mainly due to fungi (some still active) still more or less visible (Annex 4 - B). The wood fragments are coated with the previously described fine particle, with bacteria and actinomycetes present in the residues of the woody cells.

3.3.2 TEM characterization of the digestate fine particle

The sieved digestate (28.41% of the original product) was mainly composed of wood fragments and a fine particle. The wood fragments presented different stages of degradation. Some were relatively intact (Figure 5 - C), others appeared to be colonized with active fungi and a significant proportion were highly degraded (i.e. without woody thickening and cells reduced to the middle lamella). The fine particle was mainly composed of cellular residues of plant and microbial origin (Figure 5 - D). Some bacteria and rare but still active fungi were observed in wood tissues (Annex 4 - C). We also noted the presence of some minerals. A small part of the product was composed of black beads and fragments, both of which appeared to be of plant origin. The black beads and residues were composed of large cells with an intracellular content of polyphenolic origin (Annex 4 - D). Black residues also contained chloroplasts, identified by the presence of thylakoids, in some of the cells. The shape of these chloroplasts suggests the presence of algae in small quantities in the product. This part of the product was coated with the fine particle, i.e. colloidal OMs and microbial residues. The high electron-contrast of the black beads and residues suggests that these structures are recalcitrant to degradation. In

addition, we observed numerous holes in the resin in the chloroplast areas which may be due to the presence of starch grains, the hardness of which leads to tearing during ultra-thin sectionning.

436

437

438

439

440

441

442

443

444

445

446

447

448

449

450

451

452

453

454

455

456

433

434

435

3.3.3 TEM characterization of the vermicompost fine particle

The vermicompost was essentially composed of a fine fraction (38% of dry product) and aggregates (62% dry product) which were themselves mainly constituted of this same fine particle. The fine particle was composed of highly evolued organic residues in the form of an organic matrix envelopped some parietal or polyphenolic residues (Figure 5 - E). This fraction is very rich in microorganisms with the presence of fungi and many isolated bacteria or colonies which degraded the plant remains. Microbial residues were also present, attesting to the past activity of these microorganisms. We noted the presence of some chloroplasts and just a few unidentified plant structures, as well as some minerals. The aggregates, which mainly resulted from the aggregation of the fine particle, had a higher proportion of polyphenolic and tissue residues (probably due to the protective effect of the aggregation) (Figure 5 - F). There appeared to be less microbial activity than in the fine particle and the only living fungi were within the still biodegradable rare woody residues. The other parts of the vermicompost ere essentially eggshells, seeds and wood fragments. The woody structure of the seeds was more or less degraded by fungi and actinomycetes which were still largely present (Annex 4 - E). These tissues were covered by the fine particle. The wood fragments were highly degraded and the majority of the woody thickenings had disappeared. Only the middle lamella remained and were packed on each other and cellular contents of a polyphenolic nature (Annex 4 - F). Fungi and bacteria remained very present and active within the still biodegradable plant structures and bacterial spores were also observed.

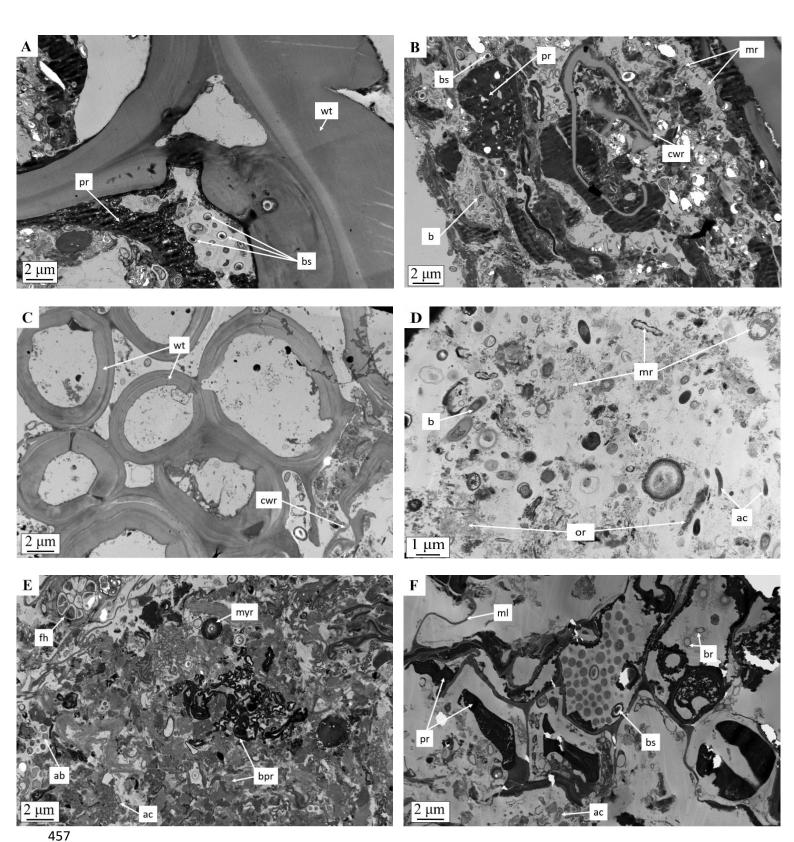


Figure 5: Transmission electron microscope observation of (A) and (B) the compost fine particle, (C) the digestate fine particle composed of relatively intact plant residues, (D) the digestate fine particle composed of microbial residues, (E) the vermicompost fine particle composed of plant residues with high biological activity and (F) the vermicompost fine particle within aggregates composed of contrasted cellular residues. ac, actynomycete; ab, active bacteria; b, bacteria; bpr, biodegraded plant residues (the whole matrix of (E) is mainly composed of these residues); bs, bacterial spores; cwr, cell wall remain; fh, fungal hyphae; ml, middle lamella; mr, microbial residues; myr, mycelial residue; or, organic residues; pr, polyphenolic residues; wt, woody thickening.

4. Discussion

466

467

468

469

470

471

472

473

474

475

476

477

478

479

480

481

482

483

484

485

486

487

488

489

490

4.1. Complementarity of the analysis methods

4.1.1. Chemical elementary analysis, I_{ROC} and interest to farmers

All three products contained different bulking agents and were generated from different processes leading to products with different overall characteristics. For example, for the same C or N input, farmers will need to apply much higher quantities of digestate than compost or vermicompost considering the C contents, but less if we consider the N content in the dry products. It is worth noting that for research, products are compared on a dry basis whereas in practice, farmers generally compute application doses on raw products without taking into account their water contant. If we consider analyses of raw products, the digestate has the lowest contribution in C or N equivalent (requiring the supply of a larger quantity of raw material by weight) followed by the vermicompost and the compost (requiring the smallest amount of raw material by weight in C or N equivalent). For example, larger inputs of vermicompost than compost will lead to higher recalcitrant carbon inputs on the soil. Chemical analysis alone is not sufficient to predict the effects of a product when applied to the soil. However, these chemical analyses can be used to define the maturity of a product and help professionals to stop the recovery process (Silva et al., 2022). To define the amending potential of OM in the soil, the I_{ROC} was developed to estimate the proportion of stable carbon potentially accumulating in the soil. However, this method is simply complementary to the European standard and is therefore not mandatory for the sale of a product. Although this technique is widely recognized and reliable, it is long to set up, expensive and generates polluting chemical waste, thus it would be desirable to develop faster and more sustainable methods. The reliability of the I_{ROC} (created from a database of 400 Van Soest biochemical fractionation analyzes of different organic products) is however very useful for developing models on the fate of carbon in soils (Peltre et al., 2009).

491

492

493

494

495

496

497

498

4.1.2. Redundancy and complementarity between classical and Rock-Eval® analyses

In this study, the RE analyses were performed on products from recycling of OFMSW which are enriched in fresh OM. This method applied to this type of heteroelement-enriched OM (in O and N in particular) gives new perspectives on the characterization of this category of products (organic amendment) compared to classical methods. Indeed, the results of RE ramped thermal analysis provide insights which go beyond trends observed for soil samples, such as, the S2 profile addressing the thermally range repartition of soil C pools. This method is

particularly encouraging because all the results in our study were consistent with the results of the classical method. For example, the TOC found in RE analysis in all products were in good agreement with the TOC values from chemical analysis (Tables 2). Since a higher R-index is related to preferential decomposition of more labile organic compounds (Sebag et al. 2016, 2022), it can be thus correlated to the degree of OM mineralization, as demonstrated by a comparison of incubation experiments and RE analysis (Domeignoz-Horta et al., 2021). Furthermore, a link was established for the first time between I_{ROC} measuring mineralization potential of the product and the RE R-index measuring the preferential decomposition of more labile organic compounds, as shown in figure 6. Although this correlation needs to be further investigated and validated on more products, our results are promising as they are based on three very different types of OM. The data are well correlated (R²=0.97) with a higher dispersion of the data for the digestate. Furthermore, the carbon thermal resistance used in the RE method is consistent with the resistance of carbon to mineralization as demonstrated by, among others, Domeignoz-Horta et al. (2021) showed direct evidence of a relationship between thermal stability and soil microorganism decomposition potential. Based on these preliminary results, the R index calculated from RE ramped thermal analysis could be used as a proxy to predict the amending capacity of an organic product, equivalent to the I_{ROC}, without requiring complex chemical analysis or sample manipulation. One limitation compared to the elementary chemical analysis method is that the RE relies only on the HC component and not on the elementary composition of the products, which can be essential for farmers (N, P and K for crop growth).

499

500

501

502

503

504

505

506

507

508

509

510

511

512

513

514

515

516

517

518

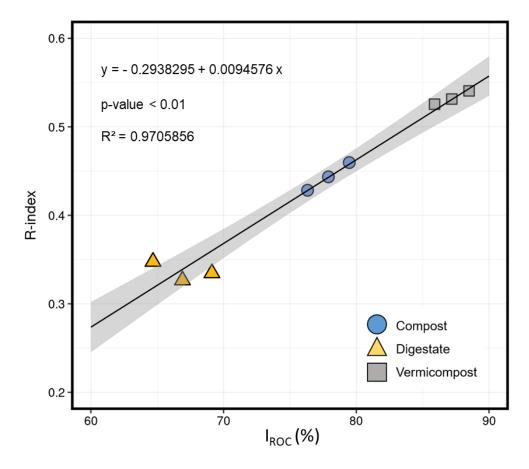


Figure 6: Correlation of the I_{ROC} and the R-index (Rock-Eval®) for the three products.

4.1.3. Additional insight provided by the transmission electronic microscopy (TEM)

The TEM method is a very different approach for characterizing the nature of OM and its decomposition state at the micrometer scale and provides useful information on the status of microorganisms. With TEM, the heterogeneity of OM can be specified and the status (living or not) of bacteria and fungi (e.g. intact state of living organisms, spores, residues) at the time of sampling can also be determined. For example, in our case, although the RE data obtained for the digestate suggested the presence of microbial derived compounds, the TEM showed that it was a necromass and thus we can expect limited further transformation of the product. In addition, micrometric characterization combined with other methodologies such as soil and OM fractionation (such as Van Soest for the OM), can be used to study both the incorporation of biodegraded litter into soil aggregates and the impact of microbial dynamics on soil aggregation, notably through the production of extracellular polymeric substances (Watteau and Villemin, 2018). Our ability to predict the effect that these organic products will have when applied to the soil was improved by combining the findings from the different analyses.

4.2. Characterization and comparison of the different organic products from the OFMSW

4.2.1. Characterization of compost

RE analysis revealed the possible presence of calcium oxalate (CaOx) in the compost, a common bio-mineral present in plant tissue (Costa et al., 2009; Franceschi and Nakata, 2005; Xi-Min et al., 2019), which probably came from the shredded wood chips used as an bulking agent. Indeed, such addition to OFMSW allows a better control of the process but impacts the quality of the final product (Maxianova et al., 2019). TEM highlighted that the microflora of the compost is still very active with the presence of fungi degrading lignin and also bacteria present in all OM constituents. The presence of these microorganisms shows that the product is still decomposing and that some of the recalcitrant materials are made accessible by microbial activity. It also shows that the product does not yet have an optimum biochemical stability in spite of the presence of microbial spores which attests to the past biological activity during the composting process. The compost, as revealed by the RE and TEM analyses, is a partially degraded product which has an amending capacity (undegraded recalcitrant matter) with a portion directly accessible to plants thanks to the active microflora. Indeed, the compost may not have reached maturity and may have been sold too soon. This problem is really commom in food waste composting which is difficult to monitor (Cerda et al., 2018). At the same time, with the increase in decentralized management of urban waste (collective composting) (Pai et al., 2019), compost quality control will become more complex (multiplication of analysis costs). In our case, this compost from an urban electromechanical composter would be suitable for carbon storage or in soil bioremediation.

4.2.2. Characterization of digestate

The digestate is rich in N and poor in C, as generally described in the literature (particularly in liquid phase) (Guilayn et al., 2019), because anaerobic digestion aims to extract carbon (CH₄) for producing energy (Bastabak and Kocar, 2020; Leung and Wang, 2016). The RE analysis confirmed that it contains a significant portion of labile organic C, suggesting that the product is at a limited stage of decomposition. Indeed, most of digestate is currently treated with phase separation to recompose the solid particle (majority of carbon) and use the liquid as fertilizer (Angouria-Tsorochidou et al., 2022). Since the product had not undergone this separation, it was not very mineralized and can be categorized as a fertilizer (Nkoa, 2013). Moreover, although the RE analysis detected the presence of microorganisms (through higher HI index), the TEM showed that they were not active. The RE measurements therefore took into account

a necromass probably due to previous activity of microorganisms with few traces of organisms still living. However, all the OMs (decomposed woody elements and residues in the liquid fraction) seem to be available for plants. In our case, the AD was carried out after the waste had been sterilized at 70 degrees for three days which can explain the absence of organisms. The AD process is still developing (O'Connor et al., 2022) and it would be interesting to use these analyses to investigate the differences between solid digestate (rich in carbon) and liquid digestate (fertilizer) which can both have different applications (Ronga et al., 2019).

579

580

572

573

574

575

576

577

578

4.2.3. Characterization of vermicompost

581 582

583

584

585

586

587

588

589

590

591

592

593

594

595

596

597

598

599

600

601

602

603

The RE applied to vermicompost revealed a higher TOC and MinC variability for vermicompost compared to the other two products. This can be explained by the higher sample heterogeneity due to the mixture of four different vermicomposters. The presence of lignin and eggshell derivatives (Annex 3) was detected with RE oxidation thermograms (S4 and S5 peaks). The residual organic C content was lowest for vermicompost (RC% = 44%) and its carbonaceous macromolecules belong to apparently much more homogeneous chemical families compared to those present in compost or digestate. Thus this product appears to have undergone the most advanced mineralization (lowest I and highest R index). The TEM confirmed that vermicompost is a highly evolved product where the lignolytic activity of the microorganisms has degraded the majority of the woody fragments. The plant residues were either resistant OM (middle lamina and polyphenolic residues) or accessible almost colloidal OM. The microbial potential was mainly present in the form of residues but there was still some activity mainly associated with remaining biodegradable residues. To evaluate the potential of vermicompost it may be interesting to carry out quantitative microbiological analyses such as enzyme assays (Li et al., 2020) or microbiome analysis with 16S ribosomal DNA (Hashimoto et al., 2021). Our approach confirms that the more interesting potential of vermicompost is its biological potential rather than its chemical quality. Indeed, the combination of vermicompost with plant growth promoting rhizobacteria had promising results on yields due to its strong biological potential (Karagoz et al., 2019; Moridi et al., 2019; Zahra et al., 2019). The vermicompost in our study was produced by citizens in collective systems and we can assume that with a better control of the system (less variability) it would be possible to increase the quality of the product.

604

605

4.2.4. Comparison of different products

First of all, based on the C/N of the products, the digesate is the most mature product, with a C/N of 5.83 compared to close to 10 for the compost and vermicompost; a lower C/N indicates more N and, in theory, a more mature product. Indeed, compared to the compost and vermicompost, the digestate is richer in N and poorer in C. The biochemical fractioning analysis found that vermicompost contains more lignin and cutin and has a higher I_{ROC}, while digestate has a higher soluble fraction associated with the lowest I_{ROC} of the products (Table 4). The compost and the vermicompost are more similar in terms of C/N but the complementary analyses highlighted their differences. I_{ROC} showed less lignin and cutin in the compost than in the vermicompost. This is linked to the fact that the first was made from wood chips while the latter was made from cardboard (and thus cellulose). Thus other compounds such as condensed polyphenols can be found in this "non-extractable" fraction (typically the condensed polyphenols of the vermicompost revealed by TEM). According to these results, the digestate appears to be more of a fertilizer (low I_{ROC} and a low OM rate: 67.8% of OM in 7.31% of the dry product; Table 2) whereas the compost and the vermicompost are amendments. Our findings also suggest that compared to the compost, the vermicompost has a higher fertilization potential. Further information on the quality of organic content was provided by RE in terms of hydrogen (S2, HI) and oxygen (S3 and S4 peaks, OI) as well as of mineral carbon (S5 peak) contents. The decrease in HI between the three products highlights either a variable initial biomass and/or microbial input or a different degradation state. However, the most probable hypothesis to explain a higher hydrogen content in the digestate is the presence of a higher amount of microbial necromass (which was confirmed with TEM analysis) related to the anaerobic digestion process. The TEM confirmed that vermicompost is more advanced than compost because half of the OM is very stable and the other half is mineralizable. If we compare it to the other products, vermicompost has both the boost effect of digestate (fertilizer) and an amendment effect like compost (carbon storage in the longer term). Finally, TEM also characterized the nature of the recalcitrant woody fraction which was more polyphenolic in the vermicompost than in the compost, the latter implying more biological activity able to degrade the lignin of the compost (already degraded in the vermicompost). The vermicompost has therefore a higher proportion of very available carbon to plants in its fine colloidal fraction (boost effect) and the higher reserves in more humified OM would be amending in the long term. Note that in our case it is still difficult to compare products since the input materials are very different and were not controlled.

606

607

608

609

610

611

612

613

614

615

616

617

618

619

620

621

622

623

624

625

626

627

628

629

630

631

632

633

634

635

636

4.3. Practical implications of this study

640

641

642

643

644

645

646

647

648

649

650

651

652

653

654

655

656

657

658

659

660

661

662

639

The quality of products from the OFMSW varies greatly depending on the recycling technique used (Komakech et al., 2015) and waste typologies (Fisgativa et al., 2016) despite generally positive effects on soils and crops (Obriot et al., 2016). Indeed, OFMSW recycling can lead to the production of fertilizers in liquid digestates (Tampio et al., 2016) or amendments for composts (Diacono and Montemurro, 2010). It is therefore necessary to precisely characterize exogenous OM to evaluate their potential contribution on agricultural soils (Stewart-Wade, 2020), especially for OFMSW (Hanc et al., 2011; Mendes et al., 2013). Our study found that the three studied products would have different properties for soils with a fertilizing role for the digestate, an amending role for the compost and a fertilizing and amending role for the vermicompost. Our work emphasises that the classical chemical analyses imposed in the standards (NFU44-051 for organic amendments and NFU42-001 for organic fertilizers in Europe) are not sufficient to predict the behavior of a product. It is at least necessary to perform I_{ROC} analyses which is not mandatory in NFU44-051. Our study highlights the interest of RE analysis to specify the fate of carbon in parallel with the I_{ROC}. However, only TEM will provide accurate information on the state of decomposition, even though it is qualitative. Given the diversity of products, it may be attractive to create standards for each process with specific analyses for each one. For example, vermicompost has a high biological activity. It may therefore be interesting to promote biological analyses for this type of product and not to focus on the analysis of its chemical components and its higher moisture content than compost. For compost, carbon analysis on a long term basis (RE) may be of interest for following carbon dynamics and predicting its storage capacity. For the digestate (liquid), chemical analyses seem quite appropriate because it is essentially a fertilizer.

663

664

666

667

668

669

670

671

5. Conclusion

Our study demonstrates a complementarity between the methods of quantitative (I_{ROC} and RE) and qualitative (TEM) evaluations. In addition, we showed for the first time that it is potentially possible to determine the I_{ROC} from R index obtained by Rock-Eval® analysis to predict the biochemical composition of the products (R^2 =0.97). This complementarity of analyses can be used to predict more precisely the fate of organic matter in the field. In our case, the (liquid) digestate would be preferentially applied to soils already rich in organic matter, to quickly

increase crop yields. If this product is to be applied in a recurrent way, it would be necessary to compensate with carbonaceous organic matter to avoid the depletion of soil C. Compost could perfectly fulfill this function because, as in our study, it has a good potential for carbon storage in the soil with an incomplete mineralization (medium term amending potential compared to vermicompost). On the other hand, compost would have no effect on yields in the short term (first year). Finally, vermicompost, which is very degradable, could have a double effect: an increase in yields and a carbon storage over a very long term. It can therefore be used in any situation since the product seems to be well balanced. For future research it would be interesting to compare Rock-Eval® with other techniques such as infrared, which are generally also inexpensive. TEM analysis is a time-consuming and expensive technique but remains very accurate and should be applied to more products from OFMSW in the future to better understand the functioning of OM in the products and in the soil. Indeed, TEM analysis characterizes the microbiological status of the products which is often neglected in the chemical analysis of OM. Finally, it would be very constructive to confirm the hypotheses described in these analyses by field and/or laboratory tests and to apply this approach to other products with a view to developing relevant indexes correlating characterization and use of these organic products.

672

673

674

675

676

677

678

679

680

681

682

683

684

685

686

687

689	Declarations
690	Funding
691	The research leading to these results has received funding from "Association Eisenia"
692	(<u>https://eisenia.org/</u>), ANRT (<u>https://www.anrt.asso.fr/fr</u>) and ADEME
693	(<u>https://www.ademe.fr/</u>) for the financing of the "VALOR" project via the "GRAINE" calls for
694	research projects.
695	
696	Conflicts of interest/Competing interests
697	The authors have no conflict of interests or competing interests to declare.
698	
699	Ethics approval
700	Not applicable.
701	
702	Consent to participate
703	Not applicable.
704	
705	Availability of data and material
706	The datasets generated and analyzed during the current study are available on demand.
707	
708	Code availability
709	The code used in this article is available from the corresponding author upon reasonable
710	request.
711	Authors' contributions
712	Conceptualization, VD, FW, IK, YC, JP; Methodology, VD, FW, IK, HR, YC, JP;
713	Investigation, VD, FW, IK, YC, JP; Formal analysis, VD, FW, IK; supervision, project
714	administration, YC, JP; writing and editing VD, FW, IK, YC, JP; Funding acquisition, VD,
715	FW, IK, YC, JP. All authors read and approved the final manuscript.

References

- AFNOR, 2018. FD U44-163 Amendements organiques et supports de culture Caractérisation de la matière organique par la minéralisation potentielle du carbone et de l'azote [WWW Document]. Afnor Ed. URL https://www.boutique.afnor.org/fr-fr/norme/fd-u44163/amendements-organiques-et-supports-de-culture-caracterisation-de-lamatiere/fa188722/80493 (accessed 8.3.22).
- AFNOR, 2016. FD U44-162 Amendements organiques et supports de culture Caractérisation de la matière organique par fractionnement biochimique et estimation de sa... [WWW Document].

 Afnor Ed. URL https://www.boutique.afnor.org/fr-fr/norme/fd-u44162/amendementsorganiques-et-supports-de-culture-caracterisation-de-la-matiere/fa187023/57726 (accessed 8.3.22).
 - Ahmed, M., Ahmad, S., Fayyaz-ul-Hassan, Qadir, G., Hayat, R., Shaheen, F.A., Raza, M.A., 2019.
 Innovative Processes and Technologies for Nutrient Recovery from Wastes: A Comprehensive Review. Sustainability 11, 4938. https://doi.org/10.3390/su11184938
 - Albrecht, R., Sebag, D., Verrecchia, E., 2015. Organic matter decomposition: bridging the gap between Rock–Eval pyrolysis and chemical characterization (CPMAS 13C NMR).

 Biogeochemistry 122, 101–111. https://doi.org/10.1007/s10533-014-0033-8
 - Alshehrei, F., Ameen, F., 2021. Vermicomposting: A management tool to mitigate solid waste. Saudi J. Biol. Sci. 28, 3284–3293. https://doi.org/10.1016/j.sjbs.2021.02.072
 - Angouria-Tsorochidou, E., Seghetta, M., Trémier, A., Thomsen, M., 2022. Life cycle assessment of digestate post-treatment and utilization. Sci. Total Environ. 815, 152764. https://doi.org/10.1016/j.scitotenv.2021.152764
 - Barré, P., Plante, A.F., Cécillon, L., Lutfalla, S., Baudin, F., Bernard, S., Christensen, B.T., Eglin, T., Fernandez, J.M., Houot, S., Kätterer, T., Le Guillou, C., Macdonald, A., van Oort, F., Chenu, C., 2016. The energetic and chemical signatures of persistent soil organic matter. Biogeochemistry 130, 1–12. https://doi.org/10.1007/s10533-016-0246-0
 - Bastabak, B., Kocar, G., 2020. A review of the biogas digestate in agricultural framework. J. Mater. Cycles Waste Manag. 22, 1318–1327. https://doi.org/10.1007/s10163-020-01056-9
 - Bauer, A., Mayr, H., Hopfner-Sixt, K., Amon, T., 2009. Detailed monitoring of two biogas plants and mechanical solid–liquid separation of fermentation residues. J. Biotechnol., Solar Bio-Fuels 142, 56–63. https://doi.org/10.1016/j.jbiotec.2009.01.016
 - Behar, F., Beaumont, V., Penteado, H.L.D.B., 2001. Rock-Eval 6 Technology: Performances and Developments. Oil Gas Sci. Technol. 56, 111–134. https://doi.org/10.2516/ogst:2001013
 - Bhat, S.A., Singh, J., Vig, A.P., 2017. Instrumental characterization of organic wastes for evaluation of vermicompost maturity. J. Anal. Sci. Technol. 8, 2. https://doi.org/10.1186/s40543-017-0112-2
 - Blouin, M., Hodson, M., Delgado, E.A., Baker, G., Brussard, L., Butt, K., Dai, J., Dendooven, L., Epres, G., Tondoh, J., Cluzeau, D., Brun, J.-J., 2013. A review of earthworm impact on soil function and ecosystem services. Eur. J. Soil Sci. 64, 161–182. https://doi.org/10.1111/ejss/12025
- 755 Bouché, M.B., 1977. Strategies lombriciennes. Ecol. Bull. 122–132.
- Cerda, A., Artola, A., Font, X., Barrena, R., Gea, T., Sanchez, A., 2018. Composting of food wastes:
 Status and challenges. Bioresour. Technol. 248, 57–67.
 https://doi.org/10.1016/j.biortech.2017.06.133
 - Chatterjee, B., Mazumder, D., 2016. Anaerobic digestion for the stabilization of the organic fraction of municipal solid waste: A review. Environ. Rev. 24, 426–459. https://doi.org/10.1139/er-2015-0077
- Costa, L.M. da, Tronto, J., Constantino, V.R.L., Fonseca, M.K.A., Oliveira, A.P., Costa, M.R. da, 2009.
 Extraction and concentration of biogenic calcium oxalate from plant leaves. Rev. Bras. Ciênc.
 Solo 33, 729–733. https://doi.org/10.1590/S0100-06832009000300025
- Diacono, M., Montemurro, F., 2010. Long-term effects of organic amendments on soil fertility. A review. Agron. Sustain. Dev. 30, 401–422. https://doi.org/10.1051/agro/2009040

- 767 Disnar, J.R., Guillet, B., Keravis, D., Di-Giovanni, C., Sebag, D., 2003. Soil organic matter (SOM) 768 characterization by Rock-Eval pyrolysis: scope and limitations. Org. Geochem. 34, 327–343. 769 https://doi.org/10.1016/S0146-6380(02)00239-5
- 770 Domeignoz-Horta, L.A., Shinfuku, M., Junier, P., Poirier, S., Verrecchia, E., Sebag, D., DeAngelis, K.M., 771 2021. Direct evidence for the role of microbial community composition in the formation of 772 soil organic matter composition and persistence. ISME Commun. 1, 1-4. 773 https://doi.org/10.1038/s43705-021-00071-7
- 774 Espitalie, J., Deroo, G., Marquis, F., 1986. La pyrolyse Rock-Eval et ses applications. Troisième partie. 775 Rev. Inst. Fr. Pétrole 41, 73-89. https://doi.org/10.2516/ogst:1986003
- 776 Espitalie, J., Deroo, G., Marquis, F., 1985a. La pyrolyse Rock-Eval et ses applications. Première partie. Rev. Inst. Fr. Pétrole 40, 563-579. https://doi.org/10.2516/ogst:1985035

777

778

779

780 781

782

783

784

785

786

787

788

789

790

791

792

793

794

795

796

797

798

799

800

801

802

803

804

805

806

807

812

813

- Espitalie, J., Deroo, G., Marquis, F., 1985b. La pyrolyse Rock-Eval et ses applications. Deuxième partie. Rev. Inst. Fr. Pétrole 40, 755–784. https://doi.org/10.2516/ogst:1985045
- Espitalie, J., Madec, M., Tissot, B., Mennig, J.J., Leplat, P., 1977. Source Rock Characterization Method for Petroleum Exploration. Presented at the Offshore Technology Conference, OnePetro. https://doi.org/10.4043/2935-MS
- European Union, 2018. Directive (UE) 2018/851 du Parlement européen et du Conseil du 30 mai 2018 modifiant la directive 2008/98/CE relative aux déchets (Texte présentant de l'intérêt pour l'EEE), 150.
- European Union, FAO, UN-Habitat, OECD, World Bank, 2021. Applying the degree of urbanisation A methodological manual to define cities, towns and rural areas for international comparisons. Rome, Italy.
- Fisgativa, H., Tremier, A., Dabert, P., 2016. Characterizing the variability of food waste quality: A need for efficient valorisation through anaerobic digestion. Waste Manag. 50, 264–274. https://doi.org/10.1016/j.wasman.2016.01.041
- Franceschi, V.R., Nakata, P.A., 2005. Calcium oxalate in plants: Formation and Function. Annu. Rev. Plant Biol. 56, 41–71. https://doi.org/10.1146/annurev.arplant.56.032604.144106
- Gregorich, E.G., Gillespie, A.W., Beare, M.H., Curtin, D., Sanei, H., Yanni, S.F., 2015. Evaluating biodegradability of soil organic matter by its thermal stability and chemical composition. Soil Biol. Biochem. 91, 182–191. https://doi.org/10.1016/j.soilbio.2015.08.032
- Guilayn, F., Jimenez, J., Rouez, M., Crest, M., Patureau, D., 2019. Digestate mechanical separation: Efficiency profiles based on anaerobic digestion feedstock and equipment choice. Bioresour. Technol. 274, 180–189. https://doi.org/10.1016/j.biortech.2018.11.090
- Hanc, A., Novak, P., Dvorak, M., Habart, J., Svehla, P., 2011. Composition and parameters of household bio-waste in four seasons. Waste Manag. 31, 1450–1460. https://doi.org/10.1016/j.wasman.2011.02.016
- Hashimoto, S., Furuya, M., You, X., Wanibuchi, G., Tokumoto, H., Tojo, M., Shiragaki, K., 2021. Chemical and Microbiological Evaluation of Vermicompost Made from School Food Waste in Japan. Jarq-Jpn. Agric. Res. Q. 55, 225–232.
- Ho, K.S., Chu, L.M., 2019. Characterization of food waste from different sources in Hong Kong. J. Air Waste Manag. Assoc. 69, 277-288. https://doi.org/10.1080/10962247.2018.1526138
- Jimenez, J., Aemig, Q., Doussiet, N., Steyer, J.-P., Houot, S., Patureau, D., 2015. A new organic matter 808 809 fractionation methodology for organic wastes: Bioaccessibility and complexity 810 characterization for treatment optimization. Bioresour. Technol. 194, 344-353. 811 https://doi.org/10.1016/j.biortech.2015.07.037
 - Karagoz, F.P., Dursun, A., Tekiner, N., Kul, R., Kotan, R., 2019. Efficacy of vermicompost and/or plant growth promoting bacteria on the plant growth and development in gladiolus. Ornam. Hortic.-Rev. Bras. Hortic. Ornam. 25, 180–188. https://doi.org/10.14295/oh.v25i2.2023
- 815 Komakech, A.J., Sundberg, C., Jönsson, H., Vinnerås, B., 2015. Life cycle assessment of biodegradable 816 waste treatment systems for sub-Saharan African cities. Resour. Conserv. Recycl. 99, 100-817 110. https://doi.org/10.1016/j.resconrec.2015.03.006

Lafargue, E., Marquis, F., Pillot, D., 1998. Rock-Eval 6 Applications in Hydrocarbon Exploration,
 Production, and Soil Contamination Studies. Rev. Inst. Fr. Pétrole 53, 421–437.
 https://doi.org/10.2516/ogst:1998036

- Lashermes, G., Nicolardot, B., Parnaudeau, V., Thuriès, L., Chaussod, R., Guillotin, M.L., Linères, M.,
 Mary, B., Metzger, L., Morvan, T., Tricaud, A., Villette, C., Houot, S., 2009. Indicator of
 potential residual carbon in soils after exogenous organic matter application. Eur. J. Soil Sci.
 60, 297–310. https://doi.org/10.1111/j.1365-2389.2008.01110.x
 - Leung, D.Y.C., Wang, J., 2016. An overview on biogas generation from anaerobic digestion of food waste. Int. J. Green Energy 13, 119–131. https://doi.org/10.1080/15435075.2014.909355
 - Li, W., Bhat, S.A., Li, J., Cui, G., Wei, Y., Yamada, T., Li, F., 2020. Effect of excess activated sludge on vermicomposting of fruit and vegetable waste by using novel vermireactor. Bioresour. Technol. 302, 122816. https://doi.org/10.1016/j.biortech.2020.122816
 - Lim, S.L., Lee, L.H., Wu, T.Y., 2016. Sustainability of using composting and vermicomposting technologies for organic solid waste biotransformation: recent overview, greenhouse gases emissions and economic analysis. J. Clean. Prod., Special Volume: Process Integration for Cleaner Production 111, 262–278. https://doi.org/10.1016/j.jclepro.2015.08.083
 - Lohri, C.R., Diener, S., Zabaleta, I., Mertenat, A., Zurbrugg, C., 2017. Treatment technologies for urban solid biowaste to create value products: a review with focus on low- and middle-income settings. Rev. Environ. Sci. Bio-Technol. 16, 81–130. https://doi.org/10.1007/s11157-017-9422-5
 - Lv, B., Zhang, D., Cui, Y., Yin, F., 2018. Effects of C/N ratio and earthworms on greenhouse gas emissions during vermicomposting of sewage sludge. Bioresour. Technol. 268, 408–414. https://doi.org/10.1016/j.biortech.2018.08.004
 - Maxianova, A., Vaverkova, M.D., Adamcova, D., 2019. Impact of using additives in composting food waste, in: Cerkal, R., Belcredi, N.B., Prokesova, L., Pilatova, A. (Eds.), Mendelnet 2019: Proceedings of 26th International Phd Students Conference. Mendel Univ Brno, Brno, pp. 310–314.
 - Mendes, P., Santos, A.C., Nunes, L.M., Teixeira, M.R., 2013. Evaluating municipal solid waste management performance in regions with strong seasonal variability. Ecol. Indic. 30, 170–177. https://doi.org/10.1016/j.ecolind.2013.02.017
- Moridi, A., Zarei, M., Moosavi, A.A., Ronaghi, A., 2019. Influence of PGPR-enriched liquid organic fertilizers on the growth and nutrients uptake of maize under drought condition in calcareous soil. J. Plant Nutr. 42, 2745–2756.

 https://doi.org/10.1080/01904167.2019.1658776
 - Nkoa, R., 2013. Agricultural benefits and environmental risks of soil fertilization with anaerobic digestates: A review. Agron. Sustain. Dev. 34, 473–492. https://doi.org/10.1007/s13593-013-0196-z
 - Obriot, F., Stauffer, M., Goubard, Y., Cheviron, N., Peres, G., Eden, M., Revallier, A., Vieublé-Gonod, L., Houot, S., 2016. Multi-criteria indices to evaluate the effects of repeated organic amendment applications on soil and crop quality. Agric. Ecosyst. Environ. 232, 165–178. https://doi.org/10.1016/j.agee.2016.08.004
- O'Connor, J., Mickan, B.S., Rinklebe, J., Song, H., Siddique, K.H.M., Wang, H., Kirkham, M.B., Bolan,
 N.S., 2022. Environmental implications, potential value, and future of food-waste anaerobic
 digestate management: A review. J. Environ. Manage. 318, 115519.
 https://doi.org/10.1016/j.jenvman.2022.115519
 - Pai, S., Ai, N., Zheng, J., 2019. Decentralized community composting feasibility analysis for residential food waste: A Chicago case study. Sustain. Cities Soc. 50, 101683. https://doi.org/10.1016/j.scs.2019.101683
- Peltre, C., Houot, S., Barthas, B., Brunet, D., Martin, M., Thurias, L., 2009. Use of Near Infrared
 Reflectance Spectroscopy (NIRS) to determine the Indicator of Residual Organic C in soil
 (IROC) and RothC model pools of exogenous organic matters. . s.l. : Program and abstracts of

- the International symposium on "Soil Organic Matter Dynamics: Land Use, Résumé, 137.
 International Symposium on "Soil Organic Matter Dynamics: Land Use, Management and
 Global Change", Colorado Springs, Yougoslavie.
- Pergola, M., Persiani, A., Palese, A.M., Di Meo, V., Pastore, V., D'Adamo, C., Celano, G., 2018.

 Composting: The way for a sustainable agriculture. Appl. Soil Ecol., HUMUSICA 3 Reviews,
 Applications, Tools 123, 744–750. https://doi.org/10.1016/j.apsoil.2017.10.016
 - Reynolds, E.S., 1963. The use of lead citrate at high pH as an electron-opaque stain in electron microscopy. J. Cell Biol. 17, 208–212. https://doi.org/10.1083/jcb.17.1.208

- Ronga, D., Setti, L., Salvarani, C., De Leo, R., Bedin, E., Pulvirenti, A., Milc, J., Pecchioni, N., Francia, E., 2019. Effects of solid and liquid digestate for hydroponic baby leaf lettuce (Lactuca sativa L.) cultivation. Sci. Hortic. 244, 172–181. https://doi.org/10.1016/j.scienta.2018.09.037
- RStudio Team, 2020. RStudio: Integrated Development for R. RStudio, PBC, Boston, MA URL http://www.rstudio.com/.
- Saenger, A., Cécillon, L., Poulenard, J., Bureau, F., De Daniéli, S., Gonzalez, J.-M., Brun, J.-J., 2015.
 Surveying the carbon pools of mountain soils: A comparison of physical fractionation and
 Rock-Eval pyrolysis. Geoderma 241–242, 279–288.
 https://doi.org/10.1016/j.geoderma.2014.12.001
 - Sebag, D., Disnar, J.R., Guillet, B., Di Giovanni, C., Verrecchia, E.P., Durand, A., 2006. Monitoring organic matter dynamics in soil profiles by 'Rock-Eval pyrolysis': bulk characterization and quantification of degradation. Eur. J. Soil Sci. 57, 344–355. https://doi.org/10.1111/j.1365-2389.2005.00745.x
 - Sebag, D., Lamoureux-Var, V., Kowalewski, I., Ravelojaona, H., Lefrançois, N., 2022. Improved Quantification of Soil Organic and Inorganic Carbon Contents in Rock-Eval® Thermal Analysis. Presented at the 8th International Symposium on Soil Organic Matter (SOM), 8th International Symposium on Soil Organic Matter (SOM), Seoul, Korea.
 - Sebag, David, Verrecchia, E.P., Adatte, T., Aubert, M., Cailleau, G., Decaëns, T., Kowalewski, I., Trap, J., Bureau, F., Hedde, M., 2022. Size fractions of organic matter pools influence their stability: Application of the Rock-Eval® analysis to beech forest soils. Pedosphere 32, 565–575. https://doi.org/10.1016/S1002-0160(21)60050-4
 - Sebag, D., Verrecchia, E.P., Cécillon, L., Adatte, T., Albrecht, R., Aubert, M., Bureau, F., Cailleau, G., Copard, Y., Decaens, T., Disnar, J.-R., Hetényi, M., Nyilas, T., Trombino, L., 2016. Dynamics of soil organic matter based on new Rock-Eval indices. Geoderma 284, 185–203. https://doi.org/10.1016/j.geoderma.2016.08.025
 - Sharma, B., Vaish, B., Monika, Singh, U.K., Singh, P., Singh, R.P., 2019. Recycling of Organic Wastes in Agriculture: An Environmental Perspective. Int. J. Environ. Res. 13, 409–429. https://doi.org/10.1007/s41742-019-00175-y
 - Sharma, K.D., Jain, S., 2020. Municipal solid waste generation, composition, and management: the global scenario. Soc. Responsib. J. 16, 917–948. https://doi.org/10.1108/SRJ-06-2019-0210
 - Sharma, V.K., Canditelli, M., Fortuna, F., Cornacchia, G., 1997. Processing of urban and agro-industrial residues by aerobic composting: Review. Energy Convers. Manag. 38, 453–478. https://doi.org/10.1016/S0196-8904(96)00068-4
 - Silva, A.C., Rocha, P., Antelo, J., Valderrama, P., Lopez, R., Geraldo, D., Proenca, M.F., Pinheiro, J.P., Fiol, S., Bento, F., 2022. Comparison of a variety of physico-chemical techniques in the chronological characterization of a compost from municipal wastes. Process Saf. Environ. Prot. 164, 781–793. https://doi.org/10.1016/j.psep.2022.06.057
- Soucémarianadin, L., Cécillon, L., Chenu, C., Baudin, F., Nicolas, M., Girardin, C., Barré, P., 2018. Is
 Rock-Eval 6 thermal analysis a good indicator of soil organic carbon lability? A method-comparison study in forest soils. Soil Biol. Biochem. 117, 108–116.
 https://doi.org/10.1016/j.soilbio.2017.10.025
- 918 Stewart-Wade, S.M., 2020. Efficacy of organic amendments used in containerized plant production: 919 Part 1-Compost-based amendments. Sci. Hortic. 266, 108856.

920	https://doi.org/10.1016/j.scienta.2019.108856
921	Tampio, E., Salo, T., Rintala, J., 2016. Agronomic characteristics of five different urban waste
922	digestates. J. Environ. Manage. 169, 293–302.
923	https://doi.org/10.1016/j.jenvman.2016.01.001
924	Tejada, M., Hernandez, M.T., Garcia, C., 2009. Soil restoration using composted plant residues:
925	Effects on soil properties. Soil Tillage Res. 102, 109–117.
926	https://doi.org/10.1016/j.still.2008.08.004
927	Valentine, R.C., 1961. Contrast enhancement in the electron microscopy of viruses. Adv. Virus Res. 8,
928	287–318. https://doi.org/10.1016/s0065-3527(08)60688-0
929	Watteau, F., Villemin, G., 2018. Soil Microstructures Examined Through Transmission Electron
930	Microscopy Reveal Soil-Microorganisms Interactions. Front. Environ. Sci. 6, 106.
931	https://doi.org/10.3389/fenvs.2018.00106
932	Watteau, F., Villemin, G., 2011. Characterization of organic matter microstructure dynamics during
933	co-composting of sewage sludge, barks and green waste. Bioresour. Technol. 102, 9313-
934	9317. https://doi.org/10.1016/j.biortech.2011.07.022
935	Westerman, P.W., Bicudo, J.R., 2005. Management considerations for organic waste use in
936	agriculture. Bioresour. Technol., The 10th International Conference on Recycling of
937	Agricultural, Municipal and Industrial Residues in Agriculture 96, 215–221.
938	https://doi.org/10.1016/j.biortech.2004.05.011
939	Xi-Min, Z., Xi-Min, Z., Lun-Xian, L., Zhi-Meng, S., Zhi-Jun, S., Gui-Feng, G., Yin, Y., Hai-Lei, Z., 2019.
940	Transcriptome analysis of Medicago lupulina seedlings leaves treated by high calcium
941	provides insights into calcium oxalate formation. Plant Soil 444, 299–314.
942	Zahra, M.T., Afzal, A., Asad, S.A., Sultan, T., Tabassum, T., Asif, M., 2019. Vermicompost Augmented
943	with Plant Growth Promoting Rhizobacteria Improved Soil Fertility and Growth of Brassica
944	rapa. Int. J. Agric. Biol. 22, 1645–1654. https://doi.org/10.17957/IJAB/15.1246
945	