

Development and evaluation of a knee brace for joint stress modulation -A literature review

Léa Boillereaux, Simon Le Floc'h, Abderrahmane Kheddar, Franck Jourdan

► To cite this version:

Léa Boillereaux, Simon Le Floc'h, Abderrahmane Kheddar, Franck Jourdan. Development and evaluation of a knee brace for joint stress modulation -A literature review. GDR Mecabio Santé, Nov 2022, Paris, France. hal-04054171


HAL Id: hal-04054171 https://hal.science/hal-04054171

Submitted on 31 Mar 2023

HAL is a multi-disciplinary open access archive for the deposit and dissemination of scientific research documents, whether they are published or not. The documents may come from teaching and research institutions in France or abroad, or from public or private research centers. L'archive ouverte pluridisciplinaire **HAL**, est destinée au dépôt et à la diffusion de documents scientifiques de niveau recherche, publiés ou non, émanant des établissements d'enseignement et de recherche français ou étrangers, des laboratoires publics ou privés.



Distributed under a Creative Commons Attribution 4.0 International License



Development and evaluation of a knee brace for joint stress modulation – A literature review

Léa Boillereaux, Simon Le Floc'h, Abderrahmane Kheddar, Franck Jourdan

In order to relieve the patients suffering osteoarthritis or other cartilage diseases and to facilitate the rehabilitation after an operation, it is necessary to unload the knee during daily living activities. Doctors usually prescribe the wearing of an unloading orthosis. But are they really efficient? What are their impact on the tibiofemoral contact forces ?

Evaluation criteria for braces in the literature :

However, several researchers have demonstrated a

Symptoms	Measures outcomes	Evaluation methods and instruments
Clinical symptoms	Knee pain, joint stiffness and function, quality of life, physi- cal activity	VAS, WOMAC, QoL, KOOS-QoL, IPAQ, UCLA Scale, IKDC
Functional effects	Knee proprioception, stability, posture control	KOOS, KSS, IPAQ, VAS, Lequesne index, Safety and observance
Morphological effect	JSW, JSN, tibio-femoral Angle, hip-knee-ankle angle, con- dylar separation, angle condylar separation distance	Weight-bearing lower limb radiographs, ultrasound, fluoroscopy, gait analysis, loaded MRI, morphological MRI, WORMS, BLOCKS grading
Gait effects	Frontal plane kinematics, sagittal plane kinematics, lower limb malalignment, knee adduction flexion angles, knee forces and moments	3D motion analysis, dynamic simulations, gait analysis
Muscle strength	Muscle co-contraction, medial/lateral, flexors/extensors co- contraction ratios	Electromyograms (EMG), muscle MRI

WOMAC : Western Ontario McCaster Arthritis index KOOS : Knee injury and Osteoarthritis Outcome Score KSS: Knee society score IPAQ: International Physical Activity Questionnaire

The contact force is not measurable in vivo. Therefore, its reduction by an orthosis cannot be directly evaluated.

correlation between contact stress and muscle activity.

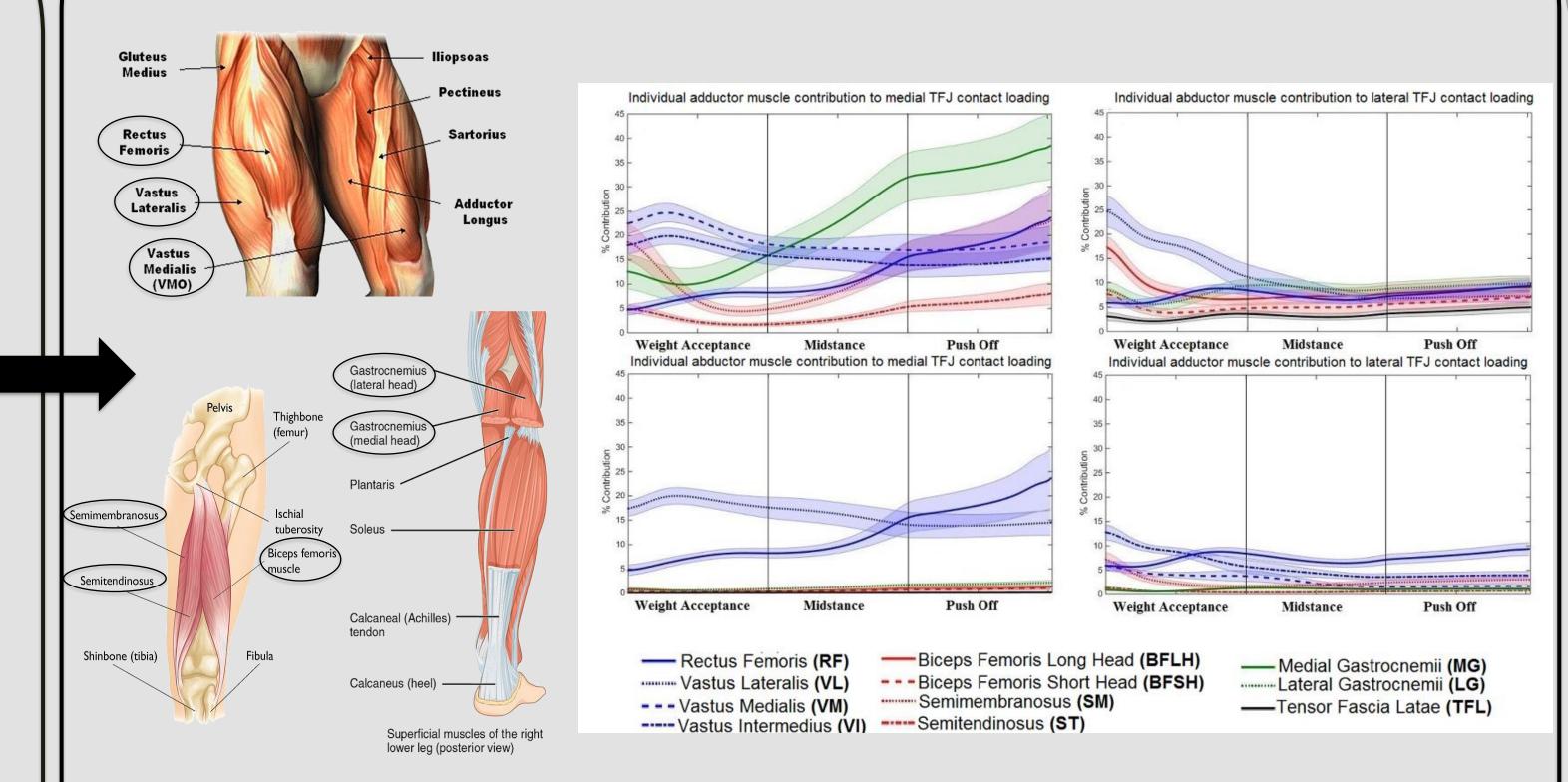


Fig 2 : Muscle's contribution on the tibiofemoral contact force during the stance phase of the gait cycle (2)

Possibility to estimate the contact stress : underfeet

Decreasing the contact force by recreating the flexionextension torque via the orthosis, a promising solution?

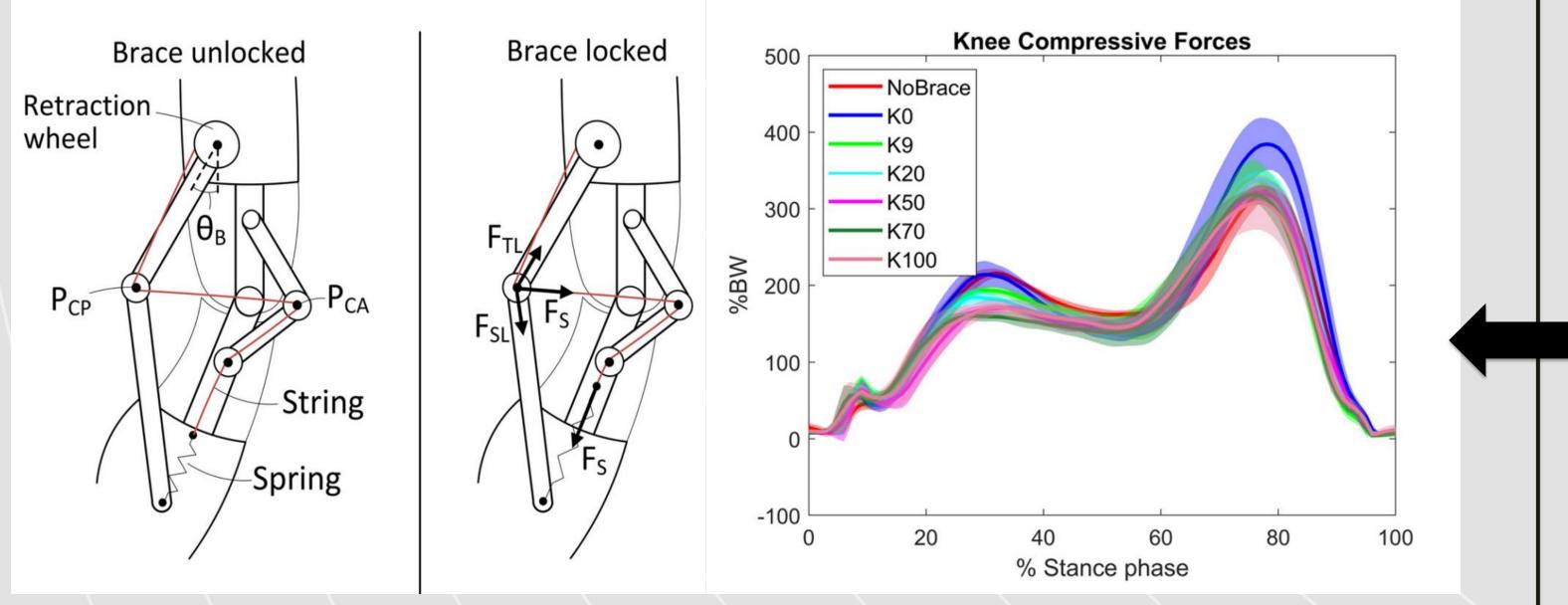
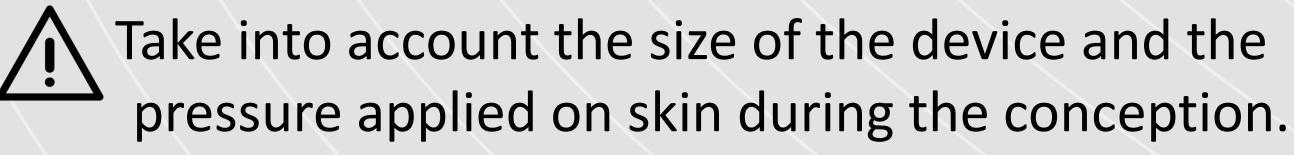


Fig 4 : Unloading brace during stance phase of the gait cycle and evaluation of the device with different stiffnesses (K in N/m) (4)



force sensors + Electromyography + Numerical model (inverse dynamics, musculoskeletic model)

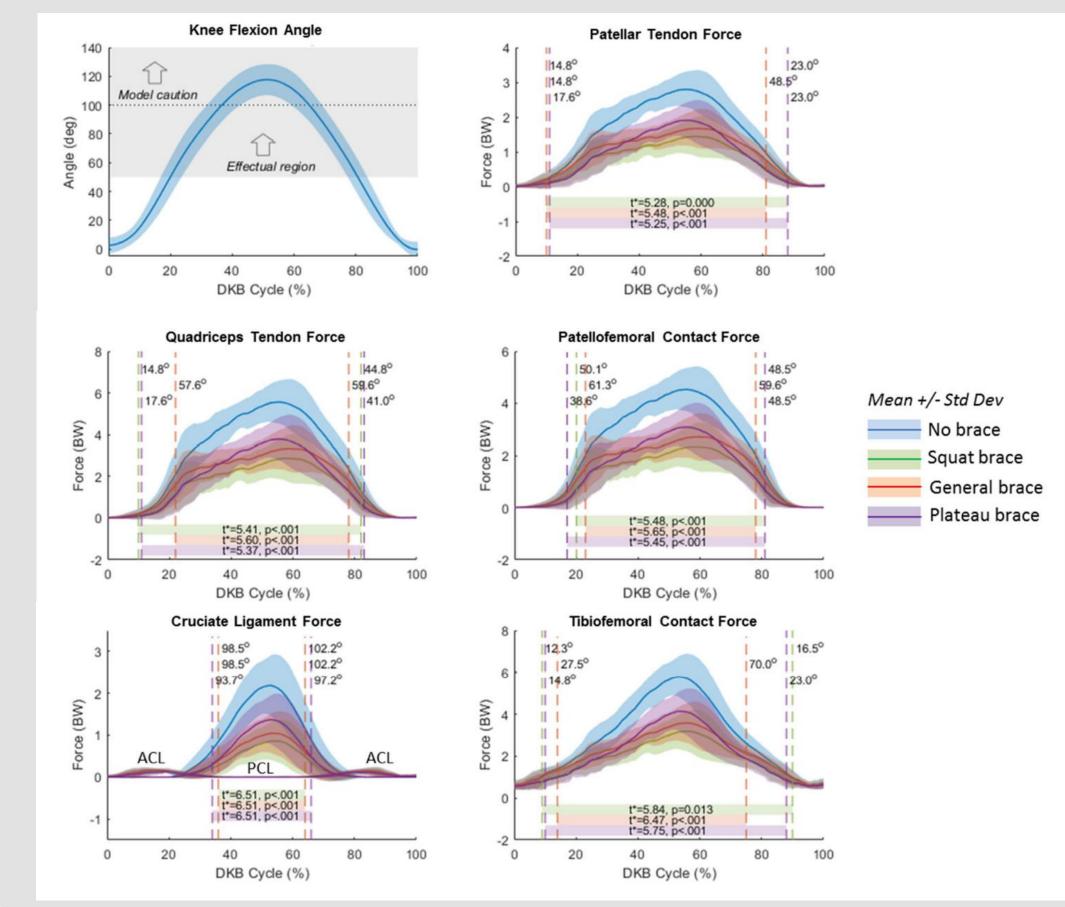


Fig 3 : Evaluation of muscular and ligament forces with different orthosis (3)

Our objective : Designing a brace decreasing the muscular forces during squat movement with two secondary objectives : (i) Consideration of the shear stresses on skin and the sliding of the muscles on the bones (ii) Validation of the orthosis with the most quantitative tools possible to show the tibiofemoral contact stress reduction

Methods for evaluating effects of unloader knee baces on joint health : a review – Rizuwana Parween and AI. – Korean Society of Medical and (1) Biological Engineering, 2019

(2) Individual Muscle contributions to tibiofemoral compressive articular loading during walking, running and sidestepping – B.A. Killena (3) Biomechanical Study of a Tricompartmental Unloader Brace for Patellofemoral or Multicompartment Knee Osteoarthritis – Chris A. McGibbon Frontiers in Bioengineering and Biotechnology, 2021

LABORATOIRE DE MÉCANIQUE ET GÉNIE CIVIL - UM/CNRS (4) Development and Functionnal testing of an unloading concept for Knee Osteoarthritis Patients : A pilot study – Stoltze and Al

– Journal of Biomedical Engineering, 2022



