## **Supporting Information**

## **Impact of Silica Pore Structure on the Performance of Metallocene Catalysts in Gas-Phase Ethylene Polymerisation**

Felipe Morais Bolner,<sup>1,2</sup> Yashmin Rafante Blazzio,<sup>1</sup> Bárbara Rezende-Lara, <sup>1</sup> Fabricio Machado,<sup>2,3</sup> and Timothy F. L. McKenna<sup>1,\*</sup>

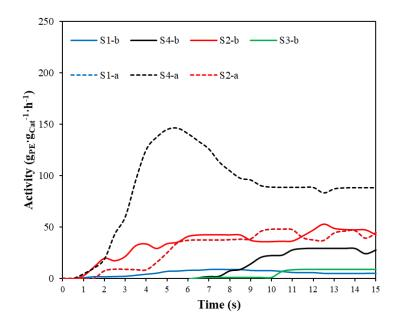
<sup>1</sup> Université de Lyon, Univ. Lyon 1, CPE Lyon, CNRS, UMR 5265, Laboratoire de Chimie Catalyse Polymères et Procédés (CP2M), LCPP team, Bât 308F, 43 Bd du 11 Novembre 1918, F-69616 Villeurbanne, France

<sup>2</sup> Chemical Engineering Program, Federal University of Goiás, 74690-900, Goiânia, GO, Brazil

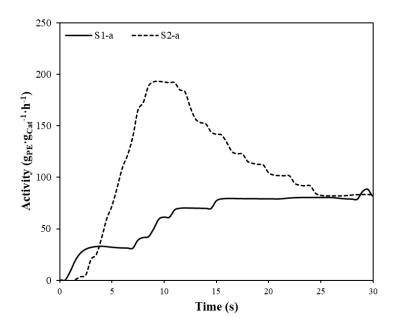
<sup>3</sup> Institute of Chemistry, University of Brasília, *Campus* Universitário Darcy Ribeiro, 70910-900, Brasília, DF, Brazil

## **Author Information**

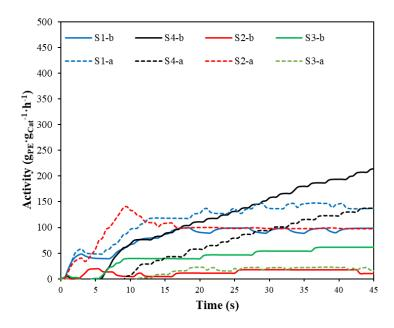
\* Corresponding Author: E-mail: <u>timothy.mckenna@univ-lyon1.fr</u>



**FIGURE S1** Instantaneous activity profiles over reaction time during the 15-second reactions in the ASFR system.



**FIGURE S2** Instantaneous activity profiles over reaction time during the 30-second reactions in the ASFR system.



**FIGURE S3** Instantaneous activity profiles over reaction time during the 45-second reactions in the ASFR system.

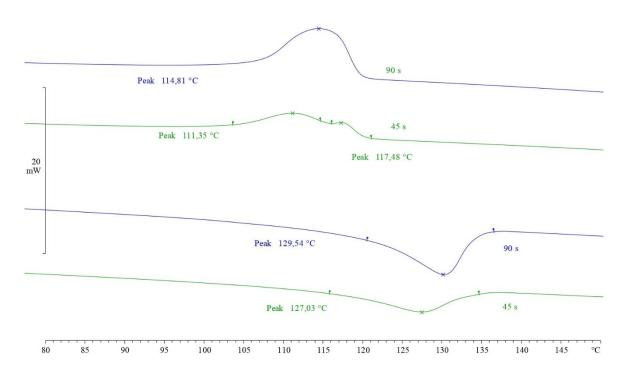


FIGURE S4 Crystallization and second melting profiles for catalyst S3-a in the ASFR system.

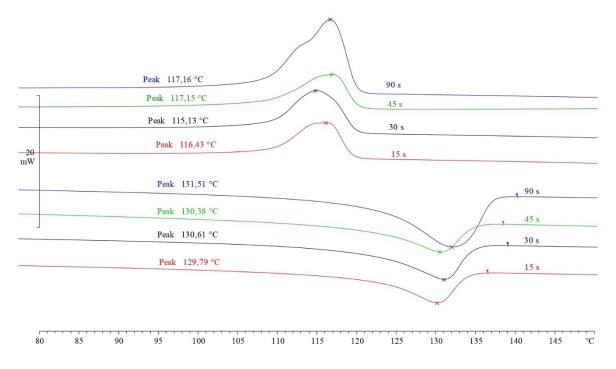
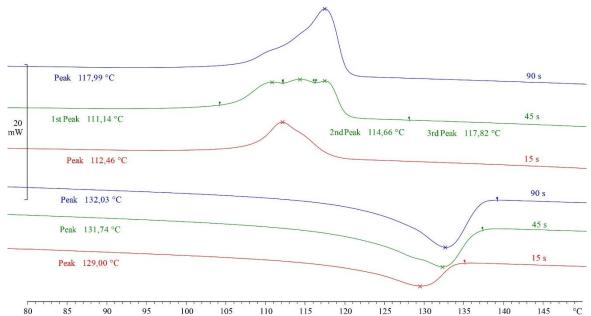


FIGURE S5 Crystallization and second melting profiles for catalyst S1-a in the ASFR system



80 85 90 95 100 105 110 115 120 125 130 135 140 145 °C

FIGURE S6 Crystallization and second melting profiles for catalyst S1-b in the ASFR system.

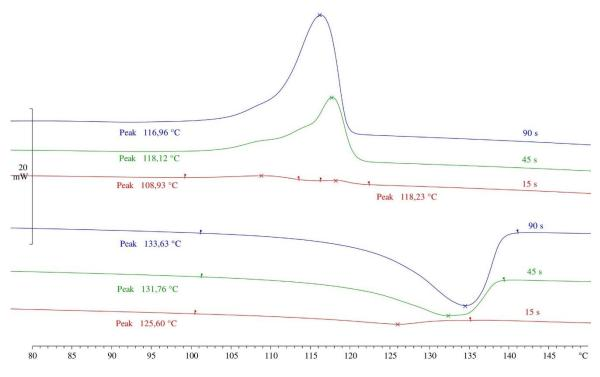


FIGURE S7 Crystallization and second melting profiles for catalyst S3-b in the ASFR system.