

A double incremental variational procedure for elastoplastic composites with combined isotropic and linear kinematic hardening

Antoine Lucchetta, François Auslender, Michel Bornert, Djimédo Kondo

▶ To cite this version:

Antoine Lucchetta, François Auslender, Michel Bornert, Djimédo Kondo. A double incremental variational procedure for elastoplastic composites with combined isotropic and linear kinematic hardening. International Journal of Solids and Structures, 2019, 158, pp.243-267. 10.1016/j.ijsolstr.2018.09.012 . hal-04007952

HAL Id: hal-04007952 https://hal.science/hal-04007952

Submitted on 28 Feb 2023 $\,$

HAL is a multi-disciplinary open access archive for the deposit and dissemination of scientific research documents, whether they are published or not. The documents may come from teaching and research institutions in France or abroad, or from public or private research centers. L'archive ouverte pluridisciplinaire **HAL**, est destinée au dépôt et à la diffusion de documents scientifiques de niveau recherche, publiés ou non, émanant des établissements d'enseignement et de recherche français ou étrangers, des laboratoires publics ou privés.

A double incremental variational procedure for elastoplastic composites with combined isotropic and linear kinematic hardening

Antoine Lucchetta¹, François Auslender², Michel Bornert³, Djimédo Kondo¹

¹ Université Pierre et Marie Curie, Institut D'Alembert, UMR 7190 CNRS, 4, Place Jussieu, 75252 Paris Cedex 05, France

² Université Clermont Auvergne, Institut Pascal (UCA/SIGMA/CNRS UMR 6602), BP 10448, 63000 Clermont-Ferrand, France

³ Laboratoire Navier, UMR 8205, École des ponts, IFSTTAR, CNRS, UPE, 6 et 8 avenue Blaise Pascal, 77455 Marne la Vallée Cedex, France

Abstract

We investigate the nonlinear behavior of elasto-plastic composites with isotropic and linear kinematic hardening. We first rely on the incremental variational principles introduced by Lahellec and Suquet [13]. We also take advantage of an alternative formulation, recently proposed by Agoras et al [1] for visco-plastic composites without hardening, which consists in a double application of the variational procedure of Ponte-Castañeda. We extend in this paper this approach to elastoplastic composites with combined linear kinematic and isotropic work-hardening. The first application of the variational procedure linearizes the local behavior, including hardening, and leads to a thermo-elastic Linear Comparison Composite (LCC) with a heterogeneous polarization field inside the phases. The second one deals with the heterogeneity of the polarization and results in a new thermo-elastic LCC with a per-phase homogeneous polarization field, which effective behavior can then be estimated by classical linear homogenization schemes. We develop and implement this new incremental variational procedure for composites comprised of linear elastic spherical particles isotropically distributed in an elastoplastic matrix. The predictions of the model are compared with results available in the literature for cyclic proportional and non-proportional loadings. New results for elasto-plastic composites with combined isotropic and kinematic hardening are also provided. They are in good agreement with the numerical computations we carried out, at both local and macroscopic scales.

Preprint submitted to International Journal of Solids and Structures

August 6, 2018

Keywords: Elastoplastic composites, Linear kinematic hardening, Isotropic hardening, Nonlinear homogenization, Variational methods

1. Introduction

The aim of this paper is to design a new incremental variational method able to simulate the behavior of composites made of elasto-plastic phases with both isotropic and linear kinematic hardening. Such composites exhibit reversible and irreversible effects when they are deformed. The presence of both these effects in the phases and their coupling generate some specific phenomena at the macroscopic level, such as the Bauschinger effect, which are still difficult to capture. Establishing the macroscopic behavior of such heterogeneous materials from properties and constitutive laws of the different phases is a classical but still open general problem in the mechanics of materials. Many methodologies and results have been proposed for linear-elastic composites, a revue of which can be found in Milton [19]. Many predictions for nonlinear composites have also been proposed and some renewal of these approches has been introduced in the late 80s with the introduction of variational formulations, e.g. Ponte Castañeda and Suquet [23]. Apart from the last ten years, most of the work published on this subject dealt with composites whose phases are governed by a single potential: the free-energy density in the case of nonlinear elastic materials or the dissipation potential in the case of purely viscoplastic materials. For such type of heterogeneous materials, the nonlinear homogenization theories rely on two steps: a linearization step followed by a homogenization one. The first step allows to approximate the nonlinear composite by a fictitious linear comparison composite LCC (Talbot and Willis [29], Willis [31], Ponte Castañeda [21, 22], Suquet [27]) which is homogenized during the second step, by means of classical linear homogenization scheme. Earlier models made use of the first-order moments of the local fields only, i.e. their perphase averages, in the linearization schemes. Thanks to variational formulations and physical arguments, other authors highlighted the importance to incorporate also the fluctuations of the fields, e.g. by means of their second-order moments over the phases (Ponte Castañeda [21], Suquet [28], Ponte Castañeda and Suquet [23], Moulinec and Suquet [18]), or the discretization into subphases (Bilger et al. [2], Michel and Suquet [18]). These approaches significantly enhance the accuracy of the models. So far, the most sophisticated models consider both the first and second-order moments per phase to define the LCC (Ponte Castañeda [25]). The efficiency of such approaches has been supported by several theoretical and

numerical studies (e.g. Idiart et al. [9], Idiart and Ponte Castañeda [10]). Some 10 years ago, a new direction of research has been opened by Lahellec and Suguet [13, 14] who developed new incremental variational principles both at the local and global scales for composites with nonlinear hereditary behaviors. Similar variational principles had been previously developed by Mialon [17] for elastoplastic composites made of Generalized Standard Material (GSM) phases (Halphen and Nguyen [8]), and by Ortiz and Stainier [20] for elasto-viscoplastic materials in large deformations, but only at the local scale. The local variational principle of Lahellec and Suguet relies on the introduction of an unique potential, the condensed incremental potential, which accounts for both the conservative and dissipative effects of the composite behavior. This potential is built as the sum of the two potentials which define the local behavior in the framework of GSM, i.e. the free-energy density and the dissipation potential. From their local variational principle, Lahellec and Suguet derive an effective incremental variational principle for heterogeneous materials with hereditary behavior thanks to which it becomes possible to extend to composites with hereditary behavior most of the ideas developed in the variational framework of nonlinear homogenization for composites governed by a single potential. Following this way, Lahellec and Suguet [13] applied the key idea of the variational procedure introduced by Ponte Castañeda [21] to their new incremental variational principles to estimate the behavior of nonlinear composites made of elasto-viscoplastic phases. For that, they made use of two approximations. The phase behavior is linearized by introducing a uniform secant viscosity per phase through the variational procedure. Furthermore, the heterogeneous plastic strains at time t_n are approximated by an effective homogeneous internal variable in each individual phase. These two approximations lead to the definition of a thermo-elastic LCC (Ponte Castañeda [21]) whose effective behavior can then be derived by any appropriate linear homogenization scheme appropriate to the considered microstructure. This procedure, called the Effective Internal Variables (EIV) approach, was first applied to nonlinear elastoviscoplastic composites with neither threshold nor hardening and leads to accurate estimates of the macroscopic behavior.

In 2013, Lahellec and Suquet [16] introduced modified incremental variational principles in a rate form in order to get estimates of the local and global behavior for composites made of elasto-viscoplastic phases with both isotropic and linear kinematic hardening. Their new approach, called the Rate Variational Procedure (RVP), still relies on two approximations. The first one consists in using the variational procedure to linearize the constitutive laws and provides again a secant approximation of the behavior. For the second one, at the difference with

Lahellec and Suquet [13], it is now the heterogeneous stress field - and not the heterogeneous plastic strain field - at time t_n which is approximated by effective homogeneous internal variables in each individual phase. For that, they make use of a similar method than the one proposed by Lahellec et al. [15], which is also based on the variational procedure but relies on a new definition of a LCC with uniform coefficients per phase which depend on the first and second-order moments of the stress field. In order to assess their new model, Lahellec and Suquet [16] carry out Fast Fourier Transform (FFT) simulations on a heterogeneous material made of an elasto-(visco)plastic matrix reinforced by 50 elastic isotropic spherical particles randomly distributed. A good agreement is observed between the model predictions and the FFT simulations for elastic ideally-plastic matrix or elasto-plastic matrix with isotropic or linear kinematic hardening under radial and non-radial loadings. Similarly, Boudet et al. [3], relying on the initial variational principles developed by Lahellec and Suquet [13], extended their EIV formulation to elasto-(visco)plastic composites with both threshold and local isotropic and linear kinematic hardening. The results given by their approach are very close to the numerical simulations of Lahellec and Suguet [16]. It should be noted that Brassart et al. [5, 6] also developed an incremental variational procedure relying on the variational principle introduced by Ortiz and Stainier [20] and obtained accurate predictions of the effective behavior of elasto-(visco)plastic composites with local isotropic hardening. More recently, Wu et al. [32, 33] developed a new incremental homogenization scheme for elasto-(visco)plastic composites which, instead of relying on variational principles, is based on incremental secant tensors, homogeneous by phase, and evaluated by taking into account the residual stress and strain fields. In their original version [32], the linearization is performed by introducing only first-order moments of the local fields while in their second version use is made of second statistical moments.

Lastly, Agoras et al. [1] proposed an alternative formulation to the RVP model of Lahellec and Suquet [16] for elasto-viscoplastic composites without hardening. Their approach consists in a double application of the variational procedure to the incremental condensed stress potential. The first application linearizes the local behavior and leads to a LCC with non-uniform phase properties, namely a heterogeneous eigenstrain within the phases. The second application, which deals with this heterogeneity of phase properties, makes use of the method developed by Lahellec et al. [15] to approximate a LCC with non-uniform phase properties by a LCC with homogeneous properties by phase. Note that, roughly speaking, the main difference between the new approach proposed by Agoras et al. [1] and the Lahellec and Suquet's ones [13, 16] lies in the fact that the two main difficulties of the homogenization problem to be solved, that is the linearization of the local behavior and the accounting for the heterogeneity of the LCC introduced by the local fields at time t_n (the plastic strain field [13] or the stress field [16]), are dealt with sequentially by Agoras et al. [1] instead of being addressed simultaneously as [13, 16]. Such a treatment allows to define more clearly the main two problems to be solved and to handle them in a more efficient and systematic way. Agoras et al. [1] apply their approach to particulate composites made of elastic ideally-plastic polymer or metal matrix reinforced (or softened) by spheroidal elastic particles. For the ideally-plastic metal matrix reinforced by spherical elastic particles, Agoras et al.'s model and the Lahellec and Suquet's FFT simulations are in good agreement even if the stress averages over the inclusions, as well as the stress-fluctuations within the matrix, are significantly overestimated, as it is also the case for both the RVP formulation of Lahellec and Suquet and the model of Boudet et al. [3].

The approach presented in this paper is based on the key idea presented by Agoras et al. [1] to handle sequentially the linearization of the local behavior and the accounting for the heterogeneity of the LCC. We propose to extend this idea, initially applied to elasto-viscoplastic composites without hardening, to elastoplastic composites with isotropic and linear kinematic hardening. As Agoras et al. [1], we still make use of a double application of the variational procedure to the condensed local incremental potential. However, instead of using a stressbased energy as in [1], our derivation is formulated in the strain-based free-energy framework. The first application of the variational procedure aims at linearizing the local behavior, including hardening, and leads to a thermo-elastic LCC with heterogeneous polarization field inside the phases. The second one deals with the heterogeneity of the polarization by making use of the method developed by Lahellec et al. [15]. It results in a thermo-elastic LCC with homogeneous polarizations inside the phases, which is estimated by classical homogenization schemes. The resulting model which, for the sake of simplicity, will be referred to in the sequel as the Double Incremental Variational (DIV) procedure, is then compared with the RVP approach and FFT simulations for several composites under radial and non-radial loadings [16]. For the purpose of such comparisons, the composites under consideration are made of either an elastic ideally-plastic matrix or an elasto-plastic matrix with isotropic hardening or linear kinematic hardening reinforced with spherical elastic particles. In this context, the DIV formulation is also compared to other results of the literature such as Brassart et al. [6] derived for elasto-plastic composites with isotropic hardening under axial tensile loading. Lastly, new results for elasto-plastic composites with combined isotropic and linear kinematic hardening are also provided and show that the new formulation is in good agreement with Finite Element (FE) simulations.

The structure of the paper is as follows. Inspired by the work of Lahellec and Suguet [13], Section 2 briefly recalls the local and global variational principles. It also defines the elasto-plastic behavior of the phases which is described by the J_2 theory of plasticity combined with both linear kinematic harding and nonlinear isotropic hardening. Section 3 presents the development of the DIV procedure based on the work of Agoras et al. [1] and is divided into four subsections. The first one explains how to linearize the behavior by means of the variational procedure and to derive a LCC with a heterogeneous polarization within phases while the second one presents how to approximate this heterogeneous LCC by a "classical" one with a homogeneous polarization per phase. In the third subsection, the DIV formulation is then particularized to the case of isotropic elasto-plastic composites reinforced by spherical linear elastic particles randomly distributed within the matrix. The algorithm implementation is described in the last subsection as well as the difficulties met during the control of the convergence (numerical accuracy and non-uniqueness of the solution). Finally, Section 4 deals with the comparison between the DIV approach and the data found in the literature as well as new FE simulations.

The tensor notation used herein is a fairly standard one. The order of the tensors are clear when taken in the context. Products containing dots denote summation over repeated indices. For example, $\mathbb{L} : \boldsymbol{\varepsilon} = L_{ijkl} \varepsilon_{kl} \underline{e}_i \otimes \underline{e}_j$ and $\mathbb{E} :: \mathbb{F} = E_{ijkl} F_{klij}$ where \underline{e}_i (i = 1, 2, 3) is a time-independent orthogonal Cartesian basis and the operation \otimes denotes the classical tensorial dyadic product.

2. Local behavior and incremental variational principles

This section is inspired by the work made by Lahellec and Suquet [13]. In what follows, we summarize the main steps and equations describing the local behavior and the local and global variational principles.

2.1. Local behavior

We consider a Representative Volume Element (RVE) Ω of a composite made of N phases occupying domains $\Omega^{(r)}$ (r = 1, ..., N) such that $\Omega = \bigcup_{r=1}^{N} \Omega^{(r)}$. The volume fraction of phase r is denoted $c^{(r)}$ with $c^{(r)} = |\Omega^{(r)}|/|\Omega|$. The phase distribution is characterized by the characteristic functions $\chi^{(r)}$ such as

$$\chi^{(r)}(\underline{x}) = \begin{cases} 1 & \text{if } \underline{x} \in \Omega^{(r)} \\ 0 & \text{otherwise.} \end{cases}$$
(1)

The phases are generalized standard materials (GSM) having an elasto-plastic local behavior described by the conventional J_2 theory of plasticity combined with both linear kinematic hardening and nonlinear isotropic hardening. This corresponds to a material with internal variables $\alpha = (\varepsilon^p, p)$ describing the irreversible phenomena, where ε^p is the plastic strain and p the cumulated plastic strain, and with two convex potentials. The first one is the free-energy density $w^r(\varepsilon, \varepsilon^p, p)$ where ε denotes the local strain

$$w^{(r)}(\boldsymbol{\varepsilon}, \boldsymbol{\varepsilon}^p, p) = \frac{1}{2}(\boldsymbol{\varepsilon} - \boldsymbol{\varepsilon}^p) : \mathbb{L}^{(r)} : (\boldsymbol{\varepsilon} - \boldsymbol{\varepsilon}^p) + \frac{1}{2}\,\boldsymbol{\varepsilon}^p : \mathbb{H}^{(r)} : \boldsymbol{\varepsilon}^p + \hat{w}^{(r)}(p), \quad (2)$$

with $\mathbb{L}^{(r)}$ the elasticity tensor, $\mathbb{H}^{(r)}$ the kinematic hardening fourth-order tensor and $\hat{w}^r(p)$ a scalar function which depends on the cumulated plastic strain p according to

$$\hat{w}^{(r)}(p) = \int_0^p R^{(r)}(q) \, dq,\tag{3}$$

where R(p) is a scalar function characterizing the isotropic hardening. The stress $\boldsymbol{\sigma}$ and the thermodynamic forces $\boldsymbol{\mathcal{A}}_{\alpha} = (\boldsymbol{\mathcal{A}}_{\boldsymbol{\varepsilon}^p}, \boldsymbol{\mathcal{A}}_p)$ associated with the internal variables $\boldsymbol{\alpha} = (\boldsymbol{\varepsilon}^p, p)$ are given by the state laws:

$$\begin{cases} \boldsymbol{\sigma} = \frac{\partial w^{(r)}}{\partial \boldsymbol{\varepsilon}} (\boldsymbol{\varepsilon}, \boldsymbol{\varepsilon}^{p}, p) = \mathbb{L}^{(r)} : (\boldsymbol{\varepsilon} - \boldsymbol{\varepsilon}^{p}) \\ \boldsymbol{\mathcal{A}}_{\boldsymbol{\varepsilon}^{p}} = -\frac{\partial w^{(r)}}{\partial \boldsymbol{\varepsilon}^{p}} (\boldsymbol{\varepsilon}, \boldsymbol{\varepsilon}^{p}, p) = \mathbb{L}^{(r)} : (\boldsymbol{\varepsilon} - \boldsymbol{\varepsilon}^{p}) - \mathbb{H}^{(r)} : \boldsymbol{\varepsilon}^{p} = \boldsymbol{\sigma} - \boldsymbol{X} \qquad (4) \\ \boldsymbol{\mathcal{A}}_{p} = -\frac{\partial w^{(r)}}{\partial p} (\boldsymbol{\varepsilon}, \boldsymbol{\varepsilon}^{p}, p) = -R^{(r)}(p), \end{cases}$$

with X the so-called back-stress.

The second potential is the dissipation potential $\varphi^{(r)}(\dot{\alpha})$ given by (e.g. [11], [7]):

$$\varphi^{(r)}\left(\dot{\boldsymbol{\varepsilon}}^{p},\dot{p}\right) = \phi^{(r)}\left(\dot{\boldsymbol{\varepsilon}}^{p}_{eq}\right) + \Phi_{\mathcal{C}}(\dot{\boldsymbol{\varepsilon}}^{p},\dot{p}),\tag{5}$$

with

$$\phi^{(r)}(\dot{\varepsilon}^p_{eq}) = \sigma^{(r)}_y \,\dot{\varepsilon}^p_{eq},\tag{6}$$

and

$$\Phi_{\mathcal{C}}(\dot{\boldsymbol{\varepsilon}}^{p}, \dot{p}) = \begin{cases} 0 & \text{if } (\dot{\boldsymbol{\varepsilon}}^{p}, \dot{p}) \in \mathcal{C} \\ +\infty & \text{otherwise,} \end{cases}$$
(7)

which is the indicator function of the convex set C defined as

$$\mathcal{C} = \{ (\dot{\boldsymbol{\varepsilon}}^p, \dot{p}) / g(\dot{\boldsymbol{\varepsilon}}^p, \dot{p}) = \dot{\varepsilon}^p_{eq} - \dot{p} \le 0 \}.$$
(8)

The evolution equations are then given by

$$\mathcal{A}_{\alpha} = \frac{\partial \varphi^{(r)}}{\partial \dot{\alpha}} (\dot{\alpha}). \tag{9}$$

Remark 1. The Legendre-Fenchel transform gives access to the dual potential $\varphi^{*(r)}(\mathcal{A}_{\varepsilon^p}, \mathcal{A}_p)$ of the dissipation potential $\varphi^{(r)}$ which is readily shown to read

$$\varphi^{*(r)}(\boldsymbol{\sigma} - \boldsymbol{X}, R(p)) = \begin{cases} 0 & \text{if } (\boldsymbol{\sigma} - \boldsymbol{X}, R(p)) \in \mathcal{C}^{*} \\ +\infty & \text{otherwise,} \end{cases}$$
(10)

such that $\varphi^{*(r)}$ is the indicator function $\Phi_{\mathcal{C}^*}$ of the convex set

$$\mathcal{C}^* = \{(\boldsymbol{\sigma} - \boldsymbol{X}, R(p)) / F^r(\boldsymbol{\sigma} - \boldsymbol{X}, R(p)) = (\boldsymbol{\sigma} - X)_{eq} - R(p) - \sigma_y^{(r)} \le 0\},$$
(11)

if one chooses to define R(p) such that R(0) = 0.,

2.2. Local and global variational principles

As Lahellec and Suquet [13] we work with a "total" formulation, i.e. depending on ε , ε^p and p, instead of a "rate" one, that would depend on $\dot{\varepsilon}$, $\dot{\varepsilon}^p$ and \dot{p} as in Lahellec and Suquet [16].

Local variational principle

From (4) and (9) we classically obtain the constitutive equations for GSM:

$$\boldsymbol{\sigma} = \frac{\partial w^{(r)}}{\partial \boldsymbol{\varepsilon}} (\boldsymbol{\varepsilon}, \boldsymbol{\varepsilon}^p, p), \qquad \frac{\partial w^{(r)}}{\partial \boldsymbol{\alpha}} (\boldsymbol{\varepsilon}, \boldsymbol{\alpha}) + \frac{\partial \varphi^{(r)}}{\partial \dot{\boldsymbol{\alpha}}} (\dot{\boldsymbol{\alpha}}) = 0.$$
(12)

The considered time interval [0, T] is discretized into N time steps, not necessarily of identical duration and characterized by the set $\{t_0 = 0, t_1, ..., t_n, t_{n+1}, ..., t_N =$

T}. For convenience, the value $f(t_n)$ of a function f at time t_n is denoted f_n . At time $t = t_n$ we define the time increment $\Delta t = t_{n+1} - t_n$. As explained in Lahellec and Suquet [13] the time derivative in (12) can be approximated by the following equations using an implicit Euler-scheme

$$\boldsymbol{\sigma}_{n+1} = \frac{\partial w^{(r)}}{\partial \boldsymbol{\varepsilon}_{n+1}} (\boldsymbol{\varepsilon}_{n+1}, \boldsymbol{\alpha}_{n+1})$$

$$\frac{\partial w^{(r)}}{\partial \boldsymbol{\alpha}_{n+1}} (\boldsymbol{\varepsilon}_{n+1}, \boldsymbol{\alpha}_{n+1}) + \frac{\partial \varphi}{\partial \dot{\boldsymbol{\alpha}}_{n+1}} \left(\frac{\boldsymbol{\alpha}_{n+1} - \boldsymbol{\alpha}_n}{\Delta t} \right) = 0.$$
(13)

In the sequel, to simplify the notations, we will omit the index n + 1 for the variables computed at time t_{n+1} (i.e. $\varepsilon = \varepsilon_{n+1}$).

As [13] we define the local condensed incremental potential w_{Δ} and the incremental potential J as

$$\begin{cases} w_{\Delta}(\underline{x}, \boldsymbol{\varepsilon}) = \inf_{\boldsymbol{\alpha} = (\boldsymbol{\varepsilon}^{p}, p)} J(\underline{x}, \boldsymbol{\varepsilon}, \boldsymbol{\varepsilon}^{p}, p) & \text{with} \\ J(\underline{x}, \boldsymbol{\varepsilon}, \boldsymbol{\varepsilon}^{p}, p) = \sum_{r=1}^{N} J^{(r)}(\underline{x}, \boldsymbol{\varepsilon}, \boldsymbol{\varepsilon}^{p}, p) \, \chi^{r}(\underline{x}) & \text{and} \\ J^{(r)}(\underline{x}, \boldsymbol{\varepsilon}, \boldsymbol{\varepsilon}^{p}, p) = w^{(r)}(\boldsymbol{\varepsilon}, \boldsymbol{\varepsilon}^{p}, p) + \Delta t \, \varphi^{(r)}\left(\frac{\boldsymbol{\varepsilon}^{p} - \boldsymbol{\varepsilon}_{n}^{p}}{\Delta t}, \frac{p - p_{n}}{\Delta t}\right). \end{cases}$$
(14)

Let us emphasize on the fact that the dependance on \underline{x} of $J^{(r)}$ results from ε_n^p and p_n which are respectively a second-order tensor and a scalar fields which result from the previous time step.

The second equation in (13) is the Euler-Lagrange equation of the infimum condition in (14). In addition, as consequence of this condition, the stress at any points $\underline{x} \in \Omega$ is given by

$$\boldsymbol{\sigma} = \frac{\partial w_{\Delta}}{\partial \boldsymbol{\varepsilon}}(\boldsymbol{\varepsilon}). \tag{15}$$

The local problem which determines the local stress and strain fields in the RVE as a function of the prescribed macroscopic loading conditions reads then

$$\begin{cases} \operatorname{div}\boldsymbol{\sigma} = 0 \quad \forall (\underline{x}, t) \in \Omega \times [0, T] \\ \boldsymbol{\sigma} = \frac{\partial w_{\Delta}}{\partial \boldsymbol{\varepsilon}}(\boldsymbol{\varepsilon}) \quad \forall (\underline{x}, t) \in \Omega \times [0, T] \\ \langle \boldsymbol{\varepsilon}(t) \rangle = \boldsymbol{E}(t) + \text{boundary conditions on } \partial\Omega, \end{cases}$$
(16)

where the fields σ , ε and α depend on \underline{x} and t. The symbol $\langle . \rangle$ (resp. $\langle . \rangle^{(r)}$) defines the spatial average over Ω (resp. over $\Omega^{(r)}$), \boldsymbol{E} the macroscopic strain and $\partial\Omega$ denotes the boundary of Ω . Assuming macrohomogeneous boundary conditions, the details of the later do not need to be specified.

Macroscopic variational principle

A variational representation of the local problem can be obtained by noticing that ε is solution of the following minimum potential energy principle

$$\inf_{\boldsymbol{\varepsilon}/\langle\boldsymbol{\varepsilon}\rangle=\boldsymbol{E}} \langle w_{\Delta}(\boldsymbol{\varepsilon})\rangle = \inf_{\boldsymbol{\varepsilon}/\langle\boldsymbol{\varepsilon}\rangle=\boldsymbol{E}} \langle \inf_{(\boldsymbol{\varepsilon}^p,p)} J(\boldsymbol{\varepsilon},\boldsymbol{\varepsilon}^p,p)\rangle.$$
(17)

Defining the effective condensed incremental potential by

$$\tilde{w}_{\Delta}(\boldsymbol{E}) = \inf_{\boldsymbol{\varepsilon}/\langle \boldsymbol{\varepsilon} \rangle = \boldsymbol{E}} \langle w_{\Delta}(\boldsymbol{\varepsilon}) \rangle, \tag{18}$$

Lahellec and Suquet [13] show, thanks to the relation $\sigma = \partial w_{\Delta} / \partial \varepsilon$ and Hill's lemma, that the macroscopic stress $\Sigma = \langle \sigma \rangle$ is given by

$$\Sigma = \frac{\partial \tilde{w}_{\Delta}}{\partial \boldsymbol{E}}(\boldsymbol{E}). \tag{19}$$

3. Double application of the variational procedure to elastoplastic composites with hardening

The incremental variational procedure, proposed by Lahellec and Suquet [13], leads to the definition of a linear comparison composite (LCC) with homogeneous polarization per phase, characterized by a free energy w_0 . The variational procedure is applied once to deal with both the nonlinearity of the phases and the heterogeneity of the local incremental potential J within the phases - this heterogeneity being due to the dependance of J on $\alpha_n(\underline{x}) = (\varepsilon_n^p(\underline{x}), p_n(\underline{x}))$. In this method, when defining the linearized incremental potential J_0 , it is not easy to exhibit the adequate closed-form expression of J_0 , since two stages, namely the linearization of the behavior and the handling of the heterogeneity of J, are melted. Agoras et al. [1] introduced a more systematic method in which the linearization of the behavior and the heterogeneity of the incremental potential within the phases are addressed sequentially in two separate steps. The first step makes use of the variational procedure of Ponte Castañeda [21] to obtain a LCC with heterogeneous eigenstrains within the phases. The second one which also relies on the variational procedure makes use of the method proposed by Lahellec et al. [15] to reduce the resulting problem to a different LCC with now homogeneous properties.

In the present study, we reformulate the key idea proposed by Agoras et al. [1], which consists in addressing sequentially, first the linearization of the local behavior and then the heterogeneity of the resulting LCC, and which was initially applied to ideally-plastic phases, to the context of elastoplastic composites with hardening phases. Both isotropic and linear kinematic hardening are considered. To clearly distinguish our approach from previous works of the literature adressing the same issue, we first emphasize that our formulation relies on the initial variational incremental principle introduced by Lahellec and Suquet [13] in a total form and not on the modified version proposed by Agoras et al. [1] in a rate form, i.e. based on the strain rate $\dot{\varepsilon}$ instead of the total strain ε^{-1} . We also stress out that our approach is established in a primal form, i.e. based on $w(\varepsilon)$ and $\varphi(\dot{\alpha})$, while a dual formulation was considered by Agoras et al. [1]. Lastly, the way to deal with the isotropic and linear kinematic hardening is different from the one considered in Lahellec and Suquet [16] as it will be shown below.

3.1. Linearization of local behavior

Owing to the non quadratic character of the dissipation potential $\varphi^{(r)}$ the incremental potential J defined by (14) is difficult to homogenize. To bypass this difficulty a linearized incremental potential $J_L^{(r)}$ is introduced in order to approach the dissipation potential $\varphi^{(r)}$ by a quadratic function of $\dot{\varepsilon}^p$ which depends on a viscosity $\eta_{\varepsilon^p}^{(r)}$ uniform in phase r:

$$\begin{cases} J_L\left(\underline{x},\boldsymbol{\varepsilon},\boldsymbol{\varepsilon}^p,\{\eta_{\varepsilon^p}\}\right) = \sum_{r=1}^N J_L^{(r)}\left(\underline{x},\boldsymbol{\varepsilon},\boldsymbol{\varepsilon}^p,\eta_{\varepsilon^p}^{(r)}\right) \,\chi^{(r)}(\underline{x}) \quad \text{with} \\ J_L^{(r)}\left(\underline{x},\boldsymbol{\varepsilon},\boldsymbol{\varepsilon}^p,\eta_{\varepsilon^p}^{(r)}\right) = w^{(r)}(\boldsymbol{\varepsilon},\boldsymbol{\varepsilon}^p,p) - \hat{w}^{(r)}(p) + \frac{\eta_{\varepsilon^p}^{(r)}}{\Delta t} \left(\boldsymbol{\varepsilon}^p - \boldsymbol{\varepsilon}_n^p\right) : \left(\boldsymbol{\varepsilon}^p - \boldsymbol{\varepsilon}_n^p\right), \end{cases}$$
(20)

where the notation $\{\eta_{\varepsilon^p}\}$ stands for the set $\{\eta_{\varepsilon^p}^{(1)}, ..., \eta_{\varepsilon^p}^{(N)}\}$. A key idea of the variational procedure is to add and subtract to the potential J the potential J_L , i.e. $J = J_L + J - J_L$, such that the first term J_L can be homogenized by classical methods for linear media thanks to the quadratic part, while the difference $J - J_L$ can still be evaluated separately.

¹Note that similar variational incremental principle in a rate form has also been introduced by Lahellec and Suquet in a previous work [16]

3.1.1. General form of the proposed estimate of the effective incremental condensed potential

To begin with, let us introduce

$$\Delta J^{(r)} = J^{(r)} - J_L^{(r)} = \Delta t \,\varphi^{(r)} \left(\frac{\boldsymbol{\varepsilon}^p - \boldsymbol{\varepsilon}_n^p}{\Delta t}, \frac{p - p_n}{\Delta t}\right) + \hat{w}^{(r)}(p) - \frac{\eta_{\boldsymbol{\varepsilon}^p}^{(r)}}{\Delta t} (\boldsymbol{\varepsilon}^p - \boldsymbol{\varepsilon}_n^p) : (\boldsymbol{\varepsilon}^p - \boldsymbol{\varepsilon}_n^p),$$
(21)

which can be rewritten, thanks to (5), as

$$\Delta J^{(r)}\left(\underline{x}, \boldsymbol{\varepsilon}^{p}, p, \eta_{\boldsymbol{\varepsilon}^{p}}^{(r)}\right) = \Delta t \,\phi^{(r)}\left(\left(\frac{\boldsymbol{\varepsilon}^{p} - \boldsymbol{\varepsilon}_{n}^{p}}{\Delta t}\right)_{eq}\right) + \Delta t \,\Phi_{\mathcal{C}}\left(\frac{\boldsymbol{\varepsilon}^{p} - \boldsymbol{\varepsilon}_{n}^{p}}{\Delta t}, \frac{p - p_{n}}{\Delta t}\right) \\ + \hat{w}^{(r)}(p) - \frac{\eta_{\boldsymbol{\varepsilon}^{p}}^{(r)}}{\Delta t}(\boldsymbol{\varepsilon}^{p} - \boldsymbol{\varepsilon}_{n}^{p}) : (\boldsymbol{\varepsilon}^{p} - \boldsymbol{\varepsilon}_{n}^{p}).$$

$$(22)$$

By injecting (21) and (22) into the variational formulation (18), using the definition (14) and noticing that the minimization over ε^p and p can be performed separately so that the infimum can be taken out from the average, one gets:

$$\tilde{w}_{\Delta}(\boldsymbol{E}) = \inf_{\langle \boldsymbol{\varepsilon} \rangle = \boldsymbol{E}} \left\{ \inf_{(\boldsymbol{\varepsilon}^{p}, p)} \left\langle J_{L}\left(., \boldsymbol{\varepsilon}, \boldsymbol{\varepsilon}^{p}, \{\eta_{\varepsilon^{p}}\}\right) + \Delta J\left(., \boldsymbol{\varepsilon}^{p}, p, \{\eta_{\varepsilon^{p}}\}\right) \right\rangle \right\}.$$
(23)

In (22), $\Phi_{\mathcal{C}}(\dot{\varepsilon}^p, \dot{p}) = +\infty$ when $g(\dot{\varepsilon}^p, \dot{p}) > 0$. As a consequence, the infimum in (23) is obtained under the condition $g\left(\frac{\varepsilon^p - \varepsilon_n^p}{\Delta t}, \frac{p - p_n}{\Delta t}\right) \leq 0$. It is convenient to introduce ΔJ_{bis} as:

$$\Delta J_{bis}(\underline{x}, \boldsymbol{\varepsilon}^{p}, p, \{\eta_{\boldsymbol{\varepsilon}^{p}}\}) = \sum_{r=1}^{N} \Delta J_{bis}^{(r)}\left(\underline{x}, \boldsymbol{\varepsilon}^{p}, p, \eta_{\boldsymbol{\varepsilon}^{p}}^{(r)}\right) \chi^{(r)}(\underline{x}) \quad \text{with}$$

$$\Delta J_{bis}^{(r)}(\underline{x}, \boldsymbol{\varepsilon}^{p}, p, \eta_{\boldsymbol{\varepsilon}^{p}}^{(r)}) = \Delta t \, \phi^{(r)}\left(\left(\frac{\boldsymbol{\varepsilon}^{p} - \boldsymbol{\varepsilon}_{n}^{p}}{\Delta t}\right)_{eq}\right) + \hat{w}^{(r)}\left(p_{n} + \frac{p - p_{n}}{\Delta t}\Delta t\right)$$

$$- \frac{\eta_{\boldsymbol{\varepsilon}^{p}}^{(r)}}{\Delta t}(\boldsymbol{\varepsilon}^{p} - \boldsymbol{\varepsilon}_{n}^{p}) : (\boldsymbol{\varepsilon}^{p} - \boldsymbol{\varepsilon}_{n}^{p}), \qquad (24)$$

such that

$$\tilde{w}_{\Delta}(\boldsymbol{E}) = \inf_{\langle \boldsymbol{\varepsilon} \rangle = \boldsymbol{E}} \left\{ \inf_{\substack{(\boldsymbol{\varepsilon}^{p}, p)/g\left(\frac{\boldsymbol{\varepsilon}^{p} - \boldsymbol{\varepsilon}_{n}^{p}}{\Delta t}, \frac{p - p_{n}}{\Delta t}\right) \leq 0}} \langle J_{L}\left(., \boldsymbol{\varepsilon}, \boldsymbol{\varepsilon}^{p}, \{\eta_{\varepsilon^{p}}\}\right) + \Delta J_{bis}\left(., \boldsymbol{\varepsilon}^{p}, p, \{\eta_{\varepsilon^{p}}\}\right) \rangle \right\}.$$
(25)

As in Lahellec and Suquet [13], rigorous upper bound of \tilde{w}_{Δ} can be obtained by taking the supremum of ΔJ_{bis} over (ε^p, p) under the constraint $g \leq 0$:

$$\tilde{w}_{\Delta}(\boldsymbol{E}) \leq \tilde{w}_{\Delta}^{VAR}\left(\boldsymbol{E}, \{\eta_{\varepsilon^{p}}\}\right)$$

$$= \inf_{\langle \boldsymbol{\varepsilon} \rangle = \boldsymbol{E}} \left\{ \inf_{(\boldsymbol{\varepsilon}^{p}, p)/g \leq 0} \left\langle J_{L}\left(., \boldsymbol{\varepsilon}, \boldsymbol{\varepsilon}^{p}, \{\eta_{\varepsilon^{p}}\}\right) \right\rangle + \left\langle \sup_{(\boldsymbol{\varepsilon}^{p}, p)/g \leq 0} \Delta J_{bis}\left(., \boldsymbol{\varepsilon}^{p}, p, \{\eta_{\varepsilon^{p}}\}\right) \right\rangle \right\}.$$
(26)

The constraint $g(\dot{\epsilon}^p, \dot{p}) \leq 0$ in (25) with the definition (8) can be readily replaced by

$$h(\boldsymbol{\varepsilon}^{p}, p) \leq 0 \quad \text{with} \quad h(\boldsymbol{\varepsilon}^{p}, p) = (\boldsymbol{\varepsilon}^{p} - \boldsymbol{\varepsilon}^{p}_{n}) : (\boldsymbol{\varepsilon}^{p} - \boldsymbol{\varepsilon}^{p}_{n}) - \frac{3}{2}(p - p_{n})^{2}.$$
 (27)

Moreover, from (24) ΔJ_{bis} can also be seen as a function of $(\dot{\epsilon}^p, \dot{p})$. It follows that Eq. (26) takes the form

$$\tilde{w}_{\Delta}(\boldsymbol{E}) \leq \tilde{w}_{\Delta}^{VAR}\left(\boldsymbol{E}, \{\eta_{\varepsilon^{p}}\}\right)$$

$$= \inf_{\langle \boldsymbol{\varepsilon} \rangle = \boldsymbol{E}} \left\{ \inf_{(\boldsymbol{\varepsilon}^{p}, p)/h(\boldsymbol{\varepsilon}^{p}, p) \leq 0} \langle J_{L}\left(., \boldsymbol{\varepsilon}, \boldsymbol{\varepsilon}^{p}, \{\eta_{\varepsilon^{p}}\}\right) \rangle + \left\langle \sup_{(\dot{\boldsymbol{\varepsilon}}^{p}, \dot{p})/g(\dot{\boldsymbol{\varepsilon}}^{p}, \dot{p}) \leq 0} \Delta J_{bis}\left(., \dot{\boldsymbol{\varepsilon}}^{p}, \dot{p}, \{\eta_{\varepsilon^{p}}\}\right) \right\rangle \right\}$$
(28)

However, as pointed out by Lahellec and Suquet [12, 13], this upper bound can be too stiff in certain cases. Ponte Castañeda and Willis [24] and Ponte Castañeda [25] have observed for similar situations that this upper bound can be replaced by a sharper estimate through relaxing the supremum condition by a stationarity one. Doing so, one gets the following estimate for \tilde{w}_{Δ} :

$$\tilde{w}_{\Delta}(\boldsymbol{E}) \approx \tilde{w}_{\Delta}^{VAR} \left(\boldsymbol{E}, \{\eta_{\varepsilon^{p}}\} \right) \\ = \inf_{\langle \boldsymbol{\varepsilon} \rangle = \boldsymbol{E}} \left\{ \inf_{(\boldsymbol{\varepsilon}^{p}, p)/h(\boldsymbol{\varepsilon}^{p}, p) \leq 0} \left\langle J_{L} \left(., \boldsymbol{\varepsilon}, \boldsymbol{\varepsilon}^{p}, \{\eta_{\varepsilon^{p}}\} \right) \right\rangle + \left\langle \operatorname{stat}_{(\dot{\boldsymbol{\varepsilon}}^{p}, \dot{p})/g(\dot{\boldsymbol{\varepsilon}}^{p}, \dot{p}) \leq 0} \Delta J_{bis} \left(., \dot{\boldsymbol{\varepsilon}}^{p}, \dot{p}, \{\eta_{\varepsilon^{p}}\} \right) \right\rangle \right\}.$$

$$(29)$$

Then, a last optimization with respect to (w.r.t.) the set $\{\eta_{\varepsilon^p}\}$ leads to the final DIV estimate for \tilde{w}_{Δ} defined as

$$\tilde{w}_{\Delta}(\boldsymbol{E}) \approx \tilde{w}_{\Delta}^{DIV}(\boldsymbol{E}) = \underset{\{\eta_{\varepsilon^p}\}}{\operatorname{stat}} \tilde{w}_{\Delta}^{VAR}\left(\boldsymbol{E}, \{\eta_{\varepsilon^p}\}\right).$$
(30)

3.1.2. Stationary conditions

In this section, we develop all the stationary conditions which appear in expressions (29) and (30). First, we compute the stationarity of ΔJ_{bis} w.r.t. $(\dot{\varepsilon}^p, \dot{p})$, thus providing the definition of the viscous modulus $\eta_{\varepsilon^p}^{(r)}$ (see Eq. (33)). Then, we make use of the stationarity of \tilde{w}_{Δ} w.r.t. $\eta_{\varepsilon^p}^{(r)}$ to show the equality between $\hat{\varepsilon}^{p}^{(r)}$ and $\overline{\tilde{\varepsilon}_p}^{(r)}$, the former denoting the value of $\dot{\varepsilon}^p$ at the stationarity of ΔJ_{bis} and the later the second-order moment of $\dot{\varepsilon}^p$ in phase r. Finally, stationarity of J_L w.r.t. (ε^p, p) yields a closed-form expression of ε^p as function of ε (see Eq. (42)) and provides an interpretation of the viscous modulus $\eta_{\varepsilon^p}^{(r)}$ as the modified secant viscous modulus (see Eqs. (37) and (43)) associated with the variational procedure.

Stationarity of ΔJ_{bis} .

The stationarity of ΔJ_{bis} at point \underline{x} w.r.t. $\dot{\epsilon}^p$ and \dot{p} is determined by applying the Karush-Kuhn-Tucker optimality conditions (KKT)

$$\begin{cases} \partial \Delta J_{bis} + \lambda \, \partial g = 0\\ \lambda \, g = 0\\ \lambda \ge 0, \quad g \le 0, \end{cases}$$
(31)

where ∂ denotes the variation in $\dot{\varepsilon}^p$ and \dot{p} . Making use of definitions (8) and (24), for each \underline{x} in phase r one gets

$$\begin{cases} \Delta t \, \frac{\partial \phi^{(r)}}{\partial \dot{\varepsilon}^{p}_{eq}} \left(\dot{\varepsilon}^{p}_{eq} \right) - 3 \, \Delta t \, \eta^{(r)}_{\varepsilon^{p}} \dot{\varepsilon}^{p}_{eq} + \lambda = 0 \\ \Delta t \, R^{(r)} \left(p_{n} + \dot{p} \, \Delta t \right) - \lambda = 0 \\ \lambda \left(\dot{\varepsilon}^{p}_{eq} - \dot{p} \right) = 0 \\ \lambda \ge 0, \quad \dot{\varepsilon}^{p}_{eq} - \dot{p} \le 0. \end{cases}$$
(32)

In this system λ , $\dot{\varepsilon}_{eq}^p$ and \dot{p} are unknown fields which may depend on the position \underline{x} in phase r. However, $\phi^{(r)}$ and $R^{(r)}$ take the same form in each point \underline{x} in phase r; As a consequence of our modeling options, $\eta_{\varepsilon^p}^{(r)}$ is also uniform in phase r. If

we assume in addition that p_n is uniform in phase r, then the solution of system (32) is uniform per phase. Finally, since p_0 at the begining of our loading history is uniformly zero, it is shown by recursion, using the relation $p = p_n + \Delta t \dot{p}$, that all these fields are uniform in phase r. In particular, $\dot{\varepsilon}_{eq}^p$ will be denoted $\hat{\varepsilon}^{\hat{p}^{(r)}}$; likewise $p^{(r)} \equiv p$, $p_n^{(r)} \equiv p_n$ and $\lambda^{(r)} \equiv \lambda$. We now consider the two following cases for the lagrange multiplier: $\lambda^{(r)} > 0$ and $\lambda^{(r)} = 0$.

Case 1: $\lambda^{(r)} > 0$. Accordingly, $\dot{\varepsilon}_{eq}^p - \dot{p} = 0$ because of Eq. (32)₃. Combining with Eq. (32)₁ and Eq. (32)₂ leads to the following secant-like formula

$$\eta_{\varepsilon^p}^{(r)} = \frac{1}{3\,\widehat{\varepsilon}^{p^{(r)}}} \left[\frac{\partial\,\phi^{(r)}}{\partial\,\widehat{\varepsilon}_{eq}^p} \left(\widehat{\varepsilon}^{p^{(r)}}\right) + R^{(r)} \left(p_n^{(r)} + \Delta t\,\widehat{\varepsilon}^{p^{(r)}}\right) \right] = \frac{\sigma_y^{(r)} + R^{(r)} \left(p_n^{(r)} + \Delta t\,\widehat{\varepsilon}^{p^{(r)}}\right)}{3\,\widehat{\varepsilon}^{p^{(r)}}}.$$
(33)

Case 2 : a second possibility is $\lambda^{(r)} = 0$. According to Eq. (32)₂, this would lead to $R^{(r)}(p) = 0$ which appears to be non physical when isotropic hardening occurs. Accordingly, this case will not be considered.

Owing to Eq. (33), we are now able to calculate ΔJ_{bis} under the stationarity conditions. Indeed, noticing by means of Eq. (33) that $\eta_{\varepsilon^p}^{(r)}\left(\hat{\varepsilon}^{p}\right)^{(r)}$ is an inversible function of $\hat{\varepsilon}^{p}^{(r)}$ since $R^{(r)}(p)$ is an increasing function, and denoting $\hat{\varepsilon}^{p}^{(r)}\left(\eta_{\varepsilon^p}^{(r)}\right)$ its inverse, we have

$$\left\langle \underset{(\dot{\varepsilon}^{p},\dot{p})/\dot{\varepsilon}^{p}-\dot{p}\leq0}{\text{stat}} \Delta J_{bis} \right\rangle = \Delta t \sum_{r=1}^{N} c^{(r)} f^{(r)} \left(\eta_{\varepsilon^{p}}^{(r)} \right) \text{ with}$$
$$f^{(r)} \left(\eta_{\varepsilon^{p}}^{(r)} \right) = \sigma_{y}^{(r)} \hat{\varepsilon}^{\hat{p}^{(r)}} \left(\eta_{\varepsilon^{p}}^{(r)} \right) - \frac{3}{2} \eta_{\varepsilon^{p}}^{(r)} \left(\hat{\varepsilon}^{\hat{p}^{(r)}} \left(\eta_{\varepsilon^{p}}^{(r)} \right) \right)^{2} + \frac{\hat{w}^{(r)}}{\Delta t} \left(p_{n}^{(r)} + \Delta t \, \hat{\varepsilon}^{\hat{p}^{(r)}} \left(\eta_{\varepsilon^{p}}^{(r)} \right) \right)$$
(34)

This expression will be helpful in section 3.1.3.

Stationarity of \tilde{w}_{Δ}^{VAR} with respect to $\eta_{\varepsilon^p}^{(r)}$. Making use of Eqs. (20), (24) and (29), the stationarity condition of \tilde{w}_{Δ}^{VAR} w.r.t. $\eta_{\varepsilon^p}^{(r)}$ reads

$$\left\langle \frac{(\varepsilon^{p} - \varepsilon_{n}^{p}) : (\varepsilon^{p} - \varepsilon_{n}^{p})}{\Delta t} \right\rangle^{(r)} - \frac{3}{2} \Delta t \left(\hat{\varepsilon}^{p}^{(r)} \right)^{2} + \left[\frac{\partial \phi^{(r)}}{\partial \hat{\varepsilon}^{p}^{(r)}} \left(\hat{\varepsilon}^{p}^{(r)} \right) + R^{(r)} \left(p_{n}^{(r)} + \Delta t \, \hat{\varepsilon}^{p}^{(r)} \right) - 3 \, \eta_{\varepsilon^{p}}^{(r)} \, \hat{\varepsilon}^{p}^{(r)} \right] \Delta t \frac{\partial \hat{\varepsilon}^{p}^{(r)}}{\partial \eta_{\varepsilon^{p}}^{(r)}} \left(\eta_{\varepsilon^{p}}^{(r)} \right) = 0.$$
(35)

Due to Eq. (33) the last term of (35) vanishes. It follows

$$\hat{\varepsilon}^{\hat{p}}^{(r)} = \overline{\bar{\varepsilon}^{\hat{p}}}^{(r)} = \frac{\overline{(\varepsilon^p - \varepsilon_n^p)}}{\Delta t}^{(r)}, \qquad (36)$$

where $\overline{\overline{a}}^{(r)} = \sqrt{\iota \langle a^d : a^d \rangle^{(r)}}$ denotes the second-order moment of a deviatoric part second-order tensor field a with $\iota = \frac{2}{3}$ for a strain field and $\iota = \frac{3}{2}$ for a stress field. Accordingly, the optimal viscosity $\eta_{\varepsilon^p}^{(r)}$ reads

$$\eta_{\varepsilon^p}^{(r)} = \frac{\sigma_y^{(r)} + R^{(r)}\left(p^{(r)}\right)}{3\overline{\overline{\varepsilon^p}}^{(r)}} = \eta_{\phi,sct}^{(r)}\left(\overline{\overline{\varepsilon^p}}^{(r)}\right) + \eta_h^{(r)}\left(\overline{\overline{\varepsilon^p}}^{(r)}\right),\tag{37}$$

with

$$\eta_{\phi,sct}^{(r)}\left(\overline{\bar{\varepsilon}^{\overline{p}}}^{(r)}\right) = \frac{\sigma_y^{(r)}}{3\overline{\bar{\varepsilon}^{\overline{p}}}^{(r)}}, \quad \eta_h^{(r)}\left(\overline{\bar{\varepsilon}^{\overline{p}}}^{(r)}\right) = \frac{R^{(r)}\left(p^{(r)}\right)}{3\overline{\bar{\varepsilon}^{\overline{p}}}^{(r)}} \text{ and } p^{(r)} = \Delta t \,\overline{\bar{\varepsilon}^{\overline{p}}}^{(r)} + p_n^{(r)}.$$
(38)

It is a sum of two viscosities respectively associated with perfectly plastic behavior for $\eta_{\phi,sct}^{(r)}$ and isotropic hardening for $\eta_h^{(r)}$.

Stationarity of $\langle J_L \rangle$ with respect to (ε^p, p) under the constraint $h \leq 0$.

The constraint $h(\varepsilon^p, p) \leq 0$ for h defined by Eq. (27) has to be satisfied for all $\underline{x} \in \Omega^{(r)}$ since ε_n^p and p_n are heterogeneous fields. To circumvent this difficulty, this constraint is relaxed into N per-phase average conditions only, i.e. $\langle h \rangle^{(r)} \leq 0$ for $r \in \{1, ..., N\}$. Stationarity of $\langle J_L \rangle$ w.r.t. (ε^p, p) under these new constraints is then looked for by expliciting again the KKT optimality conditions (see AppendixA)

$$\forall r \in \{1, ..., N\} \begin{cases} \partial J_L^{(r)}(\underline{x}) + \lambda^{(r)} \partial h(\underline{x}) = 0 & \forall \underline{x} \in \Omega^{(r)} \\ \lambda^{(r)} \langle h \rangle^{(r)} = 0 \\ \lambda^{(r)} \ge 0, \quad \langle h \rangle^{(r)} \le 0, \end{cases}$$
(39)

where $\lambda^{(r)}$ are N scalars and ∂ denotes the variation w.r.t. ε^p and p. Making use of (20) and (27) together with (39), one gets

$$\begin{cases} -\mathbb{K}:\mathbb{L}^{(r)}:(\boldsymbol{\varepsilon}-\boldsymbol{\varepsilon}^{p})+\mathbb{H}^{(r)}:\boldsymbol{\varepsilon}^{p}+\frac{2}{\Delta t}\eta_{\boldsymbol{\varepsilon}^{p}}^{(r)}(\boldsymbol{\varepsilon}^{p}-\boldsymbol{\varepsilon}_{n}^{p})+2\lambda^{(r)}(\boldsymbol{\varepsilon}^{p}-\boldsymbol{\varepsilon}_{n}^{p})=0\\ -3\lambda^{(r)}(p-p_{n})=0\\\lambda^{(r)}\left\langle (\boldsymbol{\varepsilon}^{p}-\boldsymbol{\varepsilon}_{n}^{p}):(\boldsymbol{\varepsilon}^{p}-\boldsymbol{\varepsilon}_{n}^{p})-\frac{3}{2}(p-p_{n})^{2}\right\rangle^{(r)}=0\\\lambda^{(r)}\geq0,\quad\langle h\rangle^{(r)}\leq0, \end{cases}$$
(40)

where $\mathbb{K} = \mathbb{I} - \mathbb{J}$ denotes the deviatoric fourth-order isotropic projector, \mathbb{I} the identity fourth-order symmetric tensor and \mathbb{J} the spherical fourth-order isotropic projector whose components are respectively $\mathbb{I}_{ijkl} = \frac{1}{2}(\delta_{ik}\delta_{jl} + \delta_{il}\delta_{jk})$ and $\mathbb{J}_{ijkl} = \frac{1}{3}\delta_{ij}\delta_{kl}$.

To close the set of equations of the model, we now have to find a relation between ε^p and ε . To this end, two cases are considered for the Lagrange multiplier: $\lambda^{(r)} > 0$ and $\lambda^{(r)} = 0$.

Case 1: $\lambda^{(r)} > 0$. Accordingly, $p - p_n = 0$ because of Eq. (40)₂ and $\overline{\varepsilon}^{p(r)} = 0$ by means of Eq. (40)₃. Therefore $\varepsilon^p = \varepsilon^p_n$ for each \underline{x} . Such a situation corresponds to the elastic regime. It will be fully handled later in Section 3.3.2.

Case 2: $\lambda^{(r)} = 0$. This situation corresponds to the plastic regime since $(40)_2$ does not constraint $p - p_n$ to be zero, as in the later case. Eq. $(40)_1$ with $\lambda^{(r)} = 0$ reads

$$-\mathbb{K}:\mathbb{L}^{(r)}:(\boldsymbol{\varepsilon}-\boldsymbol{\varepsilon}^p)+\mathbb{H}^{(r)}:\boldsymbol{\varepsilon}^p+2\eta_{\boldsymbol{\varepsilon}^p}^{(r)}\left(\frac{\boldsymbol{\varepsilon}^p-\boldsymbol{\varepsilon}_n^p}{\Delta t}\right)=0,$$
(41)

from which one gets the expected expression for the plastic strain field, namely

$$\boldsymbol{\varepsilon}^{p} = \left[\mathbb{K}:\mathbb{L}^{(r)} + \mathbb{K}:\mathbb{H}^{(r)} + 2\frac{\eta_{\varepsilon^{p}}^{(r)}}{\Delta t}\mathbb{K}\right]^{-1}:\left[\mathbb{K}:\mathbb{L}^{(r)}:\boldsymbol{\varepsilon} + 2\frac{\eta_{\varepsilon^{p}}^{(r)}}{\Delta t}\boldsymbol{\varepsilon}_{n}^{p}\right].$$
 (42)

Others information can be obtained from Eq. (41). Indeed, owing to Eq. $(4)_2$, Eq. (41) reads also

$$\boldsymbol{\sigma}^{d} - \boldsymbol{X} = 2\,\eta_{\varepsilon^{p}}^{(r)}\dot{\boldsymbol{\varepsilon}}^{p},\tag{43}$$

where σ^d denotes the deviatoric part of the second-order tensor σ . As shown by Eqs. (37), (38) and (43), $\eta_{\varepsilon^p}^{(r)}$ can be interpreted as the modified secant viscous modulus associated with the elastoplastic behavior with isotropic hardening and computed at the second-order moment of the plastic strain rate $\overline{\overline{\varepsilon_p}}^{(r)}$. From Eqs. (43) and (37), it is readily seen that

$$\overline{\overline{\sigma - X}}^{(r)} = \sigma_y^{(r)} + R^{(r)} \left(p^{(r)} \right).$$
(44)

Thus, for the DIV approach the plastic yield criterion (11) associated with the local behavior is satisfied when applied to the second-order moment of the local fields. Indeed, the local stress $(\sigma - X)_{eq}$ is approximated by $\overline{\overline{\sigma - X}}^{(r)}$ while the hardening stress $R^{(r)}(p)$ is evaluated at $p^{(r)}$ whose evolution is provided by the second-order moment of the plastic strain rate $\overline{\overline{\varepsilon_p}}^{(r)}$ (see Eq. (38)).

3.1.3. Determination of the LCC with heterogeneous intraphase polarization

To proceed further, ε^p is replaced by its expression (42) in the definition (20) of $J_L^{(r)}$, thus allowing to define a thermoelastic LCC of per-phase free-energy $w_L^{(r)}$ given by

$$w_{L}^{(r)}(\underline{x},\boldsymbol{\varepsilon},\eta_{\varepsilon^{p}}^{(r)}) = \inf_{\boldsymbol{\varepsilon}^{p}} J_{L}^{(r)}(\underline{x},\boldsymbol{\varepsilon},\boldsymbol{\varepsilon}^{p},\eta_{\varepsilon^{p}}^{(r)}) = \frac{1}{2}\boldsymbol{\varepsilon}:\mathbb{L}_{L}^{(r)}:\boldsymbol{\varepsilon}+\tau_{L}^{(r)}(\underline{x}):\boldsymbol{\varepsilon}+\frac{1}{2}f_{L}^{(r)}(\underline{x}),$$
(45)

with

$$\begin{cases} \mathbb{L}_{L}^{(r)} = \mathbb{L}^{(r)} - \left[\mathbb{L}^{(r)} : \mathbb{K}\right] : \left[2\frac{\eta_{\varepsilon^{p}}^{(r)}}{\Delta t}\mathbb{K} + \mathbb{H}^{(r)} + \mathbb{L}^{(r)} : \mathbb{K}\right]^{-1} : \left[\mathbb{K} : \mathbb{L}^{(r)}\right] \\ \tau_{L}^{(r)}(\underline{x}) = -2\frac{\eta_{\varepsilon^{p}}^{(r)}}{\Delta t} \left[2\frac{\eta_{\varepsilon^{p}}^{(r)}}{\Delta t}\mathbb{K} + \mathbb{H}^{(r)} + \mathbb{L}^{(r)} : \mathbb{K}\right]^{-1} : \left[\mathbb{K} : \mathbb{L}^{(r)} : \varepsilon_{n}^{p}\right] \\ f_{L}^{(r)}(\underline{x}) = \frac{\eta_{\varepsilon^{p}}^{(r)}}{\Delta t}\varepsilon_{n}^{p} : \left[2\frac{\eta_{\varepsilon^{p}}^{(r)}}{\Delta t}\mathbb{K} + \mathbb{H}^{(r)} + \mathbb{L}^{(r)} : \mathbb{K}\right]^{-1} : \left[\mathbb{H}^{(r)} + \mathbb{L}^{(r)} : \mathbb{K}\right] : \varepsilon_{n}^{p}. \end{cases}$$

$$\tag{46}$$

Such an energy corresponds to a LCC with heterogeneous intraphase fields within phase r, the polarization $\tau_L^{(r)}(\underline{x})$ and the scalar field $f_L^{(r)}(\underline{x})$, depending on \underline{x} through $\varepsilon_n^p(\underline{x})$. Accordingly, the effective energy of this LCC is defined by

$$\widetilde{w}_{L}(\boldsymbol{E}, \{\eta_{\varepsilon^{p}}\}) = \inf_{\langle \boldsymbol{\varepsilon} \rangle = \boldsymbol{E}} \langle w_{L}(., \boldsymbol{\varepsilon}, \{\eta_{\varepsilon^{p}}\}) \rangle.$$
(47)

From Eqs. (29), (34) and (36), it follows²

$$\tilde{w}_{\Delta}(\boldsymbol{E}) \approx \tilde{w}_{\Delta}^{DIV}(\boldsymbol{E}) = \underset{\{\eta_{\varepsilon^p}\}}{\text{stat}} \tilde{w}_{\Delta}^{VAR}(\boldsymbol{E}, \{\eta_{\varepsilon^p}\}) = \tilde{w}_L(\boldsymbol{E}, \{\eta_{\varepsilon^p}\}) + \Delta t \sum_{r=1}^N c^{(r)} f^{(r)}\left(\eta_{\varepsilon^p}^{(r)}\right),$$
(48)

with $f^{(r)}$ defined by Eq. (34)₂. Eventually, taking into account the stationarity conditions on $\eta_{\varepsilon^p}^{(r)}$, one gets

$$\Sigma = \frac{\partial \tilde{w}_{\Delta}}{\partial \boldsymbol{E}}(\boldsymbol{E}) \approx \frac{\partial \tilde{w}_{\Delta}^{DIV}}{\partial \boldsymbol{E}}(\boldsymbol{E}) = \frac{\partial \tilde{w}_{L}}{\partial \boldsymbol{E}}(\boldsymbol{E}), \tag{49}$$

where $\tilde{w}_L(\boldsymbol{E})$ denotes the value of $\tilde{w}_L(\boldsymbol{E}, \{\eta_{\varepsilon^p}\})$ calculated for the optimal set $\{\eta_{\varepsilon^p}\}$.

3.2. Homogenization of the LCC with intraphase heterogeneous polarization 3.2.1. General procedure

As seen above, the LCC of energy w_L corresponds to a thermoelastic composite with heterogeneous intraphase polarizations. Although its effective be-

²Note that in these equations the set $\{\eta_{\varepsilon^p}\}$ denotes, for the sake of simplicity, both dummy variables in the third expressions and the optimal values of the viscosities in the last one.

haviour could be derived by costly full-field computations, it can not be obtained by classical linear mean-field homogenization schemes since they only apply to thermoelastic composites with homogeneous intraphase polarization. One way to homogenize the thermoelastic LCC of energy w_L is to resort to the TFA method of Dvorak [4] which, as a first approximation, replaces the heterogenous polarization $\tau_L^{(r)}(\underline{x})$ with a per-phase constant field. However, it is well known that the TFA method provides much too stiff estimates of the effective behavior, e.g. [18]. In order to deal with the heterogeneity of the polarizations, Lahellec et al. [15] proposed a new and efficient method based on the variational procedure of Ponte Castañeda [22] which approximates the energy w_L by an energy w_0 associated with a classical LCC with homogeneous intraphase polarizations $\tau_0^{(r)}$ and tensors of moduli $L_0^{(r)} \neq L_L^{(r)}$ such that it becomes possible to derive the effective behavior as well as the statistics of the local fields by means of classical linear homogenization schemes³. This idea was first implemented by Agoras et al [1] for viscoplastic composites without hardening. In what follows, we implement it for elasto-plastic composites with isotropic and linear kinematic hardening.

Applying the key idea of the variational procedure of Ponte Castañeda [22], the energy $w_L^{(r)}$ is rewritten as

$$w_L^{(r)}(\underline{x}, \boldsymbol{\varepsilon}) = w_0^{(r)}(\boldsymbol{\varepsilon}) + \left[w_L^{(r)}(\underline{x}, \boldsymbol{\varepsilon}) - w_0^{(r)}(\boldsymbol{\varepsilon}) \right] = w_0^{(r)}(\boldsymbol{\varepsilon}) + \Delta w^{(r)}(\underline{x}, \boldsymbol{\varepsilon}).$$
(50)

where w_0 corresponds to the energy of a classical thermoelastic LCC with homogeneous intraphase polarizations defined by

$$w_0(\underline{x}, \boldsymbol{\varepsilon}) = \sum_{r=1}^N w_0^{(r)}(\boldsymbol{\varepsilon}) \,\chi^{(r)}(\underline{x}), \quad \text{with } w_0^{(r)}(\boldsymbol{\varepsilon}) = \frac{1}{2}\boldsymbol{\varepsilon} : \mathbb{L}_0^{(r)} : \boldsymbol{\varepsilon} + \boldsymbol{\tau}_0^{(r)} : \boldsymbol{\varepsilon} + \frac{1}{2}f_0^{(r)}.$$
(51)

Following the procedure of Lahellec et al. [15] which is briefly recalled in AppendixB, on can obtain an estimate of the effective energy $\tilde{w}_L(E)$ given by the following

³In the initial work of Lahellec et al. [15], the problem to be solved was more general since not only $\tau_L^{(r)}$ but also the moduli $\mathbb{L}_L^{(r)}$ were depending on \underline{x} .

expression

$$\tilde{w}_{L}(\boldsymbol{E}) = \underset{\mathbb{L}_{0}^{(r)},\boldsymbol{\tau}_{0}^{(r)},f_{0}^{(r)}}{\text{stat}} \left\{ \tilde{w}_{0}(\boldsymbol{E}) - \frac{1}{2} \sum_{r=1}^{N} c^{(r)} \left[\left\langle \Delta \boldsymbol{\tau}^{(r)}(.) : \left(\Delta \mathbb{L}^{(r)} \right)^{-1} : \Delta \boldsymbol{\tau}^{(r)}(.) - \Delta f^{(r)}(.) \right\rangle^{(r)} \right] \right\}$$
(52)

with

$$\widetilde{w}_0(\boldsymbol{E}) = \inf_{\langle \boldsymbol{\varepsilon} \rangle = \boldsymbol{E}} \langle w_0(\boldsymbol{\varepsilon}) \rangle,$$
(53)

and for which the notation $\Delta a^{(r)}(.) = a_L^{(r)}(.) - a_0^{(r)}$ has been used, e.g. $\Delta \tau^{(r)}(.) = \tau_L^{(r)}(.) - \tau_0^{(r)}$.

A straightforward calculation shows that the stationarity condition w.r.t. $f_0^{(r)}$ is always satisfied independently of $f_0^{(r)}$ so that its value can be fixed to zero. The development of the stationarity conditions w.r.t. $\tau_0^{(r)}$ and $\mathbb{L}_0^{(r)}$ yields to the following equations

$$\begin{aligned} \sup_{\boldsymbol{\tau}_{0}^{(r)}} \Rightarrow \langle \boldsymbol{\varepsilon}_{0} \rangle^{(r)} &= -\left(\Delta \mathbb{L}^{(r)}\right)^{-1} : \left\langle \Delta \boldsymbol{\tau}^{(r)}(.) \right\rangle^{(r)}, \\ \\ \operatorname{stat}_{\mathbb{L}_{0}^{(r)}} \Rightarrow \langle \boldsymbol{\varepsilon}_{0} \otimes \boldsymbol{\varepsilon}_{0} \rangle^{(r)} &= \left\langle \Delta \boldsymbol{\tau}^{(r)}(.) \otimes \Delta \boldsymbol{\tau}^{(r)}(.) \right\rangle^{(r)} :: \frac{\partial \left(\mathbb{L}_{L}^{(r)} - \mathbb{L}_{0}^{(r)}\right)^{-1}}{\partial \mathbb{L}_{0}^{(r)}}, \end{aligned} \tag{54}$$

where ε_0 corresponds to the strain field within the LCC defined by $w_0^{(r)}$. Thanks to the relation $\frac{\partial \mathbb{A}^{-1}}{\partial \mathbb{A}} = -(\mathbb{A}^{-1} \otimes \mathbb{A}^{-1})$ (see AppendixC) and the major symmetry of $\Delta \mathbb{L}^{(r)}$, Eq. (54) can be rewritten as

$$\langle \Delta \mathbb{L}^{(r)} : \boldsymbol{\varepsilon}_0 \rangle^{(r)} = - \langle \Delta \boldsymbol{\tau}^{(r)}(.) \rangle^{(r)} \langle (\Delta \mathbb{L}^{(r)} : \boldsymbol{\varepsilon}_0) \otimes (\Delta \mathbb{L}^{(r)} : \boldsymbol{\varepsilon}_0) \rangle^{(r)} = \langle \Delta \boldsymbol{\tau}^{(r)}(.) \otimes \Delta \boldsymbol{\tau}^{(r)}(.) \rangle^{(r)} .$$

$$(55)$$

Remark 2. As shown by Eq. (46) the tensor $\tau_L^{(r)}$ is purely deviatoric. Moreover, the nonlinear behavior being only sensitive to the deviatoric part, we assume a purely deviatoric polarization $\tau_0^{(r)}$. Accordingly, $\Delta \tau^{(r)}$ is also deviatoric as well as $\Delta \mathbb{L}^{(r)} : \varepsilon_0$.

Eq. $(55)_1$ amounts to

$$\boldsymbol{\tau}_{0}^{(r)} = \left\langle \boldsymbol{\tau}_{L}^{(r)}(.) \right\rangle^{(r)} + \Delta \mathbb{L}^{(r)} : \left\langle \boldsymbol{\varepsilon}_{0}(.) \right\rangle^{(r)} = \overline{\boldsymbol{\tau}_{L}}^{(r)} + \left(\mathbb{L}_{L}^{(r)} - \mathbb{L}_{0}^{(r)} \right) : \overline{\boldsymbol{\varepsilon}_{0}}^{(r)}, \quad (56)$$

where $\overline{a}^{(r)} = \langle a \rangle^{(r)}$ denotes the average of any field $a(\underline{x})$ over the phase r. Note that $\overline{\tau_L}^{(r)}$ can be easily obtained from $\overline{\varepsilon_n}^{p(r)}$ since, as shown by Eq. (46), the polarization $\tau_L^{(r)}$ linearly depends on ε_n^p . Making use of (55) = Eq. (55) = can be rewritten as

Making use of $(55)_1$, Eq. $(55)_2$ can be rewritten as

$$C^{(r)}\left(\Delta \mathbb{L}^{(r)}:\boldsymbol{\varepsilon}_{0}\right) = C^{(r)}\left(\Delta \boldsymbol{\tau}^{(r)}\right),\tag{57}$$

where $C^{(r)}(s)$ is the covariance tensor of the intraphase fluctuations of a secondorder tensor field s within phase r, defined by

$$C^{(r)}(\boldsymbol{s}) = \left\langle \left(\boldsymbol{s} - \overline{\boldsymbol{s}}^{(r)}\right) \otimes \left(\boldsymbol{s} - \overline{\boldsymbol{s}}^{(r)}\right) \right\rangle^{(r)} = \left\langle \boldsymbol{s} \otimes \boldsymbol{s} \right\rangle^{(r)} - \overline{\boldsymbol{s}}^{(r)} \otimes \overline{\boldsymbol{s}}^{(r)}.$$
 (58)

So Eq. (57) becomes

$$\left(\mathbb{L}_{L}^{(r)} - \mathbb{L}_{0}^{(r)}\right) : C^{(r)}\left(\boldsymbol{\varepsilon}_{0}\right) : \left(\mathbb{L}_{L}^{(r)} - \mathbb{L}_{0}^{(r)}\right) = C^{(r)}\left(\Delta\boldsymbol{\tau}^{(r)}\right) = C^{(r)}\left(\boldsymbol{\tau}_{L}^{(r)}\right), \quad (59)$$

where the second equality in Eq. (59) is obtained by using the property $C^{(r)}\left(\boldsymbol{\tau}_{L}^{(r)}-\boldsymbol{\tau}_{0}^{(r)}\right) = C^{(r)}\left(\boldsymbol{\tau}_{L}^{(r)}\right)$ resulting from the uniformity of $\boldsymbol{\tau}_{0}^{(r)}$.

Both equations (56) and (59) allow to determine $\tau_0^{(r)}$ and $\mathbb{L}_0^{(r)}$ once the first and second-order moments of ε_0 are known. The latter, as shown in AppendixD for a N-phase thermoelastic composite whose per-phase free-energy $w_0^{(r)}$ is defined by Eq. (51), are easily obtained by Eq. (D.3).

The effective behavior of the nonlinear composite can now be computed from the estimate (52) as

$$\boldsymbol{\Sigma} = \frac{\partial \tilde{w}_{\Delta}}{\partial \boldsymbol{E}}(\boldsymbol{E}) \approx \frac{\partial \tilde{w}_{L}}{\partial \boldsymbol{E}}(\boldsymbol{E}) = \frac{\partial \tilde{w}_{0}}{\partial \boldsymbol{E}}(\boldsymbol{E}) = \tilde{\mathbb{L}}_{0} : \boldsymbol{E} + \tilde{\boldsymbol{\tau}}_{0}.$$
 (60)

In Eq. (60), the approximation comes from Eq. (49), the third equality from the stationarity of \tilde{w}_L w.r.t. $\mathbb{L}_0^{(r)}$, $\tau_0^{(r)}$ and $f_0^{(r)}$ and the last equality from the expression (D.2) of the effective energy \tilde{w}_0 given in AppendixD. The tensors $\tilde{\mathbb{L}}_0$ and $\tilde{\tau}_0$ respectively denote the effective tensor of moduli and the effective polarization of the LCC with local energy w_0 .

Lastly, the first and second-order moments of the local fields of the nonlinear composite are respectively approximated by the ones of the LCC with heterogenous intraphase polarization defined by the energy w_L . Moreover, Lahellec et al.

[15] shown that the first and second-order moments of the strain field within the LCC $w_L^{(r)}$ can be estimated by those of the LCC $w_0^{(r)}$. So, one gets

$$\overline{\varepsilon}^{(r)} \approx \overline{\varepsilon_L}^{(r)} \approx \overline{\varepsilon_0}^{(r)}, \quad \langle \varepsilon \otimes \varepsilon \rangle^{(r)} \approx \langle \varepsilon_L \otimes \varepsilon_L \rangle^{(r)} \approx \langle \varepsilon_0 \otimes \varepsilon_0 \rangle^{(r)}, \qquad (61)$$

where ε , ε_L respectively denote the strain fields of the nonlinear composite and of the LCC of energy w_L . The same approximations are used for the first and second-order moments of the stress field.

3.2.2. Elasto-plastic composites with isotropic phases

In this study, the behavior of the phases described in Section 2.1 is also assumed isotropic. Accordingly, the elastic tensors of moduli and the linear kinematic hardening tensor $\mathbb{H}^{(r)}$ read

$$\mathbb{L}^{(r)} = 3 \, k^{(r)} \mathbb{J} + 2 \, \mu^{(r)} \mathbb{K}, \quad \mathbb{H}^{(r)} = a^{(r)} \mathbb{K}.$$
(62)

Due to the isotropic behavior of the phase and for simplicity, the elastic tensors $\mathbb{L}_0^{(r)}$ of the LCC of energy $w_0^{(r)}$ are also chosen to be isotropic

$$\mathbb{L}_{0}^{(r)} = 3 \, k_{0}^{(r)} \mathbb{J} + 2 \, \mu_{0}^{(r)} \mathbb{K}.$$
(63)

As shown in Remark 2, $\Delta \mathbb{L}^{(r)}$: ε_0 is deviatoric thus implying $k_L^{(r)} = k_0^{(r)}$. Furthermore, (46)₍₁₎ together with (62)₂ implies $k_L^{(r)} = k^{(r)}$, so that

$$k^{(r)} = k_L^{(r)} = k_0^{(r)}.$$
(64)

Under these conditions, (46) rewrites as

$$\begin{cases} \mathbb{L}_{L}^{(r)} = 3 \, k_{L}^{(r)} \, \mathbb{J} + 2 \, \mu_{L}^{(r)} \, \mathbb{K} = 3 \, k^{(r)} \, \mathbb{J} + 2 \mu^{(r)} \frac{2 \frac{\eta_{\varepsilon^{p}}^{(r)}}{\Delta t} + a^{(r)}}{2 \frac{\eta_{\varepsilon^{p}}^{(r)}}{\Delta t} + a^{(r)} + 2 \, \mu^{(r)}} \mathbb{K} \\ \boldsymbol{\tau}_{L}^{(r)}(\underline{x}) = -2 \, \mu^{(r)} \frac{2 \, \frac{\eta_{\varepsilon^{p}}^{(r)}}{\Delta t}}{2 \frac{\eta_{\varepsilon^{p}}^{(r)}}{\Delta t} + a^{(r)} + 2 \, \mu^{(r)}} \boldsymbol{\varepsilon}_{n}^{p}(\underline{x}) \\ f_{L}^{(r)}(\underline{x}) = \frac{\eta_{\varepsilon^{p}}^{(r)}}{\Delta t} \frac{a^{(r)} + 2 \, \mu^{(r)}}{2 \frac{\eta_{\varepsilon^{p}}^{(r)}}{\Delta t} + a^{(r)} + 2 \, \mu^{(r)}} \boldsymbol{\varepsilon}_{n}^{p}(\underline{x}) : \boldsymbol{\varepsilon}_{n}^{p}(\underline{x}). \end{cases}$$
(65)

Similarly, Eq. (42) becomes

$$\varepsilon^{p} = \beta^{(r)} \varepsilon^{d} + \zeta^{(r)} \varepsilon^{p}_{n} \quad \text{with} \\ \beta^{(r)} = \frac{2\,\mu^{(r)}}{2\frac{\eta^{(r)}_{\varepsilon P}}{\Delta t} + a^{(r)} + 2\,\mu^{(r)}}, \quad \zeta^{(r)} = \frac{2\,\frac{\eta^{(r)}_{\varepsilon P}}{\Delta t}}{2\frac{\eta^{(r)}_{\varepsilon P}}{\Delta t} + a^{(r)} + 2\,\mu^{(r)}}, \tag{66}$$

where ε^d denotes the deviatoric part of ε . To fully determine $\mathbb{L}_L^{(r)}$ and $\tau_L^{(r)}$ (in fact only $\overline{\tau}_L^{(r)}$ is required), we need to compute the secant viscous modulus $\eta_{\varepsilon^p}^{(r)}$ since all the other quantities are known. For that, $\overline{\dot{\varepsilon}_p}^{(r)}$ should be determined (see (37)). Recalling that $\dot{\varepsilon}^p = \frac{\varepsilon^p - \varepsilon_n^p}{\Delta t}$, it readily follows from (66) that

$$\overline{\overline{\varepsilon}}^{\overline{p}(r)} = \frac{1}{\Delta t} \sqrt{\left(\beta^{(r)}\right)^2 \left(\overline{\overline{\varepsilon}}^{(r)}\right)^2 + \frac{4}{3} \left(\zeta^{(r)} - 1\right) \beta^{(r)} \left\langle \varepsilon^d(\underline{x}) : \varepsilon^p_n(\underline{x}) \right\rangle^{(r)} + \left(\zeta^{(r)} - 1\right)^2 \left(\overline{\overline{\varepsilon}^p_n}^{(r)}\right)^2}.$$
(67)

Equation (67) requires to compute $\langle \varepsilon^d : \varepsilon_n^p \rangle^{(r)}$. To this end, we introduce (62)₂ into (43) such that :

$$\boldsymbol{\sigma}^{d} = 2 \,\eta_{\varepsilon^{p}}^{(r)} \,\dot{\boldsymbol{\varepsilon}}^{p} + a^{(r)} \,\boldsymbol{\varepsilon}^{p}, \tag{68}$$

from which the second-order moment of σ^d can be derived. Introducing $\dot{\varepsilon}^p = \frac{\varepsilon^p - \varepsilon_n^p}{\Delta t}$ together with Eq. (66) into Eq. (68) allows to isolate $\langle \varepsilon^d : \varepsilon_n^p \rangle^{(r)}$. One gets

$$\begin{aligned} \left\langle \boldsymbol{\varepsilon}^{d} : \boldsymbol{\varepsilon}_{n}^{p} \right\rangle^{(r)} &= \\ \frac{\frac{2}{3} \left(\overline{\overline{\sigma}}^{(r)}\right)^{2} - \frac{3}{2} \left[\beta^{(r)} \left(\frac{2\eta_{\varepsilon^{p}}^{(r)}}{\Delta t} + a^{(r)} \right) \right]^{2} \left(\overline{\overline{\varepsilon}}^{(r)}\right)^{2} - \frac{3}{2} \left(\left(\frac{2\eta_{\varepsilon^{p}}^{(r)}}{\Delta t} \right) \left(\zeta^{(r)} - 1 \right) + a^{(r)} \zeta^{(r)} \right)^{2} \left(\overline{\overline{\varepsilon}_{n}^{p}}^{(r)} \right)^{2} }{2 \beta^{(r)} \zeta^{(r)} \left(2 \frac{\eta_{\varepsilon^{p}}^{(r)}}{\Delta t} + a^{(r)} \right)^{2} - 4 \frac{\eta_{\varepsilon^{p}}^{(r)}}{\Delta t} \left(2 \frac{\eta_{\varepsilon^{p}}^{(r)}}{\Delta t} + a^{(r)} \right) \beta^{(r)} \end{aligned}$$

$$\tag{69}$$

As seen above, the second-order moments $\overline{\overline{\varepsilon}}^{(r)}$, $\overline{\overline{\sigma}}^{(r)}$ are approximated by $\overline{\overline{\varepsilon_0}}^{(r)}$, $\overline{\overline{\sigma_0}}^{(r)}$, the latter being derived respectively by (D.3)₂ and the following expression

$$\overline{\overline{\sigma_0}}^{(r)} = \sqrt{\frac{3}{2}} \left[6 \left(\mu_0^{(r)} \right)^2 \left(\overline{\overline{\varepsilon_0}}^{(r)} \right)^2 + \tau_0^{(r)} : \tau_0^{(r)} + 4 \,\mu_0^{(r)} \tau_0^{(r)} : \overline{\varepsilon_0}^{d}^{(r)} \right], \tag{70}$$

which is deduced from

$$\boldsymbol{\sigma}_{0}^{d} = \frac{\partial w_{0}^{(r)}}{\partial \boldsymbol{\varepsilon}_{0}^{d}} \left(\boldsymbol{\varepsilon}_{0}\right) = 2 \,\mu_{0}^{(r)} \boldsymbol{\varepsilon}_{0}^{d} + \boldsymbol{\tau}_{0}^{(r)}. \tag{71}$$

3.3. Application to an elasto-plastic matrix reinforced by linear elastic particles

We now specialize the DIV approach to the case of two-phase reinforced elasto-plastic composites, made of spherical linear elastic particles randomly and isotropically distributed inside an elasto-plastic matrix. Further, the effective properties of the LCC as well as the field statistics are evaluated by the Hashin and Shtrikman lower bound (see AppendixD), which is known to provide accurate results for such type of microstructure in the linear case when the volume fraction is moderate. In what follows, subscripts (1) and (2) denote the inclusion and matrix phase, respectively.

The first-order moments of the strain ε_0 over the phase read as

$$\overline{\boldsymbol{\varepsilon}_0}^{(1)} = \mathbb{A}_0^{(1)} : \boldsymbol{E} + \boldsymbol{a}_0^{(1)}, \quad \overline{\boldsymbol{\varepsilon}_0}^{(2)} = \frac{1}{c^{(2)}} \left(\boldsymbol{E} - c^{(1)} \overline{\boldsymbol{\varepsilon}_0}^{(1)} \right).$$
(72)

where the localization tensors $\mathbb{A}_0^{(1)}$, $\boldsymbol{a}_0^{(1)}$ are given by Eqs. (D.4) and (D.6) (see AppendixD). Making use of Eq. (D.2) together with Eqs. (D.4) and (D.6), $\overline{\varepsilon_0}^{(1)}$ can be computed from (72)₁ as

$$\overline{\boldsymbol{\varepsilon}_{0}}^{(1)} = \left\{ \mathbb{I} + \mathbb{P}_{0}^{(2)} : \left[\left(\mathbb{L}_{L}^{(1)} - \mathbb{L}_{0}^{(2)} \right) - c^{(1)} \left(\mathbb{L}_{L}^{(1)} - \mathbb{L}_{L}^{(2)} \right) \right] \right\}^{-1} : \\ \left\{ \left[\mathbb{I} + \mathbb{P}_{0}^{(2)} : \left(\mathbb{L}_{L}^{(2)} - \mathbb{L}_{0}^{(2)} \right) \right] : \boldsymbol{E} - c^{(2)} \mathbb{P}_{0}^{(2)} : \left(\overline{\boldsymbol{\tau}_{L}}^{(1)} - \overline{\boldsymbol{\tau}_{L}}^{(2)} \right) \right\},$$
(73)

where $\mathbb{P}_{0}^{(2)}$ corresponds to the classical Hill's tensor associated with the matrix phase of the homogeneous LCC for an isotropic distribution of spherical inclusions. To determine the first-order moments $\overline{\varepsilon_{0}}^{(r)}$, the tensors $\mathbb{L}_{L}^{(r)}$, $\mathbb{L}_{0}^{(r)}$ and $\overline{\tau_{L}}^{(r)}$ have to be computed first. These latter depend both on the first and second-order moments of the plastic strain field ε_{n}^{p} at time t_{n} (see Eqs. (59) and (65)), which are already known from the previous step, and also on the second-order moments of the plastic strain rate $\overline{\dot{\varepsilon_{p}}}^{(r)}$ which remain to be determined. Once the $\overline{\varepsilon_{0}}^{(r)}$ are known, the effective stress Σ defined in (60) is given by

$$\Sigma = \sum_{r=1}^{2} c^{(r)} \left(\mathbb{L}_{0}^{(r)} : \overline{\varepsilon_{0}}^{(r)} + \tau_{0}^{(r)} \right).$$
(74)

When using the Hashin Shtrikman lower bound to evaluate the strain and stress fields of a thermoelastic linear composite, it is well known that the latter are uniform inside the inclusions such that $C^{(1)}(\varepsilon_0) = 0$. Therefore, Eq. (59) for r = 1 amounts to

$$C^{(1)}(\boldsymbol{\tau}_L^{(1)}) = \mathbf{0}.$$
 (75)

Nevertheless, nothing is known about $\mathbb{L}_{L}^{(1)}$. This tensor is therefore indeterminate. To raise this indeterminacy we adopt the assumption used in the works of Lahellec et al. [15] and Agoras et al. [1]

$$\mathbb{L}_{L}^{(1)} = \mathbb{L}_{0}^{(1)},\tag{76}$$

so that Eq. (56) rewrites as

$$\boldsymbol{\tau}_0^{(1)} = \overline{\boldsymbol{\tau}_L}^{(1)} = \boldsymbol{\tau}_L^{(1)}. \tag{77}$$

3.3.1. Summary of the nonlinear system

In this section, we summarize the equations to be satisfied by the DIV approach. Let us first recall that, as shown by Eq (64), the spherical part of the local behavior in the LCCs defined by w_L and w_0 is indentical to that of the nonlinear composite.

In the inclusion phase, since $\overline{\dot{\varepsilon}^p}^{(1)} = 0$, Eq. (37) implies that $\eta_{\varepsilon^p}^{(1)}$ tends to $+\infty$. Considering also Eq. (65)₁, it then follows $\mu^{(1)} = \mu_L^{(1)}$. Recalling Eqs. (76) and (77), the behavior within the inclusion phase of the LCCs defined by w_L and w_0 is finally given by

$$k^{(1)} = k_L^{(1)} = k_0^{(1)}, \quad \mu^{(1)} = \mu_L^{(1)} = \mu_0^{(1)}, \quad \tau_0^{(1)} = \overline{\tau_L}^{(1)} = 0.$$
 (78)

In the matrix phase, the expressions of $\mu_0^{(2)}$, $\tau_0^{(2)}$, $\mu_L^{(2)}$ and $\tau_L^{(2)}$ which characterize the LCCs of free energy w_0 and w_L are obtained as follows. The secant modulus $\mu_L^{(2)}$ and polarization $\tau_L^{(2)}$ are given by Eqs. (65)₁ and (65)₂, respectively. The expression of $\tau_0^{(2)}$ is derived by applying Eq. (56) to composites with

isotropic phases, such that

$$\boldsymbol{\tau}_{0}^{(2)} = \overline{\boldsymbol{\tau}_{L}}^{(2)} + 2\left(\mu_{L}^{(2)} - \mu_{0}^{(2)}\right)\overline{\boldsymbol{\varepsilon}_{0}^{a}}^{(2)}.$$
(79)

Likewise, applying Eq. (59) to isotropic LCC leads to the following expression for $\mu_0^{(2)}$

$$\mu_{0}^{(2)} = \mu_{L}^{(2)} \pm \frac{1}{2} \sqrt{\frac{\langle \boldsymbol{\tau}_{L} : \boldsymbol{\tau}_{L} \rangle^{(2)} - \overline{\boldsymbol{\tau}_{L}}^{(2)} : \overline{\boldsymbol{\tau}_{L}}^{(2)}}{\langle \boldsymbol{\varepsilon}_{0}^{d} : \boldsymbol{\varepsilon}_{0}^{d} \rangle^{(2)} - \overline{\boldsymbol{\varepsilon}_{0}}^{d^{(2)}} : \overline{\boldsymbol{\varepsilon}_{0}}^{d^{(2)}}}}.$$
(80)

Note that once $\eta_{\varepsilon^p}^{(2)}$ is known - or equivalently $\overline{\dot{\varepsilon}^p}^{(2)}$, see Eqs. (37) - the numerator in the square root of Eq. (80) is also known since τ_L depends linearly on ε_n^p whose first and second-order moments are provided from the previous step. On the other hand, the first-order moment $\overline{\varepsilon_0^d}^{(2)}$ can be derived by Eqs. (72) and (73) while the second-order moment $\langle \varepsilon_0^d : \varepsilon_0^d \rangle^{(2)}$ is obtained from (D.3) as

$$\left\langle \boldsymbol{\varepsilon}_{0}^{d}:\boldsymbol{\varepsilon}_{0}^{d} \right\rangle^{(2)} = \frac{1}{c^{(2)}} \frac{\partial \,\tilde{w}_{0}}{\partial \mu_{0}^{(2)}}(\boldsymbol{E}).$$
 (81)

Of course, for isotropic composites both these moments depend on $\mu_0^{(2)}$ and $\tau_0^{(2)}$ which define the behavior of the LCC of energy w_0 in the matrix phase. Accordingly, the nonlinear problem to be solved consists of the three equations (37), (79) and (80) with unknowns $\mu_0^{(2)}$, $\tau_0^{(2)}$ and $\eta_{\varepsilon^p}^{(2)}$. Note that the dependence of the problem w.r.t. the last variable $\eta_{\varepsilon^p}^{(2)}$ appears in expressions (65) of $\mu_L^{(2)}$ and $\tau_L^{(2)}$.

As seen above, the determination of $\eta_{\varepsilon^p}^{(2)}$ by Eq. (37) amounts to compute $\overline{\dot{\varepsilon}_p}^{(2)}$. For that, use is made of Eq. (67) which itself requires to compute the second-order moment $\langle \varepsilon^d : \varepsilon_n^p \rangle^{(2)}$. The latter is obtained from Eqs. (69) and (70) and from the calculation of the first and second-order moments $\overline{\varepsilon_0^d}^{(2)}$ and $\langle \varepsilon_0^d : \varepsilon_0^d \rangle^{(2)}$ which are derived from Eqs. (72), (73) and (81).

Finally, because of Eqs. (72) and (73) together with the expression (D.5) of $\mathbb{P}_0^{(2)}$ for isotropic composites, it is easily seen that $\overline{\epsilon_0^{(2)}}$ only depends on two independent parameters $\mu_0^{(2)}$ and $\eta_{\varepsilon^p}^{(2)}$. Keeping in mind that $\overline{\epsilon_0^{(2)}}$ only depends on $\mu_0^{(2)}$ and $\eta_{\varepsilon^p}^{(2)}$, Eq. (79) together with the definitions (65) of $\mu_L^{(2)}$ and $\tau_L^{(2)}$ shows that $\tau_0^{(2)}$ also depends only on $\mu_0^{(2)}$ and $\eta_{\varepsilon^p}^{(2)}$.

Therefore, the nonlinear problem to be solved and defined by Eqs. (37), (79)

and (80) now reduces to a system of two nonlinear scalar equations with unknown $\mu_0^{(2)}$ and $\eta_{\varepsilon^p}^{(2)}$:

$$\begin{cases} F_1\left(\mu_0^{(2)}, \eta_{\varepsilon^p}^{(2)}\right) \equiv \left(\mu_0^{(2)} - \mu_L^{(2)}\right)^2 - \frac{1}{4} \frac{\langle \boldsymbol{\tau}_L : \boldsymbol{\tau}_L \rangle^{(2)} - \overline{\boldsymbol{\tau}_L}^{(2)} : \overline{\boldsymbol{\tau}_L}^{(2)} : \overline{\boldsymbol{\tau}_L}^{(2)}}{\langle \boldsymbol{\varepsilon}_0^d : \boldsymbol{\varepsilon}_0^d \rangle^{(2)} - \overline{\boldsymbol{\varepsilon}_0}^{(2)} : \overline{\boldsymbol{\varepsilon}_0}^{(2)} : \overline{\boldsymbol{\varepsilon}_0}^{(2)}} = 0 \\ F_2\left(\mu_0^{(2)}, \eta_{\varepsilon^p}^{(2)}\right) \equiv \eta_{\varepsilon^p}^{(2)} - \frac{\sigma_y^{(2)} + R^{(2)}(p^{(2)})}{3\overline{\varepsilon^p}^{(2)}} = 0. \end{cases}$$
(82)

After resolution of this system, the remaining parameters $\mu_L^{(2)}$, $\tau_L^{(2)}$, $\tau_0^{(2)}$ and $\overline{\bar{\varepsilon}^p}^{(2)}$ are obtained from Eqs. (65)₁, (65)₂, (79) and (67), respectively.

3.3.2. Case of the elastic regime

In the elastic regime, $\varepsilon^p = \varepsilon_n^p$ and $\overline{\dot{\varepsilon}^p}^{(2)} = 0$. The second equation of system (82) implies that $\eta_{\varepsilon^p}^{(2)}$ tends to $+\infty$, so that this system reduces to a single nonlinear scalar equation $F_1\left(\mu_0^{(2)}, +\infty\right) = 0$. To find the required mechanical quantities during such an elastic loading and unloading, their limits when $\eta_{\varepsilon^p}^{(2)}$ tends to $+\infty$ have to be computed. Doing so, we obtain in particular $\mu_L^{(2)} = \mu^{(2)}$ and $\tau_L^{(2)} = -2\mu^{(2)}\varepsilon_n^p$.

Furthermore, as we saw in Section 3.1.2, the plastic threshold is reached when Eq. (44) is satisfied in the matrix phase. Accordingly, to check whether we are in the elastic regime, the second-order moment $\overline{\overline{\sigma - X}}^{(2)}$ should satisfy the following inequality

$$\overline{\overline{\sigma - X}}^{(2)} \le \sigma_y^{(2)} + R^{(2)}(p^{(2)}), \tag{83}$$

which is adopted as the yield surface for the matrix in our approach. For that, we need to compute the second-order moment $\overline{\overline{\sigma - X}}^{(2)}$. As seen in Section 3.2.1, the first and second-order moments of the local fields in the nonlinear composite and in the LCC of energy w_L are evaluated by their counterparts in the homogeneous LCC, e.g. see Eq. (61), so that

$$\overline{\overline{\sigma - X}}^{(2)} = \sqrt{\left(\overline{\overline{\sigma}}^{(2)}\right)^2 + \left(\overline{\overline{X}}^{(2)}\right)^2 - 3 \left\langle \boldsymbol{\sigma}^d : \boldsymbol{X} \right\rangle^{(2)}}, \tag{84}$$

where $\overline{\overline{\sigma}}^{(2)}$ is given by (70) and $\overline{\overline{X}}^{(2)} = a^{(2)} \overline{\overline{\varepsilon_n^p}}^{(2)}$ because of Eq. (62)₂ and $\varepsilon^p =$

 $\boldsymbol{\varepsilon}_n^p$. Moreover, since $\boldsymbol{\sigma}^d = 2\mu_L^{(2)}\boldsymbol{\varepsilon}^d + \boldsymbol{\tau}_L^{(2)} = 2\mu^{(2)}\left(\boldsymbol{\varepsilon}^d - \boldsymbol{\varepsilon}_n^p\right)$ we have

$$\left\langle \boldsymbol{\sigma}^{d} : \boldsymbol{X} \right\rangle^{(2)} = \left\langle 2\mu^{(2)} \left(\boldsymbol{\varepsilon}^{d} - \boldsymbol{\varepsilon}_{n}^{p} \right) : a^{(2)} \boldsymbol{\varepsilon}_{n}^{p} \right\rangle^{(2)}$$
$$= \frac{3}{2} \mu^{(2)} a^{(2)} \left[\left(\overline{\overline{\varepsilon_{0}}}^{(2)} \right)^{2} - \left(\overline{\overline{\varepsilon_{n}}}^{\overline{p}}^{(2)} \right)^{2} \right] - \frac{a^{(2)}}{6\mu^{(2)}} \left(\overline{\overline{\sigma_{0}}}^{(2)} \right)^{2},$$
(85)

where the second equality comes from the expression (69) of $\langle \varepsilon^d : \varepsilon_n^p \rangle^{(2)}$ when $\eta_{\varepsilon^p}^{(2)}$ tends to $+\infty$. Finally, $\overline{\overline{\sigma - X}}^{(2)}$ reads as

$$\overline{\overline{\sigma - X}}^{(2)} = \sqrt{\left(1 + \frac{a^{(2)}}{2\mu^{(2)}}\right) \left(\overline{\overline{\sigma_0}}^{(2)}\right)^2 + \frac{9}{4}a^{(2)} \left(\frac{4}{9}a^{(2)} + 2\mu^{(2)}\right) \left(\overline{\overline{\varepsilon_n}}^{p}{}^{(2)}\right)^2 - \frac{9}{2}\mu^{(2)}a^{(2)} \left(\overline{\overline{\varepsilon_0}}^{(2)}\right)^2}.$$
(86)

3.4. Numerical implementation of the model

We now consider the numerical implementation of the DIV model. First, we describe the structure of the proposed algorithm and then discuss its convergence to the appropriate solution.

3.4.1. Presentation of the algorithm

The aim of the algorithm is to determine, for a given loading history defined in terms of prescribed macroscopic strain E_n at all times t_n $(n = \{0, ..., N\})$, the effective stress Σ_n , the first and second-order moments of the local fields σ_n , ε_n and ε_n^p in the phases as well as the value of p_n . This problem will be solved iteratively by determining the solution at t_{n+1} from the known solution at time t_n . As already noted, the index n + 1 will be obmited on the quantities defined at time t_{n+1} . This algorithm can be applied to an elastoplastic matrix which may be elastic ideally-plastic, with linear kinematic hardening, isotropic hardening or both isotropic and linear kinematic hardenings. For all these cases, the algorithm is the same and its structure goes as follows:

Elastic prediction: The matrix is assumed to follow an elastic regime such that η⁽²⁾_{ε^p} tends to +∞ according to system (82) which reduces to the non-linear scalar equation F₁ (μ⁽²⁾₀, +∞) = 0. In practice we solve it with the *fsolve* function of the Matlab software based on the Levenberg Marquardt algorithm. Once μ⁽²⁾₀ obtained, it becomes possible to compute τ⁽²⁾₀ by making use of Eqs. (72), (73) and (79) and then to deduce the energy-density

 $w_0^{(r)}$ of the LCC with homogeneous intraphase polarization. Lastly, the effective free-energy as well as the statistics of the local fields - that is the first and second-order moments of ε and σ - are computed (see AppendixD)⁴. The effective stress is finally obtained by Eq. (60).

- 3. **Plastic regime :** Unlike the elastic regime, $\eta_{\varepsilon^p}^{(2)}$ takes now finite value. The nonlinear problem to be solved is described by system (82) whose unknowns are $\mu_0^{(2)}$ and $\eta_{\varepsilon^p}^{(2)}$. The procedure *fsolve* from Matlab is used again to find the two roots of this system. Once the solution of the nonlinear system (82) is obtained, the heterogeneous and homogeneous LCCs, as well as the effective free energy \tilde{w}_0 are determined as explained in Section 3.3.1. It is then possible to calculate the first and second-order moments of ε , σ and ε^p , the cumulative plastic strain $p^{(2)}$ as well as the effective stress Σ .

3.4.2. Numerical accuracy

Let us now consider the influence of the time step discretization on the model predictions. To this end, simulations have been carried out on the same composite material as studied by Lahellec and Suquet [16] for different values of the time step Δt . This composite is made of an ideally-plastic matrix reinforced with spherical elastic particles isotropically distributed. The considered material parameters are given in Section 4.1.2 (see (93)). The composite is submitted to a proportional isochoric macroscopic strain $E(t) = E_{33}(t) \left(-\frac{1}{2}(e_1 \otimes e_1 + e_2 \otimes e_2) + e_3 \otimes e_3\right)$. Figure 1a reports the evolution of the axial macroscopic stress as a function of the axial macroscopic strain at four different time steps. Figures 1b and Figure 1c provide zooms on the transition zone between elastic and plastic regimes and on the fully plastic regime. As seen on these Figures, the four curves corresponding to the different time steps are almost identical, except for the highest time step increment for which a slight difference is observed in the transition zone.

⁴Note that the statistics of the plastic field ε^p as well as the value of cumulative plastic strain p do not evolve since we are in the elastic regime

For completeness, the evolutions of the stress fluctuations within the matrix, classically quantified by $\sqrt{C^{(2)}(\sigma)} :: \mathbb{K}$ - the stress covariance tensor $C^{(2)}(\sigma)$ being defined by Eq. (58) - are also depicted on Figure 1d for the different time steps. Again, the corresponding four curves are almost identical. Accordingly, the time step for all the simulations is fixed at $\Delta t = 0.1s$.

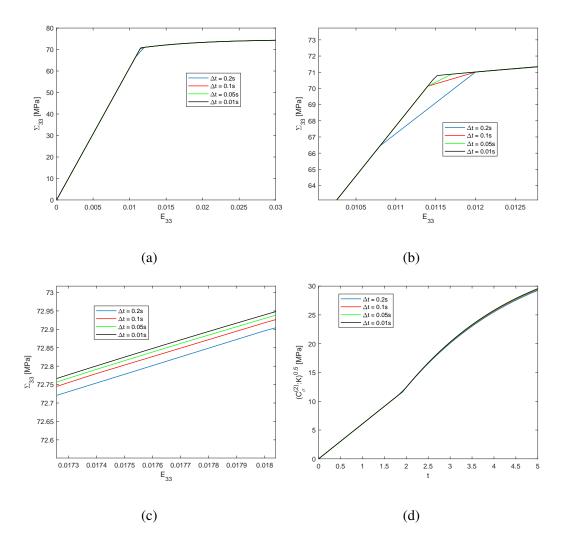


Figure 1: Elastically reinforced composite with an elastic ideally-plastic matrix. Macroscopic isochoric extension. $c^{(1)} = 0.17$ (a) Macroscopic axial stress for different values of Δt ($\Delta t = 0.2s, 0.1s, 0.05s, 0.01s$). (b) Zoom on the elasto-plastic transition, (c) Zoom on the fully plastic zone, (d) Fluctuations of the stress over the matrix.

3.4.3. Computational issues

As seen in Section 3.4.1, the determination of the effective behavior associated with the DIV approach as well as the statistics of the local fields requires to solve the nonlinear system (82) with two unknowns. Due to the form of Eq. $(82)_1$, it is obvious that this system has at least two roots since Eq. $(82)_1$ can be rewritten as follows

$$F_{1}^{\pm}\left(\mu_{0}^{(2)},\eta_{\varepsilon^{p}}^{(2)}\right) \equiv \mu_{0}^{(2)} - \mu_{L}^{(2)} \pm \frac{1}{2}\sqrt{\frac{\langle \boldsymbol{\tau}_{L}:\boldsymbol{\tau}_{L}\rangle^{(2)} - \overline{\boldsymbol{\tau}_{L}}^{(2)}:\overline{\boldsymbol{\tau}_{L}}^{(2)}}{\langle \boldsymbol{\varepsilon}_{0}^{d}:\boldsymbol{\varepsilon}_{0}^{d}\rangle^{(2)} - \overline{\boldsymbol{\varepsilon}_{0}}^{d}^{(2)}:\overline{\boldsymbol{\varepsilon}_{0}}^{d}} = 0, \quad (87)$$

where F_1^+ and F_1^- respectively denote the function F_1^{\pm} associated with the signs + and - before the square root. We propose and discuss in AppendixE a strategy to choose the appropriate root.

In addition to this issue, we have to face to an unexpected problem related to a possible non positivity of the secant modulus $\mu_0^{(2)}$ in some cases. As an illustration, Fig. 2 depicts the variations⁵ of this modulus as a function of time, in the case an elastically reinforced incompressible composite with an ideally elastoplastic matrix submitted to a cyclic isochoric macroscopic extension. It is observed that the value of secant modulus $\mu_0^{(2)}$ is sometimes negative, especially for $t \in [14.6; 22]$. Of course, the occurrence of negative values for the secant modulus of a LCC does not comply with the classical framework underlying the homogenization theory of heterogeneous materials. Although a theoretical analysis on the possibility of negative shear modulus associated with a linear thermo-elastic fictive LCC is out of the scope of the present paper, we can however make the following remarks.

First, the LCC of energy w_0 for which $\mu_0^{(2)}$ is sometimes negative is a fictitious and not a real composite which is determined by mathematical stationarity conditions which do not take into account any constraints on the sign of its modulus. Second, in such a situation, Eq. (53)₂ does in principle no longer lead to the definition of an effective thermoelastic composite, whose properties and local field statistics would be evaluated for instance by the Hashin and Shtrikman equations provided in AppendixD. We nevertheless propose to formally make use of these relations in such cases and we observe that doing so, a solution of the nonlinear

⁵Note that the evolution of $\mu_0^{(2)}$ in Fig. 2 has been obtained by means of the algorithm which selects the appropriate root (see AppendixE)

system Eq. (82) can be obtained. Finally and more importantly, it is observed that this solution is consistent not only in terms of macroscopic behavior but also local fields statistics with numerical predictions obtained with FFT or FE simulations or with other MFH approaches, see Section 4. This fact, especially the good agreement at the local scale of the field statistics, suggests that the use of linear MFH approaches - such as the Hashin and Shtrikman estimate employed in this work to homogenize the LCC of energy w_0 - when formally applied to isotropic thermoelastic LCCs with negative shear modulus is consistent in a sense that remains to be determined. Accordingly, the notion of LCC even defined with negative secant modulus - and therefore purely fictitious - can still remain a relevant tool in the framework of nonlinear homogenization.

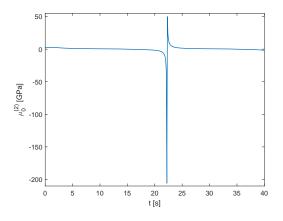


Figure 2: Elastically reinforced incompressible composite with an elastic ideally-plastic matrix submitted to a cyclic isochoric macroscopic extension. $c^{(1)} = 0.17$. Evolution of $\mu_0^{(2)}$ w.r.t time (see Fig. 3a for the correspondance between time and the axial cyclic macroscopic strain).

4. Applications and discussion

4.1. Validation by comparaison to predictions of previous models

This section aims to compare the results obtained by the DIV approach to the ones obtained by either other MFH approaches of the literature or full-field FFT or FE simulations. For that, the DIV approach is applied to elasto-plastic incompressible composites made of isotropic elastic spherical inclusions, randomly and isotropically distributed in an elasto-plastic matrix. The latter can be either elastic ideally-plastic, or with linear kinematic or isotropic hardening. The applied loadings are cyclic, radial or non radial.

4.1.1. Loading histories

Two types of loading are considered. The first one has been considered by Lahellec and Suquet [16] and consists of an applied macroscopic strain E(t)composed of an isochoric extension $E_{33}(t)$ along the axial direction and of equal shears $E_{13}(t)$ along the two planes parallel to the axial direction

$$\boldsymbol{E}(t) = E_{33}(t) \left(-\frac{1}{2} (\boldsymbol{e}_1 \otimes \boldsymbol{e}_1 + \boldsymbol{e}_2 \otimes \boldsymbol{e}_2) + \boldsymbol{e}_3 \otimes \boldsymbol{e}_3 \right) + E_{13}(t) \left(\boldsymbol{e}_1 \otimes \boldsymbol{e}_3 + \boldsymbol{e}_3 \otimes \boldsymbol{e}_1 + \boldsymbol{e}_2 \otimes \boldsymbol{e}_3 + \boldsymbol{e}_3 \otimes \boldsymbol{e}_2 \right).$$
(88)

In association with (88), two types of loading histories, presented in Fig. 3, are considered. The first one corresponds to a cyclic radial extension while the second

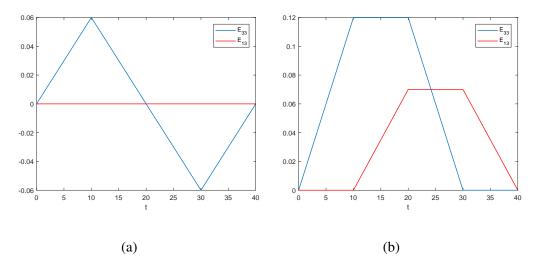


Figure 3: Two different loading histories: $E_{33}(t)$ macroscopic axial strain, $E_{13}(t)$ macroscopic shear strain, (a) program 1: radial loading and unloading , (b) program 2: non-radial path.

one is fully non-radial since it involves a rotation of the macroscopic strain and therefore of the principal axes of the macroscopic stress because of the overall isotropy of the composite. The second loading to be considered is a tensile loading

$$\boldsymbol{\Sigma}(t) = \Sigma_{11}(t) \, \boldsymbol{e}_1 \otimes \boldsymbol{e}_1. \tag{89}$$

It should be noted that the use of a tensile loading requires to adapt the algorithm presented in 3.4.1 since the latter is based on a macroscopic strain loading. For that, we proceed in the following way. Due to the isotropy of the composite, the macroscopic strain associated with the tensile stress (89) reads

$$\boldsymbol{E}(t) = E_{11}(t) \, \boldsymbol{e}_1 \otimes \boldsymbol{e}_1 + \alpha \, E_{11}(t) (\boldsymbol{e}_2 \otimes \boldsymbol{e}_2 + \boldsymbol{e}_3 \otimes \boldsymbol{e}_3), \tag{90}$$

where α is an unknown scalar. Its value is determined by the conditions $\Sigma_{22} = \Sigma_{33} = 0$ which should be enforced to find again a tensile macroscopic stress when applying a macroscopic strain of the form (90). Applying conditions $\Sigma_{22} = \Sigma_{33} = 0$ to Eq. (60)₄ results in a system of two scalar equations with two unknowns α and Σ_{11}

$$\begin{cases} \Sigma_{11} = \left(\tilde{\mathbb{L}}_{0,1111} + \alpha \left(\tilde{\mathbb{L}}_{0,1122} + \tilde{\mathbb{L}}_{0,1133}\right)\right) E_{11} + \tilde{\tau}_{0,11} \\ 0 = \left(\tilde{\mathbb{L}}_{0,1122} + \alpha \left(\tilde{\mathbb{L}}_{0,2222} + \tilde{\mathbb{L}}_{0,2233}\right)\right) E_{11} + \tilde{\tau}_{0,22}, \end{cases}$$
(91)

where $\tilde{\mathbb{L}}_0$ and $\tilde{\tau}_0$ are defined by (D.2) and only depends on variables $\mu_0^{(2)}$ and $\eta_{\varepsilon^p}^{(2)}$, see Section 3.3.1. From Eq. (91)₂, the following expression is derived for α

$$\alpha = -\frac{\tilde{\mathbb{L}}_{0,1122} E_{11} + \tilde{\tau}_{0,22}}{E_{11} \left(\tilde{\mathbb{L}}_{0,2222} + \tilde{\mathbb{L}}_{0,2233}\right)},\tag{92}$$

and shows that parameter α only depends on $\mu_0^{(2)}$ and $\eta_{\varepsilon^p}^{(2)}$ through $\tilde{\mathbb{L}}_0$ and $\tilde{\tau}_0$. Introducing Eq. (92) into Eq. (90) shows that the macroscopic strain E only depends on the two unknowns of the nonlinear problem (82). Furthermore, the first and second-order moments $\overline{\epsilon_0^d}^{(2)}$ and $\langle \varepsilon_0^d : \varepsilon_0^d \rangle^{(2)}$ now depend on E because of Eqs. (72) and (73) and of Eq. (81), respectively. Therefore, the function $F_1(\mu_0^{(2)}, \eta_{\varepsilon^p}^{(2)})$ defined by Eq. (82)₁ also depends on the macroscopic strain. Since the latter only depends on $\mu_0^{(2)}$ and $\eta_{\varepsilon^p}^{(2)}$, finally F_1 still only depends on the two unknows $\mu_0^{(2)}$ and $\eta_{\varepsilon^p}^{(2)}$ of the nonlinear problem. A similar argument holds for the function F_2 defined by Eq. (82)₂ such that it becomes possible to derive the root of the nonlinear problem by the procedure *fsolve* and to compute the macroscopic tensile stress Σ_{11} by means of Eq. (91)₁ when the macroscopic strain $E_{11}(t)$ is imposed.

4.1.2. Case of ideally-plastic matrix

In this section we consider the composite material having an elastic ideallyplastic matrix as studied by Lahellec and Suquet [16] and defined by the following material parameters except that now the inclusion and matrix phases in our simulation are incompressible

Inclusion :
$$c^{(1)} = 0.17$$
, $E^{(1)} = 16.368 \,\text{GPa}$, $\nu^{(1)} = 0.4999$
Matrix : $E^{(2)} = 8.1846 \,\text{GPa}$, $\nu^{(2)} = 0.4999$, $\sigma_y^{(2)} = 100 \,\text{MPa}$. (93)

In what follows, predictions of the DIV approach are compared with both the RVP formulation developed by Lahellec and Suquet [16] and Fast Fourier Transform (FFT) simulations carried out in the same work on a RVE comprised of 50 spherical inclusions randomly distributed in the matrix. Fig. 4a depicts the overall response of the composite under isochoric cyclic extension while the evolutions of the average stresses in the matrix and inclusion phases are shown in Figs. 4b and 4c, respectively. Lastly, Fig. 4d illustrates the evolution of the stress fluctuations in the matrix.

On a whole, a very good agreement is observed between the predictions of the DIV and RVP formulations. When compared to full-field simulations, it is observed that the DIV approach, similarly to the RVP formulation, provides accurate predictions for the evolutions of both the macroscopic stress and the average stress within the matrix, even if the macroscopic response is slightly overestimated while the reverse is true for $\overline{\sigma_{33}}^{(2)}$. Moreover, both DIV and RVP approaches capture the slight Bauschinger effect observed on the macroscopic response. However, although the DIV and RVP approaches qualitatively reproduce the trends of the FFT simulations, they strongly overestimate the average stress within the inclusion as well as the stress fluctuations within the matrix. For the evolution of $\overline{\sigma_{33}}^{(1)}$, it is noted that the DIV approach during the plastic reloading fits better to the FFT simulations than the RVP approach. The reverse occurs if we consider the evolution of the stress fluctuations since the RVP formulation manages to reproduce the local minimum values of the FFT stress fluctuations at the beginning of the plastic reloadings ($t \sim 14, 5s$ and $t \sim 34, 5s$) unlike the DIV approach which predicts almost zero fluctuations in this part of the curve. Lastly, as can be seen in Figs. 4a and 4b, the slopes associated with the elastic regime are slightly different for the DIV and RVP formulations. This is simply due to the difference in Poisson's ratio used for the simulations, namely $\nu^{(1)} = \nu^{(2)} = 0.4999$ for DIV while $\nu^{(1)} = \nu^{(2)} = 0.3636$ for RVP.

At this stage, it is worth mentioning that, except for the elastic slope, the differences between both compressible (DIV) and incompressible (RVP and FFT) simulations are expected to be negligible or at least small since carried out on reinforced composites submitted to macroscopic loadings with zero (isochoric extension) or low stress (tensile loading) triaxiality as it is the case in our study. To ensure this point, FE simulations have been performed on two-phase periodic composites composed of spherical elastic particles embedded on a perfect cubic lattice in an elasto-plastic matrix, with or without hardening, submitted to a cyclic macroscopic isochoric extension and whose material properties are defined by Eq. (93), and by Eq. (94) or (96) in case of linear kinematic or isotropic hardening, respectively. Both compressible $\nu = 0.3636$ and incompressible $\nu = 0.499999$ cases have been considered. As expected, it is found that the difference between the compressible and incompressible evolutions of macroscopic and local responses during the plastic regime are negligible (less than 0.2%) for both the macroscopic axial stress and average axial stress within the matrix and small (less than 7%) for the average axial stress in the inclusion and the stress fluctuations within the matrix - which take into account all the components of the local deviatoric stress. Theses numerical observations justify the comparisons made on these macroscopic and local quantities between our DIV approach evaluated for incompressible composites and the RVP and FFT simulations evaluated for the same composites but with compressible phases.

As seen above, the DIV and RVP models are in a very close agreement on significant parts of the cyclic curves. A succinct theoretical comparison between both models can help to provide some explanations for this close agreement. Indeed, although both models rely on distinct LCCs, it is easily seen that they share some points in common such that the same definition of their respective secant viscosity (see Eq. (37)), the same evolution of the cumulative plastic strain p (see Eq. (38)₃) and the fact that both models satisfy the plastic yield criterion when applied to the second-order moment $\overline{\overline{\sigma - X}}^{(r)}$ (see Eq. (44)). These common features are mainly due to the fact that both DIV and RVP approaches make use of the variational procedure, two times for the DIV approach and one time for the RVP. Furthermore, although they rely on two different incremental variational principles, these principles are close since the one used by the RVP approach can in a first approximation be interpreted as a rate version of the one used by the DIV procedure and initially proposed by Lahellec and Suquet [13].

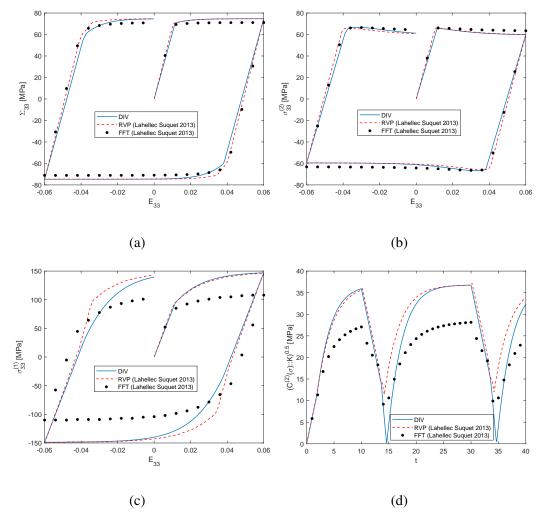


Figure 4: Elastically reinforced composite with an ideally-plastic matrix under radial loading (program 1, Fig 3). $c^{(1)} = 0.17$. (a) Macroscopic axial stress, (b) Average axial stress in the matrix, (c) Average axial stress in the inclusion, (d) Stress fluctuations in the matrix.

It should be noted that the comparisons reported in Fig. 4 have been carried out for an elastic contrast which is fairly small $E^{(1)}/E^{(2)} = 2$. In order to see the influence of this parameter on the macroscopic and local responses of the composite, additional simulations of the DIV model with elastic contrasts of 5, 10, 50 have been performed and compared with FE computations carried out on a periodic cubic cell made of a single spherical elastic inclusion embedded in an elastic ideally-plastic matrix. The numerical results reported in Figure 5 clearly show that the more the elastic contrast increases, the less the Bauschinger effect is captured by the DIV model. Furthermore, for high elastic contrast, it seems that the DIV approach fails to reproduce qualitatively the evolution of the stress fluctuations during the beginning of the plastic reloading.

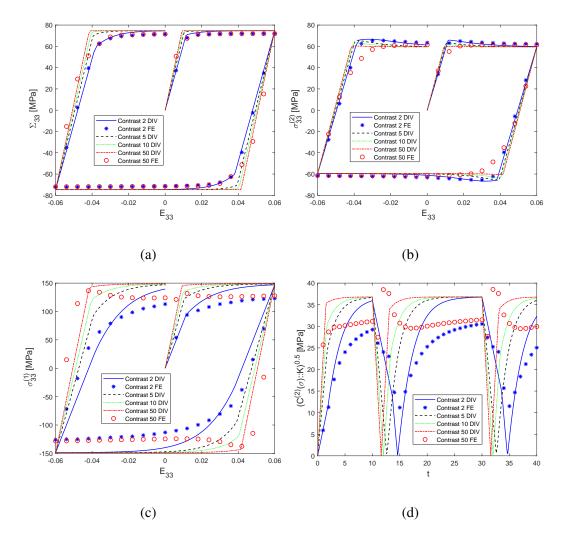


Figure 5: Elastically reinforced composite with an ideally-plastic matrix under macroscopic isochoric extension for several elastic contrasts, $E^{(1)}/E^{(2)} = 2$, 5, 10, 50. $c^{(1)} = 0.17$. (a) Macroscopic axial stress, (b) Average axial stress in the matrix, (c) Average axial stress in the inclusion, (d) Stress fluctuations in the matrix.

For the non-radial loading associated with program 2, we report in Fig. 6 the evolution of the macroscopic axial and shear stresses w.r.t. the time. It is observed that the DIV approach is in good agreement with the RVP approach and FFT simulations even if it always slightly overestimates (resp. underestimates) the FFT data for the macroscopic axial stress (resp. for the macroscopic shear stress).

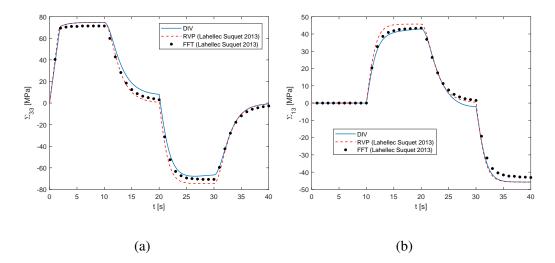


Figure 6: Elastically reinforced composite with an ideally-plastic matrix under non radial loading (program 2, Fig 3). $c^{(1)} = 0.17$, $E^{(1)}/E^{(2)} = 2$. (a) Macroscopic axial stress, (b) Macroscopic shear stress.

4.1.3. Matrix with linear kinematic hardening

We now consider an elasto-plastic matrix with a linear kinematic hardening characterized by the scalar $a^{(2)}$ introduced in Eq. (62). The composite parameters are the same as in Section 4.1.2 and the kinematic hardening parameter is set as in Lahellec and Suquet [16]

$$a^{(2)} = 300 \,\mathrm{MPa.}$$
 (94)

Predictions of the DIV approach are again compared with the FFT simulations carried out by Lahellec and Suquet [16] on a RVE comprised of 50 spherical inclusions randomly distributed in the matrix. For the case of a radial extension (program 1), Fig. 7 depicts the evolutions of the macroscopic axial strain, the average stresses over the phase as well as the stress fluctuations. The same trends

as those already obtained in Fig. 4 for the reinforced composite with an ideally elasto-plastic matrix are observed except the fact that the axial stress average in the matrix now exhibits a linear kinematic work-hardening. All comments made in the previous section for the reinforced composites with an ideally plastic matrix still hold for the linear kinematic hardening case except that now the DIV approach provides more accurate predictions of both the average stress in the inclusion and the matrix fluctuations than for an ideally-plastic matrix. The variations of the back-stress, depicted in Fig. 8, show that its average in the matrix is in good agreement with the FFT simulations. However, its fluctuations in the matrix are strongly overestimated - a shift of about 100% is observed - even if they qualitatively follow the same trends as the FFT simulations.

4.1.4. Matrix with isotropic hardening

We now consider an elastoplastic matrix with an isotropic hardening characterized by the power law

$$R^{(2)}(p) = \beta^{(2)} p^{\gamma^{(2)}}.$$
(95)

As a first illustration, we consider the reinforced composite dealt with by Lahellec and Suquet [16] whose material parameters are defined by Eq. (93) for the elastic properties of the phases and by the following parameters for the isotropic hardening

$$\beta^{(2)} = 100 \,\mathrm{MPa}, \quad \gamma^{(2)} = 0.4 \,.$$
(96)

First, we apply the radial macroscopic cyclic extension associated with program 1 (see Fig. 3a). For such a loading, Fig. 9 depicts the evolutions of both the axial effective stress and the average stresses in each phase as well as the stress fluctuations in the matrix for the DIV approach and for both the RVP formulation and FFT simulations computed [16]. We observe the same trends as those obtained in Fig. 4 for an elastic ideally plastic matrix except that now the axial stress average in the matrix exhibits an isotropic hardening. All comments made for the reinforced composites with an elastic ideally-plastic matrix still hold for the isotropic hardening case.

Fig. 10 depicts the evolutions of the macroscopic axial and shear stresses obtained for the non-radial loading associated with program 2 of Fig. 3b. It is observed that the DIV approach is in good agreement with the FFT simulations. However, the FFT data are always slightly overestimated for the macroscopic axial stress and underestimated for the macroscopic shear stress.

We now consider the Aluminium / Silicone Carbide Metal Matrix Composite (MMC) dealt with by Brassart et al. [6] for a cyclic tensile test and compare the

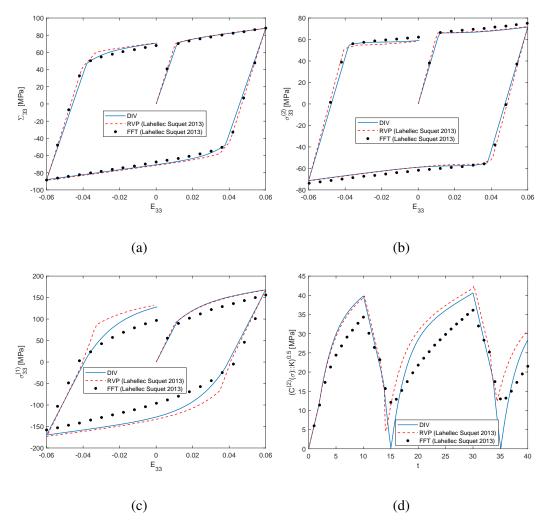


Figure 7: Elastically reinforced composite under radial loading (program 1, Fig 3). Case of an elasto-plastic matrix with linear kinematic hardening. $c^{(1)} = 0.17$. (a) Macroscopic axial stress, (b) Average axial stress in the matrix, (c) Average axial stress in the inclusion, (d) Stress fluctuations in the matrix.

DIV approach with the FE simulations carried out by these authors on a RVE made of 30 spherical inclusions randomly distributed in an elasto-plastic matrix with isotropic hardening. The material parameters associated with these simulations

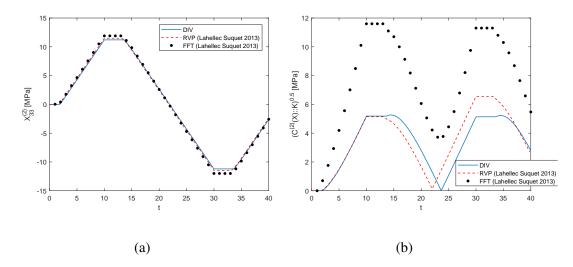


Figure 8: Elastically reinforced composite under radial loading (program 1, Fig 3). Case of an elasto-plastic matrix with linear kinematic hardening. $c^{(1)} = 0.17$. (a) Average of the back-stress in the matrix, (b) Back-stress fluctuations in the matrix.

are the following⁶

Inclusion :
$$c^{(1)} = 0.25$$
, $E^{(1)} = 200 \text{ GPa}$, $\nu^{(1)} = 0.2$
Matrix : $E^{(2)} = 75 \text{ GPa}$, $\nu^{(2)} = 0.3$, $\sigma_0^{(2)} = 75 \text{ MPa}$ (97)
 $\beta^{(2)} = 400 \text{ MPa}$, $\gamma^{(2)} = 0.4 \text{ or } 0.05$.

Fig. 11 depicts the evolution of the normalized effective tensile stress $\Sigma_{33}/\sigma_y^{(2)}$ w.r.t. the macroscopic strain E_{33} for the DIV approach and other MFH schemes of the literature: the variational model of Brassart et al. [6] which is based on a similar variational principle as the one described in section 2.2 and the RVP scheme of Lahellec and Suquet. When compared to the FE simulations, it is observed that the DIV approach as well as the other MFH schemes provide accurate estimates of the effective response. However, none of them manage to capture the slight Bauschinger effect noted for m = 0.05 unlike what is observed for the DIV and RVP formulations when applied to the reinforced composites considered in the previous applications.

⁶The results of the DIV approach are obtained for the same material parameters but associated as before with incompressible phases, i.e. $\nu^{(1)} = \nu^{(2)} = 0.4999$.

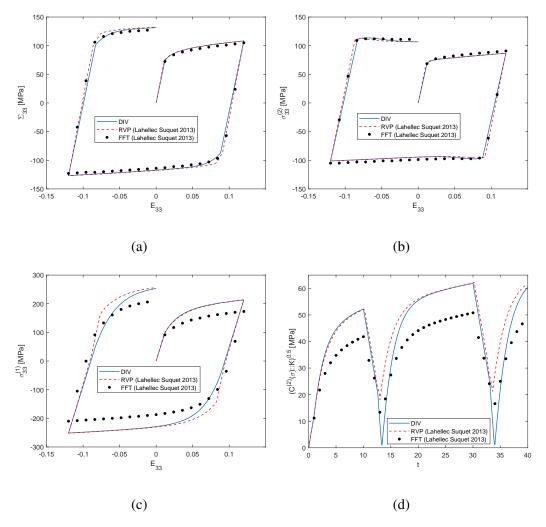


Figure 9: Elastically reinforced composite under radial loading (program 1, Fig 3a). Case of an elasto-plastic matrix with isotropic work-hardening. $c^{(1)} = 0.17$. (a) Macroscopic axial stress, (b) Average axial stress in the matrix, (c) Average axial stress in the inclusion, (d) Stress fluctuations in the matrix.

4.1.5. Discussion

It has been seen in the previous sections that both RVP and DIV formulations provide close and accurate predictions of the local and macroscopic responses. It would be interesting to try to determine the situations for which there is an advantage to use one or the other of these methods. The following remarks provide

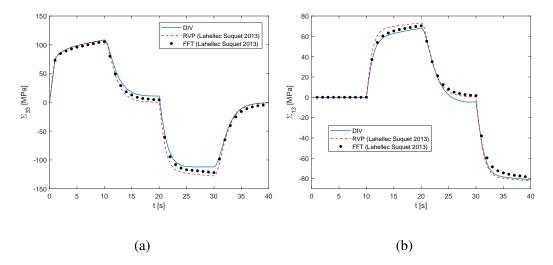


Figure 10: Elastically reinforced composite submitted to a non radial loading (program 2, Fig 3). Elasto-plastic matrix with isotropic work-hardening. $c^{(1)} = 0.17$. (a) Macroscopic axial stress, (b) Macroscopic shear stress.

some insight about this issue.

For compressible matrix, as reported in AppendixE, the DIV approach is not fully numerically stable since it encounters, at some scarce points, convergence problems due to a singularity of the function F_2 (see Eq. (82)₂ and Fig. E.18). This is not the case of the RVP approach which is numerically stable. For incompressible matrix, both the DIV and RVP approaches are numerically stable and both provide accurate results for elasto-plastic composites with or without local hardening. However, when the matrix exhibits kinematic hardening, it seems that the RVP approach is a bit less efficient numerically than the DIV procedure since the incorporation of the kinematic hardening within the RVP approach is made at the price of two supplementary unknowns $H_0^{(r)}$ and $X_n^{(r)}$ (see [16]) which increase the numerical cost of the method, unlike the DIV approach for which no supplementary unknown is required to handle the linear kinematic hardening.

4.1.6. Multiple cycles loadings

In this Section, we explore the predictions of the DIV model when several loading cycles are considered: program 1 on Fig. 3a is reproduced several times during the considered loading sequences. For that, we compute both the macroscopic and local responses of the reinforced composites considered in the previ-

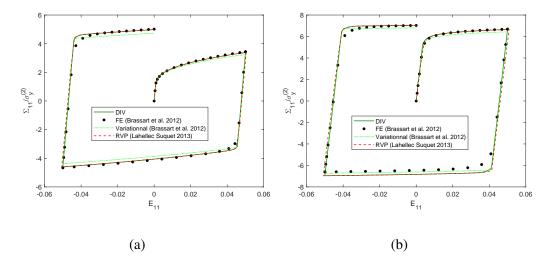


Figure 11: Metal Matrix Composite submitted to a cyclic tensile test. $c^{(1)} = 25\%$. Evolution of the macroscopic tensile stress. (a) $\gamma^{(2)} = 0.4$, (b) $\gamma^{(2)} = 0.05$.

ous sections and described by the material parameters of Eq. (93) for a elastic ideally-plastic matrix and Eq. (94) or (96) in case of linear kinematic or isotropic hardening, respectively. For an elastic ideally-plastic matrix or an elastoplastic matrix with linear kinematic hardening, it is found that the macroscopic and local responses are stabilized as soon as the first cyclic loading occurs. This is not the case for an elastoplastic matrix with isotropic hardening as it can be seen on Fig. 12 which reports for 10 cycles the evolution of the axial stress, the averages of the axial stress over the phase as well as the stress fluctuations in the matrix for both the DIV approach and FE periodic simulations. As in former sections, the FE simulations are carried out on a periodic cubic cell made of a single spherical elastic inclusion embedded in an elastic ideally-plastic matrix. On a whole, a close agreement is observed between the DIV approach and the FE simulations, especially for the macroscopic axial stress and for the average axial stress in the matrix. As observed on the macroscopic axial stress, the asymmetry characterising the Bauschinger effect increases continuously with the number of cycles, going from 24,64 Mpa for the first cycle to 40,6 Mpa for the tenth cycle. This evolution of the asymmetry characterising the Baushinger effect is accurately captured by the DIV approach. Lastly, it can be seen that the macroscopic and local responses tends to a limit cycle, thus showing that the DIV approach, in agreement with the FE simulations, predicts a plastic shakedown when the plastic matrix exhibits isotropic

hardening.

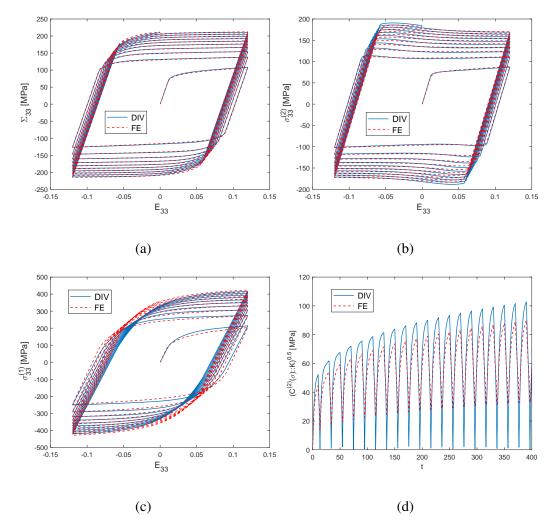


Figure 12: Elastically reinforced composite submitted to 10 cycle radial loadings (program 1, Fig 3a). Case of an elasto-plastic matrix with isotropic work-hardening. $c^{(1)} = 0.17$. (a) Macroscopic axial stress, (b) Average axial stress in the matrix, (c) Average axial stress in the inclusion, (d) Stress fluctuations in the matrix.

4.2. Combined isotropic and linear kinematic hardening

This section provides new data for composites made of spherical linear elastic particles randomly distributed in an elastoplastic matrix with combined linear kinematic and isotropic hardening. The DIV approach is compared to FE simulations that we carried out on one eight of a three dimensional periodic cubic cell made of a centered inclusion surrounded by the matrix. Conditions of symmetry and periodicity are applied on this cell. The FE simulations are performed with the software Cast3M which makes use of the following isotropic hardening law

$$R(p) = \left(R_{max} - \sigma_y^{(2)}\right) \left(1 - e^{-\beta p}\right).$$
(98)

The material parameters of the composites are set by Eq. (93) for the elastic properties and by the following equation for the linear kinematic and isotropic hardening

$$R_{max} = 2.1 \,\text{GPa}, \ \beta = 0.26, \ a^{(2)} = 100 \,\text{MPa}.$$
 (99)

The reinforced composite is subjected to a cyclic macroscopic isochoric extension (see program 1 of Fig.3). The results are reported in Fig.13 which depicts the variations of the effective axial stress, the average axial stresses over the phase as well as the stress fluctuations in the matrix. It is observed that the DIV macroscopic response is in good agreement with the FE simulations and captures well the Baushinger effect during the second plastic loading ($E_{33} \approx 0.085$). However, the DIV model fails to accurately reproduce the slope characterizing the work-hardening zones and for this reason underestimates the effective stress with a maximum error of about 3%. The average stress in the matrix obtained for the DIV approach is in very close agreement with the FE simulations except at the beginning of the third plastic loading ($E_{33} \approx -0.075$) where it fails to reproduce the Baushinger effect. The variation of the average stress in the inclusion derived by the DIV formulation qualitatively exhibits the same trends as the one observed for the macroscopic response. However the shift between the slopes which characterize the work-hardening zones becomes much more significant than for the effective response. This result was predictable. Indeed, since the average stress in the matrix is accurately evaluated by the DIV approach, the slight shift observed for the macroscopic response between the slopes which characterize the work-hardening zones should be strongly amplified in the inclusion for low volume fractions. This shift is probably due to the anisotropy of the problem to be solved by FE since the geometry of the unit cell is cubic unlike the microstructure addressed by the DIV approach which is assumed isotropic by the use of the Hashin and Shrikman isotropic estimate. If we now turn to the evolution of the stress fluctuations, it is observed that they are in close agreement with the FE simulations unlike it was the case for the previous composites considered in this study - i.e. made of either an ideally-plastic matrix or an elasto-plastic matrix with linear kinematic or isotropic hardening - for which only the trends of the FFT simulations were qualitatively but not quantitatively reproduced by the DIV approach. Of course, this statement holds for the whole cyclic loading except during the transition from the elastic regime to the plastic one ($t \approx 14s$ and $t \approx 37s$) for which the stress fluctuations obtained by the DIV approach are again close to zero.

5. Conclusion

This study is based on the incremental variational procedure initially proposed by Lahellec and Suquet [13] to predict the effective behavior of dissipative composites. Recently, in order to evaluate the effective behavior of elasto-viscoplastic composites without hardening as well as their field statistics, Agoras et al. [1] proposed an alternative formulation to the modified incremental variational principles introduced by Lahellec and Suquet [16]. In the present paper, we extend the work of Agoras et al. [1] to the context of an elasto-plastic matrix with combined isotropic and linear kinematic hardening. Furthermore, the proposed extension is established in primal form (based on $w(\varepsilon)$ and $\varphi(\dot{\alpha})$) while a dual formulation was considered in Agoras et al. [1]. To this end, similarly to the work of Agoras et al. [1] the variational procedure of Ponte Castañeda [21] is applied two times: first, to linearize the nonlinear phase behaviour, including hardening, and to approximate the local and effective behaviors of the nonlinear composite by those of a LCC with intraphase heterogeneous polarization. The second application of the variational procedure allows to determine the behavior of the LCC with intraphase heterogenous polarization by making use of another LCC with homogeneous polarization whose material coefficients are derived by the stationarity conditions induced by the second application of the variational procedure. This approach is applied to elastically reinforced two phases isotropic composites and results in a system of three nonlinear equations with three unknowns which is numerically solved by using the Levenberg Marquardt algorithm.

The DIV approach has been first applied to three different composites, made of either an ideally plastic matrix or an elastoplastic matrix with linear kinematic or isotropic hardening submitted to two different loading histories corresponding to a proportional cyclic macroscopic isochoric extension and a non-radial loading, respectively. The predictions of the DIV approach have been compared to the results obtained by the RVP approach and FFT simulations [16]. On a whole, for all the composites considered a good agreement between the DIV and RVP

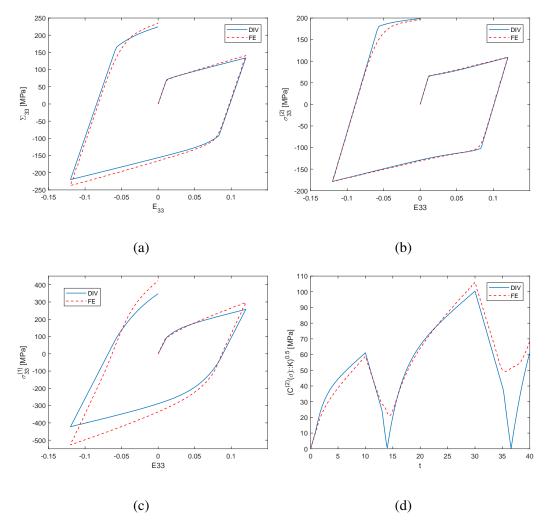


Figure 13: Elastically reinforced composite made of an elasto-plastic matrix with combined linear kinematic and isotropic work-hardening. $c^{(1)} = 0.17$. Radial isochoric macroscopic extension (program 1, Fig 3). (a) Macroscopic axial stress, (b) Average axial stress in the matrix, (c) Average axial stress in the inclusion, (d) Stress fluctuations in the matrix.

formulations and the FFT simulations is obtained both at the macroscopic and local scales. In particular, the Bauschinger effect is well reproduced when the elastic contrast between the phases is not too large. However, the DIV approach needs to be improved since the average stress in the inclusion is overestimated as well as the stress fluctuations in the matrix which in addition show some significant deviations from the numerically simulated data at the beginning of the plastic reloading. For that, it might be appropriate to use more accurate linearization schemes than the variational procedure such as the recent partially or fully stationary second-order estimates of Ponte Castañeda [25, 26].

Then, as in Brassart et al. [6] simulations for a tensile cyclic loading applied on a elastically reinforced metal matrix composite have been carried out and show a good agreement between the DIV approach and both their FE simulations and incremental variational homogenization scheme.

Finally, new data on elastically reinforced composites either with combined isotropic and linear kinematic hardening or submitted to several loading cycles have been proposed. On a whole, a good agreement is observed between the DIV approach and the FE simulations we carried out, even if the evolution of the average stress in the inclusion needs probably to be improved. Since it is now possible to assess accurately the effective behavior as well as the field statistics of elasto-plastic composites with combined isotropic and linear kinematic hardening, a natural continuation of this study would consist to tackle the case of nonlinear kinematic hardening. Such a work is now in progress.

Acknowledgements

The authors gratefully thank N. Lahellec and P. Suquet for having kindly provided them their numerical data obtained with both their RVP model and full-field FFT simulations for comparison purposes.

AppendixA. Proof of Eq. (39)

We detail here the stationarity conditions of $\langle J_L \rangle$ w.r.t. $\boldsymbol{\alpha} = (\boldsymbol{\varepsilon}^{\boldsymbol{p}}, p)$ under the N constraints $\langle h(\boldsymbol{\alpha}) \rangle^{(r)} \leq 0$ for $r \in \{1, ..., N\}$. For that, we explore the following particular variation of the field $\boldsymbol{\alpha}$ about an arbitrary starting point $\boldsymbol{\alpha}_0$

$$\tilde{\boldsymbol{\alpha}}(\tau) - \boldsymbol{\alpha}_{\mathbf{0}} = \dot{\boldsymbol{\alpha}}\tau, \tag{A.1}$$

where $\dot{\alpha}$ is an arbitrary field and τ a scalar. The stationary of $\langle J_L(\alpha) \rangle$ w.r.t. the field α requires then the stationary of the quantity $\langle J_L(\tilde{\alpha}(\tau)) \rangle$ w.r.t. the scalar τ , under the same N constraints, which reads

$$\operatorname{stat}_{\tau/\langle h(\tilde{\boldsymbol{\alpha}}(\tau))\rangle^{(r)} \leq 0} \left\langle J_L\left(\tilde{\boldsymbol{\alpha}}(\tau)\right) \right\rangle.$$
(A.2)

The quantity τ being a scalar, we can use the classical KKT optimality conditions to solve the optimization problem (A.2), such that

$$\forall r \in \{1, ..., N\} \begin{cases} \frac{d}{d\tau} \langle J_L(\tilde{\boldsymbol{\alpha}}(\tau)) \rangle + \sum_{r=1}^N \lambda^{(r)} \frac{d}{d\tau} \langle h(\tilde{\boldsymbol{\alpha}}(\tau)) \rangle^{(r)} = 0\\ \lambda^{(r)} \langle h(\tilde{\boldsymbol{\alpha}}(\tau)) \rangle^{(r)} = 0\\ \lambda^{(r)} \ge 0, \quad \langle h(\tilde{\boldsymbol{\alpha}}(\tau)) \rangle^{(r)} \le 0, \end{cases}$$
(A.3)

Taking into account that domains Ω and $\Omega^{(r)}$ are fixed - and therefore that the derivative of the integral is equal to the integral of the derivative - and making use of the chain-rule, Eq. (A.3)₁ rewrites as

$$\sum_{r=1}^{N} \left\langle \left(c^{(r)} \partial J_L(\tilde{\boldsymbol{\alpha}}) + \lambda^{(r)} \partial h(\tilde{\boldsymbol{\alpha}}) \right) : \dot{\boldsymbol{\alpha}} \right\rangle^{(r)} = 0, \tag{A.4}$$

where ∂ denotes the variation w.r.t. $\alpha = (\varepsilon^p, p)$. Since Eq. (A.4) holds for arbitrary $\dot{\alpha}$, one gets

$$\forall r \in \{1, ..., N\}, \quad c^{(r)} \partial J_L(\tilde{\boldsymbol{\alpha}}(\underline{x})) + \lambda^{(r)} \partial h(\tilde{\boldsymbol{\alpha}}(\underline{x})) = 0, \quad \forall \underline{x} \in \Omega^{(r)}.$$
(A.5)

Making use of the variable change $\lambda^{(r)} = c^{(r)}\lambda^{(r)\prime}$ and choosing $\tilde{\alpha} = \alpha$, we obtain the stationarity conditions (39).

AppendixB. Determination of expression (52) for the effective thermoelastic energy $\tilde{w}_L(E)$

Let us introduce the function $V^{(r)}$ defined as

$$V^{(r)}\left(\underline{x}, \mathbb{L}_{0}^{(r)}, \boldsymbol{\tau}_{0}^{(r)}, f_{0}^{(r)}\right) = \operatorname{stat}_{\boldsymbol{e}} \left[w_{L}^{(r)}(\underline{x}, \boldsymbol{e}) - w_{0}^{(r)}(\boldsymbol{e})\right].$$
(B.1)

The stationarity is achieved for $\hat{e}_{0}^{(r)}(\underline{x})$ given by

$$\hat{\boldsymbol{e}}_{0}^{(r)}(\underline{x}) = -\left(\Delta \mathbb{L}^{(r)}\right)^{-1} : \Delta \boldsymbol{\tau}^{(r)}(\underline{x}), \tag{B.2}$$

with $\Delta \tau^{(r)}(\underline{x}) = \tau_L^{(r)}(\underline{x}) - \tau_0^{(r)}$. By considering the above result, function $V^{(r)}$ can be rewritten as

$$V^{(r)}\left(\underline{x}, \mathbb{L}_{0}^{(r)}, \boldsymbol{\tau}_{0}^{(r)}, f_{0}^{(r)}\right) = -\frac{1}{2}\Delta\boldsymbol{\tau}^{(r)}(\underline{x}) : \left(\Delta\mathbb{L}^{(r)}\right)^{-1} : \Delta\boldsymbol{\tau}^{(r)}(\underline{x}) + \frac{1}{2}\Delta f^{(r)}(\underline{x}),$$
(B.3)

with $\Delta f^{(r)}(\underline{x}) = f_L^{(r)}(\underline{x}) - f_0^{(r)}$. Then, $w_L^{(r)}$ given by Eq. (50) is approached by

$$w_L^{(r)}(\underline{x}, \boldsymbol{\varepsilon}) \approx w_0^{(r)}(\boldsymbol{\varepsilon}) + V^{(r)}\left(\underline{x}, \mathbb{L}_0^{(r)}, \boldsymbol{\tau}_0^{(r)}, f_0^{(r)}\right).$$
(B.4)

Note that this approximation is a lower (resp. upper) bound for $\mathbb{L}_0^{(r)}$ satisfying $\Delta \mathbb{L}^{(r)} \ge 0$ (resp. $\Delta \mathbb{L}^{(r)} \le 0$). The effective behaviour is therefore given by

$$\tilde{w}_L(\boldsymbol{E}) \approx \tilde{w}_0(\boldsymbol{E}) + \sum_{r=1}^N c^{(r)} \left\langle V^{(r)} \left(., \mathbb{L}_0^{(r)}, \boldsymbol{\tau}_0^{(r)}, f_0^{(r)} \right) \right\rangle^{(r)},$$
(B.5)

with $\tilde{w}_0(\boldsymbol{E})$ being defined by Eq. (53). Similarly to Agoras et al. [1], the obtained estimate is then optimized w.r.t. $\mathbb{L}_0^{(r)}$, $\boldsymbol{\tau}_0^{(r)}$ and $f_0^{(r)}$ such that we finally obtain Eq. (52)

AppendixC. Derivative of \mathbb{A}^{-1}

Let \mathbb{A} be a fourth-order tensor. In this appendix, we seek to demonstrate the following identity

$$\frac{\partial \mathbb{A}^{-1}}{\partial \mathbb{A}} = -\left(\mathbb{A}^{-1} \otimes \mathbb{A}^{-1}\right). \tag{C.1}$$

First,

$$\frac{\partial (\mathbb{A} : \mathbb{A}^{-1})}{\partial \mathbb{A}} = \frac{\partial \mathbb{I}_4}{\partial \mathbb{A}} = 0, \tag{C.2}$$

where \mathbb{I}_4 denotes the symetric fourth-order identity tensor. Moreover

$$\frac{\partial (\mathbb{A} : \mathbb{A}^{-1})}{\partial \mathbb{A}} = \frac{\partial \mathbb{A}}{\partial \mathbb{A}} : \mathbb{A}^{-1} + \mathbb{A} : \frac{\partial \mathbb{A}^{-1}}{\partial \mathbb{A}} = \mathbb{I}_8 : \mathbb{A}^{-1} + \mathbb{A} : \frac{\partial \mathbb{A}^{-1}}{\partial \mathbb{A}}, \qquad (C.3)$$

where \mathbb{I}_8 is the eighth-order identity tensor defined as $\mathbb{I}_8 = \mathbb{I}_4 \otimes \mathbb{I}_4$. By double contracting on the left Eq. (C.3) with \mathbb{A}^{-1} we get

$$\left(\mathbb{A}^{-1}:\mathbb{I}_{4}\right)\otimes\left(\mathbb{I}_{4}:\mathbb{A}^{-1}\right)+\mathbb{I}_{4}:\frac{\partial\,\mathbb{A}^{-1}}{\partial\,\mathbb{A}}=0.$$
(C.4)

Noting that $\mathbb{I}_4 : \mathbb{B} = \mathbb{B}$ for any eighth-order tensor \mathbb{B} , we have

$$\frac{\partial \mathbb{A}^{-1}}{\partial \mathbb{A}} = -\left(\mathbb{A}^{-1} \otimes \mathbb{A}^{-1}\right). \tag{C.5}$$

AppendixD. Effective behavior and field statistics for thermo-elastic linear composites

Let us consider a N-phase thermoelastic composite whose per-phase freeenergy is given by

$$w_0^{(r)}(\varepsilon) = \frac{1}{2} \varepsilon \colon C_0^{(r)} \colon \varepsilon + \tau_0^{(r)} \colon \varepsilon + \frac{1}{2} f_0^{(r)}.$$
 (D.1)

According to Willis [30], its effective free-energy reads

$$\tilde{w}_{0}(\bar{\varepsilon}) = \frac{1}{2} \mathbf{E} : \tilde{L}_{0} : \mathbf{E} + \tilde{\tau}_{0} : \mathbf{E} + \frac{1}{2} \tilde{f}_{0}, \quad \text{where} \quad \begin{cases} \tilde{L}_{0} = \langle L_{0} \rangle + \sum_{r=1}^{N-1} c^{(r)} \left(L_{0}^{(r)} - L_{0}^{(N)} \right) : \left(A_{0}^{(r)} - I \right) \\ \tilde{\tau}_{0} = \langle \tau_{0} \rangle + \sum_{r=1}^{N-1} c^{(r)} \left(A_{0}^{(r)} - I \right)^{T} : \left(\tau_{0}^{(r)} - \tau_{0}^{(N)} \right) \\ \tilde{f}_{0} = \langle f_{0} \rangle + \sum_{r=1}^{N-1} c^{(r)} \left(\tau_{0}^{(r)} - \tau_{0}^{(N)} \right) : a_{0}^{(r)}. \end{cases}$$
(D.2)

In Eq. (D.2), the fourth-order $A_0^{(r)}$ and second-order $a_0^{(r)}$ tensors denote the classical strain localization tensors. As shown for instance [23], the first and second-order moments of the strain over the phase can be obtained by the following relations

$$\bar{\varepsilon}^{(r)} = A_0^{(r)} : \bar{\varepsilon} + a_0^{(r)}, \qquad \langle \varepsilon \otimes \varepsilon \rangle^{(r)} = \frac{2}{c^{(r)}} \frac{\partial \tilde{w}_0}{\partial L_0^{(r)}}.$$
 (D.3)

For a two-phase composite (N=2), the fourth-order localization tensors associated to the Hashin and Shtrikman estimates used in the numerical applications are given by

$$A_0^{(1)} = \left(I + c^{(2)} P_0^{(2)} \colon \Delta L_0\right)^{-1}, \qquad A_0^{(2)} = \frac{1}{c^{(2)}} \left(I - c^{(1)} A_0^{(1)}\right), \qquad (D.4)$$

where subscripts (1) and (2) denote the inclusion and matrix phases, respectively, and $\Delta L_0 = L_0^{(1)} - L_0^{(2)}$. In this study, the microstructural tensor $P_0^{(2)}$ corresponds

to the classical Hill's tensor associated with the matrix phase for an isotropic distribution of spherical inclusions. For isotropic composites $\mathbb{L}_0^{(r)} = 3k_0^{(r)}\mathbb{J} + 2\mu_0^{(r)}\mathbb{K}$, it is classically given by

$$\mathbb{P}_{0}^{(2)} = \frac{\alpha_{0}^{(2)}}{3k_{0}^{(2)}}\mathbb{I} + \frac{\beta_{0}^{(2)}}{2\mu_{0}^{(2)}}\mathbb{K}, \text{ with } \alpha_{0}^{(2)} = \frac{3k_{0}^{(2)}}{3k_{0}^{(2)} + \mu_{0}^{(2)}}, \quad \beta_{0}^{(2)} = \frac{6\left(k_{0}^{(2)} + 2\mu_{0}^{(2)}\right)}{5\left(3k_{0}^{(2)} + 4\mu_{0}^{(2)}\right)}.$$
(D.5)

The second-order localization tensors are then determined by the Levin's relation

$$a_0^{(1)} = \frac{1}{c^{(1)}} \Delta L_0^{-1} \colon \left(\tilde{L}_0 - \langle L_0 \rangle \right) \colon \Delta L_0^{-1} \colon \left(\tau_0^{(1)} - \tau_0^{(2)} \right), \qquad a_0^{(2)} = -\frac{c^{(1)}}{c^{(2)}} a_0^{(1)}, \tag{D.6}$$

since the effective elastic modulus \tilde{L}_0 associated with the Hashin and Shtrikman estimate is easily derived from Eqs. (D.2)₁ and (D.4)₁.

AppendixE. Multiple solutions

To well understand the consequences induced by the non uniqueness issue raised in Section 3.4.3 (see Eq. (87)) and to define a strategy allowing to choose the appropriate root, we consider here the simplest situation which corresponds to the case of an elastic ideally-plastic matrix. For that, simulations are carried out on the same elastically reinforced composite considered in Section 4.1.2 and submitted to a cyclic isochoric macroscopic extension. As shown in Fig. E.14 which depicts the macroscopic response, a non physical jump is observed around $E_{33} \approx 0$. The same jump also appears for the first and second-order moments of the stress over the phase, and for the stress fluctuations in the matrix. This jump is due to the non uniqueness of the root of the equation $F_1\left(\mu_0^{(2)}, \eta_{\varepsilon^p}^{(2)}\right) = 0$ with F_1 defined by (82)₁. In fact, it is numerically observed that the function F_1 has several roots w.r.t variable $\mu_0^{(2)}$ at fixed $\eta_{\varepsilon^p}^{(2)}$: two as expected for composites with incompressible phases (see Eq. (87)) but even four for compressible composites.

Case of incompressible composites.

Let us first focus on composites with incompressible phases. For this kind of material, it has been numerically observed that the function F_1 has always two solutions as illustrated by Fig. E.15 which displays the variations of the function F_1 w.r.t. $\mu_0^{(2)}$ for fixed $\eta_{\varepsilon^p}^{(2)}$ at the value E_{33} corresponding to the jump (see Fig.

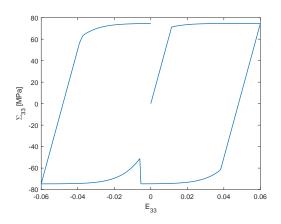


Figure E.14: Elastically reinforced composite with an elastic ideally-plastic matrix. Macroscopic isochoric extension. $c^{(1)} = 0.17$. Variation of the macroscopic axial stress without selection of the appropriate root.

E.14). In order to get rid of the jump observed in Fig. E.14, we need to select the appropriate root. For that, we add in the algorithm the following constraints

$$\frac{\Sigma_{33}(t_{n+1}) - \Sigma_{33}(t_n)}{E_{33}(t_{n+1}) - E_{33}(t_n)} \ge 0 \quad \text{and} \quad \frac{\overline{\sigma}_{33}^{(1)}(t_{n+1}) - \overline{\sigma}_{33}^{(1)}(t_n)}{E_{33}(t_{n+1}) - E_{33}(t_n)} \ge 0, \qquad (E.1)$$

which allow to enforce the continuity of both the macroscopic stress and the stress average over the matrix, and therefore to check if the root provided by the procedure *fsolve* of matlab is the appropriate one. If constraints (E.1) are satisfied, we can go the next time step. If not, we have to determine the other root of F_1 since the root initially provided by *fsolve* is not the good one. For that, we simply change the value of the starting point associated with the variable $\mu_0^{(2)}$ which is required by the procedure *fsolve*.

As shown in Fig. E.16, this correction of the algorithm yields good results since the evolution of the macroscopic stress is now regular with no jump occurrence as before. Moreover, the additional numerical computing cost induced by this correction is weak: around 3s for a total computational time of 20s.

Case of compressible composites.

We now consider the case of compressible composites. For that, we applied the DIV approach to the same composite considered in the previous paragraph - that is

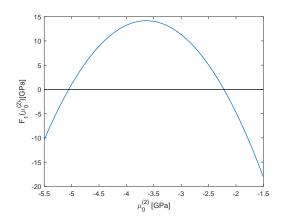


Figure E.15: Elastically reinforced incompressible composite with an elastic ideally-plastic matrix. Macroscopic isochoric extension. $c^{(1)} = 0.17$. Evolution of the function F_1 w.r.t. $\mu_0^{(2)}$ at the point corresponding to the jump observed on Fig. E.14.

the elastically reinforced composite with an elastic ideally-plastic matrix defined by the set of material parameters (93) - except that now the Poisson's ratios of the phase are given by $\nu^{(1)} = \nu^{(2)} = 0.3636$. The loading is still a cyclic isochoric macroscopic extension. It is numerically observed that the solution of equation $F_1\left(\mu_0^{(2)},\eta_{\varepsilon^p}^{(2)}\right) = 0$ defined by (82)₁ has now four roots at each time step. This is illustrated by Fig. E.17 which shows the variations of this function w.r.t. $\mu_0^{(2)}$ for fixed $\eta_{\varepsilon^p}^{(2)}$ at time t = 20s corresponding to $E_{33} = 0$. The determination of the appropriate root becomes more difficult because of the occurence of four roots. To obtain the appropriate one, the same constraints (E.1) than the ones presented for incompressible composites are used. When these constraints are not satisfied by the solution initially provided by the procedure *fsolve*, we now have to determine the three other remaining roots and check which of them satisfies constraints (E.1). To determine the three remaining roots, we make use of a dichotomy method which, together with constraints (E.1), allow us in most of the cases to obtain the appropriate root. However, for some scarce points the algorithm fails to determine the appropriate root. This occurs because the function F_2 (see also Eq. (82)₂) presents for compressible composites a singularity, as illustrated on Fig. E.18 which reports the evolution of this function w.r.t. $\mu_0^{(2)}$ for fixed $\eta_{\varepsilon^p}^{(2)}$ at time t = 20scorresponding to $E_{33} = 0$. The analytical expression of F_2 suggests that the singularity is probably generated by a pole. However, for the time being, we did

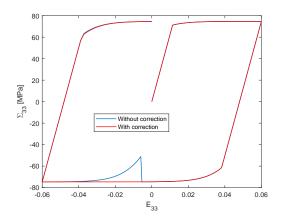


Figure E.16: Elastically reinforced incompressible composite with an elastic ideally-plastic matrix. Macroscopic isochoric extension. $c^{(1)} = 0.17$. Evolution of the macroscopic axial stress with and without correction in the algorithm.

not manage to remove it.

- M. Agoras, R. Avazmohammadi, P. Ponte Castañeda, Incremental variational procedure for elasto-viscoplastic composites and application to polymer- and metal-matrix composites reinforced by spheroidal elastic particles, International Journal of Solids and Structures 97-98 (2016) 668–686.
- [2] N. Bilger, F. Auslender, M. Bornert, R. Masson, New bounds and estimates for porous media with rigid perfectly plastic matrix, Comptes Rendus Mécanique 330 (2002) 127–132.
- [3] J. Boudet, F. Auslender, M. Bornert, Y. Lapusta, An incremental variational formulation for the prediction of the effective work-hardening behavior and field statistics of elasto-(visco)plastic composites, International Journal of Solids and Structures 83 (2016) 90–133.
- [4] G. J. Dvorak, Transformation field analysis of inelastic composite materials, Proc. R. Soc. Lond. A437 (1992) 311–327.
- [5] L. Brassart, L. Stainier, I. Doghri, L. Delannay, A variational formulation for the incremental homogenization of elasto-plastic composites, J. Mech. Phys. Solids 59 (2011) 2455–2475.

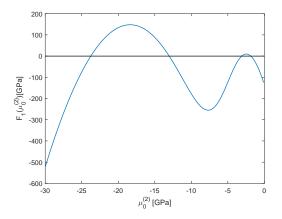


Figure E.17: Elastically reinforced compressible composite with an elastic ideally-plastic matrix submitted to a cyclic isochoric macroscopic extension. $c^{(1)} = 0.17$. Evolution of function F_1 w.r.t. $\mu_0^{(2)}$ for fixed $\eta_{e^p}^{(2)}$ at time t = 20s.

- [6] L. Brassart, L. Stainier, I. Doghri, L. Delannay, Homogenization of elasto-(visco) plastic composites based on an incremental variational principle, International Journal of Plasticity 36 (2012) 86–112.
- [7] C. Carstensen, Numerical analysis of the primal problem of elastoplasticity with hardening, Numer. Math. 82 (1999) 577–597.
- [8] B. Halphen, Q. Nguyen, Sut les matériaux standard généralisés, Journal de Mécanique 14 (1975) 39–63.
- [9] M. Idiart, H. Moulinec, P. Ponte Castañeda, P. Suquet, Macroscopic behavior and field fluctuations in viscoplastic composites: second-order estimates versus full-field simulations, Journal of the Mechanics and Physics of Solids 54 (2006) 1029–1063.
- [10] M. Idiart, P. Ponte Castañeda, Field statistics in nonlinear composites I, Proceeding of the Royal Society A 348 (2007) 101–127.
- [11] P. Ladeveze, Mécanique non linéaire des structures: nouvelle approche et méthodes de calcul non incrémentales, Hermès, 1996.
- [12] N. Lahellec, P. Suquet, Effective behavior of linear viscoelastic composites: a time-integration approach, International Journal of Solids and Structures 44 (2006) 507–529.

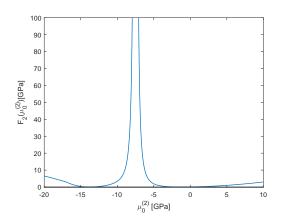


Figure E.18: Elastically reinforced compressible composite with an elastic ideally-plastic matrix submitted to a cyclic isochoric macroscopic extension. $c^{(1)} = 0.17$. Evolution of function F_2 w.r.t. $\mu_0^{(2)}$ for fixed $\eta_{e^p}^{(2)}$ at time t = 20s.

- [13] N. Lahellec, P. Suquet, On the effective behavior of nonlinear inelastic composites: I. Incremental variational principles, Journal of the Mechanics and Physics of Solids 55 (2007) 1932–1963.
- [14] N. Lahellec, P. Suquet, On the effective behavior of nonlinear inelastic composites: II A second-order procedure, Journal of the Mechanics and Physics of Solids 55 (2007) 1964–1992.
- [15] N. Lahellec, P. Ponte Castañeda, P. Suquet, Variational estimates for the effective response and field statistics in thermoelastic composites with intraphase property fluctuations, Proceeding of the Royal Society A 447 (2011) 2224–2246.
- [16] N. Lahellec, P. Suquet, Effective response and field statistics in elast-plastic and elasto-viscoplastic composites under radial and non radial loading, International Journal of Plasticity 42 (2013) 1–30.
- [17] P. Mialon, Eléments d'analyse et de résolution numérique des relations de l'élasto-plasticité., EDF: Bulletin de la Direction des études et recherches. Série C, Mathématiques, informatique 3 (1986) 57–89.
- [18] J. C. Michel, P. Suquet, Nonuniform transformation field analysis, International Journal of Solids and Structures 40 (2003) 6937–6955.

- [19] G. W. Milton, The Theory of Composites, Cambridge University Press, 2002.
- [20] M. Ortiz, L. Stainier, The variational formulation of viscoplastic constitutive updates, Computer Methods in Applied Mechanics and Engineering 171 (1999) 419–444.
- [21] P. Ponte Castañeda, The effective mechanical properties of nonlinear isotropic composites, Journal of the Mechanics and Physics of Solids 39 (1991) 45–71.
- [22] P. Ponte Castañeda, New variational principles in plasticity and their application to composite materials, Journal of the Mechanics and Physics of Solids 40 (1992) 1757–1788.
- [23] P. Ponte Castañeda, P. Suquet, Nonlinear composites, Advances in Applied Mechanics 34 (1998) 171–302.
- [24] P. Ponte Castañeda, J. R. Willis, Variational second-order estimates for nonlinear composites, Proceeding of the Royal Society A 445 (1999) 1799– 1811.
- [25] P. Ponte Castañeda, Second-order homogenization estimates for nonlinear composites incorporating field fluctuations: I-theory, Journal of the Mechanics and Physics of Solids 50 (2002) 737–757.
- [26] P. Ponte Castañeda, Stationary variational estimates for the effective response and field fluctuations in nonlinear composites, Journal of the Mechanics and Physics of Solids 96 (2016) 660–682.
- [27] P. Suquet, Overall potentials and extremal surfaces of power law or ideally plastic materials, Journal of the Mechanics and Physics of Solids 41 (1993) 981–1002.
- [28] P. Suquet, Overall properties of nonlinear composites: a modified secant moduli theory and its link with ponte castañeda's nonlinear variational procedure, Comptes Rendus de l'Académie des Sciences de Paris, série IIb 320 (1995) 563–571.
- [29] D. Talbot, J. R. Willis, Variational principles for inhomogeneous nonlinear media, Journal of Applied Mathematics 35 (1985) 39–54.

- [30] J. R. Willis, Variational and related methods for the overall properties of composites, Advanced in Applied Mechanics 21 (1981) 1–78.
- [31] J. R. Willis, The structure of overall constitutive relations for a class of nonlinear composites, Journal Applied Mathematics 43 (1989) 231–242.
- [32] L. Wu, L. Noels, L. Adam, I. Doghri, A combined incremental-secant meanfield homogenization scheme with per-phase residual strains for elastoplastic composites, Int. J. Plasticity 51 (2013) 80–102.
- [33] L. Wu, L. Adam, I. Doghri, L. Noels, An incremental-secant mean-field homogenization method with second statistical moments for elasto-viscoplastic composite materials, Mechanics of Materials 114 (2017) 180–200.