

#### Present and future impact of atmospheric deposition on the structure and functioning of plankton communities in the Mediterranean Sea (Peacetime project)

Frédéric Gazeau, Cécile Guieu

#### ▶ To cite this version:

Frédéric Gazeau, Cécile Guieu. Present and future impact of atmospheric deposition on the structure and functioning of plankton communities in the Mediterranean Sea (Peacetime project). Future Oceans2 IMBeR Open Science Conference, Jun 2019, Brest, France. hal-03957216

#### HAL Id: hal-03957216 https://hal.science/hal-03957216v1

Submitted on 26 Jan 2023

**HAL** is a multi-disciplinary open access archive for the deposit and dissemination of scientific research documents, whether they are published or not. The documents may come from teaching and research institutions in France or abroad, or from public or private research centers.

L'archive ouverte pluridisciplinaire **HAL**, est destinée au dépôt et à la diffusion de documents scientifiques de niveau recherche, publiés ou non, émanant des établissements d'enseignement et de recherche français ou étrangers, des laboratoires publics ou privés.



# PROCESS STUDIES AT THE AIR-SEA INTERFACE AFTER DUST DEPOSITION IN THE MEDITERRANEAN SEA

F. Gazeau<sup>1</sup>, C. Guieu<sup>1</sup> and the Peacetime minicosm team\*

Present and future impact of atmospheric deposition on the structure and functioning of plankton communities in the Mediterranean Sea (Peacetime project)











## Overall objective

The PEACETIME project aimed at extensively studying and parameterizing the chain of processes occurring in the Mediterranean Sea after dust deposition and to put them in perspective of on-going environmental changes.



### Material and methods

The R/V « Pourquoi Pas? »

Actualized at 13–06–2017 13h41m

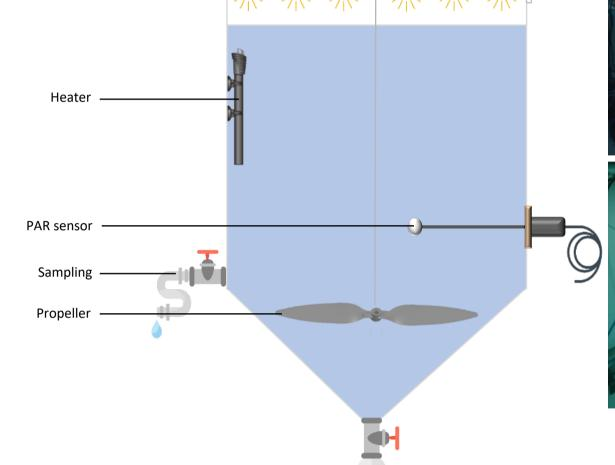
Map of the transect performed during the Peacetime cruise. Stations where minicosm

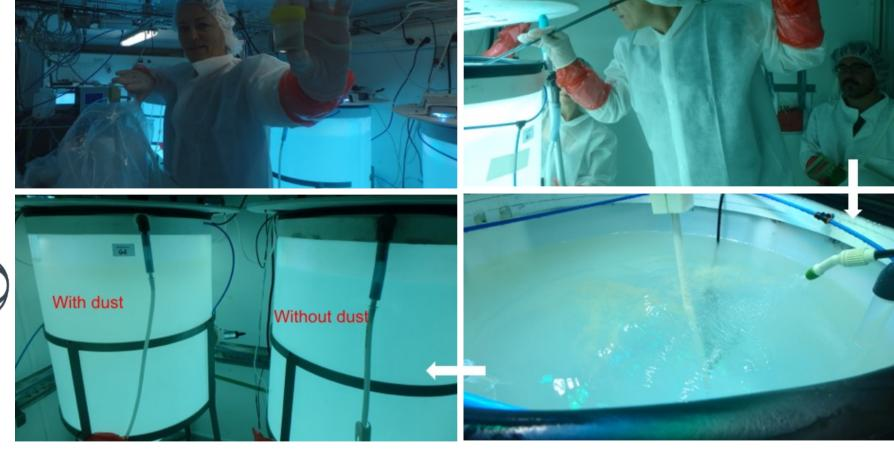
During a cruise on board of the R/V "Pourquoi Pas?" in May/June 2017 (oligotrophic season), 3 experiments in minicosms were conducted with surface water collected in the Tyrrhenian Sea, Ionian Sea and close to the Balearic islands. The evolution of chemical and

biological stocks as well as processes were followed during 3-4 days.

## 6 minicosms

- C1, C2: Control
- D1, D2: Dust enrichment
- G1, G2: Dust enrichment under future conditions
   pH 0.3, temperature + 3 °C



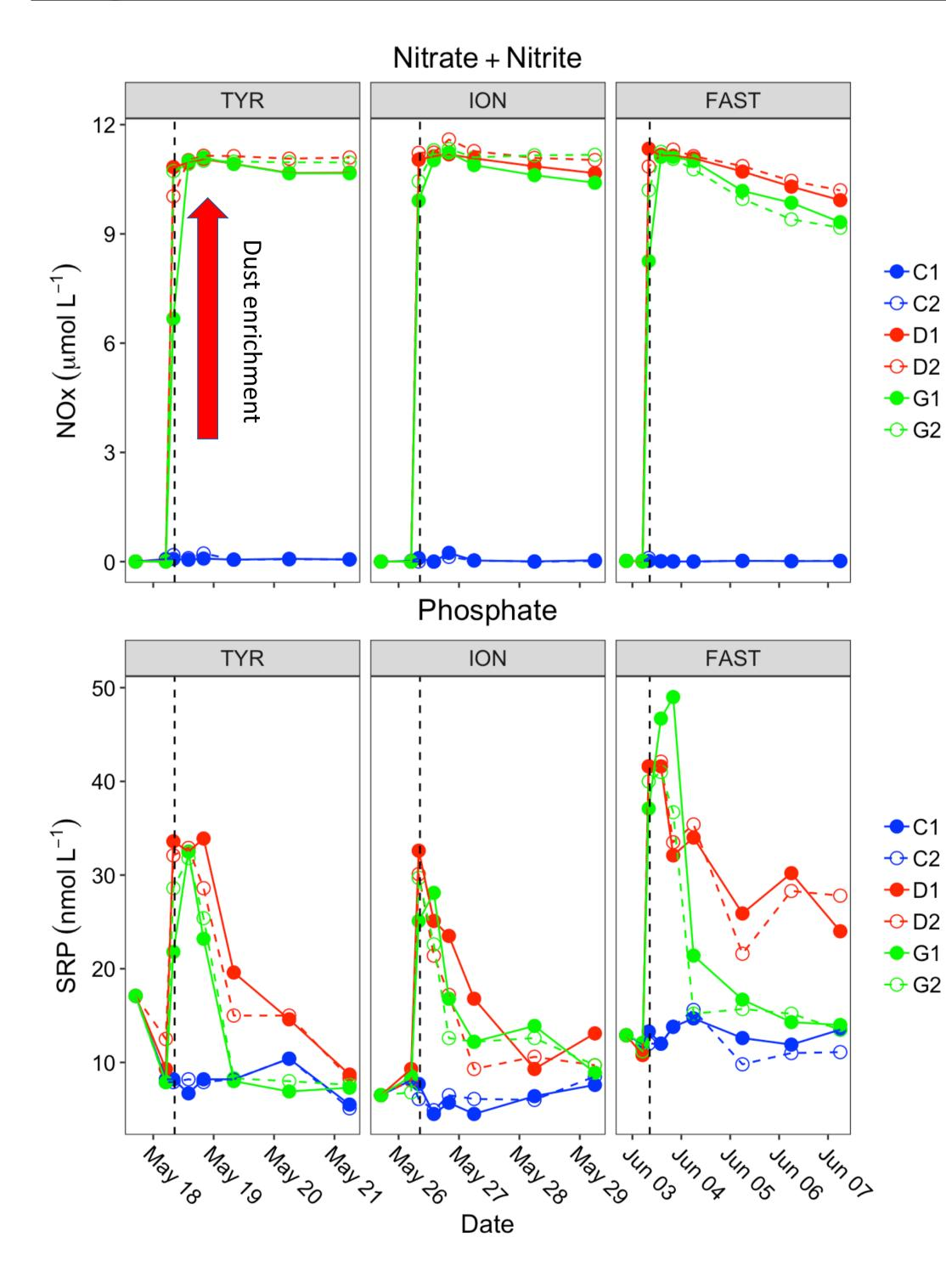


Six experimental tanks (300 L, see scheme on the left) in which the irradiance spectrum and intensity can be finely controlled were installed in a temperature-controlled container. Dust enrichment (10 g m<sup>-2</sup>) was performed in four tanks. The experimental protocol included the analysis of an extensive number of biogeochemical parameters and processes. Three experiments of 72 h were conducted at stations TYR, ION and FAST (see map). The last experiment at station FAST was extended to 4 days.

## PEACETIME Project

experiments were conducted are highlighted with a red star.

### Few selected results



## Heterotrophic prokaryotes Total Chlorophyll a **FAST** TYR ION FAST **→**C1 **-** C2 **→**D1 Pico – Eukaryotes Nano – Eukaryotes ION FAST TYR TYR FAST

### Acknowledgements

We would like to thank the crew of the R/V « Pourquoi pas? », J.M. Grisoni, G. De Liège, F. Louis, D. Delhommeau and E. Tanguy for the development of the minicosms and D. Lefèvre for the seawater pumping system.

\*The team was composed of S. Alliouane, C. Stolpe and J. Uitz (LOV, France), K. Djaoudi, J. Guittoneau, S. Guasco, S. Helias Nunige, E. Pulido-Villena and F. Van Wambeke (MIO, France), A.-C. Baudoux and E. Bigeard (AD2M, France), I. Obernosterer (LOMIC, France), C. Ridame (LOCEAN, France), M. Bloss, A. Nicosia and K. Sellegri (LaMP, France), E. Marañon and M. Pérez Lorenzo (Univ. Vigo, Spain), A. Engeland B. Zaencker (GEOMAR, Germany), J. Dinasquet (Scripps, USA), N. Haëntjens (Univ. Maine, USA)

Overall, clear impacts of dust enrichment and warming/acidification on the plankton community

Conclusions

 However, important differences among stations were highlighted and were related to the initial composition and physiological/functional state of the investigated community

Watch out for the joint Special Issue in Biogeosciences/Atmospheric Chemistry and Physics

<sup>1</sup>Laboratoire d'Océanographie de Villefranche (CNRS/SU, UMR7093), France. Email: <u>f.gazeau@obs-vlfr.fr</u>; <u>c.guieu@obs-vlfr.fr</u> http://peacetime-project.org











