

# Novel ultrahard extended hexagonal C10, C14 and C18 allotropes with mixed sp2/sp3 hybridizations: Crystal chemistry and ab initio investigations

Samir Matar, Volker Eyert, Vladimir Solozhenko

#### ▶ To cite this version:

Samir Matar, Volker Eyert, Vladimir Solozhenko. Novel ultrahard extended hexagonal C10, C14 and C18 allotropes with mixed sp2/sp3 hybridizations: Crystal chemistry and ab initio investigations. Journal of Carbon Research, 2023, 9 (1), pp.11. 10.3390/c9010011. hal-03947749

HAL Id: hal-03947749

https://hal.science/hal-03947749

Submitted on 20 Jan 2023

**HAL** is a multi-disciplinary open access archive for the deposit and dissemination of scientific research documents, whether they are published or not. The documents may come from teaching and research institutions in France or abroad, or from public or private research centers.

L'archive ouverte pluridisciplinaire **HAL**, est destinée au dépôt et à la diffusion de documents scientifiques de niveau recherche, publiés ou non, émanant des établissements d'enseignement et de recherche français ou étrangers, des laboratoires publics ou privés.

Novel ultrahard extended hexagonal  $C_{10}$ ,  $C_{14}$  and  $C_{18}$  allotropes with mixed  $sp^2/sp^3$  hybridizations: Crystal chemistry and ab initio investigations.

Samir F. Matar, <sup>1</sup> Volker Eyert <sup>2</sup> and Vladimir L. Solozhenko <sup>3,\*</sup>

#### **ABSTRACT**

Based on 4H, 6H and 8H diamond polytypes, novel extended lattice allotropes  $C_{10}$ ,  $C_{14}$  and  $C_{18}$  characterized by mixed  $sp^3/sp^2$  carbon hybridizations were devised based on crystal chemistry rationale and first principles calculations of the ground state structures and energy derived properties: mechanical, dynamic (phonons), and electronic band structure. The novel allotropes were found increasingly cohesive along the series with cohesive energy values approaching those of diamond polytypes. Regarding mechanical properties,  $C_{10}$ ,  $C_{14}$ , and  $C_{18}$  were found ultrahard with Vickers hardness slightly below that of diamond. All of them are dynamically stable with positive phonon frequencies reaching maxima higher than in diamond due to the stretching modes of C=C=C linear units. The electronic band structures expectedly reveal the insulating character of all three diamond polytypes, and conductive character for the hybrid allotropes. From the analysis of the bands crossing the Fermi level, a nesting Fermi surface was identified, allowing us to predict potential superconductive properties.

**Keywords:** diamond; polytypes; hardness; phonons; electron structure; hybridization; DFT

<sup>&</sup>lt;sup>1</sup> Lebanese German University (LGU), Sahel Alma, Jounieh, Lebanon

https://orcid.org/0000-0001-5419-358X

<sup>&</sup>lt;sup>2</sup> Materials Design SARL, 92120 Montrouge, France

https://orcid.org/0000-0003-4281-1592

<sup>&</sup>lt;sup>3</sup> LSPM-CNRS, Université Sorbonne Paris Nord, 93430 Villetaneuse, France

bttps://orcid.org/0000-0002-0881-9761

<sup>\*</sup> Corresponding author (vladimir.solozhenko@univ-paris13.fr)

#### Introduction

Diamond is mainly known in the cubic form (space group Fd-3m); a less common form is hexagonal one (space group P63/mmc) called lonsdaleite. Such structures are also adopted by silicon carbide SiC known to crystallize in different structures called polytypes. This appellation pertains to the stacking of layers generically named A/B/C: AB in 2H (2 layers; hexagonal system), ABC in 3C (3 layers; cubic system), ABCB in 4H (4 layers; hexagonal system), ABCACB 6H (6 layers; hexagonal system) [1]. Si and C are isoelectronic regarding the external valence shell, and diamond possesses similar polytypes such as best known 3C and 2H. The closeness of electronic structures, and despite the larger size of Si compared to C, nanostructured diamond polytypes were epitaxially grown on silicon [2]. Other diamond polytypes (4H, 8H and 9R; R for rhombohedral) were identified with calculated X-ray diffraction data published by Ownby et al. [3]. Later, first-principles studies of diamond polytypes were performed by Wen et al. [4] indicating the absence of phase transitions between them.

In 3C and 2H diamond polytypes, the carbon hybridization is purely tetrahedral sp<sup>3</sup>, characterizing ultrahard large band gap insulating electronic systems. The electronic structure properties can be modified by introducing trigonal C(sp<sup>2</sup>). Indeed, recent works showed that nanodiamonds with sp<sup>2</sup>/sp<sup>3</sup> mixed carbon hybridization play an important role in the design of advanced electronic materials [5]. Zhai *et al.* showed progress in electrochemistry of hybrid diamond/sp<sup>2</sup>-C nanostructures [6]. As for other carbon hybridizations, mixed sp<sup>3</sup>-sp<sup>1</sup> were recently identified in superhard "yne-diamond" categorized as semi-metallic [7].

In this context, a model  $sp^3/sp^2$   $C_5$  was proposed as simplest hybrid form with 3  $C(sp^3)$  and 2  $C(sp^2)$  atoms per unit cell characterized by ultrahardness close to that diamond and semimetallic electronic structure due to the presence of  $C(sp^2)$  [8]. The purpose of present work was to show the effects of introducing small amounts of  $sp^2$  carbon into 4H, 6H and 8H diamond polytypes leading to increasingly extended  $C(sp^3)/C(sp^2)$  networks exhibiting smaller amounts of trigonal carbon. The investigations were based on crystal chemistry and first principles calculations within the well-established quantum mechanics framework of the density functional theory DFT [9,10].

#### 2. Brief presentation of the computational framework

The methodology was developed in the former works (cf. [8] and therein cited papers). Summarizing the essentials, the search for the ground state structures with minimal energies was carried out with unconstrained geometry optimizations using DFT-based plane-wave Vienna Ab initio Simulation Package (VASP) [11] with energy cutoff of 500 eV. The program uses projector augmented wave (PAW) method for atomic potentials [12]. Within

DFT, the effects of exchange and correlation were treated using generalized gradient approximation (GGA) scheme [13].

The relaxation of the atoms onto ground state geometry was done applying a conjugate-gradient algorithm [14]. Blöchl tetrahedron method [15] with corrections according to Methfessel-Paxton scheme [16] were applied for geometry optimization and energy calculations respectively. A special k-point sampling [17] was used to calculate the Brillouin-zone (BZ) integrals. For better reliability, the optimization of the structural parameters was carried out along with successive self-consistent cycles with increasing Brillouin zone mesh up to  $k_x = 22$ ,  $k_y = 22$ ,  $k_z = 4$  until the forces on atoms were less than 0.02 eV/Å and the stress components below  $0.003 \text{ eV/Å}^3$ .

Investigation of the mechanical properties was based on the calculations of the elastic properties determined by performing finite distortions of the lattice and deriving the elastic constants from the strain-stress relationship. The calculated elastic constants  $C_{ij}$  were then used to obtain the bulk (B) and the shear (G) moduli via Voigt's [18] averaging method based on a uniform strain. Besides the mechanical properties, the dynamic stability was determined from the calculated phonon spectra. They are illustrated with phonon band structures obtained using the "Phonopy" code [19]. The structure representations were obtained by the VESTA visualization software [20]. For assessing the electronic properties, the band structures were obtained by the all-electron augmented spherical wave method (ASW) [21] using the GGA functional [13] and similar Brillouin zone meshes as for VASP calculations.

#### 3. Crystal chemistry results

The three diamond polytypes 4H (C<sub>8</sub>), 6H (C<sub>12</sub>) and 8H (C<sub>16</sub>), where H stands for hexagonal (space group *P*6<sub>3</sub>/*mmc*, No. 194), are shown in Fig. 1 in two representations: ball-and-stick (left) and tetrahedral stacking (right). C<sub>8</sub>, C<sub>12</sub> and C<sub>16</sub> are respectively characterized by 4 layers (ABAA'), 6 layers (ABCC'B'A'), and 8 layers (ABCBACC'A') of *C4* tetrahedra. Such tetrahedral representations allow better illustration of the layers in primed letters A' and C' designating upside-down tetrahedra of the A and C regular layers.

Introducing trigonal sp<sup>2</sup> carbon was done through the occupation of 2a Wyckoff position with two carbon atoms at 0,0,0 and  $0,0,\frac{1}{2}$  in 4H and 8H polymorphs, and 2b Wyckoff position with two carbon atoms at  $0,0,\frac{1}{4}$  and  $0,0,-\frac{1}{4}$  in 6H polytype. Since these carbon atoms bring  $C(sp^2)$  into the crystal structure, they are labeled 'trig' (trigonal), and  $C_{10}$ ,  $C_{14}$ ,  $C_{18}$  structures are labeled 'hybrid' (Table 1). The resulting structural templates as well as the pristine polytypes were submitted to full geometry relaxation leading to energy ground state structures. Fully relaxed  $C_{10}$ ,  $C_{14}$  and  $C_{18}$  structures are shown in Fig. 2. In the tetrahedral representations, they are characterized by 4 layers ABAB for hybrid  $C_{10}$ , 7 layers ABB'CBB'A' for hybrid  $C_{14}$ , and

8 layers ABB'CC'DD'A' for hybrid C<sub>18</sub>, respectively. However, the observed less compact stacking from spacing of the tetrahedral layers compared to pristine structures allows one to expect different physical properties such as larger compressibility as shown in next sections, on one hand, and different crystal fingerprint versus SiC (or ZnS) polytypes, on the other hand.

In Table 1a giving the resulting structural properties, the calculated values for pristine 4H and 8H polytypes (in parentheses) show good agreement with literature, thus providing reliability to the calculational framework (plane waves) and the GGA. In all polytypes there is a unique interatomic distance of  $\sim$ 1.54 Å characteristic for diamond. From the total energy, the atom averaged cohesive energy values are obtained from subtracting the atomic energy of single isolated carbon (-6.6 eV in the present work), and all polytypes possess the same magnitude of  $E_{coh}/atom = -2.49$  eV also characterizing diamond.

Turning to hybrid  $C_{10}$ ,  $C_{14}$  and  $C_{18}$ , there is a significant change in the lattice parameters and atomic positions. The resulting large increase of the unit cell volumes is consistent with less compact crystal structures (Fig. 2). Beside interatomic  $C(sp^3)$  characterizing the pristine polytypes, there is now a shorter bond  $d\{C(tet)-C(trig)\}=1.46$  Å due to the presence of  $C(sp^2)$ . The atom averaged cohesive energy of hybrid allotropes is lower, but, interestingly, there is an increase in  $E_{coh}$ /atom values along the series with a closer value of hybrid  $C_{18}$  to polytype 8H, illustrating the effect of smaller  $sp^2/sp^3$  ratio. Consequently, it can be assumed that  $C(sp^3)$  networks with small amount of  $C(sp^2)$  in extended hybrid allotropes  $C_{10}$ ,  $C_{14}$  and  $C_{18}$  are models capable to approach diamond nanostructures, with better results with the latter. All three allotropes' structures were deposited on CCDC (Cambridge Crystallographic Data Center) data base.

#### 4. Charge density

Further qualitative illustration of the different types of carbon hybridization (sp<sup>3</sup> and sp<sup>2</sup>) is obtained from the charge density projections shown by yellow volumes in Fig. 3. In  $C_8$ ,  $C_{12}$  and  $C_{16}$  diamond polytypes (Figs. 3a, 3c, 3e, respectively), the sp<sup>3</sup> hybridization is clearly observed as expected from the only presence of C(tet), with the yellow volumes taking the shape of a tetrahedron; and alike diamond all three polytypes are perfectly covalent.

Large changes are observed in hybrid  $C_{10}$ ,  $C_{14}$  and  $C_{18}$  (Figs. 3b, 3d, 3f). Besides the C(tet) tetrahedral charge density, there appear continuous charge density along vertically arranged C=C=C fragments due to the inserted C(trig). In all three subfigures the charge density is no more localized as in covalent polytypes, but rather continuously distributed. Thus, we are dealing with decrease in covalence from diamond polytypes to hybrid  $C_{10}$ ,  $C_{14}$  and  $C_{18}$ . Such observation will be further illustrated with the electronic band structures.

#### 4. Mechanical properties from elastic constants

For assessing the mechanical characteristics, calculations of elastic properties were carried out by performing finite distortions of the lattice. The elastic constants  $C_{ij}$  were then derived from the strain-stress relationship in the large-scale statistically isotropic material approximation. Subsequently,  $C_{ij}$  were used to calculate the bulk (B) and shear (G) moduli by averaging using Voigt's method [18]. The calculated sets of elastic constants are given in Table 2.

All  $C_{ij}$  values are positive, and their combinations obey rules pertaining to the mechanical stability of the chemical system:  $C_{11} > C_{12}$ ,  $C_{11}C_{33} > C_{13}^2$  and  $(C_{11}+C_{12})$   $C_{33} > 2C_{13}^2$ . The equations providing bulk  $B_V$  and shear  $G_V$  moduli are as follows for the hexagonal system:

$$B_{V} = 1/9 \{2(C_{11} + C_{12}) + 4C_{13} + C_{33}\}$$
  
 $G_{V} = 1/30 \{C_{11} + C_{12} + 2C_{33} - 4C_{13} + 12C_{44} + 6(C_{11} - C_{12})\}$ 

Diamond polytypes  $C_8$ ,  $C_{12}$  and  $C_{16}$  have largest  $B_V$  and  $G_V$ , close to the accepted values for diamond ( $B_V = 445$  GPa and  $G_V = 550$  GPa [22]). Regarding hybrid  $C_{10}$ ,  $C_{14}$  and  $C_{18}$ , large  $B_V$  and  $G_V$  are obtained, but they are smaller than those of pristine diamond polytypes. The larger moduli observed for  $C_{18}$  versus  $C_{10}$  can be attributed to the lower C(trig)/C(tet), which leads to a mechanical behavior close to that of diamond.

Vickers hardness ( $H_V$ ) of carbon allotropes was predicted using four modern theoretical models [23-26]. The thermodynamic model [23] is based on thermodynamic properties and crystal structure, empirical Mazhnik-Oganov [24] and Chen-Niu [25] models use the elastic properties, and Lyakhov-Oganov approach [26] considers topology of the crystal structure, strength of covalent bonding, degree of ionicity and directionality. The fracture toughness ( $K_{Ic}$ ) was evaluated using Mazhnik-Oganov model [24]. Tables 3,4 present the hardness values calculated using all four models, as well as other mechanical properties such as bulk (B), shear (G) and Young's (E) moduli, the Poisson's ratio (V) and fracture toughness ( $K_{Ic}$ ).

Table 3 shows that X-ray density  $\rho$  systematically decreases in the  $C_{18}-C_{14}-C_{10}$  row of hybrid allotropes, while pristine 4H, 6H and 8H polytypes have expected diamond density. Obviously, the introduction of additional trigonal carbon atoms leads to the formation of less dense phases. The similar trend is observed for bulk moduli of hybrid allotropes calculated in the framework of the thermodynamic model (see Table 3).

As is was shown earlier [27], in the particular case of ultrahard compounds of light elements the thermodynamic model shows surprising agreement with available experimental data. Moreover, its use is preferable in the case of dense hybrid carbon allotropes, for which Lyakhov-Oganov model usually gives underestimated hardness values whereas the empirical

models are not reliable. As it follows from Table 3, Vickers hardness of all three polytypes ( $H_V = 97$  GPa) is close to that of diamond, while hardness of hybrids is expectedly lower (94 GPa for  $C_{18}$  and  $C_{14}$ , and 92 GPa for  $C_{10}$ ). Other used models of hardness show similar trends between diamond polytypes and hybrids with respect to hardness, Young's modulus, Poisson's ratio and fracture toughness. Concomitantly, E, v and  $K_{Ic}$  of all hybrids were found smaller than calculated for diamond polytypes. Thus, all phase under study have exceptional mechanical properties and can be considered as prospective ultrahard phases [29].

#### 5. Dynamic properties from the phonons

Further confirmation of phase stability can be obtained from the phonon band structures, which are shown in Fig. 4 for 4H, 6H and 8H diamond polytypes and the novel  $C_{10}$ ,  $C_{14}$  and  $C_{18}$  allotropes. along the high-symmetry lines of the hexagonal Brillouin zone provided in Fig. 4g as a guide for the eye. The vertical axis shows the frequencies given in units of terahertz (THz). Since no negative frequency magnitudes are observed, expectedly for diamond polytypes, as well as for hybrid carbon allotropes, all structures should be considered as dynamically stable. There are 3N-3 optical modes found at higher energy than three acoustic modes that start from zero energy ( $\omega = 0$ ) at the  $\Gamma$ -point, the center of the Brillouin Zone, up to a few Terahertz. They correspond to the lattice rigid translation modes of the crystal (two transverse and one longitudinal). Flat bands (no band dispersion) that can be observed in hybrid carbon allotropes correspond to the aligned C-C-C fragments. The remaining bands correspond to the optical modes. They culminate at  $\omega \sim 40$  THz in  $C_{8}$ ,  $C_{12}$  and  $C_{16}$ , the magnitude observed for diamond by Raman spectroscopy [30], and  $\omega \sim 42$  THz in  $C_{10}$ ,  $C_{14}$  and  $C_{18}$  with flat bands corresponding to antisymmetric C-C-C stretching as recently observed in allene (propadiene) molecule and tetragonal  $C_{6}$  [31].

#### 6. Electronic band structures and density of states

The electronic band structures shown in Fig. 5 along the high-symmetry lines of the hexagonal Brillouin zone were obtained using the ASW method [21] and calculated crystal parameters (Tables 1a,b). For diamond-like insulating  $C_8$ ,  $C_{12}$  and  $C_{16}$ , the energy levels are referred to the top of the valence band (VB),  $E_V$ . As a specific character of diamond, the band gap is indirect along  $k_z$  between  $\Gamma_{VB}$  and  $Z_{CB}$  with a magnitude close to 5 eV.

Oppositely, hybrid  $C_{10}$ ,  $C_{14}$  and  $C_{18}$  behave as metals with the energy zero at the Fermi level  $E_F$ .  $E_F$  is crossed with dispersed four bands due to the 2p electrons of the trigonally coordinated carbon atoms. This feature was subsequently analyzed by calculating the four corresponding Fermi surfaces (FS) of  $C_{18}$  hybrid allotrope shown in Fig. 6a. While confirming the almost perfect two-dimensional nature of this allotrope, the Fermi surface

(especially the hexagonal ring in the center of the displayed FS) reveals a strong tendency towards nesting, which is also obvious from the metallic bands in the band structure, that cross the Fermi energy almost halfway between the  $\Gamma$ -point and the M-point. Hypothesizing that doubling of the in-plane cell vectors would bring the Fermi surface close to the boundaries of the hexagonal Brillouin zone and may induce a charge density wave and a concomitant lattice instability or pave the wave to a superconducting phase [32,33], further calculations were done with  $2\times2\times1$  cell of  $C_{14}$  allotrope presenting less atoms than  $C_{18}$ . The corresponding FS presented in Fig. 6b shows similar features of nesting as in Fig. 6a, but FS is closer to the BZ borders due to the supercell construction. The observed results stress further the hypothesis of potential superconducting behavior with 2D character generalized to all three hybrid allotropes.

#### 7. Conclusions

The purpose of this work was to propose model carbon allotropes based on 4H, 6H and 8H diamond polytypes, modified through crystal chemistry rationale by the introduction of trigonal ( $\rm sp^2$ ) carbon, thus creating mixed  $\rm C(\rm sp^3)/\rm C(\rm sp^2)$  hybridizations in  $\rm C_{10}$ ,  $\rm C_{14}$  and  $\rm C_{18}$  hybrid allotropes. DFT calculations allowed us to identify the hybrid forms as cohesive and stable both mechanically and dynamically, with very high hardness approaching that of diamond. The electronic band structures revealed metallic-like behavior due to the trigonal carbons with nested Fermi surfaces indicative of potential superconductivity.

#### **REFERENCES**

- [1] Comprehensive Semiconductor Science and Technology. Reference work. Editors-in-Chief: Pallab Bhattacharya, Roberto Fornari and Hiroshi Kamimura Copyright © 2011 Elsevier.
- [2] Ownby, P.D.; Yang, X.; Liu, J. Calculated X-ray diffraction data for diamond polytypes. *J. Am. Ceram. Soc.* **1992**, 75, 1876-1883.
- [3] Lifshitz, Y;, Duan, X.F.; Shang, N.G.; Li, Q.; Wan, L.; Bello, I.; Lee, S.T. Epitaxial diamond polytypes on silicon. *Nature* **2001**, *412*, 404.
- [4] Wen, B; Zhao, J.; Bucknum, M.J.; Yao, P.; Li, T. First-principles studies of diamond polytypes. *Diam. Relat. Mater.* **2008**, *17*, 356-364.
- [5] Lin, Y.; Sun, X.; Su, D.S.; Centi, G.; Perathoner, S. Catalysis by hybrid sp<sup>2</sup>/sp<sup>3</sup> nanodiamonds and their role in the design of advanced nanocarbon materials. *Chem. Soc. Rev.* **2018**, *47*, 8438-8473.
- [6] Zhai, Z.; Huang, N.; Jiang, X. Progress in electrochemistry of hybrid diamond/sp<sup>2</sup>-C nanostructures. *Curr. Opin. Electrochem.* **2022**, *32*, 100884.
- [7] Hu, M.; Huang, Q.; Zhao, Z.; Xu, B.; Yu, D.; He, J. Superhard and high-strength yne-diamond semimetals. *Diam. Relat. Mater.* **2014**, *46*, 15-20.
- [8] Matar, S.F. C<sub>5</sub> as simplest ultrahard allotrope with mixed sp<sup>2</sup>/sp<sup>3</sup> carbon hybridizations from first principles. arXiv preprint (<u>arXiv:2210.04210</u>).
- [9] Hohenberg, P.; Kohn, W. Inhomogeneous electron gas. *Phys. Rev. B* 1964, *136*, 864-871.
- [10] Kohn, W.; Sham, L.J. Self-consistent equations including exchange and correlation effects. *Phys. Rev. A* **1965**, *140*, 1133-1138.
- [11] Kresse, G.; Furthmüller, J. Efficient iterative schemes for ab initio total-energy calculations using a plane-wave basis set. *Phys. Rev. B* **1996**, *54*, 11169.
- [12] Blöchl, P.E. Projector augmented wave method. *Phys. Rev. B* **1994**, *50*, 17953-17979.
- [13] Perdew, J.; Burke, K.; Ernzerhof, M. The Generalized Gradient Approximation made simple. *Phys. Rev. Lett.* **1996**, *77*, 3865-3868.
- [14] Press, W.H.; Flannery, B.P.; Teukolsky, S.A.; Vetterling, W.T. Numerical Recipes, 2<sup>nd</sup> ed. Cambridge University Press: New York, USA, 1986.
- [15] Blöchl, P.E.; Jepsen, O.; Anderson, O.K. Improved tetrahedron method for Brillouin-zone integrations. *Phys. Rev. B* **1994**, *49*, 16223-16233.

- [16] Methfessel, M.; Paxton, A.T. High-precision sampling for Brillouin-zone integration in metals. *Phys. Rev. B* **1989**, *40*, 3616-3621.
- [17] Monkhorst, H.J.; Pack, J.D. Special k-points for Brillouin zone integration. *Phys. Rev.* B 1976, 13, 5188-5192.
- [18] Voigt, W. Über die Beziehung zwischen den beiden Elasticitätsconstanten isotroper Körper. *Annal. Phys.* **1889**, *274*, 573-587.
- [19] Togo, A.; Tanaka, I. First principles phonon calculations in materials science. *Scr. Mater.* **2015** *108*, 1-5.
- [20] Momma, K.; Izumi, F. VESTA 3 for three-dimensional visualization of crystal, volumetric and morphology data. *J. Appl. Crystallogr.* **2011**, *44*, 1272-1276.
- [21] Eyert, V. The Augmented Spherical Wave Method, Lect. Notes Phys. 849 (Springer, Berlin Heidelberg 2013).
- [22] Brazhkin, V.V.; Solozhenko, V.L. Myths about new ultrahard phases: Why materials that are significantly superior to diamond in elastic moduli and hardness are impossible. *J. Appl. Phys.* **2019**, *125*, 130901.
- [23] Mukhanov, V.A.; Kurakevych, O.O.; Solozhenko, V.L. The interrelation between hardness and compressibility of substances and their structure and thermodynamic properties. *J. Superhard Mater.* **2008**, *30*, 368-378.
- [24] Mazhnik, E.; Oganov, A.R. A model of hardness and fracture toughness of solids. *J. Appl. Phys.* **2019**, *126*, 125109.
- [25] Chen, X.Q.; Niu, H.; Li, D.; Li, Y. Modeling hardness of polycrystalline materials and bulk metallic glasses. *Intermetallics* **2011**, *19*, 1275-1281.
- [26] Lyakhov, A.O.; Oganov, A.R. Evolutionary search for superhard materials: Methodology and applications to forms of carbon and TiO<sub>2</sub>. *Phys. Rev.* B **2011**, 84, 092103.
- [27] Matar, S.F.; Solozhenko, V.L. Crystal chemistry and ab initio prediction of ultrahard rhombohedral B<sub>2</sub>N<sub>2</sub> and BC<sub>2</sub>N. *Solid State Sci.* **2021**, *118*, 106667.
- [28] Bindzus, N.; Straasø, T.; Wahlberg, N.; Becker, J.; Bjerg, L.; Lock, N.; Dippel, A.-C.; Iversen, B.B. Experimental determination of core electron deformation in diamond. *Acta Cryst. A* **2014**, *70*, 39-48.
- [29] Solozhenko, V.L.; Le Godec, Y. A hunt for ultrahard materials. *J. Appl. Phys.* **2019**, *126*, 230401.
- [30] Krishnan, R.S. Raman spectrum of diamond, Nature 1945, 155, 171.

- [31] Matar, S.F. Crystal chemistry rationale and DFT investigations of novel hard tetragonal C<sub>6</sub> built from tetrahedral C(sp<sup>3</sup>) lattice embedding allene-like sp<sup>2</sup> linear tricarbon. ChemArxiv (10.26434/chemrxiv-2022-3cs4s)
- [32] Arita, R.; Ikeda, H. Is Fermi-surface nesting the origin of superconductivity in iron pnictides?: A fluctuation–exchange-approximation study. *J. Phys. Soc. Japan* **2009**, *78*, 113707.
- [33] Dugdale, S.B. Life on the edge: a beginner's guide to the Fermi surface. *Phys. Scr.* **2016**, *91*, 053009.

Table 1. Crystal structure parameters of hexagonal carbon polytypes and derived hybrid allotropes.

## a) 4H, 6H and 8H polytypes [2] (presently calculated values are in parentheses).

P6 <sub>3</sub> /mmc N°194	Polytype 4H: C <sub>8</sub>	Polytype 6H: C <sub>12</sub>	Polytype 8H: C <sub>16</sub>		
a, Å	2.522 (2.511)	2.522 (2.514)	2.522 (2.516)		
c, Å	8.237 (8.279)	12.356 (12.394)	16.474 (16.505)		
C1(4e) 0 0 z	0.0938 (0.093)	0.1875 (0.187)	0.0469 (0.047)		
C2(4f) 1/3 2/3 z	0.1563 (0.156)	0.5208 (0.521)	0.0781 (0.0780)		
C3(4f) 1/3 2/3 z	_	0.6458 (0.645)	0.1719 (0.1710)		
C4(4f) 1/3 2/3 z	_	_	0.797 (0.797)		
Volume, Å <sup>3</sup>	45.376 (45.25)	68.064 (67.87)	90.75 (90.45)		
d <sub>C1(tet)-C2(tet)</sub> , Å	1.544	1.544	1.544		
E <sub>total</sub> , eV	-72.68	-109.06	-145.43		
E <sub>coh/atom</sub> , eV	-2.49	-2.49	-2.49		

### b) Hybrid $C_8$ , $C_{14}$ and $C_{16}$

P6 <sub>3</sub> /mmc No. 194	$C_{10}$	$C_{14}$	$C_{18}$	
a, Å	2.496	2.500	2.502	
c, Å	11.178	15.233	19.396	
C(2a) (trig)	0 0 0	_	0 0 0	
C(2 <i>b</i> ) (trig)	_	0 0 1/4	_	
C1(4e) 0 0 z	0.3692	0.1541	0.0753	
C2(4f) 1/3 2/3 z	0.1807	0.5171	0.1035	
C3(4f) 1/3 2/3 z	_	0.6180	0.1828	
C4(4f) 1/3 2/3 z	_	-	0.7903	
Volume, Å <sup>3</sup>	60.307	82.451	105.14	
d <sub>C1(tet)-C2(tet)</sub> , Å	1.545	1.544	1.536	
d <sub>C(tet)-C(trig)</sub> , Å	1.462	1.462	1.461	
E <sub>total</sub> , eV	-84.94	-121.45	-157.73	
E <sub>coh/atom</sub> , eV	-1.89	-2.08	-2.16	

Table 2. Elastic constants  $C_{ij}$  and Voigt values of bulk  $(B_V)$  and shear  $(G_V)$  moduli of diamond polytypes and novel hybrid carbon allotropes (all values are in GPa).

	C <sub>11</sub>	C <sub>12</sub>	C <sub>13</sub>	C <sub>33</sub>	C <sub>44</sub>	$B_{ m V}$	$G_{ m V}$
Polytype 4H: C <sub>8</sub>	1190	105	37	1271	542	445	557
Hybrid C <sub>10</sub>	922	101	39	1469	410	408	440
Polytype 6H: C <sub>12</sub>	1129	160	43	1256	485	445	502
Hybrid C <sub>14</sub>	972	93	69	1343	439	417	467
Polytype 8H: C <sub>16</sub>	1152	99	48	1211	526	432	539
Hybrid C <sub>18</sub>	1012	90	45	1325	461	412	488

Table 3 Vickers hardness  $(H_V)$  and bulk moduli  $(B_0)$  of carbon allotropes calculated in the framework of the thermodynamic model of hardness [23]

	Space group	<i>a</i> = <i>b</i> (Å)		$\rho$ (g/cm <sup>3</sup> )	$H_{\mathrm{V}}\left(\mathrm{GPa}\right)$	B <sub>0</sub> (GPa)
Polytype 4H: C <sub>8</sub>	P6 <sub>3</sub> /mmc	2.5221	8.2371	3.5164	97	443
Hybrid C <sub>10</sub>	P6 <sub>3</sub> /mmc	2.4960	11.1775 3.3073		92	417
Polytype 6H: C <sub>12</sub>	P6 <sub>3</sub> /mmc	2.5221	12.3557	3.5164	97	443
Hybrid C <sub>14</sub>	P6 <sub>3</sub> /mmc	2.5000	15.2330	3.3867	94	427
Polytype 8H: C <sub>16</sub>	P6 <sub>3</sub> /mmc	2.5221	16.47429	3.5164	97	443
Hybrid C <sub>18</sub>	P6 <sub>3</sub> /mmc	2.5019	19.3964	3.4146	94	430
Lonsdaleite	P6 <sub>3</sub> /mmc	2.5221 <sup>†</sup>	4.1186 <sup>†</sup>	3.5164	97	443
Diamond	Fd-3m	3.56661 <sup>‡</sup>		3.5169	98	445 <sup>§</sup>

<sup>†</sup> Ref. 3

<sup>‡</sup> Ref. 28

<sup>§</sup> Ref. 22

<u>Table 4</u> Mechanical properties of carbon allotropes: Vickers hardness  $(H_V)$ , bulk modulus (B), shear modulus (G), Young's modulus (E), Poisson's ratio (v) and fracture toughness  $(K_{Ic})$ .

	$H_{ m V}$			1	В		$E^{**}$	v**	${K_{ m Ic}}^{\ddag}$	
	T*	LO <sup>†</sup>	MO <sup>‡</sup>	CN§	${B_0}^*$	$B_{ m V}$	$G_{ m V}$	E	V	Λ <sub>Ic</sub> <sup>τ</sup>
		T	T	G	Pa	1	T	Ī		MPa·m <sup>1/2</sup>
Polytype 4H: C <sub>8</sub>	97	90	106	102	443	445	557	1179	0.058	6.5
Hybrid C <sub>10</sub>	92	79	82	74	417	408	440	971	0.103	5.4
Polytype 6H: C <sub>12</sub>	97	90	94	85	443	445	502	1094	0.090	6.2
Hybrid C <sub>14</sub>	94	72	88	80	427	417	467	1020	0.092	5.7
Polytype 8H: C <sub>16</sub>	97	90	103	100	443	432	539	1142	0.059	6.3
Hybrid C <sub>18</sub>	94	66	92	88	430	412	488	1050	0.075	5.7
Lonsdaleite	97	90	99	94	443	432	521	1115	0.070	6.2
Diamond	98	90	100	93	44	5 <sup>††</sup>	530 <sup>††</sup>	1138	0.074	6.4

<sup>\*</sup> Thermodynamic model [23]

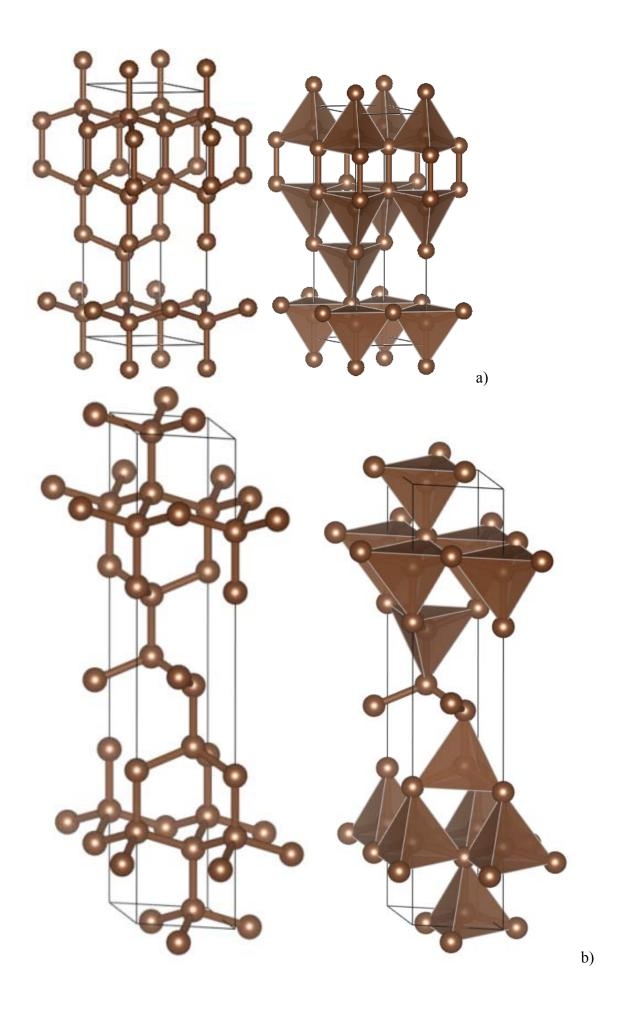
<sup>†</sup> Lyakhov-Oganov model [26]

<sup>&</sup>lt;sup>‡</sup> Mazhnik-Oganov model [24]

<sup>§</sup> Chen-Niu model [25]

<sup>\*\*</sup> E and v values calculated using isotropic approximation

<sup>††</sup> Ref. [22]



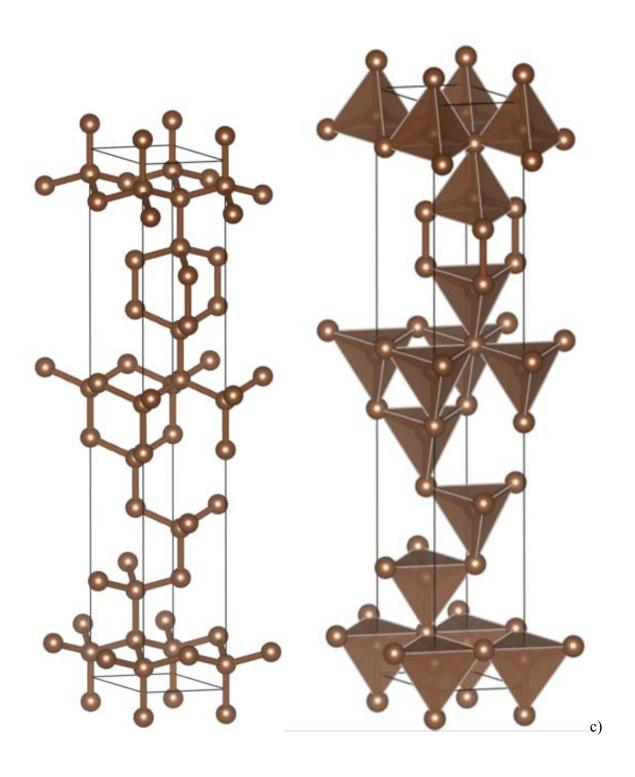
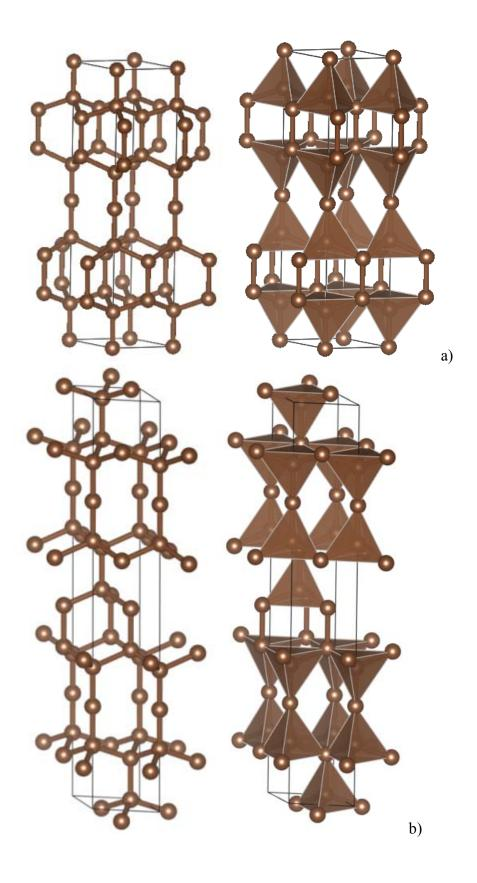


Figure 1. Sketches of hexagonal diamond polytypes (left) and their polyhedral representation (right): a)  $4H(C_8)$ , b)  $6H(C_{12})$  and c)  $8H(C_{16})$ .



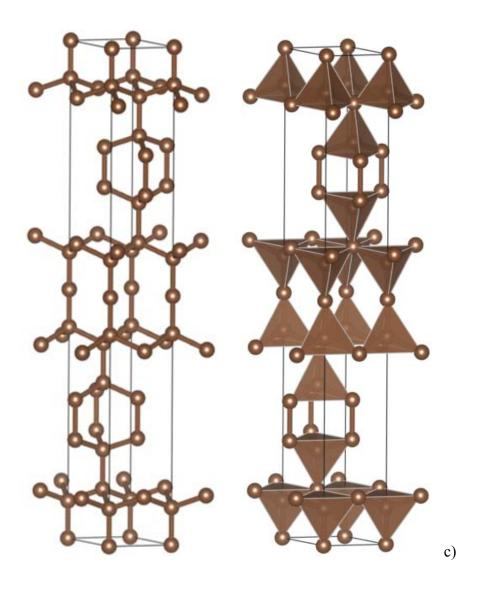
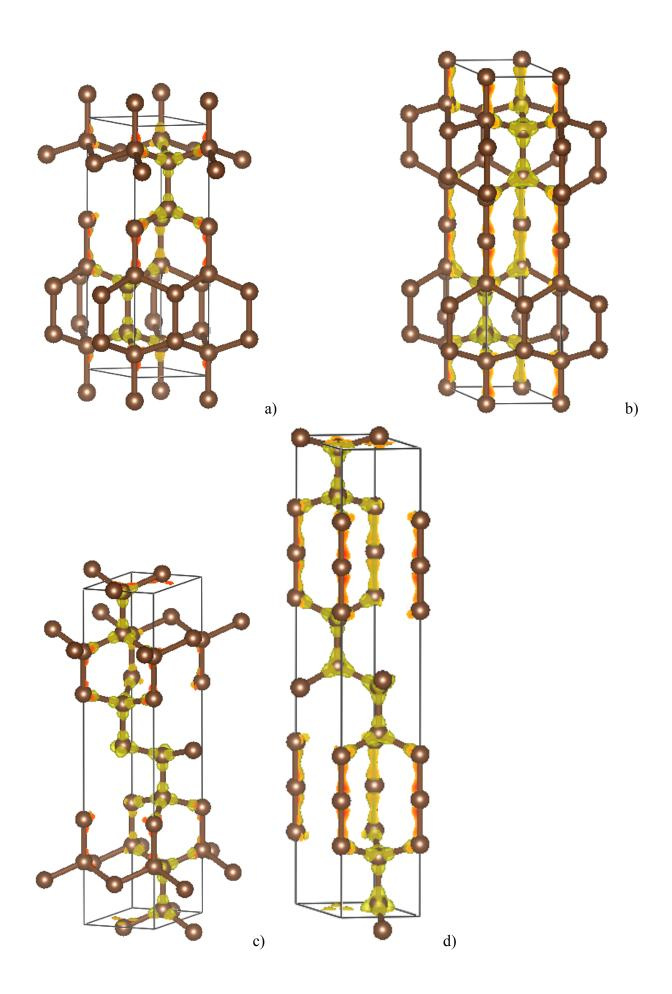


Figure 2. Sketches of hybrid carbon allotropes (left) and their polyhedral representation (right): a)  $C_{10}$ , b)  $C_{14}$  and c)  $C_{18}$ .



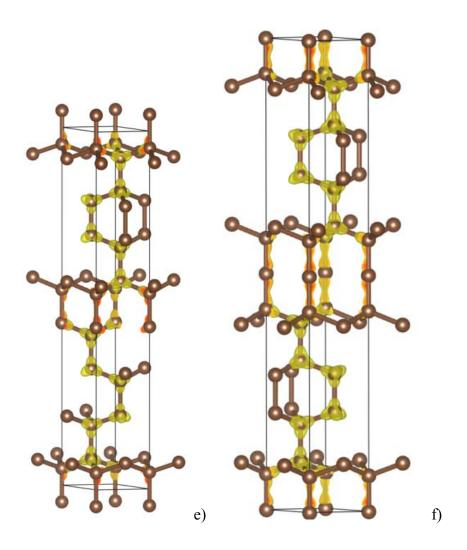
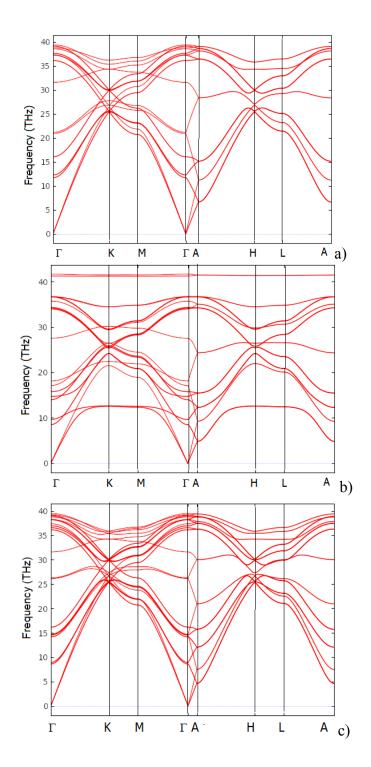
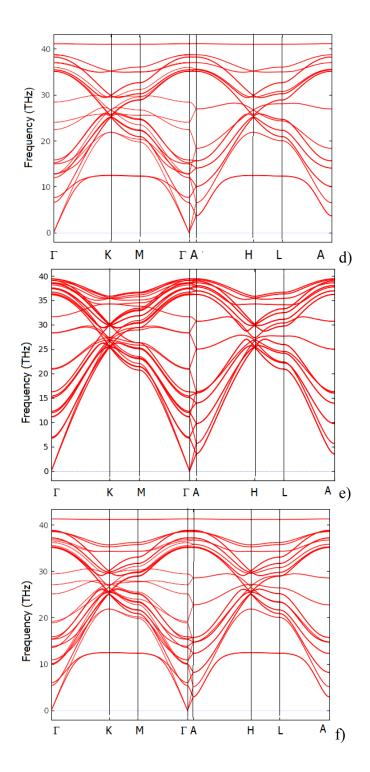


Figure 3. Charge density projections (yellow volumes) of diamond polytypes 4H ( $C_8$ ), 6H ( $C_{12}$ ) and 8H ( $C_{16}$ ), and novel hybrid carbon allotropes: a) 4H, b)  $C_{10}$ , c) 6H, d)  $C_{14}$ , e) 8H, and f)  $C_{18}$ .





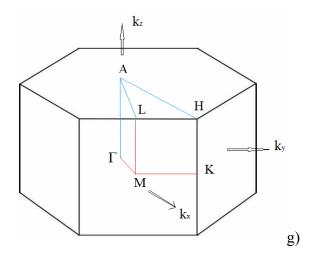


Figure 4. Phonons band structures along major directions of the hexagonal Brillouin zone shown in last panel: a) 4H polytype, b) hybrid  $C_{10}$ , c) 6H polytype, d) hybrid  $C_{14}$ , e) 8H polytype, f) hybrid  $C_{18}$ , g) hexagonal Brillouin zone.

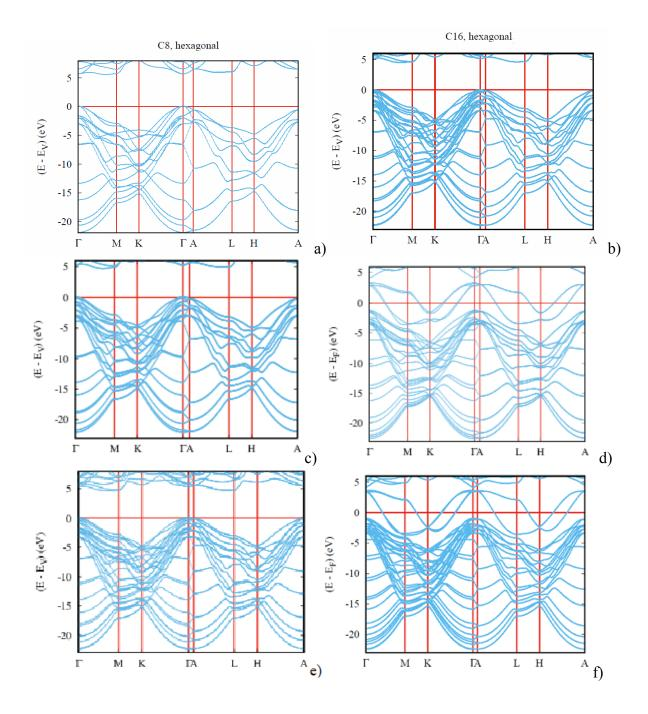


Figure 5. Electronic band structures along major directions of the hexagonal Brillouin zone. a) 4H polytype, b) Hybrid  $C_{10}$ , c) 6H polytype, d) Hybrid  $C_{14}$ , e) 8H polytype, f) Hybrid  $C_{18}$ .

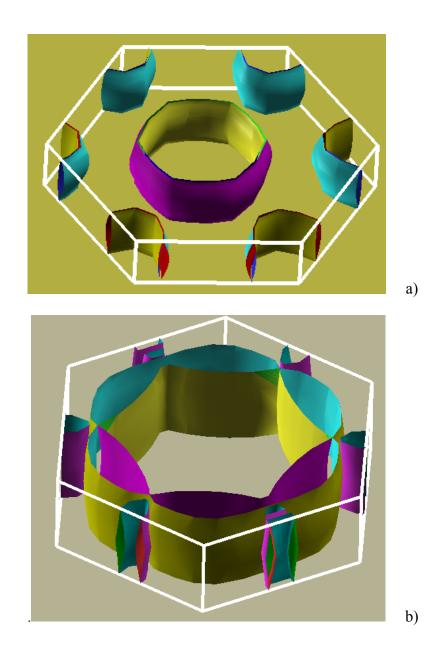


Figure 6. Fermi surface corresponding to the bands crossing  $E_F$  of hybrid  $C_{18}$  allotrope (a) and Fermi surface for  $2\times2\times1$  supercell of hybrid  $C_{14}$  allotrope (b)