

# WENO semi-lagrangian particle methods Georges-Henri Cottet

# ▶ To cite this version:

Georges-Henri Cottet. WENO semi-lagrangian particle methods. 2023. hal-03933662v1

# HAL Id: hal-03933662 https://hal.science/hal-03933662v1

Preprint submitted on 10 Jan 2023 (v1), last revised 23 Jan 2024 (v3)

**HAL** is a multi-disciplinary open access archive for the deposit and dissemination of scientific research documents, whether they are published or not. The documents may come from teaching and research institutions in France or abroad, or from public or private research centers. L'archive ouverte pluridisciplinaire **HAL**, est destinée au dépôt et à la diffusion de documents scientifiques de niveau recherche, publiés ou non, émanant des établissements d'enseignement et de recherche français ou étrangers, des laboratoires publics ou privés.

# WENO semi-lagrangian particle methods

G.H. Cottet

Université Grenoble Alpes and CNRS, Laboratoire Jean-Kuntzmann

January 10, 2023

### 1 Why WENO particles

Semi-lagrangian (SL) particle methods are very efficient to solve transport equations, in particular in the context of vortex methods [1, 6]. When used with appropriate remeshing kernels they lead to high order, conservative, methods. They are stable under the sole condition that particle paths do not cross, a condition that can lead to significant savings compared to the CFL condition that grid-based methods need to satisfy (see [4] for an analysis and numerical illustrations).

However, like all high order methods, they can suffer oscillations, overshoots or undershoots due to the fact that they do not satisfy a maximum principe. In many situations this is not a problem. However in some cases it is important to guarantee, say, the positivity of the solution. In the recent work [3] the use of high order semi-lagrangian particle methods proved very efficient, both in terms of accuracy and computational time, to solve the Vlasov equation in up to 6 dimensions. For the examples in plasma physics studied in that paper, the fact that the density functions was not guaranteed to be positive affected only rare particles and did not impact in any way the quality of the solution. Furthermore clipping negative parts of the density function did not change the results. On the contrary, the example given in that reference, in the context of astrophysics, consisting of two density blobs with stiff profiles merging with each other was of a different nature, although based on the same set of equations. In that case, negative values of the density were found in a significant number of particles and could not be discarded. This is the consequence of the stiff profile of the density used in this example. At least in that case, it seems that a semi-lagrangian method which would minimize oscillations while keeping high order would certainly be beneficial.

#### 2 Prior works

The issue just outlined was already considered in the paper [2, 5]. In these works, the authors build on the analogy between semi-lagrangian (SL in brief) particle methods and finite-difference methods to design TVD particle methods. More precisely, for CFL less that 1 SL particle methods using a remeshing kernel preserving the 3 (resp 2) first moment are equivalent to the Lax-Wendroff (resp upwind) finite-difference scheme. TVD (for Total Variation Diminishing) finite-difference schemes are built by combining Lax-Wendroff and upwind schemes using limiters based on the variations of the solution. Using the analogy just mentioned, it is possible to translate the resulting TVD finite-difference schemes into TVD remeshing kernels for SL particle methods.

What is remarkable, is that the methods retain their TVD character even for time steps not constrained by CFL conditions. In [5] the possibility to use these methods with large time-steps allowed to perform in some cases even better than high order WENO finite-difference methods, although they were nominally only first order by definition. However, in other cases, when the CFL number was small, these methods proved to produce excessive numerical dissipation, more inline with what should be expected. This makes it desirable to extend the construction of TVD SL particle methods to WENO SL particle methods. Let us finally mention a more recent paper [7]) where the authors construct WENO schemes for forward semi-lagrangian methods and apply these to 1D Vlasov-Poisson equations and transport equations with constant velocity.

## 3 WENO semi-lagrangian particle methods

We will consider in the sequel the following 1D transport equation

$$u_t + (au)_x = 0, (1)$$

with periodic boundary condition in [0, 1], where a is a smooth velocity field.

Let us first recall how finite-difference WENO schemes work, and consider the case where a is a non negative constant. We start with the the semi-discrete transport equation

$$\frac{u^{n+1} - u^n}{\Delta t} + a^n u_x^n = 0.$$
 (2)

At node i of a discretization of the domain, the equation is therefore

$$\frac{u_i^{n+1} - u_i^n}{\Delta t} + a_i^n (u_x)_i^n = 0.$$
(3)

A fifth-order WENO scheme uses the values

 $\{u_{i-3}, u_{i-2}, u_{i-1}, u_i, u_{i+1}, u_{i+2}\}$ 

to determine an approximation of  $u_x$  at the node  $x_i$ . In the case when a < 0 this stencil would be shifted to the right to ensure the proper upwinding for stability.

Following [8], we set

$$v_1 = \frac{u_{i-2} - u_{i-3}}{\Delta x}, \; ; v_2 = \frac{u_{i-1} - u_{i-2}}{\Delta x}, \; ; v_3 = \frac{u_i - u_{i-1}}{\Delta x}, \\ v_4 = \frac{u_{i+1} - u_i}{\Delta x}, \; ; v_5 = \frac{u_{i+2} - u_{i+1}}{\Delta x}.$$

Then

$$\partial_x u^1 = \frac{v_1}{3} - \frac{7v_2}{6} + \frac{11v_3}{6},\tag{4}$$

$$\partial_x u^2 = -\frac{v_2}{6} + \frac{5v_3}{6} + \frac{v_4}{3},\tag{5}$$

$$\partial_x u^3 = \frac{v_3}{3} + \frac{5v_4}{6} - \frac{v_5}{6},\tag{6}$$

are third-order approximations of  $u_x$ . It was noticed that by taking an optimal convex combination of the three quantities above to approximate  $u_x$ , one could reach fifth order in regions where u is smooth.

We therefore take an approximation of the form

$$(\partial_x u^-)_i \approx \omega_1 \partial_x u^1 + \omega_2 \partial_x u^2 + \omega_3 \partial_x u^3,$$

where  $0 \leq \omega_k \leq 1$  are some weights taking into account the regularity of the solution on the corresponding stencils and satisfying  $\omega_1 + \omega_2 + \omega_3 = 1$ . In regions where u is smooth, it can be easily checked that the optimal choice is  $\omega_1 = 0.1$ ,  $\omega_2 = 0.6$  et  $\omega_3 = 0.3$ . WENO schemes are based on the determination of the weights  $\omega_k$  on the basis of some smoothness indicators of the numerical solution. More precisely, [8] first writes

$$S_1 = \frac{13}{12}(v_1 - 2v_2 + v_3)^2 + \frac{1}{4}(v_1 - 4v_2 + 3v_3)^2,$$
(7)

$$S_2 = \frac{13}{12}(v_2 - 2v_3 + v_4)^2 + \frac{1}{4}(v_2 - v_4)^2,$$
(8)

$$S_3 = \frac{13}{12}(v_3 - 2v_4 + v_5)^2 + \frac{1}{4}(3v_3 - 4v_4 + v_5)^2, \tag{9}$$

and then defines

$$\alpha_1 = \frac{0.1}{(S_1 + \varepsilon)^2}, \quad \alpha_2 = \frac{0.6}{(S_2 + \varepsilon)^2}, \quad \alpha_3 = \frac{0.3}{(S_3 + \varepsilon)^2},$$

where  $\varepsilon > 0$  is a (very) small parameter, and finally consider the weights

$$\omega_k = \frac{\alpha_k}{\alpha_1 + \alpha_2 + \alpha_3}, \quad k = 1, 2, 3.$$

$$\tag{10}$$

A similar approach can be followed to construct WENO SL particle methods. Generally speaking a SL particle method using the remeshing kernel  $\Lambda$  can be written as follows

$$u_i^{n+1} = S_i(u^n) \equiv \sum_j u_j^n \Lambda(\frac{x_j^{n+1} - x_i}{\Delta x})$$
(11)

where  $x_i = i\Delta x$  and  $x_j^{n+1}$  denotes the location at time  $t_{n+1}$  of the particle which was located at time  $t_n$  at  $x_j$ . This location depends for non constant velocity on the time-stepping scheme.  $\Lambda$  denotes an interpolating kernel which must satisfy moment and regularity properties.

We will consider here the case of the so-called  $M'_4$  remeshing scheme (or  $\Lambda_{2,1}$  according to the terminology in [4]). This kernel conserves the 3 first moments of the particle distribution and in of class  $C^1$ . It is therefore second order wherever the density of particles does not vary from one cell to the next, and first order elsewhere [4]. This kernel is given by the formulas

$$\Lambda_{2,1}(x) = \begin{cases} 1 - \frac{5}{2}|x|^2 + \frac{3}{2}|x|^3 & 0 \le |x| < 1\\ 2 - 4|x| + \frac{5}{2}|x|^2 - \frac{1}{2}|x|^3 & 1 \le |x| < 2\\ 0 & 2 \le |x| \end{cases}$$

The particle method using this kernel is sketched in figure 1, with the following coefficient values :

$$\alpha = \frac{1}{2}\lambda(1-\lambda)^2 \; ; \; ; \; \beta = 1 - \frac{5}{2}\lambda^2 + \frac{3}{2}\lambda^3 \; ; \; ; \; \gamma = \lambda(\frac{1}{2} + 2\lambda - \frac{3}{2}\lambda^2) \; ; \; ; \; \delta = \frac{1}{2}(\lambda - 1)\lambda^2$$

where  $\lambda = a\Delta t/\Delta x$ . If a is constant and  $0 \le a\Delta t \le \Delta x$ , this method is equivalent to the following finite-difference scheme

$$u_i^{n+1} = \alpha_{i+1} + \beta_i + \gamma_{i-1} + \delta_{i-2} \tag{12}$$

that is

$$\begin{split} u_i^{n+1} &= u_{i-2}^n \left[ \frac{1}{2} (\lambda - 1) \lambda^2 \right] + u_{i-1}^n \left[ \lambda (\frac{1}{2} + 2\lambda - \frac{3}{2} \lambda^2 \right] + u_i^n \left[ 1 - \frac{5}{2} \lambda^2 + \frac{3}{2} \lambda^3 \right] - u_{i+1}^n \left[ \frac{1}{2} \lambda (1 - \lambda)^2 \right] \\ &= u_i^n - \frac{\lambda}{2} (1 - \lambda)^2 (u_{i+1}^n - u_i^n) + \frac{\lambda}{2} (-1 - 3\lambda + 2\lambda^2) (u_i^n - u_{i-1}^n) - \lambda^2 (\lambda - 1) (u_{i-1}^n - u_{i-2}^n) \\ &= u_i^n - \frac{\lambda}{2} (1 - \lambda)^2 v_4 + \frac{\lambda}{2} (-1 - 3\lambda + 2\lambda^2) v_3 - \lambda^2 (\lambda - 1) v_2, \end{split}$$

where  $v_2, v_3, v_4$  have been defined above.

The above equation is similar to the time discrete approximation of the transport equation using the approximation (6) of  $u_x$ . It should be noted that this remeshing scheme implicitly involves some upwinding. In other words, if the velocity is negative, it will automatically adapt the equivalent finite-difference stencils to provide the correct upwinding.

To continue the derivation of WENO particle methods we now need remeshing schemes involving approximations similar to (4) and (6). This will be provided by left-sided and right-sided  $M'_4$  remeshing formulas. These formulas are given by the following kernels :

$$\Lambda_{2,1}^{l}(x) = \begin{cases} 0 & x < -3 \\ -2 - 4(x+1) - \frac{5}{2}(x+1)^{2} - \frac{1}{2}(x+1)^{3} & -3 \leqslant x < -2 \\ 2(x+1) + \frac{7}{2}(x+1)^{2} + \frac{3}{2}(x+1)^{3} & -2 \leqslant x < -1 \\ 2(x+1) + \frac{1}{2}(x+1)^{2} - \frac{3}{2}(x+1)^{3} & -1 \leqslant x < 0 \\ 2 - \frac{3}{2}(x+1)^{2} + \frac{1}{2}(x+1)^{3} & 0 \leqslant x < 1 \\ 0 & 1 < x \end{cases}$$

$$\Lambda_{2,1}^{r}(x) = \begin{cases} 0 & x < -1 \\ -2 - \frac{3}{2}(x-1)^2 - \frac{1}{2}(x-1)^3 & -1 \le x < 0 \\ -2(x-1) + \frac{1}{2}(x-1)^2 + \frac{3}{2}(x-1)^3 & -0 \le x < 1 \\ -2(x-1) + \frac{7}{2}(x-1)^2 - \frac{3}{2}(x-1)^3 & 1 \le x < 2 \\ -2 + 4(x-1) - \frac{5}{2}(x-1)^2 + \frac{1}{2}(x-1)^3 & 2 \le x < 3 \\ 0 & 3 \le x \end{cases}$$

Theses kernels in turn give formulas to compute the weights assigned to the neighboring points, as shown on Figure 1.

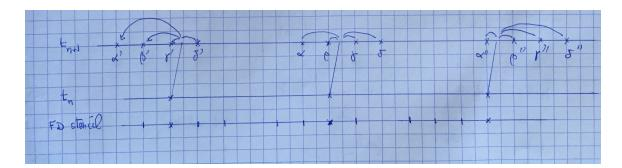


Figure 1: Distribution of weights of a particle associated to kernels  $\Lambda_{2,1}^l$  (left),  $\Lambda_{2,1}$  (middle) and  $\Lambda_{2,1}^r$  (right). Corresponding finite-difference stencils when  $0 < a\Delta t/\Delta x < 1$  are shown on the bottom line. Note that for a negative velocity, with the same remeshing kernels the finite-difference stencil will change and have at least one point upstream.

To construct a WENO scheme we now need to combine these three remeshing schemes with coefficients depending on the regularity of the solution on the corresponding stencils. We first need to find an optimal combination of the remeshing kernels which, for smooth solutions, provides the best accuracy possible. For that we observe that for symmetry reasons the coefficients of the left and right kernels should be equal and the sum on the 3 coefficients should be one, which leaves only one coefficient to choose. We performed a numerical exploration of the parameter space and obtained that a linear combination of the kernels  $\Lambda_{2,1}$ ,  $\Lambda_{2,1}^l$  and  $\Lambda_{2,1}^r$  with coefficients  $c_m = 0.662$ ,  $c_l = 0.169$  and  $c_r = 0.169$ , respectively, significantly improves the accuracy of the  $\Lambda_{2,1}$  kernel (see Figure 2).

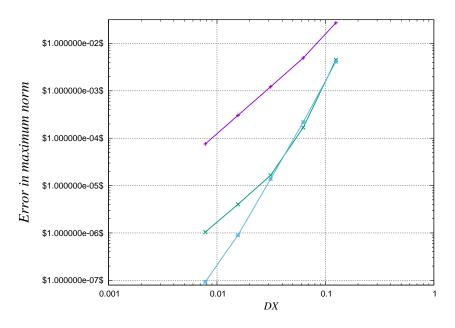


Figure 2: Error plot for  $\Lambda_{2,1}$  (magenta curve), the combination  $0.169 \Lambda_{2,1}^l + 0.662 \Lambda_{2,1} + 0.169 \Lambda_{2,1}^r$  (green) and  $\Lambda_{4,2}$  (blue)

To ponder these coefficients with smoothness indicators we next use the same formulas as in (7)-(9) and we make two remarks. We first observe that remeshing the particle originating at  $x_i$  with the kernel  $\Lambda_{2,1}$  translates into a finite-difference scheme using the stencil i - 2, i - 1, i, i + 1 (remember that we are in the case where a > 0). It should therefore be associated to smoothness indicator on this stencil. We next observe that the finite-difference scheme (12) associated with this kernel at the grid point  $x_i$  involves weights corresponding to particle i (weight  $\beta_i$ ), i + 1 (weight  $\alpha_{i+1}$ ), i - 1 (weight  $\gamma_{i-1}$ ) and i - 2 (weight  $\delta_{i-2}$ ). Similarly the kernel  $\Lambda_{2,1}^l$  should be associated with smoothness indicators on the stencil i - 1, i, i + 1, i + 2 which should affect the weights  $\alpha'_{i+2}, \beta'_{i+1},$  $\gamma'_i$  and  $\delta'_{i-1}$ . And the kernel  $\Lambda_{2,1}^r$  should be associated with smoothness indicators on the stencil i - 3, i - 2, i, i + 1 which should affect the weights  $\alpha''_i, \beta''_{i-1}, \gamma''_{i-2}$  and  $\delta''_{i-3}$ .

Translating these remarks back to the remeshing scheme allows to determine the WENO formula to remesh the particle originating at  $x_i$ . It consists of adding at the corresponding grid points

- the weights  $\alpha_i c_m \omega_2(i-1)$ ,  $\beta_i c_m \omega_2(i)$ ,  $\gamma_i c_m \omega_2(i+1)$ ,  $\delta_i c_m \omega_2(i+2)$ , where  $\alpha, \beta, \gamma, \delta$  are associated to the kernel  $\Lambda_{2,1}$  (middle sketch of Figure 1)
- the weights  $\alpha'_i c_l \omega_3(i-2)$ ,  $\beta'_i c_l \omega_3(i-1)$ ,  $\gamma'_i c_l \omega_3(i)$ ,  $\delta'_i c_l \omega_3(i+1)$ , where  $\alpha', \beta', \gamma', \delta'$  are associated to the kernel  $\Lambda^l_{2,1}$  (left sketch of Figure 1)
- the weights  $\alpha_i'' c_r \omega_1(i)$ ,  $\beta_i'' c_r \omega_1(i+1)$ ,  $\gamma_i'' c_r \omega_1(i+2)$ ,  $\delta_i'' c_r \omega_1(i+3)$ , where  $\alpha'', \beta'', \gamma'', \delta''$  are associated to the kernel  $\Lambda_{2,1}^r$  (right sketch of Figure 1)

where the coefficients  $\alpha, \beta, \gamma, \delta, \alpha', \beta', \gamma', \delta', \alpha'', \beta'', \gamma'', \delta''$  are depicted for each particle on Figure 1. Note that the resulting method is not conservative as the smoothness coefficients can vary form one particle to the next. Note also that, although we have so far assumed a positive velocity, for the case of a negative velocity at particle *i* the implicit upwinding in the particle method ensures that it is not necessary to reverse the side of the stencils used to evaluate the smoothness coefficients.

#### 4 Numerical illustrations

Let us first check our claim that, for smooth solutions the coefficients  $c_m$ ,  $c_l$  and  $c_r$  provide improved accuracy for the kernel  $c_m \Lambda_{2,1} + c_l \Lambda_{2,1}^l + c_r \Lambda_{2,1}^r$  over the original  $\Lambda_{2,1}$  kernel. For that we consider the transport of a smooth sine wave with constant velocity. The velocity field is taken equal to 1 in the periodic box [-1, +1]. The error curves corresponding to  $\Lambda_{2,1}$ ,  $c_m \Lambda_{2,1} + c_l \Lambda_{2,1}^l + c_r \Lambda_{2,1}^r$  and the 4th order kernel  $\Lambda_{4,2}$  are reported in Figure 2. The improved accuracy of  $c_m \Lambda_{2,1} + c_l \Lambda_{2,1}^l + c_r \Lambda_{2,1}^r$ is clear (this combination is actually closer to the 4th order of  $\Lambda_{4,2}$ ).

Figure 3 next compares the WENO scheme just defined with the original  $\Lambda_{2,1}$  remeshing for a step function transported over a time T = 2 with a constant velocity. The improvement is clear. The large overshoot and undershoot have be removed. In the comparison with the 4th order  $\Lambda_{4,2}$ scheme, on can see that the oscillations following the overshoot have also been removed. In these experiments, the WENO particle scheme have been implemented with values of the smoothness indicators  $S_i$  obtained by formulas (7), (8), (9) with the coefficient 1/4 replaced by 0 (using the

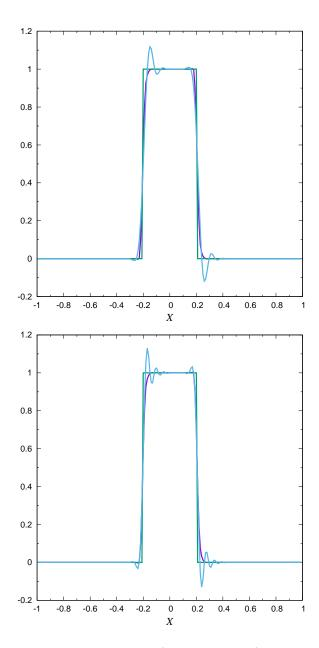


Figure 3: Comparison of particle WENO scheme (magenta curve) with exact solution (green curve) and classical particle methods with remeshing (blue curve), for the advection of a step function with constant velocity after one period. Top figure : blue curve is second order original  $\Lambda_{2,1}$  remeshing kernel ; bottom figure : blue curve is 4th order  $\Lambda_{4,2}$  remeshing .

original coefficients only smears a little bit the fronts) and  $\epsilon = 10^{-6}$ . In this experiment the CFL number was equal to 0.6 but increasing this CFL number only improves results for both the original and the WENO particle method (remember that we are in the case of a constant velocity filed, so that for particle methods, the larger the CFL number, the better the solution), with always a significant improvement of the WENO method.

We now consider a more challenging case when the velocity field is non constant. We choose

$$a(x) = 1 + \frac{1}{2}\sin(\pi x)$$
(13)

in the interval [-1, +1]. This velocity induces transport together with compression and dilatation, in a time-periodic fashion with period  $T = 4\sqrt{3}$ . The Figure 4 corresponds to the the transport of a double Heaviside function over a time T, compared to the exact solution (equal to the initial condition) and to the result provided by a finite-difference 5th-order WENO scheme. Both methods use  $\Delta x = 0.01$ , a RK3 time-stepping and a CFL number equal to 2, which is the maximum CFL allowed for stability in the finite-difference scheme. We also show the solutions at time t = 3showing the compression and dilatation produced by the flow.

One can see the improvement of the particle method over the 5th order finite-difference method, which is actually surprising given that the particle method is based on a scheme which is only first order for a non-constant velocity field and that for CFL smaller than 1 the particle method reduces to a finite-difference method.

However when the CFL number increases one can see on Figure 5 that oscillations appear near the maximum values of the solution. In this example the CFL number for the WENO particle method was 12.

To better control these oscillations for larger CFL, we found advisable to change the parameter  $\epsilon$  in the equations 3. In the previous experiment, it was set to  $10^{-6}$  and we now set it to the grid-size  $\Delta x$ .

Figure 6 and Figure 7 show comparaisons with the exact solution after time t = 3T, of the WENO semi-lagrangian particle methods, the 5th order finite-difference method and the original particle methods with the kernel  $\Lambda_{4,2}$ , for CFL values, for the particle methods, equal to 12 and 20 (the CFL value for the finite-difference method remains equal to its maximum value 2).

Two kind of observations ca be made from these experiments. The comparison with original semilagrangian particle methods shows that the WENO schemes at low or intermediate CFL numbers are able to get rid of most of the oscillations without creating notable excess numerical diffusion. At higher CFL number, some numerical diffusion appears. On the other hand, the semi-lagrangian WENO scheme compares well with the 5th order finite-difference WENO schemes, in particular at intermediate CFL numbers, with, at least in the test case used in the present study, less numerical diffusion and a better control of the overshoot.

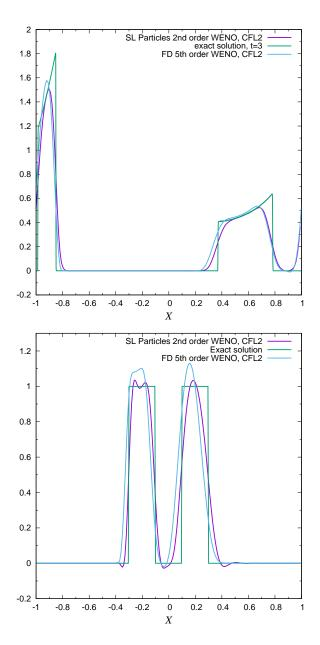


Figure 4: Comparison of the WENO particle method with exact solution (green) and finitedifference 5th order WENO at CFL 2 with N = 200 points for the advection of a double heaviside with the velocity field (13). Top picture : t = 3; bottom picture :  $t = 3T = 4\sqrt{3}$ 

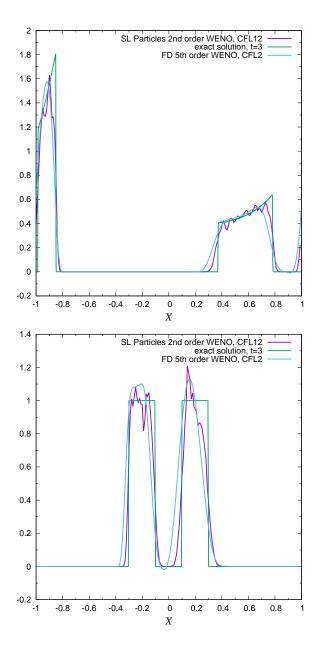


Figure 5: Comparison of the WENO particle method at CFL 12 with exact solution and finitedifference 5th order WENO (blue) at CFL 2 with N = 200 points for the advection of a double heaviside with the velocity field (13). Top picture : t = 3; bottom picture :  $t = 3T = 4\sqrt{3}$ 

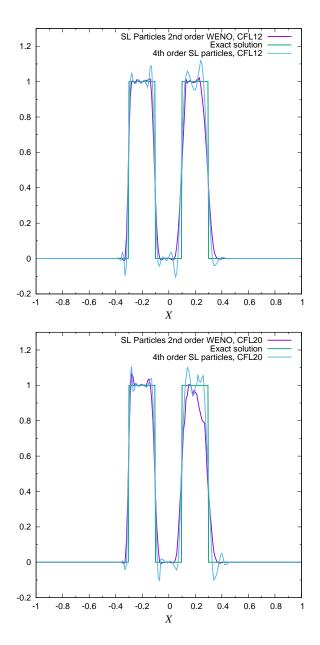


Figure 6: Comparison at t = 3T of WENO particle method with the original semi-lagrangian particle method with kernel  $\Lambda_{4,2}$ , and exact solution for the advection of a double heaviside with velocity field of (13). Top picture : CFL=12 ; bottom picture : CFL=20

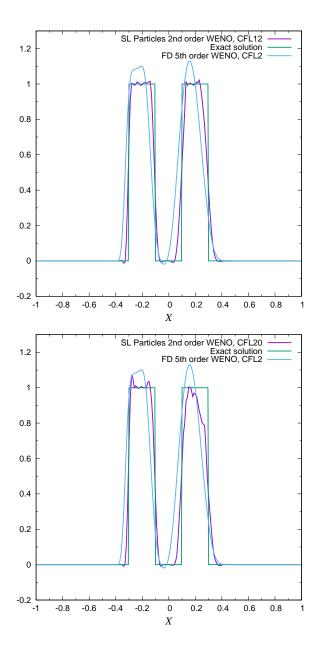


Figure 7: Comparison at t = 3T of WENO particle method with 5th order WENO finite-difference scheme and exact solution, for the advection of a double heaviseide with velocity field of (13) for different values of the CFL number for the particle method. Top picture : CFL=12 ; bottom picture : CFL=20

## 5 Conclusions and outlook

We have designed a WENO extension of semi-lagrangian particle methods, based on the methodology developed in finite-difference methods. Despite the fact that are based on low order remeshing kernels the results obtained on a 1D test case with non constant velocity show that they outperform 5th order WENO finite-difference schemes over a sgnificant range of CFL values. These results are encouraging and several extensions and applications can be considered.

The WENO schemes just derived are not conservative. In all our experiments, despite the large strain involved by deviation of the mass remained of the order of 1%. However, given that the original particle methods are conservative by nature it might be desirable to derive WENO schemes which preserve this feature.

Another direction of research would be to derive WENO formulas from higher order kernels and/or optimize coefficients for the smoothness indicators, which in the present study were directly borrowed from finite-difference formulas.

Concerning possible applications, a first class of applications would be to use WENO schemes to control unphysical maxima/minima in particle simulations. In particular, the stiff astrophysics case of the 6D Vlasov-Poisson equations already mentioned would be a good candidate to test the method. Another class of applications concerns the use of WENO schemes to provide implicit Large Eddy Simulation models. This direction of research is rather classical in the finite-difference world, and it could lead to novel algorithms for accurate LES which would not be constrained by CFL conditions.

## References

- P. Koumoutsakos and A. Leonard, High-resolution simulations of the flow around an impulsively started cylinder using vortex methods, J. Fluid Mech., 296, 1–38, 1995.
- [2] G.-H.Cottet and A. Magni, TVD remeshing formulas for particle methods, C. R. Math., 347 (23-24), 1367–1372, 2009.
- [3] G.-H. Cottet Semi-Lagrangian particle methods for high-dimensional Vlasov-Poisson systems, Journal of Computational Physics, 365, 362-375, 2018.
- [4] G.-H. Cottet, J.-M. Etancelin, F. Perignon and C. Picard, High order Semi-Lagrangian particles for transport equations : numerical analysis and implementation issues, ESAIM : Mathematical Modelling and Numerical Analysis, 48, 1029-1060, 2014.
- [5] A. Magni and G.-H. Cottet, Accurate, non-oscillatory remeshing schemes for particle methods, J. Comput. Phys., 231 (1), 152–172, 2012.
- [6] P. Koumoutsakos, Inviscid Axisymmetrization of an Elliptical Vortex, Journal of Computational Physics, Volume 138, Issue 2, 1997, Pages 821-857
- [7] David Sirajuddin, William N.G. Hitchon, A truly forward semi-Lagrangian WENO scheme for the Vlasov-Poisson system, Journal of Computational Physics, Volume 392, 2019, 619-665.

[8] C.W Shu, High order ENO and WENO schemes for computational fluid dynamics, in Highorder methods for computational physics, 1999, 429–582, Springer.