

Human auditory models of monaural processing: Physiological and functional aspects in the implementation of auditory-nerve firing models

Alejandro Osses

► To cite this version:

Alejandro Osses. Human auditory models of monaural processing: Physiological and functional aspects in the implementation of auditory-nerve firing models. Master. MOD 202: Computational Neuroscience, ENS Paris, France. 2022. hal-03912727

HAL Id: hal-03912727 https://hal.science/hal-03912727

Submitted on 25 Dec 2022

HAL is a multi-disciplinary open access archive for the deposit and dissemination of scientific research documents, whether they are published or not. The documents may come from teaching and research institutions in France or abroad, or from public or private research centers. L'archive ouverte pluridisciplinaire **HAL**, est destinée au dépôt et à la diffusion de documents scientifiques de niveau recherche, publiés ou non, émanant des établissements d'enseignement et de recherche français ou étrangers, des laboratoires publics ou privés.





Human auditory models of monaural processing: Physiological and functional aspects in the implementation of auditory-nerve firing models

Alejandro Osses V.

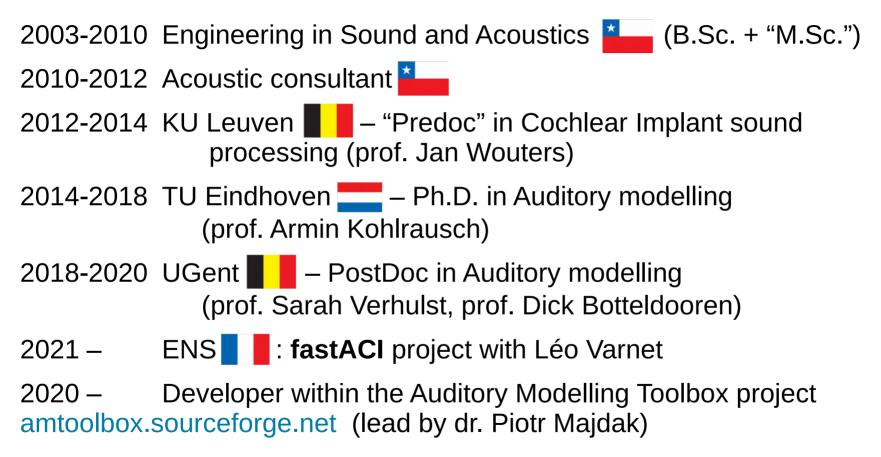
E-mail: ale.a.osses@gmail.com

Laboratoire des Systèmes Perceptifs, École Normale Supérieure (ENS), PSL University, Paris, France

21 March 2022

Research seminar MOD 2022

My background



I hope I manage to bring you a "different perspective"

Motivation (1 / 2)

Based on:

Osses, Varnet, Carney, Dau, Bruce, Verhulst, Majdak (2022, Acta Acustica) Preprint at https://arxiv.org/abs/2107.01753

Abstract:

A number of auditory models have been developed using diverging approaches, either physiological or perceptual, but they share comparable stages of signal processing, as they are inspired by the same constitutive parts of the auditory system. In this seminar, I will briefly describe the main stages of sound processing from the outer ear (or pinna) up to the inferior colliculus (midbrain) but I will focus on the physiological aspects that have been implemented in the model stages of inner hair cell (IHC) processing and auditory nerve (AN) synapse, at the beginning of the auditory neural pathway. I will also show auditory responses obtained from perceptual models that can capture specific neural processing properties.

Motivation (1 / 2)

Based on:

Osses, Varnet, Carney, Dau, Bruce, Verhulst, Majdak (2022, Acta Acustica) Preprint at https://arxiv.org/abs/2107.01753

Abstract:

A number of **auditory models** have been developed using diverging approaches, either **physiological** or **perceptual**, but they share comparable stages of signal processing, as they are inspired by the same constitutive parts of the auditory system. In this seminar, I will briefly describe the main stages of sound processing from the outer ear (or pinna) up to the inferior colliculus (midbrain) but I will focus on the physiological aspects that have been implemented in the model stages of **inner hair cell** (IHC) processing and **auditory nerve** (AN) **synapse**, at the beginning of the auditory **neural pathway**. I will also show auditory responses obtained from perceptual models that can capture specific neural processing properties.

Motivation (2 / 2)

From Maxwell et al. (2020, JASA):

Model by Zilany et al. (2014)

Note that this AN model is substantially different from peripheral models such as Dau *et al.* (1997), used in simulations of the notched-noise task in Derleth and Dau (2000) and similar masking tasks (with some changes to the model) in Jepsen *et al.* (2008). The Dau *et al.* (1997) model, and later modifications, did not include IHC saturation and did not aim to simulate physiological neural fluctuations and capture.

True, but this does not mean that a model may not account for neural fluctuations and capture

"Publish your code: it is good enough" (Barnes, 2010, Nature)

So, if a code is published, you can try it!

What is a model?

https://en.wikipedia.org/wiki/Model

"A model is an informative representation of an object, person or system"

Physical model [edit]

A physical model is a physical representation of an object, such as a miniature aeroplane representing a real aeroplane.

- + Model (art), a person posing for an artist, e.g. a 15th-century criminal representing the biblical Judas in Leonardo da Vinci's painting The Last Supper
 - Model (person), a person who serves as a template for others to copy, often in the context of advertising commercial products
- Model (product), a particular design of a product offered by its manufacturer
 - Car model, a particular design of vehicle sold by a manufacturer
- Model organism (often shortened to model), a non-human species that is studied to understand biological phenomena present in other related organisms, e.g. a guinea pig starved of vitamin C to study scurvy, an experiment that would be immoral to conduct on a person
- Model (mimicry), a species that is mimicked by another species

Conceptual model [edit]

A conceptual model is a theoretical representation of a system, e.g. a set of equations attempting to describe the workings of the atmosphere for the purpose of weather forecasting.

- Conceptual model (computer science), a representation of entities and their relationships
- Mathematical model, a description of a system using mathematical concepts and language
- Economic model, a theoretical construct representing economic processes
- Statistical model, a mathematical model that usually specifies the relationship between one or more random variables and other non-random variables
- Model (CGI), a mathematical representation of any surface of an object in three dimensions via specialized software
- Model (logic), a set along with a collection of finitary operations, and relations that are defined on it, satisfying a given collection of axioms
- Model (MVC), the central component of the model-view-controller software design pattern
- Standard model (disambiguation)
- Medical model, a proposed "set of procedures in which all doctors are trained"
- Model act, a law drafted centrally to be disseminated and proposed for enactment in multiple independent legislatures

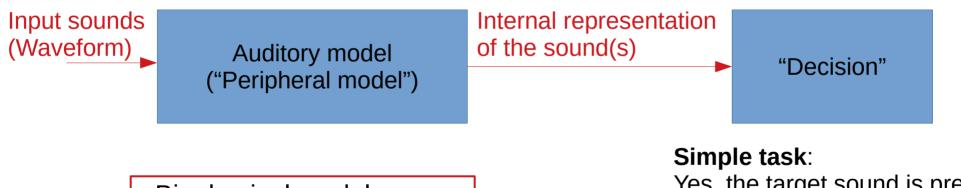
What is a computational model?

Computational modelling is the use of computers to simulate and study complex systems using mathematics, physics and computer science.

(https://www.nibib.nih.gov/science-education/science-topics/computational-modeling)

We will focus on computational models of the auditory system

(Video from https://en.wikipedia.org/wiki/Hair_cell)



Biophysical model Phenomenological model Functional effective model Statistical model Yes, the target sound is present No, the target sound is absent

7

I will show one auditory task:

- Not modulated by cognitive aspects
- Based on bottom-up evidence

Eight models:

Biophysical

dau1997

zilany2014

verhulst2018

bruce2018

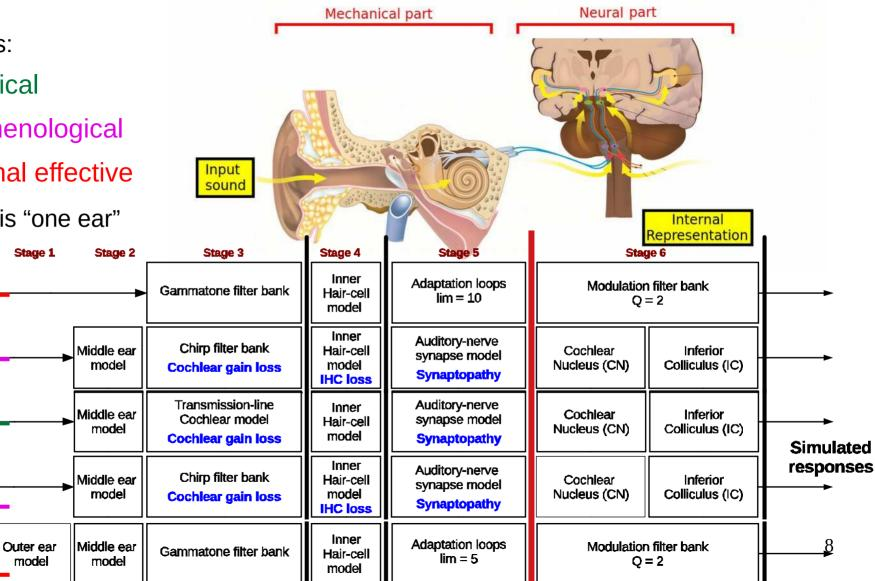
osses2021

Input

sounds

- Phenomenological
- **Functional effective**

One model is "one ear"

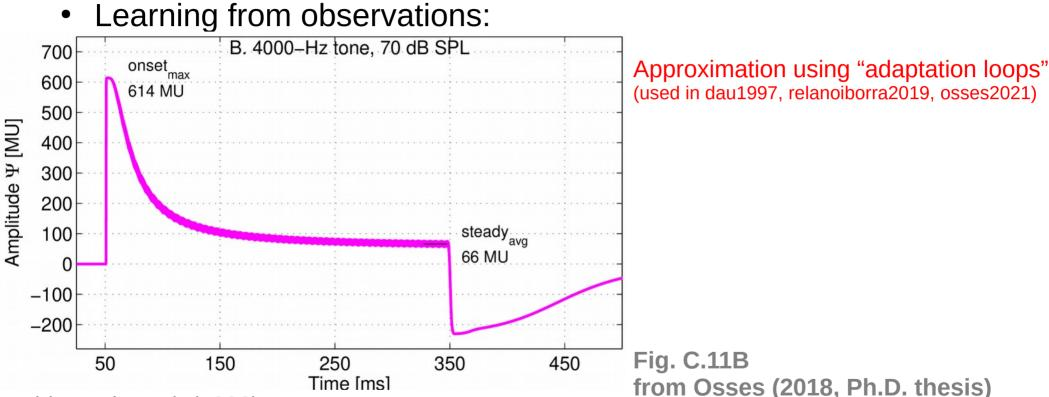


Differences between the models

- They were built using different rationales:
 - Physiologists don't like functional effective (perceptual) models
 - Psychoacousticians do not always like the complexity of the biophysical and phenomenological models
 - Physiologists and psychoacousticians do not always use the same input stimuli in their model design
- But in the end, all models are just an approximation...



Stage 5: Auditory adaptation stage



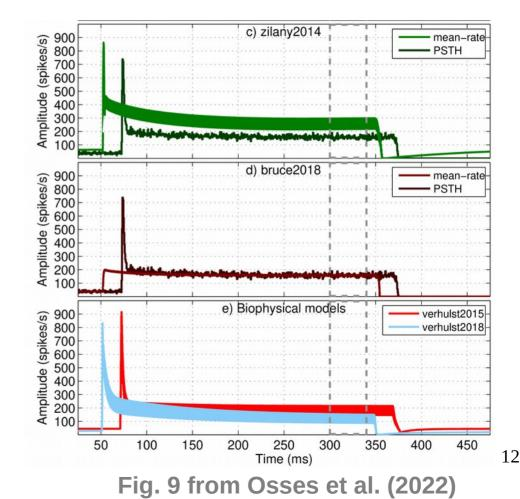
Kohlrausch et al. (1992):

"The last class of investigated models tries to incorporate the adaptive properties of the auditory periphery. Adaptation means a change in the transformation characteristic according to the input level. Such an automatic gain 11 control **can be** achieved with a feedback loop [...]."

Stage 5: Auditory adaptation stage

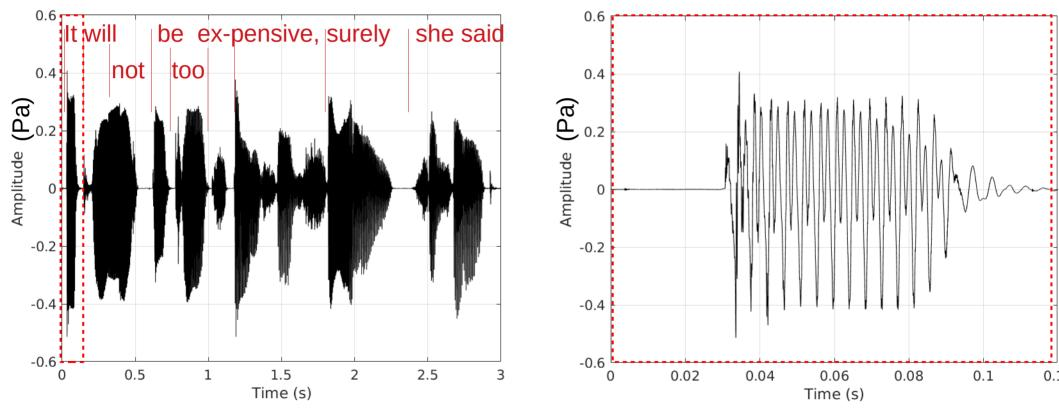
- The "more accurate models":
 - Auditory-nerve synapse models

- Next:
 - Brief overview of each processing stage: Key features
 - Some emphasis in the IHC and AN (adaptation) stage



An input signal: The waveform

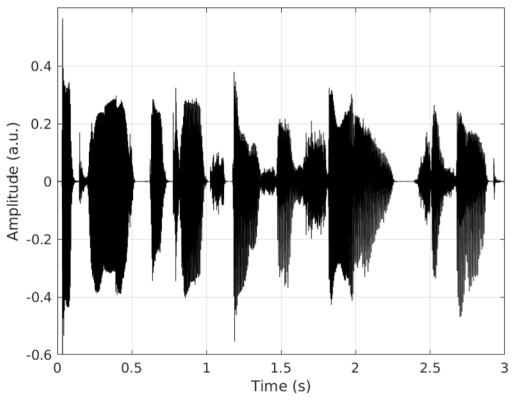
• "It will not be too expensive, surely, she said"

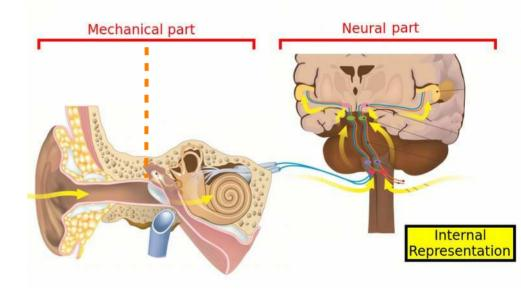


• This is fast-varying time information

Outer ear filtering

- The pinna acts as an equaliser
- The ear canal acts as a tube that resonates

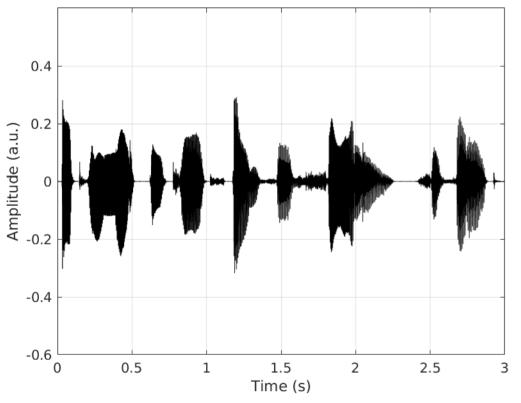


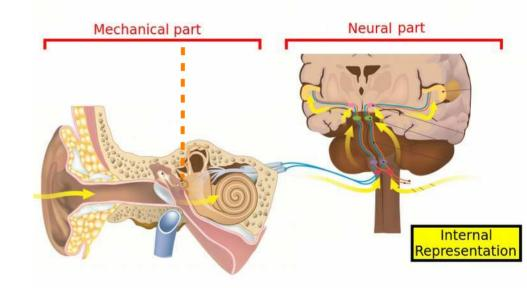


Physiological output: Ear canal pressure (Pa)

• This process is approximated as a linear filter

- **Middle ear filtering** It is an impedance matcher: Change of medium from air to fluids in the cochlea
- It acts as a filter with a non-null gain



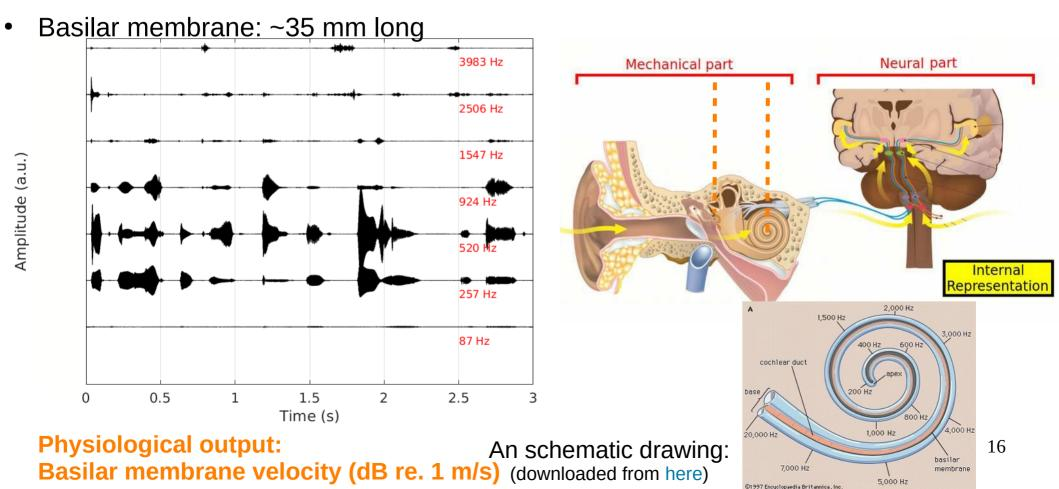


Physiological output: Stapes velocity (m/s)

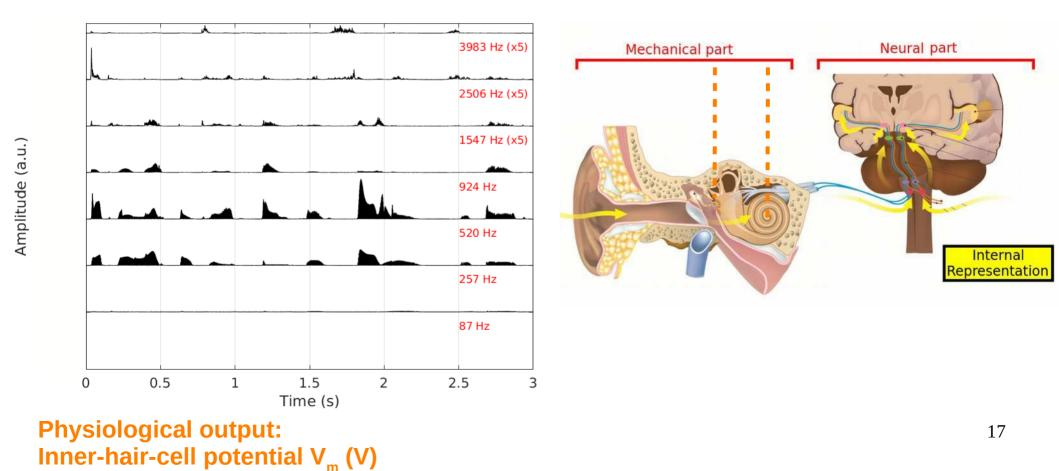
This process is approximated as a linear filter too

Cochlear filter bank

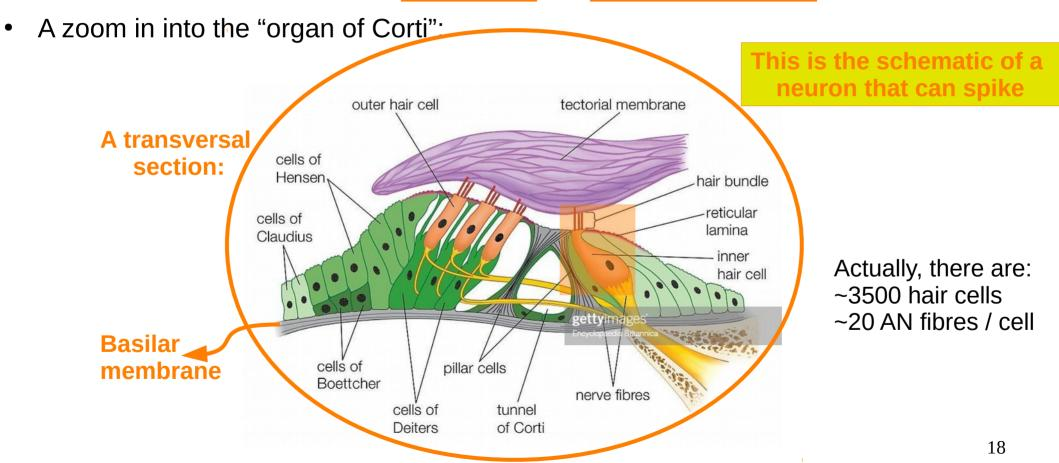
• It is a non-linear frequency analyser

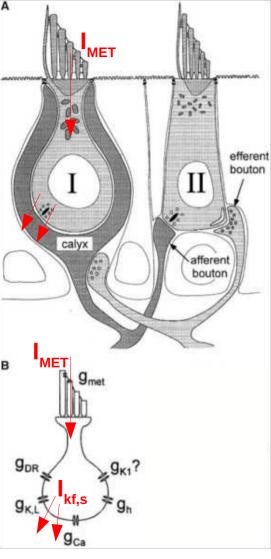


• Typically: Approximated as a half-wave rectification + low-pass filter



• Mechanical basilar membrane oscillations into receptor potentials





- Model verhulst2018 simulates the IHC membrane potential Vm using a Hodgkin-Huxley circuit
 - Mechanoelectrical channel (MET)
 - Fast potassium channel (Kf)

 - No sodium channel
 - No leakage channel

Fig. from

McPherson (2018)

Slow potassium channel (Ks) **Trigger the release of neurotransmitter**

Generation of action potentials in the auditory nerve

Fig. 4 Diagram of stereotypical type I and type II hair cells from a mammalian vestibular organ. (A) Note that a single primary

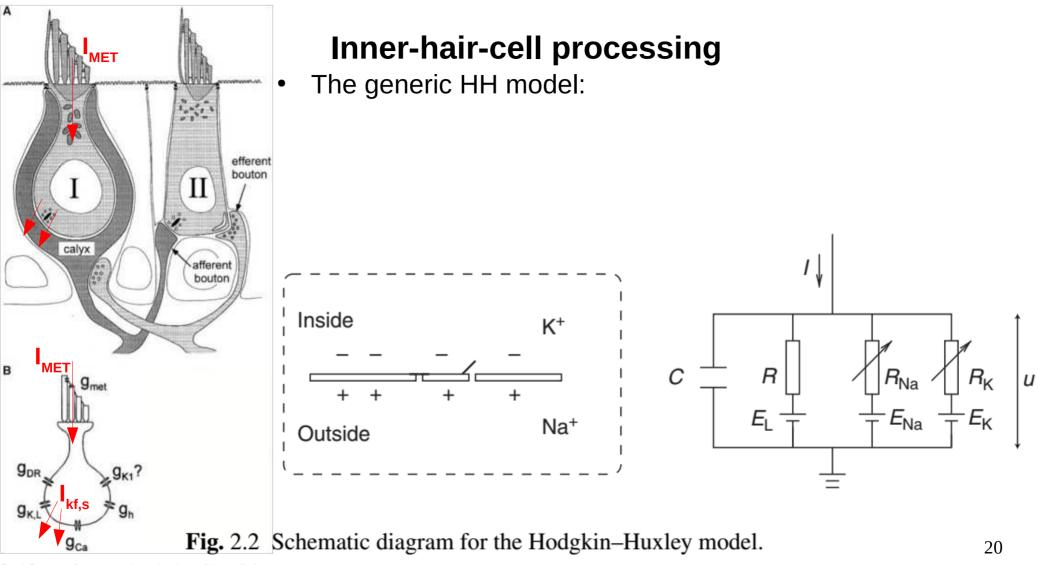


Fig. 4 Diagram of stereotypical type I and type II hair cells from a mammalian vestibular organ. (A) Note that a single primary

Fig. from Gerstner et al. (2014)

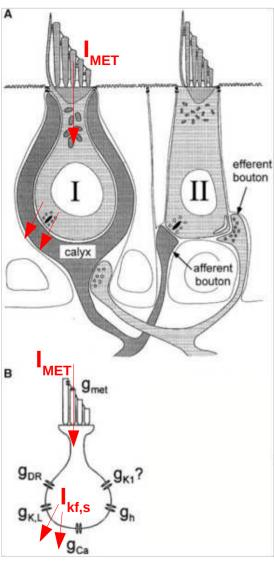
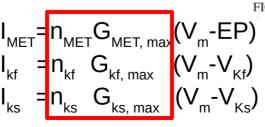


Fig. 4 Diagram of stereotypical type I and type II hair cells from a mammalian vestibular organ. (A) Note that a single primary

- Model verhulst2018 simulates the IHC membrane potential Vm using a Hodgkin-Huxley circuit
 - Mechanoelectrical channel (MET)
 - Fast potassium channel (Kf)
 - Slow potassium channel (Ks)
 - No leakage channel

Conservation of energy: W **No external (injected) current** $0 = I_{MET} + I_C + I_{Kf} + I_{ks}$ $-C dV/dt = I_{MET} + I_{Kf} + I_{ks}$



Ohm's law

"g" stands for conductance, with g = 1/R

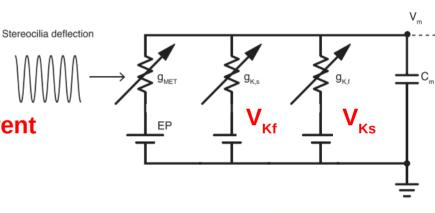





Fig. from Altoè et al. (2017)

Example for band at 520 Hz Vm voltage -0.04 -0.06 1.5 2.5 3.5 0.5 3 0 1 2 Conductance G_{Kf} 20 0 Channel opening (%) 2.5 3.5 0.5 1.5 0 1 2 3 Conductance G_{Ks} 20 0 0.5 1.5 2.5 3.5 0 1 2 3 Conductance G_{MET} 50 0 0.5 1.5 2 2.5 3 3.5 0 1 Time (s)

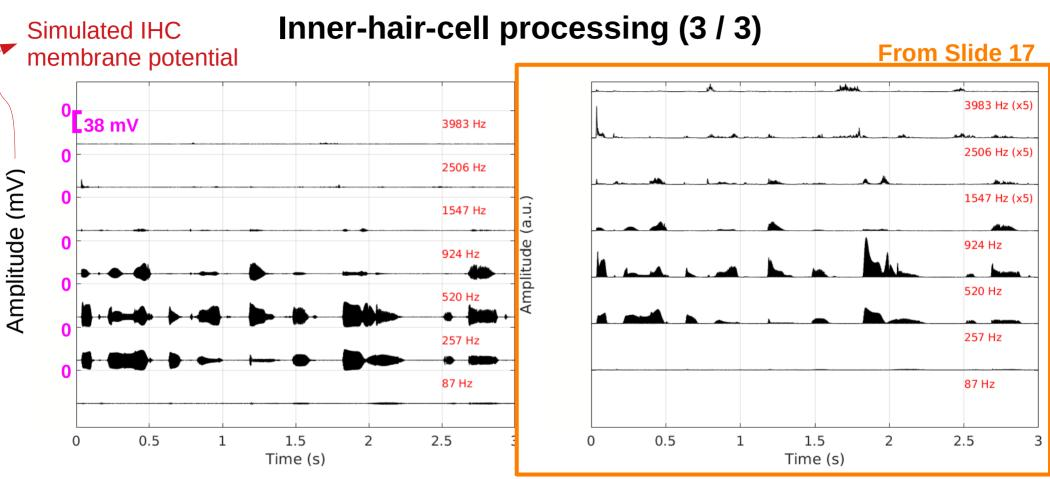
The voltage-gated channels

•



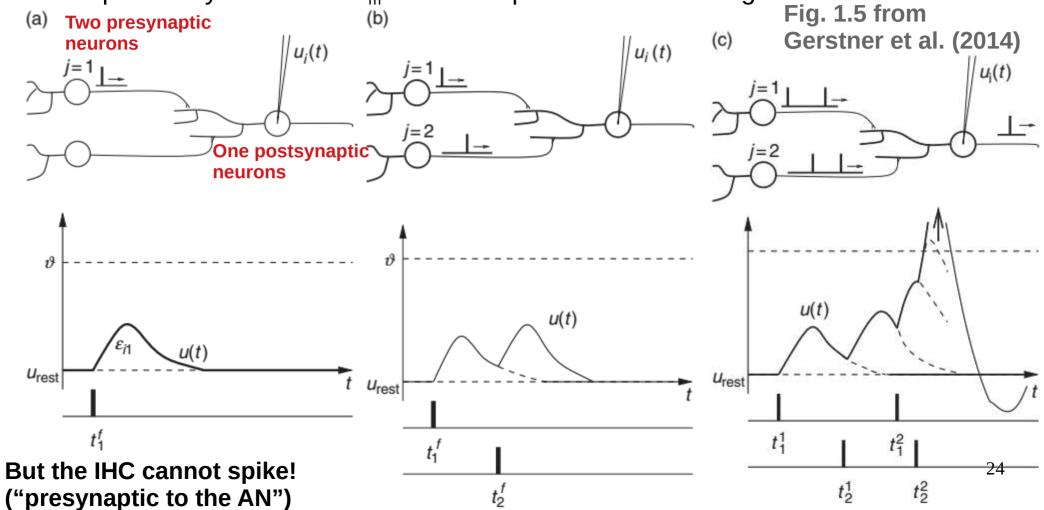
Described by a specific equation

22



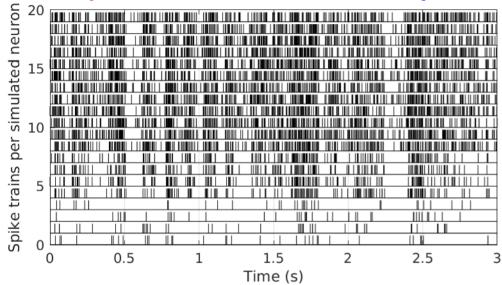
Negative potential (0 V for each channel indicated in magenta) Asymmetric waveforms along V_{rest} "Envelope extraction" too for high frequency channels

• One possibility was to use I_m to obtain spikes when reaching the neuron threshold (b) Fig. 1.5 from



Speech

Raster plots:

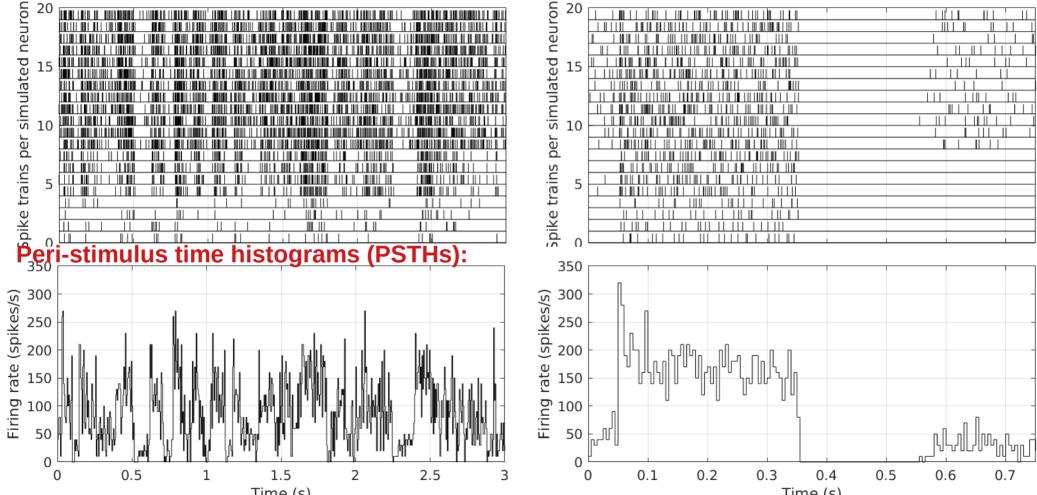


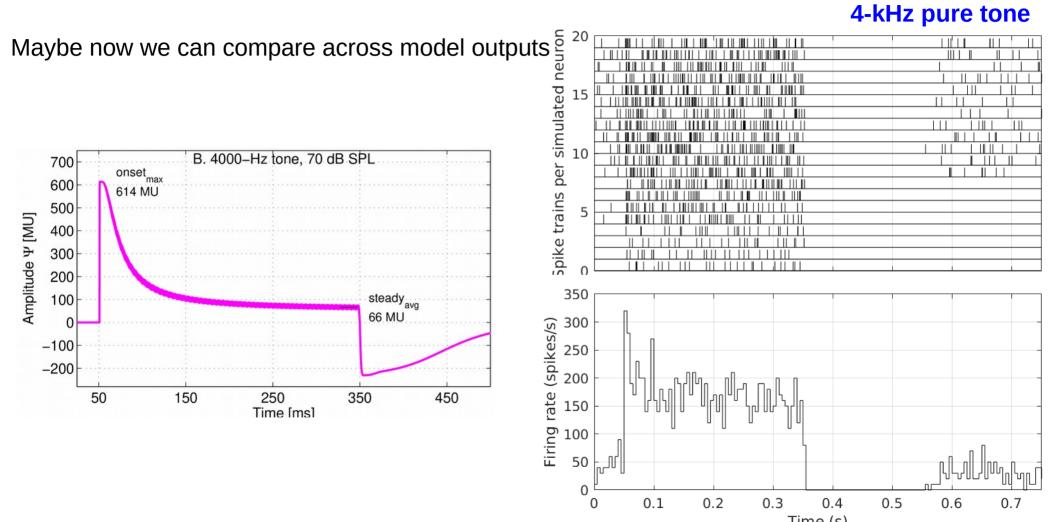
• Here I am showing the output of the spike model used in one of the models ("bruce2018" from Bruce et al., 2018)

Raster plots:

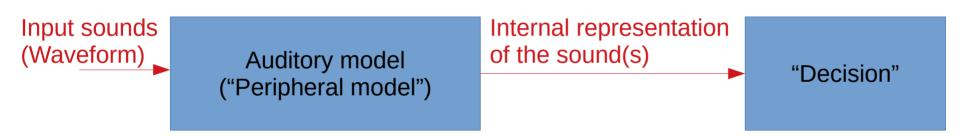
Speech

4-kHz pure tone





Example of an application: Simultaneous masking



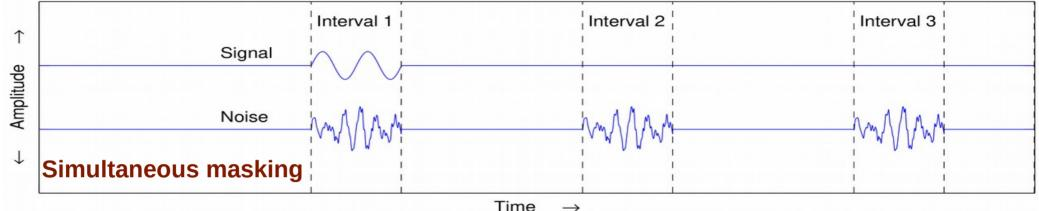
Simple task:

Yes, the target sound is present No, the target sound is absent

I will show one auditory task:

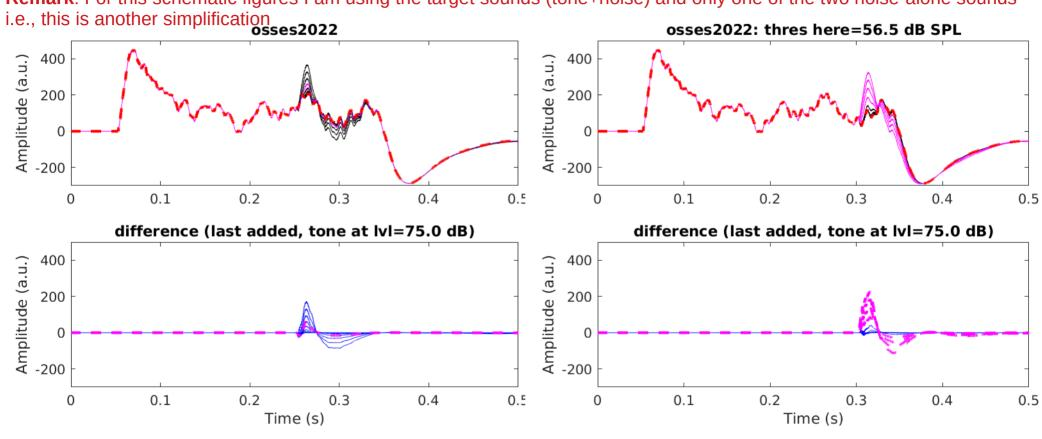
- Not modulated by cognitive aspects
- Based on bottom-up evidence

• There are *m* intervals (sounds), the listener is asked to pick up one:



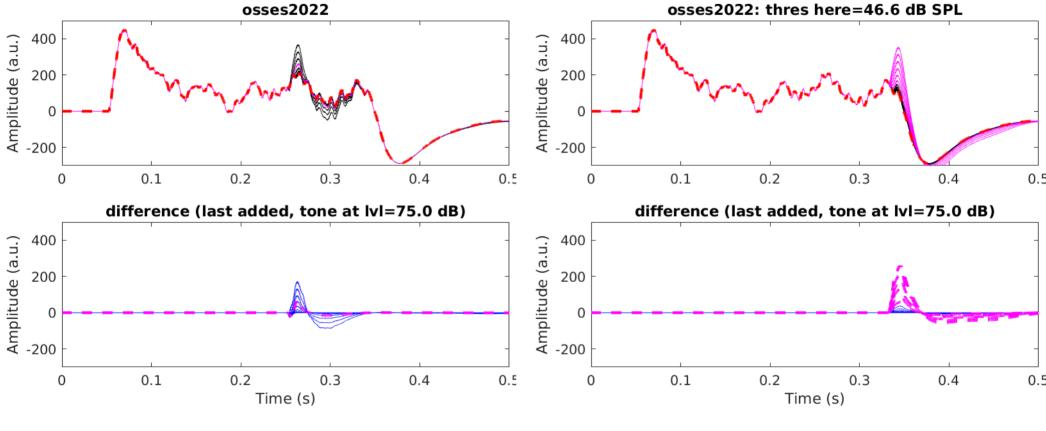
- If m = 3: "Which sound is different from the other two?"
- I will show a task where:
 - The noise is 300 ms long
 - The tone is 10 ms long in three conditions: simultaneously or after the noise
 - We look for the tone level at which the signal+noise interval is correctly detected

Remark: For this schematic figures I am using the target sounds (tone+noise) and only one of the two noise-alone sounds



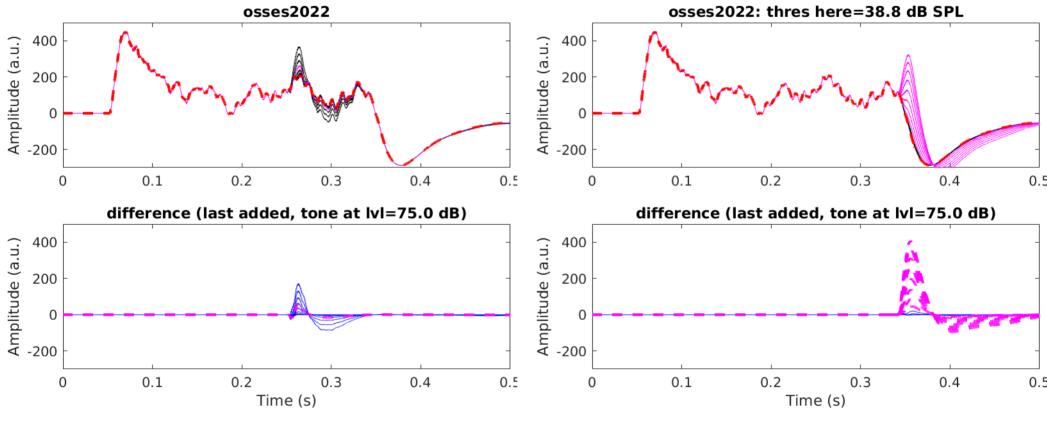
Tone onset at time 250 ms

Tone onset at time 300 ms



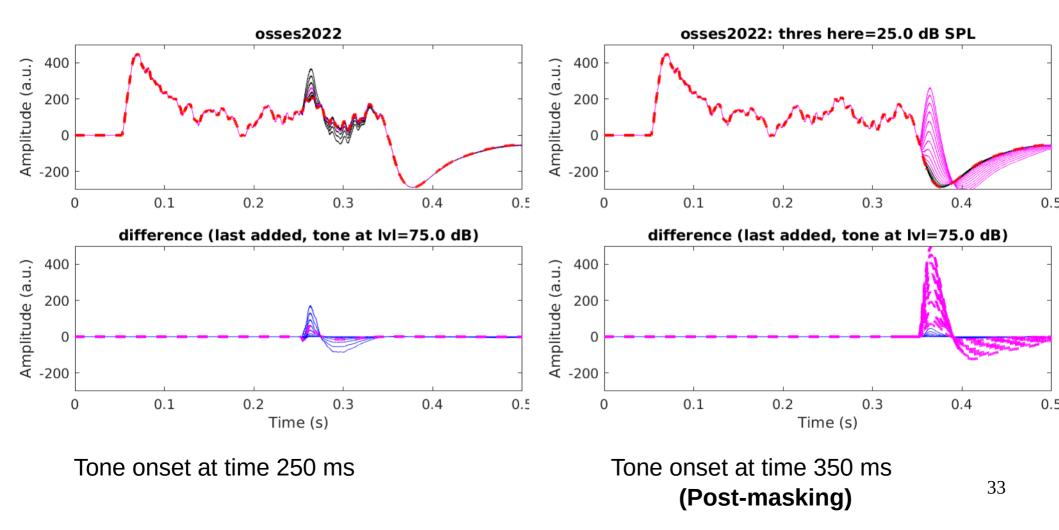
Tone onset at time 250 ms

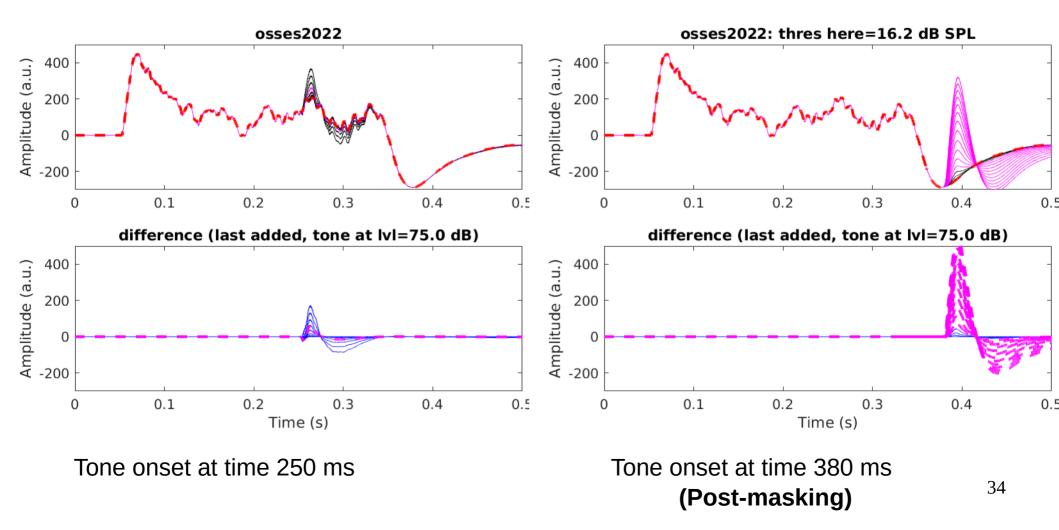
Tone onset at time 330 ms

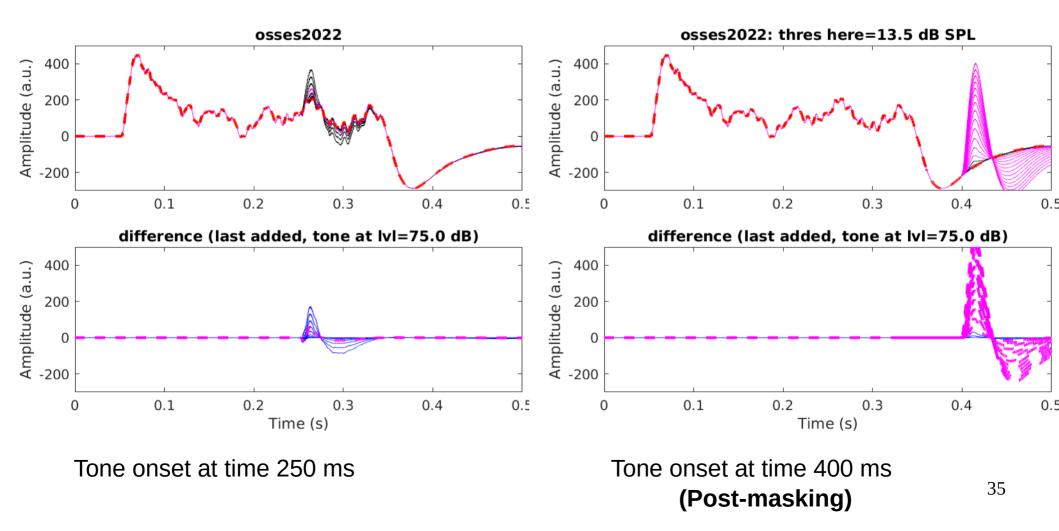


Tone onset at time 250 ms

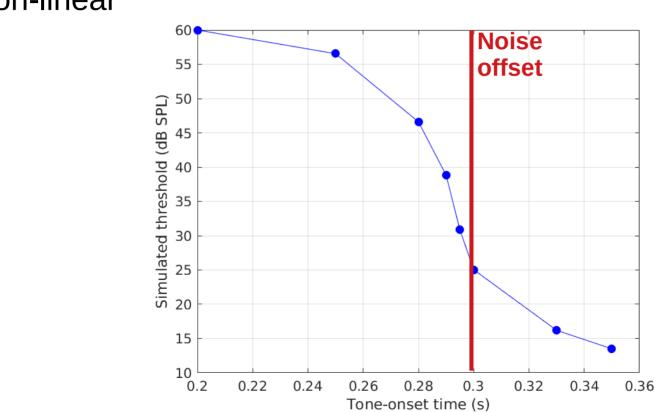
Tone onset at time 340 ms







• Putting all the simulation thresholds together:



 This is a non-linear problem

Summary

- This study (the paper) compares different models and use them on the same set of sounds, independent of the rationale of each model
- Different models will give different (but hopefully comparable) results:
 - Make sure you are aware of the capabilities of the specific models
 - Warning: Not all model descriptions are always available (codes somewhere?)
- In this lecture, I showed some physiological aspects that have inspired "functional implementations"
- I showed an example of application (not shown in the paper)
- Different models have been validated with different sounds and more complex models are not necessarily best to other models (you need to check that, if not shown in the literature)
- Make sure your simulations are replicable, and that you can use your model with different sets of parameters without having to re-program:
 - For instance, use



References

Altoè, A., Pulkki, V., & Verhulst, S. (2017). Model-based estimation of the frequency tuning of the inner-hair-cell stereocilia from neural tuning curves. *J. Acoust. Soc. Am.*, 141, 4438–4451. doi:10.1121/1.4985193

Barnes, N. (2010). Publish your computer code: It is good enough. Nature, 467(7317), 753. doi:10.1038/467753a

- Bruce, I. C., Erfani, Y., & Zilany, M. S. A. (2018). A phenomenological model of the synapse between the inner hair cell and auditory nerve: Implications of limited neurotransmitter release sites. *Hear. Res.*, *360*, 40–54. doi:10.1016/j.heares.2017.12.016
- Gerstner, W., Kistler, W., Naud, R., & Paninski, L. (2014). Neuronal Dynamics: From Single Neurons to Networks and Models of Cognition. Cambridge University Press.

Majdak, P., Hollomey, C., & Baumgartner, R. (2021). AMT 1.0: the toolbox for reproducible research in auditory modeling.

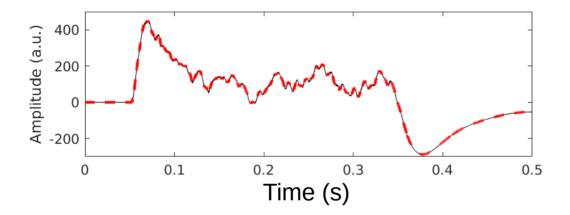
- Maxwell, B., Richards, V., & Carney, L. (2020). Neural fluctuation cues for simultaneous notched-noise masking and profile-analysis tasks: Insights from model midbrain responses. *J. Acoust. Soc. Am.*, 147, 3523–3537. doi:10.1121/10.0001226
- Osses, A., Varnet, L., Carney, L., Dau, T., Bruce, I., Verhulst, S., & Majdak, P. (2022). A comparative study of eight human auditory models of monaural processing. *ArXiv*, 1–24. doi:10.1051/aacus/2022008

Osses, A. (2018). Prediction of perceptual similarity based on time-domain models of auditory perception. Technische Universiteit Eindhoven.

Verhulst, S., Altoè, A., & Vasilkov, V. (2018). Computational modeling of the human auditory periphery: Auditory-nerve responses, evoked potentials and hearing loss. *Hear. Res.*, *360*, 55–75. doi:10.1016/j.heares.2017.12.018

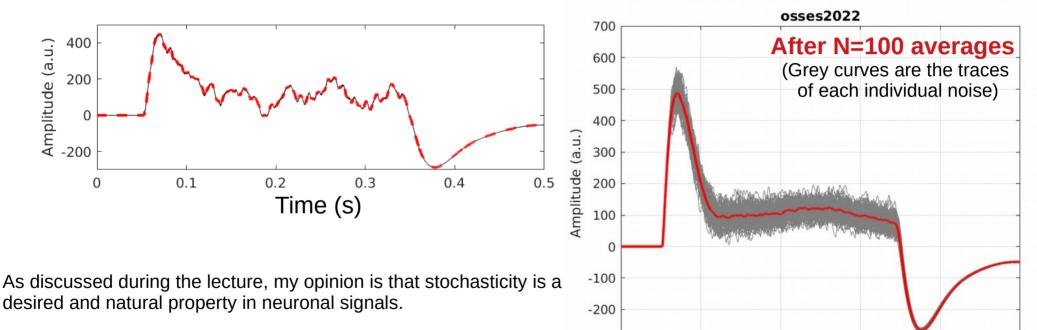
Extra slide (not shown during the lecture)

Out colleague/classmate Hugo didn't like the stochastic shape of the internal representation of the noise-alone interval (obtained from one noise) of slide 30:



Extra slide (not shown during the lecture)

Out colleague/classmate Hugo didn't like the stochastic shape of the internal representation of the noise-alone interval (obtained from one noise) of slide 30:



-300

0

0.1

0.2

Time (s)

0.3

In this talk I used only one noise (a "frozen noise") to better illustrate the auditory tasks.

40

0.5

0.4

References with hyperlinks

- Altoè, A., Pulkki, V., & Verhulst, S. (2017). Model-based estimation of the frequency tuning of the inner-hair-cell stereocilia from neural tuning curves. *J. Acoust. Soc. Am.*, 141, 4438–4451. doi:10.1121/1.4985193
- Barnes, N. (2010). Publish your computer code: It is good enough. *Nature*, *467*(7317), 753. doi:<u>10.1038/467753a</u>
- Bruce, I., Erfani, Y., & Zilany, M. (2018). A phenomenological model of the synapse between the inner hair cell and auditory nerve: Implications of limited neurotransmitter release sites. *Hear. Res.*, *360*, 40–54. doi:<u>10.1016/j.heares.2017.12.016</u>
- Gerstner, W., Kistler, W., Naud, R., & Paninski, L. (2014). *Neuronal Dynamics: From Single Neurons to Networks and Models of Cognition*. Cambridge University Press.
- Majdak, P., Hollomey, C., & Baumgartner, R. (2022). AMT 1.x: A toolbox for reproducible research in auditory modeling. *Acta Acustica*, *6*, 19. doi:10.1051/aacus/2022011
- Maxwell, B., Richards, V., & Carney, L. (2020). Neural fluctuation cues for simultaneous notched-noise masking and profile-analysis tasks: Insights from model midbrain responses. *J. Acoust. Soc. Am.*, 147, 3523–3537. doi:10.1121/10.0001226
- Osses, A. (2018). *Prediction of perceptual similarity based on time-domain models of auditory perception*. Ph.D. thesis. Technische Universiteit Eindhoven. (tel-03871102)
- Osses, A., Varnet, L., Carney, L., Dau, T., Bruce, I., Verhulst, S., & Majdak, P. (2022). A comparative study of eight human auditory models of monaural processing. *Acta Acust.*, *6*, 17. doi:<u>10.1051/aacus/2022008</u> (<u>hal-03666259</u>)
- Verhulst, S., Altoè, A., & Vasilkov, V. (2018). Computational modeling of the human auditory periphery: Auditory-nerve responses, evoked potentials and hearing loss. *Hear. Res.*, 360, 55–75. doi:10.1016/j.heares.2017.12.018