

The online processing of Korean case by native Korean speakers and second language learners as revealed by eye movements

Cheryl Frenck-Mestre, Hyeree Choo, Ana Zappa, Julia Herschensohn, Seung-Kyung Kim, Alain Ghio, Sungryung Koh

▶ To cite this version:

Cheryl Frenck-Mestre, Hyeree Choo, Ana Zappa, Julia Herschensohn, Seung-Kyung Kim, et al.. The online processing of Korean case by native Korean speakers and second language learners as revealed by eye movements. Brain Sciences, 2022, 10.3390/brainsci12091230. hal-03900053

HAL Id: hal-03900053 https://hal.science/hal-03900053

Submitted on 15 Dec 2022

HAL is a multi-disciplinary open access archive for the deposit and dissemination of scientific research documents, whether they are published or not. The documents may come from teaching and research institutions in France or abroad, or from public or private research centers. L'archive ouverte pluridisciplinaire **HAL**, est destinée au dépôt et à la diffusion de documents scientifiques de niveau recherche, publiés ou non, émanant des établissements d'enseignement et de recherche français ou étrangers, des laboratoires publics ou privés.



Article



1

2

3

4

5

6

7

8

9

10

11

12

The online processing of Korean case by native Korean speakers and second language learners as revealed by eye movements

Cheryl Frenck-Mestre,^{1,2} Hyeree Choo⁴, Ana Zappa⁶, Julia Herschensohn³, Seung-Kyung Kim⁵ and Alain Ghio^{1,2} & Sungryung Koh⁴

- ^{1.} Aix-Marseille Univ.
- ^{2.} Centre National de Recherche Scientifique
- ^{3.} University of Washington
- Seoul National University
- ^{5.} University of Utah
- Aix-Marseille Univ.

Abstract: We examined the online processing of nominal case morphology in Korean by native 13 speakers and second language (L2) learners by contrasting canonical (SOV) and scrambled (OSV) 14structures, across auditory (Experiment 1) and written (Experiment 2) format. Moreover, we com-15 pared different instances of nominal case marking: accusative (NOM-ACC) and dative (NOM-16 DAT). During auditory processing, Koreans showed incremental processing based on case infor-17 mation, with no effect of scrambling or specific case marking. In contrast, the L2 group showed no 18 evidence of predictive processing and was negatively impacted by scrambling, especially for the 19 accusative. During reading, both Koreans and the L2 group showed a cost of scrambling on first 20 pass reading times, specifically for the dative. Last, L2 learners showed better comprehension for 21 scrambled dative than accusative structures across formats. The current set of results provides a 22 complete and complex picture of the factors that affect the online processing of nominal case mor-23 phology. 24

Keywords. Case morphology; Korean; eye movements; L2; reading; visual world

25 26

27

1. Introduction

Previous psycholinguistic research has amply documented native speakers' imme-28 diate sensitivity to morphosyntactic factors during online processing, as demonstrated by 29 their ability to use features such as number, gender or case to predict upcoming elements 30 (Hopp, 2016; Kamide, Altmann et al., 2003; Kamide, Scheepers et al., 2003). Given this, the 31 role of nominal case marking in canonical and scrambled sentences has been one of ex-32 tensive investigation in psycholinguistic studies in both auditory and visual contexts and 33 in various European and Asian languages (Hopp, 2010, 2015; Mitsugi & MacWhinney, 34 2016; Kamide, Altman & Haywood, 2003). 35

In contrast, research on L2 learners has generally revealed a lesser capacity to process 36 morphosyntactic markers online, either to compute structure or to predict upcoming ele-37 ments (Clahsen & Felser, 2006; Hopp, 2015). Studies that have examined auditory sen-38 tence processing have shown dramatic differences between native speakers and L2 learn-39 ers as concerns their ability to process grammatical case incrementally across several lan-40guages, including Korean (Frenck-Mestre et al., 2018) German (Hopp, 2015) and Japanese 41 (Mitsugi & MacWhinney, 2016). During reading, differences between native speakers' 42 abilities and those of L2 learners are often observed, but to a lesser extent than during 43 auditory processing (Hopp, 2006; C.N. Jackson, 2008, Jackson et al., 2012), an issue that we 44

Citation: Frenck-Mestre, C.; Zappa, A.; Herschensohn, J.; Kim, S.-K.; Ghio, A. The online processing of Korean case by native Korean speakers and second language learners as revealed by eye movements. *Brain Sci.* 2022, *12*, x. https://doi.org/10.3390/xxxxx

Academic Editor(s):

Received: date Accepted: date Published: date

Publisher's Note: MDPI stays neutral with regard to jurisdictional claims in published maps and institutional affiliations.



Copyright: © 2022 by the authors. Submitted for possible open access publication under the terms and conditions of the Creative Commons Attribution (CC BY) license (https://creativecommons.org/licenses/by/4.0/). address in the present paper. It is unclear whether L2 learners' shortcomings are to be 45 attributed to an underuse of syntactic information (Clahsen & Felser, 2006, 2018) or to 46 limited processing capacities given that several learner and contextual features (e.g. pro-47 ficiency level, working memory capacity and task demands) influence results for L2 learn-48 ers (Havik, Roberts, Van Hout, Schreuder & Haverkort, 2009; Jackson & Bobb, 2009; Jack-49 son & Dussias, 2009). While both monolingual children and adults of case-marking lan-50 guages are sensitive to case for predictive processing in non canonical word order (e.g. 51 scrambling), they use a range of top-down and bottom-up cues. In contrast, bilingual chil-52 dren and adults rely more on word order, often misparsing structures in non-canonical 53 order (Duguine & Kopke, 2019; Frenck-Mestre et al., 2018; Janssen & Meir, 2019). 54

Herein, we present data from two experiments conducted with native speakers and 55 intermediate L2 learners of Korean whose L1 was French, to test the role of case marking 56 and word order during online comprehension in both auditory and written format. We 57 first outline the relevant grammar and orthography of the Korean and French languages 58 and then describe previous research of online processing of case by native and L2 popu-59 lations. We then develop the present study, which in Experiment 1 used a visual world 60 auditory paradigm and in Experiment 2 adapted the same materials to a reading experi-61 ment in which eye movements were recorded. Finally, we discuss our results in terms of 62 the over-arching questions, concluding that the modality of presentation is significant, 63 that the specific type of nominal case plays a role and that L2 learners show a pattern of 64 processing more similar to that of native speakers during reading than auditory pro-65 cessing. 66

1.1. Characteristics of Korean

Korean shares numerous phonological and morphological features of languages in 68 the "Altaic" family, which regroups a swath of languages spoken across central and south-69 east Asia. Among these characteristics are agglutination, head final word order and vowel 70 harmony. However, these typological similarities have not proven decisive in determin-71 ing a common ancestry between Korean and the "Altaic" group (Georg et al., 1998), any 72 more so than between Korean and Japanese (Lee and Ramsey, 2011). Nonetheless, Korean 73 is indeed a head final, agglutinative language that has canonical SOV word order (Sohn, 74 1999) and presents vowel harmony in a limited class of words in modern Korean (Finley, 75 2006). It does not allow for the oral realization of consonant clusters and when they occur 76 in written format only one consonant is produced within a syllable, due to various pho-77 nological rules (Kim, 2002; Pidanziak & Witty, 2011). Korean nouns are not marked for 78 gender and only optionally marked for number but are generally marked for case. Exam-79 ples 1 and 2, below, illustrate the nominative, accusative, dative and locative case in Ko-80 rean as well as the topic marker. These case particles are regularly produced, although 81 they may be dropped in informal speech under certain conditions. Korean does not ex-82 press verbal agreement in either person or number, however; it has a complex morpho-83 logical system to denote different registers/politeness levels and marks for tense and as-84 pect. 85

1. 오늘은 소년이 학교에서 점심을 먹었다	F
-------------------------	---

Oneuleun sonyeoni haggyoeseo jeomsimul moegeossta	87
Today _{top} boy _{nom} school _{loc} lunch _{acc} ate.	88
Today, the boy ate lunch at school.	89
	90

2. 어제 의사(가) 소년(에게) 책(을) 주었습니다

Eoje uisaka sonyeonege chaekul jueosseubnida

67

86

91

3a.

Yesterday doctor_{nom} boy_{dat} book_{acc} gave

Yesterday, the doctor gave a book to the boy

Modern Korean predominately uses the standardized form of Hangul (한글), illus-95 trated in examples 1 and 2, to orthographically represent speech. It is a morphophonemic 96 alphabetic script comprised of 24 letters that represent the 40 phonemes of Korean, which 97 include 19 consonants (14 simple, 5 of which are doubled) and 21 vowels, which comprise 98 8 simple vowels (\restriction [a], \perp [o], \dashv [A] \mid [i], \pm [u], -[μ], \parallel [e], \dashv [ε]) and a further 13 dipthongs 99 created via the adjunction of either /j/, /w/ or /u/. Hangul was created in the mid 15th 100 century (Lee & Ramsey, 2011) to replace the Chinese morpho-syllabic writing system that 101 was originally used to transcribe the Korean language but which did not sufficiently rep-102 resent Korean phonemes. The Hangul writing system was adopted over several centuries 103 and originally enjoyed lower social status compared to Chinese. Mixed scripts combining 104 both Chinese and Hangul were the norm up until the 20th century, and Hangul itself was 105 not standardized until the late 20th century (Lee & Ramsey, 2011). Hangul shows the in-106 fluence of Chinese in that letters are not written linearly but in syllable blocks (kulja) that 107 generally comprise between 2 and 4 letters (jamo) and obey phonological constraints and 108 spatial properties (Pae, 2011). Brain imaging studies have examined whether Korean is 109 processed more similarly to Chinese or English, given the combined attributes of being 110 alphabetic and obeying syllable organization (Bai, Shi, Jiang, He & Weng, 2011; Kim, Liu 111 & Cao, 2017; Yoon; Cho, Chung & Park, 2005). The orthographic representation of Korean 112 adheres to CV syllable structure such that if a syllable block begins with a vowel, a null 113 grapheme (O) is inserted prior to the vowel (eg. 아버지 «abeoji» father), vs. 사과 «sa-114 kwa» apple). The grapheme to phoneme correspondence in modern Korean is highly reg-115 ular, if much less so in early stages of the development of the script (Lee & Ramsey, 2011), 116 i.e. it has a "shallow" orthography with a one-to-one mapping between phonemes and 117 graphemes aside from certain complex codas, but for which consistent phonological rules 118 apply (Pindziak & Witty, 2011). 119

1.2. Characteristics of French

French is an Indo-European language, derived from Latin. In contrast to Korean, it 121 is head initial and has canonical SVO word order. Verbs must agree in both number and 122 person with the sentential subject, although for regular verbs the oral realization of agree-123 ment is only distinguished for 3 forms across the 6 pronouns; French readers are indeed 124 sensitive to this syncretism (Frenck-Mestre et al., 2008; Jaffré & Fayol, 2006; Largy & Fayol, 125 2001). While French has canonical SVO order for declarative sentences with full noun 126 phrases, it diverges from such when referring to aforementioned nouns, in which case the 127 pronoun is cliticized and rises above the verb, as illustrated in 3a and 3b, below. Clitics 128 are encountered quite frequently, such that native French speakers are well accustomed 129 to processing SOV word order. In contrast to Korean, modern French nouns do not have 130 a morpheme that indicates case for full noun phrases that are direct objects, whether nom-131 inative or accusative, however; the dative is marked by the preposition "à" for full nouns, 132 as illustrated in 4a, and by a specific clitic form, as illustrated in 4b. 133

Marc voit Jacques. Mark sees Jacques. 135 3b. Marie le voit aussi. 136 Mary him sees also. Mary also sees him. 137

94

93

120

139

140

141

4a	Jean	parle	à.	Jacques
		r ·····		

John talks	to Jack.
------------	----------

4b.Il lui dit des choses importantes

He him says important things. He says important things to him.

Modern French uses the 26 letters of the Latin alphabet, along with 5 diacritics and 142 two specific forms ("œ" and "ae"), to transcribe speech. It is written linearly and, in com-143 parison to Korean, does not have systematic onsets and codas at the beginning and end of 144the syllables within a word, although the syllable has been claimed to be more prominent 145 in accessing words in French than say in English (Dumay, Frauenfelder & Content, 2002). 146 French orthography has a many-to-one mapping as concerns its correspondence with 147 speech; the 36 phonemes of French can be transcribed by 130 different graphemes, which 148 is the cause of considerable difficulty in acquiring the writing system and affects pro-149 cessing written sentences (Jaffré & Fayol, 2006; Carrasco & Frenck-Mestre, 2014; Frenck-150 Mestre et al., 2010). A French speaker acquiring Korean may thus find the grapheme to 151 phoneme correspondence far more transparent than in French, which has a deep orthog-152 raphy, but may experience initial difficulties when decoding letters due to their being 153 written in syllable blocks. 154

1.3. Online processing of case in native and non-native speakers

Numerous studies have examined the processing of grammatical case, in the aim of156understanding both how it is exploited by native speakers and whether non-native speak-157ers can achieve native-like proficiency. Below, we provide an overview of recent work158that is pertinent to this research question. We examine the results from studies of spoken159and written presentation successively as the two approaches often address different as-160pects of processing and have provided contrasting results for non-native speakers.161


1.4. Auditory processing of case

An elegant demonstration of how the human parser rapidly exploits grammatical 163 case was provided by Kamide, Altmann and Haywood (2003) in a visual world experi-164 ment conducted in Japanese, which obeys the Head final constraint akin to Korean. Native 165 Japanese speakers listened to auditory sentences while they viewed visual scenes; no ad-166 ditional task was imposed. Of particular interest to the present study, the two construc-167 tions that were compared differed in the case marking of the second NP, which was either 168 dative or accusative. Participants' anticipatory eye movements to the different elements 169 in the scene revealed that for dative utterances (NP1nom-NP2dat) a third NP was pro-170 jected, in line with the distributional properties of Japanese. This was not the pattern of 171 eye movements observed for accusative utterances (NP1nom-NP2acc), for which a third 172 NP is possible but less likely. Kamide et al. (2003) concluded that native Japanese listeners 173 used the combined syntactic information, provided by the case particles on the two first 174 nouns, to predict upcoming arguments. This result was replicated in Japanese with the 175 added factor that the same predictive processing was found for scrambled dative struc-176 tures (Mitsugi & MacWhinney, 2016). The same conclusion was reached in two visual 177 world paradigm studies conducted in German (Kamide, Scheepers & Altmann, 2003; 178 Hopp, 2015). Utterances had either canonical SVO or scrambled OVS word order. Inde-179 pendent of word order, native speakers predicted the correct thematic role for the second 180 noun, based on the case marked determiner preceding the first noun and semantic re-181 strictions of the verb, and directed their gaze to it prior to its enunciation. Akin to the data 182

162

from Japanese (Kamide et al., 2003a; Mitsugi & MacWhinney, 2016), no differences were found between canonical (SVO) and scrambled (OVS) word order until after the information from the first two words had been integrated.

Recently, we used a modified visual world paradigm to investigate this question in 186 Korean (Frenck-Mestre et al., 2018). Participants saw two line drawings for 1 second, as 187 illustrated in Figure 1, prior to the onset of the utterance that described one of the two 188 drawings. The utterances had either canonical SOV or scrambled OSV word order for both 189 monotransitive accusative and dative structures and all nouns were marked for case. In 190 monoclausal sentences, scrambling does not require long-distance movement involving 191 filler-gap configurations, but does require the processing of case-marking that indicates 192 grammatical roles (Takahashi & Hulsey, 2009). The eye movement record showed une-193 quivocally that native speakers exploited case to predict the structure of the utterances. 194 No effects were found during the auditory processing of the first noun. However, starting 195 at the second noun, participants directed their gaze to the correct image based on the com-196 bined case marking of the two nouns. This was true irrespective of word order (SOV vs. 197 OSV) and structure (accusative or dative). Hence, native Koreans showed no particular 198 cost of scrambling in syntactically simple utterances (cf. Mitsugi & MacWhinney, 2016, in 199 Japanese) and rapidly integrated case marking to predict the final interpretation. 200



202 203

201

Figure 1. Example of line drawings presented simultaneously with the auditory sentence in Experiment 1.

The results obtained for native speakers contrast sharply with those reported for L2 204 learners. In 3 independent studies, conducted in Korean (Frenck-Mestre et al., 2018), Jap-205 anese (Mitsugi & MacWhinney, 2016) and German (Hopp, 2015) that used the same para-206 digm as the studies conducted with native speakers (Frenck-Mestre et al., 2018; Kamide 207 et al., 2003a; 2003b), L2 learners failed to exploit case online. No anticipatory looks to the 208 correct element in the scene were observed when processing either nominal case particles 209 (Frenck-Mestre et al., 2018; Mitsugi & MacWhinney, 2016) or case marked NPs and verb 210 semantics (Hopp, 2015). Furthermore, L2 learners responded distinctly to dative as op-211 posed to accusative particles (Frenck-Mestre et al., 2018). When L2 learners did make an-212 ticipatory looks, they systematically adopted a strategy based on canonical word order, 213 thus ignoring the information provided by case in scrambled utterances (Hopp, 2015; 214 Mitsugi & MacWhinney, 2016). Across these studies, the common pattern of results was 215 either the delayed integration of case information, or even the absence of integration. 216 Moreover, this was found for advanced late learners as well as for less proficient learners 217 (Hopp, 2015) and for L2 learners whose L1 was either typologically similar or distant as 218 concerns the system of nominal case particles (Frenck-Mestre et al., 2018). 219

Native speakers and L2 learners thus differ substantially in their ability to exploit 220 case during auditory processing. However, one can question whether the transitory na-221 ture of speech played an important role. Indeed, in all three L2 studies cited above, the 222 learners did eventually converge upon the correct interpretation (but see Frenck-Mestre 223 et al., 2018). The question, thus, is whether written format would provide a different pat-224 tern of results, if not as concerns predictive processing but the ability to immediately ex-225 ploit case information altogether. Several studies, summarized below, have addressed this 226 question. 227

1.5. Written processing of case

The majority of studies of written processing of case in L2 learners has examined 229 single sentences and has been conducted within the framework of structural based ac-230 counts of parsing (cf. Hopp, 2007, 2009; Jackson, et al., 2012). Several studies have been 231 conducted in German, due to its robust case marking system, which presents a particular 232 challenge for adult L2 learners (cf. Hopp, 2006, 2007, 2009; C.N. Jackson, 2008; Jackson & 233 Bobb, 2009; Jackson & Dussias, 2009, Jackson et al., 2012). These studies have often ex-234 ploited structural ambiguities, which can arise due to syncretism in German case mor-235 phology. The results provide a complex answer to the question of whether and when 236 adults who have acquired a second language after early childhood incorporate the gram-237 matical/thematic information provided by nominal case to process sentence meaning. 238 Hopp (2006) and C.N. Jackson (2008) reported that "near-native" and highly proficient L2 239 participants performed in similar fashion to native controls. Both groups showed in-240 creased self paced reading times at the critical NP for scrambled (OS) compared to canon-241 ical (SO) word order in embedded relative clauses. In contrast, intermediate L2 learners 242 either did not show online effects or only at sentence end. However, in a replication study 243 that recorded eye-movements, Jackson and colleagues (2012) concluded that intermediate 244 L2 readers do in fact show immediate sensitivity to grammatical information provided by 245 case marked determiners. Two other self paced reading studies conducted in German pro-246 vided mixed results. One showed that advanced L2 learners displayed online sensitivity 247 to case and a pattern of processing similar to but not identical to native speakers (Jackson 248 & Dussias, 2009), while the other, despite being a close replication, did not (Jackson & 249 Bobb, 2009). However, the two studies differed in task demands as concerns the require-250 ment to make a grammatical judgment, which may have prompted participants to make 251explicit use of case. 252

Despite the numerous factors that apparently come into play in L2 processing, the overall picture from the above cited studies suggests that, even if not part of the L1 gram-254 mar, grammatical case can be exploited online during reading once the learner has 255 achieved sufficient proficiency. This differs from the overall consensus for auditory pro-256 cessing, however; none of the studies that examined auditory processing recruited "near 257 native" or even highly proficient learners. 258

1.6. Present study

Herein, we examined the online processing of nominal case particles in Korean. As 260 an overt case-marked language with canonical SOV constituent word order that allows 261 for movement (scrambling) of arguments, Korean provides a rich test bed to explore pro-262 cessing of case. We compared processing for native Koreans to that of L2 learners of Ko-263 rean whose native language was French, which is not overtly case-marked, shows SVO 264 constituent order and disallows scrambling. To address the question of how the modality 265 of presentation may affect the capacity to process case online, we compared auditory pro-266 cessing (Experiment 1) to reading (Experiment 2). We examined processing for both ca-267 nonical (SOV) and scrambled (OSV) word order. 268

To delve deeper into the question of Korean case, we compared processing for dative 269 and accusative structures. There are numerous differences between the behavior of two 270

228

253

302

"grammatical" case particles, the nominative and accusative, and "semantic" ones, nota-271 bly the dative (Kim & Choi, 2004). One such difference concerns ellipsis, i.e. where the 272 particle is dropped. Various offline studies of Korean have shown that the nominative and 273 accusative are subject to ellipsis (Ahn & Herschensohn, 2013; Chung & Lee, 2017; Lee & 274 Choi, 2010; Lee & Song, 2012), although ellipsis obeys constraints (Ahn & Cho, 2007; 275 Aissen, 2003; Chung & Lee, 2017; Kwon & Zribi-Hertz, 2008; Lee & Gordon, 2007, Lee & 276 Ramsey, 2011; Sohn, 1999). In contrast, ellipsis is rarely attested for dative case, which can 277 be attributed to its ranking (Aissen, 2003; Lee, 1999). Dative case particles also differ from 278 the nominative and accusative as concerns the alternation of phonological form. To main-279 tain CV structure, the majority of nominal case particles are phonologically constrained, 280 having +V structure for nouns that have a coda consonant (VC# or CVC#) versus +CV for 281 nouns that do not (V# or CV#). To illustrate, there are two forms for the nominative ($^{0}/7$) 282 i/ka) accusative (을/를 ul/lul), instrumental (으로/로 ulo/lo) and vocative (아/야 a/ya) as 283 well as for the topic particle (은/는 un/nun), suffixed to nouns ending with a consonant 284 and vowel, respectively. These variations are purely phonological, with no semantic con-285 tent. This stands in contrast to the dative case marker, which also has two forms (에/에게 286 ey/eykey) but which alternate based on the semantic properties of the noun it attaches to 287 (inanimate and animate, respectively; idem for the locative (애서/애개서 eyseo/eykeyseo). 288 Studies of L2 learners and heritage speakers have shown that the various phonetic, gram-289 matical and semantic differences for the dative as opposed to the nominative and accusa-290 tive particles affect the ability to produce and understand these particles, with a definite 291 advantage for dative (Frenck-Mestre et al., 2018; Kim, O'Grady & Schwartz, 2018). 292

In relation to scrambling in Korean, not all orders are permissible, depending on 293 whether two NPs share the same grammatical case and/or animacy value, whether they 294 are both arguments, etc. (Cho & Choe, 2001; Ko, 2018; E. Lee, 2007). In the present study, 295 we considered rather simple instances of permutations, contrasting canonical SOV and 296 scrambled OSV orders for both monotransitive accusative and dative structures, as illus-297 trated in 5a through 6b. All materials had the same structure as in these examples, with 298 two initial NPs marked as either nominative and accusative or nominative and dative, in 299 either canonical or scrambled word order, followed by the verb. 300

```
5a. 아이가 어머니를 깨운다.
```

aika eomeonilul kkaeunta

	child _{nom} mother _{acc} wake-Pres Ind	303
	'The child wakes the mother'	304
5b	. 어머니를 아이가 깨운다.	305
	Eomeonilul aika kkaeunta	306
	mother _{acc} child _{nom} wake-Pres Ind	307
	'The child wakes the mother'	308
6a	환자가 의사에게 이야기한다	309
	Hwanja-ka uisa-eykey iyakihanta	310
	patientnom doctordat say hello to-Pres Ind	311
	'The patient says hello to the doctor'	312

6b. 의사에게 환자가 이야기한다

Uisaeykey hwanjaka iyakihanta

doctor_{dat} patient_{nom} say hello to-Pres Ind

'The patient says hello to the doctor'

For the structures illustrated above, both orders are permissible although SOV order 317 is canonical and observed more frequently than scrambled OSV order (K-H Jackson, 2008; 318 Ko, 2018; cf. Frenck-Mestre et al. 2018 for further discussion). Frequency of occurrence 319 may play a greater role in processing for non-native than native speakers (Frenck-Mestre 320 et al., 2018; Hopp, 2015; Mitsugi & MacWhinney, 2016). There is also debate concerning 321 the processing cost linked to scrambling (Choi, 1996; Imamura, Sato & Koizumi, 2016; K-322 H Jackson, 2008; Ko, 2018; Koizumi & Tamakoa, 2010; for a more in depth discussion, we 323 refer the reader to Frenck-Mestre et al., 2018). Non-canonical OSV scrambled structures 324 may be considered syntactically more complex (Chomsky, 1995), but whether this is evi-325 denced in processing depends upon the method and structures employed (Imamura et 326 al., 2016; Koizumi & Tamakoa, 2004; 2010; Mitsugi & MacWhinney, 2010; Miyamoto & 327 Takahashi, 2002; Shibata, Suzuki, Kim, Gyoba, & Koizumi, 2005; Yamashita, 1997). If par-328 ticipants rapidly parse scrambled elements, no immediate processing cost may appear 329 (Ahn, 2015; Lee, et al., 2007; Miyamoto & Takahashi, 2004; Shibata et al., 2005). 330

Given earlier research, we predict that native speakers will use case and word order 331 as cues during online processing for both auditory and written sentences. This should 332 translate, during auditory processing, into a greater proportion of looks to the correct im-333 age, starting from the onset of the second noun, due to native speakers predicting the 334 upcoming elements of the sentence based on the case marking of N1, They should exploit 335 case information incrementally as the utterance unfolds to build a syntactic representa-336 tion, whether for canonical or scrambled word order. During reading, if there is a cost 337 associated with scrambling, native readers should show increased reading times at the 338 first noun, for scrambled (OSV) sentences compared to canonical (SOV) word order. For 339 L2 learners, we predict that they will be insensitive to case during auditory processing, 340 relying on word order, in line with previous results (Frenck-Mestre et al., 2018; Hopp, 341 2015; Mitsugi & MacWhinney, 2016). Thus, no preference for either image should be ap-342 parent prior to the processing of the verb and our L2 learners should misinterpret scram-343 bled (OSV) utterances. However, we expect to observe an advantage, in the L2 learners 344 for dative as opposed to accusative case (Frenck-Mestre et al., 2018). During reading, 345 which may allow L2 learners more time to process the various elements given that we 346 used eye tracking and no time constraints were imposed, we hypothesize that L2 learners 347 may show more native-like processing. Hence, if scrambled structures incur a cost, we 348 predict increased reading times at the initial noun compared to canonical structures in like 349 fashion to native readers of Korean. 350

The current study presents several advantages. First, we examined online processing 351 across formats for the same linguistic materials. Second, the recording of eye movements 352 provides a millisecond precise record of processing, which allowed us to pinpoint when 353 participants exploited case during auditory processing and a finer grained measure than 354 self-paced reading to determine whether scrambling incurred a cost. Third, the direct 355 comparison of different types of case marking is novel. Last, we address the currently 356 debated "replication crisis" in that our first experiment employed the same paradigm and 357 materials as Frenck-Mestre et al. (2018) but with new participant groups. 358

2. Experiment 1

360

359

313

314

315

The first experiment served both as a basis of comparison for our second experiment 361 and an extension of our earlier work (Frenck-Mestre et al., 2018). In that study, we per-362 formed a cross-linguistic comparison by examining the performance of two L2 learner 363 groups whose native language was either typologically close to Korean as concerns nom-364 inal case marking and head final properties (Kazakh) or typologically distant (French) to 365 a group of native Koreans. As outlined above, the typological distance between the learn-366 ers' L1 and Korean did not suffice to explain the pattern of results. In relation to our pre-367 vious study (Frenck-Mestre et al., 2018), the L2 learner group recruited for the present 368 study comprised what can be termed as "classroom learners" having acquired Korean in 369 a university curriculum and living in their country of origin (France) without any outside 370 use of Korean. None had lived for any length of time in Korea or a Korean-speaking com-371 munity in France. This factor is of importance, given that our previous results were re-372 ported for L2 learners living in Korea, who had been immersed in the Korean language 373 for several months. As such, it is possible that the current study may not replicate the 374 previous pattern of results as concerns the differential sensitivity to dative and accusative 375 structures, if such stems from exposure as opposed to any explicit instruction. Indeed, the 376 distributional properties of a language are implicitly acquitted via experience. 377

We used the modified visual world paradigm, illustrated in Figure 1, above, to follow 378 participants' online processing of auditory sentences. The auditory materials were composed of simple declarative sentences such as illustrated in examples 5 through 6, in which 380 we manipulated word order (SOV vs. OSV) and sentence structure (accusative monotransitive vs. dative). All nouns were marked for case, as is appropriate for sentences devoid 382 of context in Korean (Ahn, 2015). 383

2.1. Methods.

2.1.1. Participants.

Twenty-seven native speakers of French (25 female, M_{age} = 21.4 years, range = 18-27, 386 SD = 2.2), enrolled in their 3rd year of Korean at Aix-Marseille University (AMU) (M = 3.7 387 years, range = 6-7 semesters, SD = 0.4 mo.) and 16 native Korean speakers (10 female, M_{age} 388 = 18.7 years, range = 18-20, SD = 8 mo.) enrolled in their first or second year at Seoul Na-389 tional University (SNU) participated. None had participated in our previous study 390 (Frenck-Mestre et al., 2018). None presented ocular-motor deficits or history of neurolog-391 ical insult. All participants gave informed written consent and were monetarily compen-392 sated. The study was approved by the ethics committees at AMU and SNU. 393

L2 participants completed a language background questionnaire that queried their 394 duration of stay in Korea (13 participants had never been to Korea or immersed; the mean 395 for the other 14 was 2.6 mo., range = 1-6 mo., SD = 1.9 mo), first exposure to Korean (M = 396 18.6 years, range = 16-23, SD = 1.9 years) and aspects of self-rated proficiency. In a post-397 test measure of vocabulary and case morphology, all participants correctly produced the 398 written French translations of the materials and gave the correct grammatical description 399 of the nominal case markers ($M_{\text{score}} = 97.3\%$, range = 94% - 100%, SD = 2.1%)) as did the 400 Korean controls ($M_{\text{score}} = 100\%$, SD = 0%). 401

2.1.2. Stimuli. Stimuli.

Forty auditory sentences, each paired with a visual scene comprised of 2 line draw-403 ings served as experimental stimuli. The materials were taken from our previous study 404 (Frenck-Mestre et al., 2018). We used a within participant 2x2 design, defined by Case 405 (dative vs. accusative) and Order (canonical (SOV) vs. scrambled (OSV)). Each auditory 406 sentence was presented in canonical and scrambled word order across 2 counter-balanced 407 lists. Each list contained 20 accusative and 20 dative utterances, with 10 of each type in 408canonical and in scrambled order. The sentences were created from a set of 5 monotransi-409 tive accusative and 5 dative verbs and 20 pairs of concrete nouns. All nouns were marked 410 for case (nominative, accusative, dative). All verbs were produced in the inflected form 411

402

384

for standard newspaper reporting. Each of the 10 verbs was presented in 4 auditory sen-412 tences with 4 different noun pairs. All nouns were marked as object (dative or accusative) 413 and as subject equally often across the set of 5 dative and 5 accusative verbs. For 3 of the 414 5 dative verbs a third, accusative noun was presented. This was due to our selection of 415 high frequency verbs and their constraints. For all dative utterances, the accusative noun 416 was always in the third position. All nouns and verbs were selected to be part of the L2 417 learners' vocabulary. The pairing of two nouns with a given verb was constrained by se-418 mantics and by the possibility of creating unambiguous visual scenes. Twenty filler sen-419 tences comprising various structures with one or two nouns and a verb were also pre-420 sented in each list. (eg. 개가 고양이를 물다 dognom catacc bites; and 종이가 흰색이다; 421 papernom white is). 422

Utterances were recorded by a linguistically trained female native Korean speaker, 423 using neutral intonation, in a sound attenuated recording studio at 48kHz (32-bit float). 424 They were roughly 2 seconds long. The onset and duration of each word was determined 425 post-recording using SPPAS (www.sppas.org) and verified with PRAAT (mean durations 426 in msec for N1, N2 and VB in accusative utterances were 723, 710 and 636 for canonical 427 and 692, 693 and 618 for scrambled order, and for datives were 703, 882 and 712 for ca-428 nonical and 845, 717 and 695 for scrambled order. The comparison of the durations for N1 429 and N2 across Case and Order revealed that accusatives were overall shorter in duration 430 than datives (β = -39.49, se = 8.06, t = -4.90, p<.001, but there was no effect of Order (β = 431 9.44, se = 8.06, t = 1.17, p<0.24) or the interaction (β = 3.64, se = 8.06, t = 0.45, p<0.65). 432 These onsets were used as inaudible triggers sent during the eye movement recording to 433 compute the location of the participants' gaze. 434

A professional artist created the line drawings using India ink and paper, and were 435 subsequently digitized on a template comprised of 2 equally sized rectangles, at a resolution of 1024 x 768 pixels. Each drawing consisted of 2 complementary scenes, depicting 437 either the first or the second noun as the subject (see Figure 1). The correct image appeared 438 equally often on the left or right across trials and experimental conditions. All drawings 439 were presented only once, in conjunction with a unique utterance. 440

2.1.3. Procedure.

Participants sat 60 cm from a CRT screen in a dimly lit room with their head re-442 strained by a chin and forehead rest. They were asked to listen to sentences and select the 443 image depicting it via a response box. Participants' eye movements were recorded from 444 the right eye using either Eyelink Tower mount (sample rate of 500 hz) at AMU or Eyelink 445 head mount (sample rate of 250 hz) at SNU. The difference between the two systems was 446 thus the sample rate, being either 2 or 4 msec; all else was equal across set-ups and the 2 447 msec difference between systems is negligible in terms of gaze durations and the pro-448 gramming of saccades. Eye movements were calibrated at the outset of the experiment 449 using a nine point calibration grid. Drift checks were performed at the outset of each trial 450 and recalibrations were performed as necessary. Each trial began with a central fixation 451 point (500 ms) and warning tone followed by the visual scene. The auditory sentence was 452 presented 1000 ms after the onset of the visual scene, which remained on the screen until 453 the participants' response. The next trial began immediately thereafter and no feedback 454 was provided. The entire session lasted roughly 30 minutes. 455

2.2. Results

2.2.1. Statistical analysis.

We used generalized mixed effects models to analyze both accuracy and dwell time. 458 (Bates, Mächler, Boler & Walker, 2015). Dwell times were calculated from the auditory 459 onset of a given region of interest (ROI) to the onset of the next ROI for the first two ROI 460 (N1 and N2) and from the onset of the final ROI (VB) to the onset of the manual response 461 for the.verb. For the dative sentences that contained a third (accusative) noun prior to the 462

456

441

verb, this time was not included in the ROI analyses. For dwell times, a binary variable 463 was constructed based on the amount of time spent on each of the two images. Hence, on 464 a given trial, if a participant spent 220 msec on the correct image during the processing of 465 a given auditory word and 130 msec on the incorrect image, then 220 "1" values and 130 466 "0" values were entered into the logistic regression model. This ensured that the variabil-467 ity in dwell times across trials and participants was retained in the model while respecting 468 the binary nature of the data. We report the results from the maximal models (Barr, Levy, 469 Scheepers & Tily, 2013) provided that the models converge. 470

2.2.2. Accuracy.

The first model compared the 2 groups and included the sum-coded factors Group 472 (Korean native vs. L2 learners), Case (Accusative vs. Dative) and Order (Canonical vs. 473 Scrambled) and their interactions. Participant was included as a random factor; Item was 474 not included, and no slope was included due to non-convergence. The results are sum-475 marized in Table 1 476

Accuracy was lower overall for L2 learners (64%) than for Korean native controls 477 (96%) (β = -1.40, se = 0.15, z = -9.03, p<.001). The effect of Group was modified by interac-478 tions with Order (β = .54, se = 0.12, z = 4.37, p<.001), and Case β = -0.34, se = 0.12, z = -2.76, 479 p<.006) and the higher order interaction involving Case and Order (β = 0.31, se = 0.12, z = 480 2.47, p<.01). Independent models were run on the data for each group, using the same 481 model structure sans the fixed factor Group. 482

Table 1. Accuracy rates in Experiment 1 (auditory processing) and Experiment 2 (reading) for each 484 Group (Koreans vs. L2 learners) as a function of Case (accusative vs. dative) and Order (CAN = 485 canonical vs. SCR = scrambled). 486

		Exper	iment 1			Experi	iment 2	
	Accu	sative	Da	tive	Accus	sative	Dat	tive
	CAN	SCR	CAN	SCR	CAN	SCR	CAN	SCR
Koreans	98(16)	98(14)	94(24)	95(22)	98(16)	86(35)	99(11)	93(36)
L2 learners	87(33)	29(46)	77(42)	63(48)	75(43)	54(46)	87(33)	75(44)

Korean native speakers had above chance accuracy (β = 3.39, se = 0.29, z= 11.90, 487 p<.00001) and a showed an effect of Case (β = 0.48, se = 0.23, z = 2.09, p<.05) due to slightly 488 higher accuracy for accusative than dative utterances (98% vs. 94%, respectively). There 489 was no effect of Order (β = -0.14, se = 0.23, z = -0.61, ns) nor was Case modified by Order 490 $(\beta = -0.01, se = 0.23, z = -0.04, ns).$ 491

L2 learners also had above chance accuracy ($\beta = 0.73$, se = 0.13, z= 5.68, p<.001) and 492 main effects of Case (β = -0.19, se = 0.08, z = -2.43, p<.01) and Order ((β = 0.91, se = 0.08, z = 493 11.52, p<.001) as well as their interaction ($\beta = 0.57$, se = 0.08, z = 7.25, p<.001). Accuracy was 494 higher for canonical than scrambled word order, however, the effect was greater for accu-495 sative ($\beta = 3.14$, se = 0.30, z = -10.33, p<.001) than dative utterances ($\beta = -0.77$, se = 0.28, z = 496 -2.71, p<.01). 497

Independent analyses were performed on dwell times recorded during N1, N2 and 499 the Verb on correct trials. The first model included the sum-coded fixed factors Group, 500 Case, Order and their interactions. Participant and Item both included random intercepts 501 and Participant included random slopes for Case and Order. This model also was that 502 with the lowest AIC value. 503

The percentage of dwell times are presented in Table 2 as a function of the image 504 fixated (Correct vs. Incorrect) during each auditory word (N1, N2 and Vb), for each Case 505 (Accusative vs Dative) Order (Canonical vs. Scrambled) and Group (Korean vs. L2), for 506 both correct trials and all trials. To illustrate the data pattern, we present density plots for 507 Korean participants in Figure 2 and for L2 learners in Figures 3a and 3b. The plots clearly 508

2.2.3. Dwell times

471

483

demonstrate that for the duration of N1, participants directed their gaze almost exclu-509 sively to the correct or incorrect image without regard to case marking. During N2, par-510 ticipants again directed their gaze almost exclusively to one or the other image, but while 511 L2 learners were at chance, Korean native speakers looked more often at the correct image. 512 During the verb, Koreans concentrated their gaze on the correct image, while for L2 learn-513 ers this was dependent on both Case and Order. The mirror image of looks toward the 514 correct and incorrect image reveals that participants did not direct their gaze outside of 515 the two images. 516

Table 2. Percentage of dwell times (SD in parentheses) for each Group (Koreans vs. L2 learners) in517each image (COR = correct, INC = incorrect) as a function of Case (accusative vs. dative), Order518(canonical vs. scrambled) and ROI (N1, N2, (N3), VB) for correct trials and all trials.519

		L2 learne	Koreans			
			rials			
Accusative	Nl	N2	VB	Nl	N2	VB
Canonical						
COR	50.6(43)	55.2(42)	66.9(22)	51.4(43)	58.2(42)	72.5(31)
INC	49.2(43)	44.7(42)	33.0(22)	48.5(43)	40.9(42)	27.5(31)
Scrambled						
COR	42.1(45)	57.7(44)	57.5(24)	53.8(43)	59.7(44)	73.7(28)
INC	56.7(45)	41.3(44)	41.6(24)	46.2(43)	40.1(44)	26.3(28)
Dative						
Canonical						
COR	50.6(44)	52.3(40)	70.9(25)	49.6(40)	57.6(36)	69.5(32)
INC	49.3(44)	47.7(40)	28.9(25)	50.4(40)	42.4(36)	28.2(31)
Scrambled						
COR	44.4(41)	53.4(40)	72.1(22)	41.9(40)	57.4(38)	74.9(29)
INC	55.6(41)	44.9(40)	27.2(22)	57.7(41)	42.5(38)	22.0(25)

	All Trials						
Accusative	Nl	N2	VB	N1	N2	VB	
Canonical							
COR	52.3(43)	53.8(42)	62.9(25)	50.8(43)	58.2(42)	71.5(32)	
INC	47.9(43)	46.2(42)	37.0(25)	48.5(43)	41.0(42)	27.8(31)	
Scrambled							
COR	45.9(44)	50.7(44)	43.9(23)	53.4(43)	59.9(44)	72.7(28)	
INC	53.6(44)	48.8(44)	55.6(23)	46.6(43)	40.0(44)	26.9(28)	
Dative							
Canonical							
COR	51.9(44)	54.4(39)	62.6(28)	48.6(41)	56.3(36)	70.6(31)	
INC	47.8(44)	45.6(39)	37.1(28)	51.4(41)	43.7(36)	29.4(31)	
Scrambled							
COR	48.2(41)	50.2(40)	59.4(28)	42.2(41)	56.9(38)	74.8(28)	
INC	51.8(41)	48.9(40)	40.1(27)	57.4(41)	43.1(38)	25.2(28)	

At N1, the interaction involving Group and Case was significant (β = -0.11, se = 0.06, 520 z = -1.90, p<.05) as was the higher order interaction involving Group, Case and Order ($\beta =$ 521 0.09, se = 0.003, z = 25.30, p<.001). At N2, the main effect of Group was significant (β = -522 0.13, se = 0.05, z = -2.64, p<.01) as was the interaction between Group, Case and Order (β = 523 0.03, se = 0.002, z = 12.01, p<.001). At the Verb, the same pattern emerged, with a main 524 effect of Group ($\beta = -0.17$, se = 0.06, z = -2.85, p<.004), and the higher order interaction 525 involving Group, Case and Order (β = 0.02, se = 0.002, z = 10.92, p<.001). Subsequent 526 models were performed on the data for the two groups independently. For both groups 527 and for all ROI, the model included included the sum coded fixed factors Case and Order 528 and their interaction, with a random intercept for Participant and Item and random slopes 529 of both Case and Order for Participant. 530

For Koreans, no effects emerged at N1 (Intercept (β =-0.03, se = 0.11, z = -0.23, ns); 531 Case (β =-0.16, se = 0.12, z = 1.27, ns); Order (β =-0.10, se = 0.12, z = 0.83, ns); Case and Order 532 $(\beta = -0.15, se = 0.10, z = -1.54, ns)$. The percentage of dwell time did not differ for the correct 533 and incorrect image at this point in the utterance, independent of the case marking or 534 word order. Starting at N2, the percentage of dwell times was significantly higher for the 535 correct than incorrect image (β = 0.42, se = 0.14, z = 2.98, p<.003), with no effect of Case 536 $(\beta = -0.08, se = 0.13, z = 0.61, ns)$ Order $(\beta = -0.16, se = 0.15, z = -0.11, ns)$ or their interaction 537 $(\beta = -0.06, se = 0.19, z = -0.67, ns)$. Native Koreans looked at the correct image more often 538 than the incorrect image when listening to the second auditory noun, irrespective of Case 539 or word Order. At the final region, the Verb, the same pattern was observed, whereby 540 significantly more looks were directed to the correct image ($\beta = 1.09$, se = 0.18, z = 6.22, 541 p<.001) with no other effects (Case (β =-0.04, se = 0.12, z = 0.43, ns), Order (β = -0.05, se = 542 0.12, z = -0.37, ns), Case x Order ($\beta = 0.11$, se = 0.10, z = 1.03, ns).. Independent of Case or 543 Order, Korean participants looked at the correct image the vast majority of the time during 544 the processing of the verb and until their response. 545

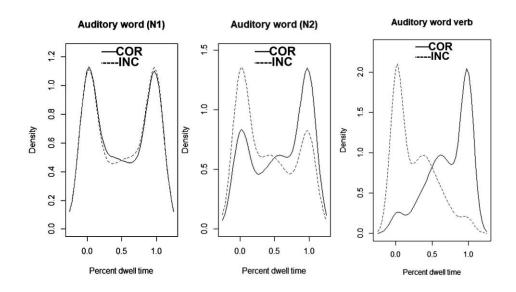


Figure 2.

For L2 learners, no effects were observed at the first noun: Intercept (β = -0.18, se = 548 0.18, z =-0.99, ns), Case (β = -0.08, se = 0.17, z = -0.48, ns), Order (β = 0.25, se = 0.18, z = 0.37, 549 ns), Case x Order (β = 0.06, se = 0.15, z = 0.37, ns). At the second noun, again, no effects 550

- 46 547 were significant: Intercept (β = 0.28, se = 0.18, z =-1.50, p<.13), Case (β = 0.16, se = 0.19, z 551 = 0.85, ns), Order (β = -0.11, se = 0.19, z = -0.59, ns), Case x Order (β = -0.10, se = 0.17, z = -552 0.58, ns). At the final Verb, there were effects of Intercept (β = 0.62, se = 0.07, z = 9.06, 553 p<.00001) and Case (β = -0.15, se = 0.06, z = -2.46, p<.01). The effect of Order did not reach 554 significance ($\beta = 0.02$, se = 0.06, z= 0.43, ns) and the interaction term was marginal ($\beta = 0.09$, 555 se = 0.05, z= 1.89, p<.06). For both accusative and dative utterances, L2 learners showed 556 significantly greater dwell times on the correct image; for datives when processing the 557 verb and up to their response. 558

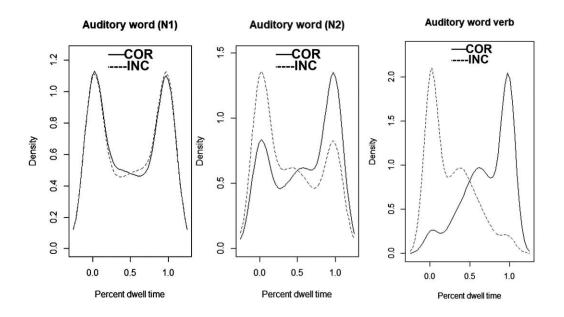


Figure 3. a.

14 of 30

559

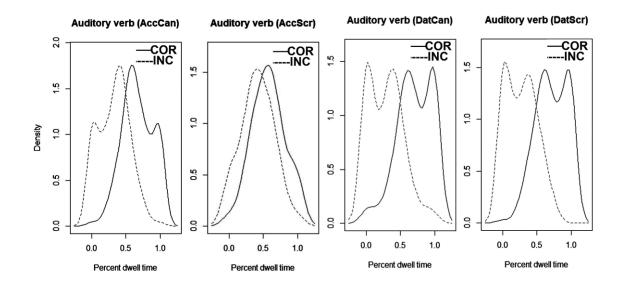


Figure 3. b.

Due to the high error rate for scrambled word order for the L2 learner group, we 563 conducted a further set of analyses that included all trials for all conditions using the same 564 models as performed on the data for correct trials alone. This was to ensure that the pat-565 tern found for the correct trials only was representative of the entire data set. The results 566 showed a very similar pattern across the two data sets for the first two nouns, but a dis-567 similar pattern at the verb. At N1, no effects were significant (Intercept (β = -0.003, se = 568 0.09, z = -0.03, ns), Case ($\beta = -0.03$, se = 0.09, z = -0.29, ns), Order ($\beta = 0.13$, se = 0.09, z = 1.53, 569 ns), Case x Order (β = -0.004, se = 0.07, z = -0.05, ns)). The same was true at N2 (Intercept 570 $(\beta = 0.12, se = 0.08, z = 1.55, p < .12)$, Case $(\beta = 0.004, se = 0.09, z = 0.05, ns)$, Order $(\beta = 0.07, rs)$ 571 se = 0.09, z = 0.81, ns), Case x Order (β = -0.01, se = 0.06, z = -0.15, ns). In contrast, at the 572 final verb, there were significant effects of the Intercept ($\beta = 0.24$, se = 0.06, z = 4.29, p<.001), 573 of Case (β = -0.14, se = 0.06, z = -2.34, p<.01), Order (β = 0.17, se = 0.05, z = 3.19, p<.001), and 574 the interaction of Case and Order ($\beta = 0.12$, se = 0.04, z = 2.75, p<.01). L2 learners showed 575 significantly higher dwell times on the correct than incorrect image, however; different 576 patterns emerged for accusative and dative sentences. For accusatives, L2 learners spent 577 more time looking at the correct than incorrect image for canonical (63%) but not for 578 scrambled word order (44%). For dative utterances, L2 learners showed greater dwell time 579 on the correct than incorrect image for both canonical (63%) and scrambled word order 580 (60%). 581

2.3. Discussion

Our eye movement data showed that native Koreans rapidly exploited case marking during auditory sentence processing and performed at ceiling level. From the onset of the second auditory noun, Korean participants directed their gaze significantly more often to the image that correctly depicted the utterance (roughly 60% of gaze duration) and the effect increased as the utterance unfolded, with roughly 75% of dwell time on the correct image during the processing of the verb. This was true independent of case or word order. In addition, they showed ceiling level accuracy. This pattern corroborates results from 589

561

562

online studies of case in other languages (Hopp, 2015; Mitsugi & MacWhinney, 2016) and590replicates results in Korean (Frenck-Mestre et al., 2018). The ease of exploiting nominal591case also replicates the results from numerous offline studies conducted with native Ko-592reans across various tasks (Ahn, 2015; Ahn & Herschensohn, 2013; Kim et al., 2018).593

The eye movement data for the L2 group provides no evidence of the use of case to 594 predict the structure of the utterances. Indeed, L2 learners showed no preference for the 595 correct image prior to the final verb, even for canonical word order. While there was a 596 numerical difference in favor of the correct image at N2, the effect was not reliable. Inter-597 estingly, the L2 learners showed different patterns for the accusative and dative. For da-598 tives, they showed a small but reliable increase in looks to the correct image at the verb 599 independent of word order. For accusatives, they showed increased dwell times on the 600 correct image for canonical word order, but on the incorrect image for scrambled word 601 order. This interaction effect was not reliable when only correct trials were taken into ac-602 count, but very robust when all trials were considered. Given that roughly 70% of trials 603 were associated with the incorrect choice of the image for scrambled accusatives, we con-604 sider the analyses of all trials a better indicator of performance for the eye movement data. 605 The eye movement pattern we observed for all trials indeed mimics the pattern of accu-606 racy data. The specific difficulty with scrambled word order for accusative utterances may 607 be linked to various factors (Frenck-Mestre et al., 2018; Goldschneider & DeKeyser, 2001; 608 Kim et al., 2018). Among these, the phonetic salience of case markers may play a role; 609 indeed the dative marker for animate nouns "에게" ("eykey") is bisyllabic whereas the 610 accusative marker is not only monosyllabic but subject to variation depending on phono-611 logical constraints (을"ul" and 를 "lul"). If the L2 learners were predominantly using 612 word order rather than case marking to compute sentence meaning, as both the accuracy 613 and eye movement data suggest, the absence of a systematic and salient phonetic realiza-614 tion of the case marker may have further impaired their use of case. 615

Given the present results in conjunction with those of our previous study (Frenck-616 Mestre et al., 2018), it would be tempting to conclude that we have provided unequivocal 617 evidence that, at least in the beginning stages, French learners of Korean use word order 618 is preferentially used over case, even when all nouns are clearly case marked, and that the 619 accusative shows a particular disadvantage in relation to the dative. However, prior to 620 reaching said conclusion, it is worthwhile to examine the conditions under which our L2 621 learners computed case markers online. Notably, as in numerous L2 studies of the online 622 processing of case, participants were confronted with auditory materials (Hopp, 2010, 623 2015; Kim et al., 2018; Mitsugi & MacWhinney, 2016). Hopp (2010) clearly demonstrated 624 that even native speakers fail to use case, choosing word order instead, when auditory 625 materials are difficult to process (eg. under speeded conditions or in noise), and argued 626 that what is lacking in L2 performance is just that, performance limitations due to profi-627 ciency, processing speed, etc., rather than a true representational deficit that would dis-628 tinguish them from native speakers. While the present auditory materials were presented 629 at normal speech rate, and indeed accuracy for canonical word order was high, it is pos-630 sible that the transient nature of speech may at least partially explain the poor perfor-631 mance of the L2 group for scrambled utterances. The effect of the mode of presentation 632 was investigated in our second experiment, in which we created a written version of ma-633 terials, tested with a new group of native controls and L2 participants. 634

3. Experiment 2

In this experiment, we created a written version of our materials to reexamine the 637 online use of case versus word order, for dative and monotransitive accusative sentences 638 via the recording of eye movements during reading. Two new groups of participants were 639 recruited, comprising a group of native Korean speakers and an L2 learner group whose 640 native language was French. Both groups were extracted from the same populations as in 641 the first experiment, to ensure homogeneity across the two experiments. 642

636

As outlined in the general introduction, numerous studies comparing native and L2 643 participants' ability to use morphosyntactic information, and notably case marking, dur-644 ing reading have provided evidence that while native speakers almost systematically out-645 perform L2 readers, performance in the latter group varies as a function of proficiency 646 (Hopp, 2006, 2010, 2009; Jackson, 2008; Jackson & Bobb, 2009), the availability of infor-647 mation structure (Hopp, 2009), working memory capacity (Havik et al., 2009) task de-648 mands (Jackson & Bobb, 2009; Jackson & Dussias, 2009) and the ability to re-read elements 649 (Jackson et al, 2012). We thus expected performance to vary as a function of group, with 650 superior online interpretation of case particles to compute sentence meaning in the native 651 control group compared to the L2 group we recruited, which could be considered low-652 intermediate with no immersion experience. Nonetheless, in comparison to the results for 653 L2 learners from Experiment 1, showing a dominance of word order over case marking, 654 especially for accusative sentences, we predicted improved performance during reading 655 in line with the studies cited above and in the general introduction. 656

In relation to the effect of scrambling, the present experiment also allowed us to test 657 the hypothesis that such may incur a cost (Mitsugi & MacWhinney, 2010; Miyamoto & 658 Takahashi, 2002; Shibata et al., 2005; Yamashita, 1997). In a previous self paced reading 659 study that compared the processing of canonical versus scrambled Japanese sentences, no 660 effects were found on reading times (Mitsugi & McWhinney, 2010). Nonetheless, given 661 that we used eye tracking to measure sentence processing during reading of entire sen-662 tences rather than present sentences in segments or word by word as is the case for self 663 paced reading, the pattern of results may differ from previous work. The recording of eye 664 movements not only allows a finer grain of investigation than self paced reading, but al-665 lows participants to re-read the sentence or parts thereof at will due to sentences being 666 presented in full. As such, we may find greater sensitivity to scrambling than reported in 667 studies using self paced reading. A similar argument was forwarded as concerns the abil-668 ity to exploit case (Jackson et al., 2012). Intermediate learners of German apparently 669 showed greater sensitivity to case marked NPs in the record of eye-movements (Jackson 670 et al., 2012) than in self-paced reading (Jackson, 2008). Nonetheless, said claim should be 671 accepted with caution due to the fact that in the eye movement study the 3-letter deter-672 miner was defined as a critical region and was examined independently of the subsequent 673 noun or previous pronoun. There is a wealth of research from the field of reading sug-674 gesting that this is far from optimal given the short length and the grammatical function 675 of determiners (Clifton et al.,, 2015). 676

As regards the extraction of case information during reading in Korean, there is some 677 evidence from native speakers that they process nominal case particles in parafoveal vi-678 sion, as demonstrated in a boundary paradigm (Kim, Radach & Vorstias, 2012). Similarly, 679 this implies that Korean readers can extract syntactic/semantic information from letters 680 outside foveal vision (cf. Wang, Yeon Zhou, Shu & Yan, 2016, for additional evidence) a 681 result that has been the subject of considerable debate in languages that use the Latin al-682 phabet (cf. Hohenstien & Kliegel, 2014). In the present experiment, the length of nouns 683 varied from 2 to 3 syllable blocks and varied in the number of letters within the different 684 syllable blocks (eg. 남자 namja vs. 아이 ai, 요리사 yorisa vs. 선생님 seonsaengnim). 685 The case particles were represented by a single syllable block for the nominative $(\circ)/7$ 686 i/ka) and accusative (을/를 ul/lul) and two syllable blocks for the dative (에게 eykey). 687 Hence, the nouns plus case particles varied in length from 3 to 5 syllable blocks, with 688 varying complexity. Choi and Koh (2009) reported that Korean's perceptual span extends 689 from the point of fixation to roughly 7 syllable blocks to the right (i.e. in the direction of 690 reading) and 1 to the left. Hence, for the vast majority of the nouns comprised in the cur-691 rent study the case particle could be processed as part and parcel of the noun. We therefore 692 did not attempt to specifically isolate the case particles in analyses. Moreover, as stated 693 above, extremely short regions are not the candidate of choice. 694

We predicted that native Korean readers would show ceiling level performance as 695 concerns comprehension and that such should not differ as a function of either word order 696

(canonical SOV vs. scrambled OSV) or structure (monotransitive accusative vs. dative). 697 For reading times, if scrambling incurs reordering, we should find elevated gaze dura-698 tions during the initial encounter of scrambled structures (NP1acc-NP2nom and NP1dat-699 NP2nom); whether this would vary as a function of structure is an open question. For L2 700 learners of Korean we predicted higher comprehension for canonical than scrambled sen-701 tences, although in comparison to the auditory presentation we predicted a lesser differ-702 ence between the two conditions due to the possibility to either dwell on the nouns or 703 reread them. For reading times, we predicted a significant cost for scrambled sentences 704

3.1. Methods.

3.1.1. Participants.

tures due to inherent length differences.

Sixteen native French speakers (M_{age} = 21.6 years, range = 19-24, SD = 1.4), enrolled 709 in the third year of Korean studies at Aix-Marseille University (AMU) (M years of study 710 of Korean = 3.3, range = 3-4 years, SD = 5 mo.) and 16 native Korean speakers (M_{age} = 18.7 711 years, range = 19-20, SD = 8 mo.) enrolled in their first or second year at Seoul National 712 University (SNU) participated. None had taken part in Experiment 1. All L2 participants 713 had achieved reading and writing fluency in Korean according to their academic record 714 at AMU. All participants gave informed written consent prior to the study and were mon-715 etarily compensated; none presented any ocular-motor deficits or history of neurological 716 insult. The study was approved by the Internal Ethics Committee at SMU and at AMU. 717

on the first 2 nouns, which we examined independently for accusative and dative struc-

L2 participants filled out the same language background questionnaire and measure 718 of vocabulary in Korean and case morphology as in Experiment 1. They were all able to 719 produce the written French translations of all Korean materials as well as give the correct 720 grammatical description of the case markers ($M_{score} = 97.5\%$, range = 92%-100%, SD = 3%) 721 as were the Korean controls ($M_{\text{score}} = 100\%$, SD = 0). They had not lived in Korea or a Ko-722 rean speaking community for more than 2 months (9 participants had never been to Korea 723 or immersed; the mean for the other 7 was 1.6 mo., SD = 6 mo.) and had not been exposed 724 to Korean before age 18 years (M = 19.1 years, range = 19-21, SD = 1.3 mo.). 725

3.1.2. Stimuli.

The same 40 experimental sentences and 20 filler sentences used in Experiment 1 727 were presented, but in written Korean as opposed to auditory format (see appendix). All 728 sentences were followed by a probe question that required a binary (yes/no) response. 729 Probe questions began with a noun bearing the topic case marker, followed by the same 730 verb as in the sentence and a question mark. The topic marked noun in the probe sentence 731 was either the subject marked noun (50% of trials) or the object marked noun (50% of 732 trials) in the preceding sentence, hence half of the probe questions required a positive and 733 half a negative response. Two counter-balanced lists were created such that all experi-734 mental sentences were seen in both canonical and scrambled word order but in only one 735 condition per list. Sentences were presented in a semi-random order with the restriction 736 that no more than 3 experimental sentences follow each other. 737

3.1.3. Procedure.

This was identical to that used in Experiment 1 as concerns the equipment, the re-739 cording of eye movements and calibration procedure. All materials were presented in 740 written Korean (Hangul). Sentences varied in length from 3 to 4 words and were pre-741 sented on a single line. Accuracy of measurement was maintained at less than one char-742 acter via the initial calibration and subsequent validation checks throughout the experi-743 ment. A trial began with a warning tone followed by a fixation point placed at the left 744 edge of the CRT screen for 250 ms, which was replaced by the stimulus sentence, starting 745 in the same position as the fixation point. Participants were instructed to fixate the fixation 746

708

705

706

707

726

754

point, read the sentence silently and respond via the button box when they had understood the sentence. A probe question immediately followed, to which participants made a binary response on the button box. Participants were provided with 3 short breaks during the recording session and were allowed to request a break if needed. The experimental session lasted roughly 20 minutes followed by participants' completion of the questionnaires. 752

3.2. Results

3.2.1. Statistical analysis.

We used R packages lme4 (Bates et al., 2015) (glmer) to analyze accuracy data and 755 linear mixed effects models (lme) to analyze reading times on the different regions of in-756 terest (ROI). We report the results from the maximal models (Barr, et al., 2013) provided 757 that the models converge. For reading times, first pass measures included first fixations 758 and first pass dwell times, i.e. all fixations in an ROI that originated from the left of the 759 region and prior to exiting it. Later measures included total dwell times, i.e. all fixations 760 in an ROI from onset of the sentence until the end of the trial, and regressions, i.e. whether 761 or not participants made a regressive saccade to N1 or N2. Second pass dwell times were 762 not considered due to the inconsistent nature of this measure; indeed, when participants 763 do not re-read a region, this measure renders a null value, as was true for 46% of native 764 speakers' data. Total dwell times are thus the preferred measure of later effects during 765 reading. 766

3.2.2. Accuracy

The first model included the sum-coded factors Group (Korean native vs. L2 Korean 768 learners), Case (Accusative vs. Dative) and Order (Canonical vs. Scrambled) and their in-769 teractions. Participant was included as a random factor; Item was not included due to non-770 convergence when added. No slope was included due to non-convergence of the model 771 when added. The results are summarized in Table 1.

Accuracy was lower overall for L2 learners than for Korean native controls (73% vs. 773 94%; β = -1.11, se = 0.20, z= -5.58, p<.001), for Accusative than Dative sentences (78% vs. 774 88%; β = -0.42, se = 0.13, z= -3.29, p<.001) and for Scrambled than Canonical word order 775 $(77\% \text{ vs. } 90\%; \beta = 0.72, \text{ se} = 0.13, \text{ z} = 5.65, \text{ p} < .00001)$. None of the interactions reached sta-776 tistical significance (Case.sum x Order.sum, z<1; Group.sum x Case.sum, z>1; Group.sum 777 x Case.sum x Order, z>1) although there was a trend for the effect of Order to be modified 778 by Group ($\beta = -0.23$, se = 0.13, z = -1.80, p<.07). Given the absence of interactions with 779 Group, no further breakdown of the data was performed. 780

Reading times

Analyses were performed on the data for experimental sentences for which partici-782 pants correctly answered the probe question. Data points exceeding the mean plus or mi-783 nus two standard deviations were replaced by that number. The data were modeled in-784 dependently for Accusative and Dative sentences due to differences in length of the nom-785 inal case markers and the design, which counterbalanced items across word order (Ca-786 nonical and Scrambled), but only within sentence type (Accusative vs. Dative). To ex-787 amine scrambling, we modeled the data for the first two ROI-N1 and N2-as independ-788 ent regions, for both sentence types. The first model included the sum-coded factors 789 Group (Koreans vs. Learners), Order (Canonical vs. Scrambled), ROI (N1 vs. N2) and their 790 interactions. Participant and Item both included random intercepts and a random slope 791 for Order. The final ROI (Verb) was modeled independently, for both sentence types. 792 While the models are reported for correct trials, it is noteworthy that the results did not 793 differ from those conducted on all trials; indeed for L2 learners roughly 50% of trials were 794 excluded due to error for scrambled accusatives. The data are summarized in Table 3 and 795 the model outputs are presented in Table 4. 796

781

772 773

Table 3. Mean reading times in ms and SD (in parentheses) as a function of Case (accusative vs. dative), Order798(canonical vs. scrambled), ROI (N1, N2, (N3), VB) and Group (Koreans vs. L2 learners) for correct trials and799all trials.800

		L2 lea	Koreans					
Accusatives: co	rrect trials							
Canonical	N	1	N2	VB	Nl		N2	VB
First fixation	282(1	28) 2	67(101)	329(166)	258(99)	238(127)	176(102)
First pass gaze	731(3	38) 5	73(313)	575(317)	364(15	0)	360(220)	220(129)
Total	1339(6	53) 12	41(596)	824(534)	601(24	7)	597(285)	298(228)
Scrambled								
First fixation	275(1	04) 2	78(119)	305(115)	264(81)	242(127)	164(82)
First pass gaze	741(3	48) 6	17(314)	546(320)	362(14	6)	416(265)	210(132)
Total	1573(7	01) 15	71(625)	987(520)	634(26	6)	604(219)	
Accusatives: all	trials							
Canonical	N	1	N2	VB	Nl		N2	VB
First fixation	286(1	27) 2	73(109)	336(158)	256(98)	236(125)	175(101)
First pass gaze	749(340)		98(321)	617(340)	368(152)		365(220)	221(129)
Total	1360(6	65) 13	03(606)	903(573)	601(247)		597(285)	298(228)
Scrambled								
First fixation	267(1	03) 2	84(121)	321(134)	262(77)		243(123)	160(79)
First pass gaze	753(3	35) 6	17(311)	550(311)	363(14	7)	420(269)	203(127)
Total	1525(6	81) 14	1458(620) 930(51		628(245)		590(226)	275(250)
Datives: correct	trials							
Canonical	Nl	N2	N3	VB	N1	N2	NЗ	VB
First fixation	274(127)	287(126)	327(143)	345(160)	258(91)	225(106)	213(87)	195(87)
First pass gaze	762(402)	770(451)	697(320)	669(339)	371(147)	383(208)	250(87)	211(85)
Total	1412(698	1438(685)	1001(515)	923(511)	577(213)	585(237)	365(211)	270(187)
Scrambled								
First fixation	248(89)	274(121)	316(123)	320(135)	256(72)	216(88)	218(89)	180(93)
First pass gaze	938(473)	614(320)	655(306)	703(372)	428(154)	294(135)	250(102)	200(91)
Total	1775(890)	1454(653)	1113(574)	970(568)	734(257)	581(258)	381(225)	297(233)
Datives: all trials	6							
Canonical	Nl	N2	N3	VB	Nl	N2	N3	VB
First fixation	275(124)	284(120)	337(151)	343(156)	257(91)	225(106)	213(87)	195(87)
First pass gaze	802(409)	797(450)	697(311)	682(350)	369(148)	382(207)	250(87)	211(85)
Total	1467(694)	1478(681)	1052(547)	939(537)	573(215)	583(237)	365(211)	270(187)
Scrambled								
First fixation	250(110)	272(118)	320(141)	329(142)	257(70)	212(87)	216(88)	178(92
First pass gaze	943(463)	629(325)	668(319)	727(390)	425(152)	296(137)	251(102)	198(91)
Total	1748(856)	1414(632)	1112(551)	999(581)	728(254)	576(260)	381(220)	291(231)

Accusatives Fixed effects Esti Koreans + Learners (Intercept) 26. GROUP.sum1 1. ORDER.sum1 - ROI.sum1 - ROI.sum1 ORDER.sum1:ROI.sum1 - GROUP.sum1:ROI.sum1 - GROUP.sum1:ORDER.sum1:ROI.sum1 . Koreans (Intercept) ORDER.sum1 ROI.sum1 ORDER.sum1:ROI.sum1 Learners (Intercept) ORDER.sum1 ROI.sum1 ORDER.sum1:ROI.sum1 Datives Fixed effects Koreans + Learners (Intercept) 255 GROUP.sum1 16 ORDER.sum1 16	<pre>mate 2.928 2.060 1.721 6.814 1.533 3.934 1.787 2.801 NA NA NA NA NA NA NA NA NA</pre>	ns <i>SE</i> 7.012 6.619 4.483 3.780 3.742 3.780 3.742 3.780 3.743 <i>NA</i> <i>NA</i> <i>NA</i> <i>NA</i> <i>NA</i> <i>NA</i> <i>NA</i> <i>NA</i> <i>NA</i> <i>NA</i> <i>NA</i> <i>NA</i> <i>NA</i> <i>NA</i> <i>NA</i> <i>NA</i> <i>NA</i> <i>NA</i> <i>NA</i> <i>NA</i> <i>NA</i> <i>NA</i> <i>NA</i> <i>NA</i> <i>NA</i> <i>NA</i> <i>NA</i> <i>NA</i> <i>NA</i> <i>NA</i> <i>NA</i> <i>NA</i> <i>NA</i> <i>NA</i> <i>NA</i> <i>NA</i> <i>NA</i> <i>NA</i> <i>NA</i> <i>NA</i> <i>NA</i> <i>NA</i> <i>NA</i> <i>NA</i> <i>NA</i> <i>NA</i> <i>NA</i> <i>NA</i> <i>NA</i> <i>NA</i> <i>NA</i> <i>NA</i> <i>NA</i> <i>NA</i> <i>NA</i> <i>NA</i> <i>NA</i> <i>NA</i> <i>NA</i> <i>NA</i> <i>NA</i> <i>NA</i> <i>NA</i> <i>NA</i> <i>NA</i> <i>NA</i> <i>NA</i> <i>NA</i> <i>NA</i> <i>NA</i> <i>NA</i> <i>NA</i> <i>NA</i> <i>NA</i> <i>NA</i> <i>NA</i> <i>NA</i> <i>NA</i> <i>NA</i> <i>NA</i> <i>NA</i> <i>NA</i> <i>NA</i> <i>NA</i> <i>NA</i> <i>NA</i> <i>NA</i> <i>NA</i> <i>NA</i> <i>NA</i> <i>NA</i> <i>NA</i> <i>NA</i> <i>NA</i> <i>NA</i> <i>NA</i> <i>NA</i> <i>NA</i> <i>NA</i> <i>NA</i> <i>NA</i> <i>NA</i> <i>NA</i> <i>NA</i> <i>NA</i> <i>NA</i> <i>NA</i> <i>NA</i> <i>NA</i> <i>NA</i> <i>NA</i> <i>NA</i> <i>NA</i> <i>NA</i> <i>NA</i> <i>NA</i> <i>NA</i> <i>NA</i> <i>NA</i> <i>NA</i> <i>NA</i> <i>NA</i> <i>NA</i> <i>NA</i> <i>NA</i> <i>NA</i> <i>NA</i> <i>NA</i> <i>NA</i> <i>NA</i> <i>NA</i> <i>NA</i> <i>NA</i> <i>NA</i> <i>NA</i> <i>NA</i> <i>NA</i> <i>NA</i> <i>NA</i> <i>NA</i> <i>NA</i> <i>NA</i> <i>NA</i> <i>NA</i> <i>NA</i> <i>NA</i> <i>NA</i> <i>NA</i> <i>NA</i> <i>NA</i> <i>NA</i> <i>NA</i> <i>NA</i> <i>NA</i> <i>NA</i> <i>NA</i> <i>NA</i> <i>NA</i> <i>NA</i> <i>NA</i> <i>NA</i> <i>NA</i> <i>NA</i> <i>NA</i> <i>NA</i> <i>NA</i> <i>NA</i> <i>NA</i> <i>NA</i> <i>NA</i> <i>NA</i> <i>NA</i> <i>NA</i> <i>NA</i> <i>NA</i> <i>NA</i> <i>NA</i> <i>NA</i> <i>NA</i> <i>NA</i> <i>NA</i> <i>NA</i> <i>NA</i> <i>NA</i> <i>NA</i> <i>NA</i> <i>NA</i> <i>NA</i> <i>NA</i> <i>NA</i> <i>NA</i> <i>NA</i> <i>NA</i> <i>NA</i> <i>NA</i> <i>NA</i> <i>NA</i> <i>NA</i> <i>NA</i> <i>NA</i> <i>NA</i> <i>NA</i> <i>NA</i> <i>NA</i> <i>NA</i> <i>NA</i> <i>NA</i> <i>NA</i> <i>NA</i> <i>NA</i> <i>NA</i> <i>NA</i> <i>NA</i> <i>NA</i> <i>NA</i> <i>NA</i> <i>NA</i> <i>NA</i> <i>NA</i> <i>NA</i> <i>NA</i> <i>NA</i> <i>NA</i> <i>NA</i> <i>NA</i> <i>NA</i> <i>NA</i> <i>NA</i> <i>NA</i> <i>NA</i> <i>NA</i> <i>NA</i> <i>NA</i> <i>NA</i> <i>NA</i> <i>NA</i> <i>NA</i> <i>NA</i> <i>NA</i> <i>NA</i> <i>NA</i> <i>NA</i> <i>NA</i> <i>NA</i> <i>NA</i> <i>NA</i> <i>NA</i> <i>NA</i> <i>NA</i> <i>A</i> <i>A</i> <i>A</i> <i>A</i> <i>A</i> <i>A</i> <i>A</i> <i></i>	t 37.499* 1.822 -0.384 1.803 0.410 -1.041 0.465 0.748 NA NA NA NA NA NA	First pass d Estimate 546.4914 138.7602 -9.5782 40.5255 8.3920 28.6245 5.6579 -0.5729 408.927 -23.732 12.678 4.110 687.117 -2.677		t 16.130* 4.174* -1.128 5.393* 1.135 3.809* 0.680 -0.077 11.870* -1.696 1.558 0.516 11.944* -0.182	Total Es 1031 406 -61 22 6 -1 -50 17 -19 21 5 -19 1435
Fixed effectsEstiKoreans + Learners (Intercept)26GROUP.sum11ORDER.sum1-ROI.sum1-ORDER.sum1:ROI.sum1-GROUP.sum1:ROI.sum1-GROUP.sum1:ORDER.sum1:ROI.sum1-GROUP.sum1:ORDER.sum1:ROI.sum1-ORDER.sum1-ORDER.sum1-DATER.sum1-DATER.sum1-DATER.sum1-DATIVES-Fixed effects-Koreans + Learners (Intercept)255GROUP.sum116ORDER.sum116ORDER.sum1-	2.928 2.060 1.721 6.814 1.533 3.934 1.787 2.801 NA NA NA NA NA NA	7.012 6.619 4.483 3.780 3.742 3.780 3.840 3.743 NA NA NA NA NA	37.499* 1.822 -0.384 1.803 0.410 -1.041 0.465 0.748 NA NA NA NA NA	546.4914 138.7602 -9.5782 40.5255 8.3920 28.6245 5.6579 -0.5729 408.927 -23.732 12.678 4.110 687.117 -2.677	33.8810 33.2464 8.4876 7.5150 7.3955 7.5154 8.3197 7.3962 34.451 13.993 8.139 7.964 57.527	16.130* 4.174* -1.128 5.393* 1.135 3.809* 0.680 -0.077 11.870* -1.696 1.558 0.516 11.944*	1031 406 -61 22 6 -1 -50 17 -19 21 5 -19 143
Koreans + Learners (Intercept)26GROUP.sum11ORDER.sum1-ROI.sum1-GROUP.sum1:ROI.sum1-GROUP.sum1:ORDER.sum1-GROUP.sum1:ORDER.sum1:ROI.sum1-GROUP.sum1:ROI.sum1-ORDER.sum1-ORDER.sum1-ORDER.sum1-DATER-ORDER.sum1-CRDER.sum1-ORDER.sum1-CRDER.sum1-ORDER.sum1- <th>2.928 2.060 1.721 6.814 1.533 3.934 1.787 2.801 NA NA NA NA NA NA</th> <th>7.012 6.619 4.483 3.780 3.742 3.780 3.840 3.743 NA NA NA NA NA</th> <th>37.499* 1.822 -0.384 1.803 0.410 -1.041 0.465 0.748 NA NA NA NA NA</th> <th>546.4914 138.7602 -9.5782 40.5255 8.3920 28.6245 5.6579 -0.5729 408.927 -23.732 12.678 4.110 687.117 -2.677</th> <th>33.8810 33.2464 8.4876 7.5150 7.3955 7.5154 8.3197 7.3962 34.451 13.993 8.139 7.964 57.527</th> <th>16.130* 4.174* -1.128 5.393* 1.135 3.809* 0.680 -0.077 11.870* -1.696 1.558 0.516 11.944*</th> <th>1031 406 -61 22 6 -1 -50 17 -19 21 5 -19 143</th>	2.928 2.060 1.721 6.814 1.533 3.934 1.787 2.801 NA NA NA NA NA NA	7.012 6.619 4.483 3.780 3.742 3.780 3.840 3.743 NA NA NA NA NA	37.499* 1.822 -0.384 1.803 0.410 -1.041 0.465 0.748 NA NA NA NA NA	546.4914 138.7602 -9.5782 40.5255 8.3920 28.6245 5.6579 -0.5729 408.927 -23.732 12.678 4.110 687.117 -2.677	33.8810 33.2464 8.4876 7.5150 7.3955 7.5154 8.3197 7.3962 34.451 13.993 8.139 7.964 57.527	16.130* 4.174* -1.128 5.393* 1.135 3.809* 0.680 -0.077 11.870* -1.696 1.558 0.516 11.944*	1031 406 -61 22 6 -1 -50 17 -19 21 5 -19 143
GROUP.sum1 1. ORDER.sum1 - ROI.sum1 ORDER.sum1:ROI.sum1 GROUP.sum1:ROI.sum1 - GROUP.sum1:ORDER.sum1 GROUP.sum1:ORDER.sum1:ROI.sum1 Koreans (Intercept) ORDER.sum1 ORDER.sum1:ROI.sum1 Learners (Intercept) ORDER.sum1 ROI.sum1 ORDER.sum1:ROI.sum1 Datives Fixed effects Koreans + Learners (Intercept) 255 GROUP.sum1 16 ORDER.sum1 7	2.060 1.721 6.814 1.533 3.934 1.787 2.801 NA NA NA NA NA NA	6.619 4.483 3.780 3.742 3.780 3.840 3.743 NA NA NA NA NA	1.822 -0.384 1.803 0.410 -1.041 0.465 0.748 NA NA NA NA	138.7602 -9.5782 40.5255 8.3920 28.6245 5.6579 -0.5729 408.927 -23.732 12.678 4.110 687.117 -2.677	33.2464 8.4876 7.5150 7.3955 7.5154 8.3197 7.3962 34.451 13.993 8.139 7.964 57.527	4.174* -1.128 5.393* 1.135 3.809* 0.680 -0.077 11.870* -1.696 1.558 0.516 11.944*	406 -61 22 6 -1 -50 17 -19 21 5 -19 143
ORDER.sum1 - ROI.sum1 ORDER.sum1:ROI.sum1 GROUP.sum1:ROI.sum1 - GROUP.sum1:ORDER.sum1 GROUP.sum1:ORDER.sum1:ROI.sum1 Koreans (Intercept) ORDER.sum1 ORDER.sum1:ROI.sum1 Learners (Intercept) ORDER.sum1 ROI.sum1 ORDER.sum1:ROI.sum1 Datives Fixed effects Koreans + Learners (Intercept) 255 GROUP.sum1 16 ORDER.sum1 7	1.721 6.814 1.533 3.934 1.787 2.801 NA NA NA NA NA NA	4.483 3.780 3.742 3.780 3.840 3.743 NA NA NA NA NA NA	-0.384 1.803 0.410 -1.041 0.465 0.748 NA NA NA NA NA	-9.5782 40.5255 8.3920 28.6245 5.6579 -0.5729 408.927 -23.732 12.678 4.110 687.117 -2.677	8.4876 7.5150 7.3955 7.5154 8.3197 7.3962 34.451 13.993 8.139 7.964 57.527	-1.128 5.393* 1.135 3.809* 0.680 -0.077 11.870* -1.696 1.558 0.516 11.944*	-61 22 6 -1 -50 17 -19 21 5 -19 143
ROI.sum1 ORDER.sum1:ROI.sum1 GROUP.sum1:ROI.sum1 GROUP.sum1:ORDER.sum1 GROUP.sum1:ORDER.sum1:ROI.sum1 Koreans (Intercept) ORDER.sum1 ROI.sum1 ORDER.sum1:ROI.sum1 Learners (Intercept) ORDER.sum1 ROI.sum1 ORDER.sum1:ROI.sum1 Datives Fixed effects Koreans + Learners (Intercept) 255 GROUP.sum1 16 ORDER.sum1 7	6.814 1.533 3.934 1.787 2.801 NA NA NA NA NA NA	3.780 3.742 3.780 3.840 3.743 NA NA NA NA NA NA	1.803 0.410 -1.041 0.465 0.748 NA NA NA NA NA	40.5255 8.3920 28.6245 5.6579 -0.5729 408.927 -23.732 12.678 4.110 687.117 -2.677	7.5150 7.3955 7.5154 8.3197 7.3962 34.451 13.993 8.139 7.964 57.527	5.393* 1.135 3.809* 0.680 -0.077 11.870* -1.696 1.558 0.516 11.944*	22 6 -1 -50 17 -19 21 5 -19 143
ORDER.sum1:ROI.sum1 GROUP.sum1:ROI.sum1 - GROUP.sum1:ORDER.sum1 GROUP.sum1:ORDER.sum1:ROI.sum1 Koreans (Intercept) ORDER.sum1 ROI.sum1 ORDER.sum1:ROI.sum1 Learners (Intercept) ORDER.sum1 ROI.sum1 ORDER.sum1:ROI.sum1 Datives Fixed effects Koreans + Learners (Intercept) 255 GROUP.sum1 16 ORDER.sum1 7	1.533 3.934 1.787 2.801 NA NA NA NA NA NA	3.742 3.780 3.840 3.743 NA NA NA NA NA NA	0.410 -1.041 0.465 0.748 NA NA NA NA NA NA	8.3920 28.6245 5.6579 -0.5729 408.927 -23.732 12.678 4.110 687.117 -2.677	7.3955 7.5154 8.3197 7.3962 34.451 13.993 8.139 7.964 57.527	1.135 3.809* 0.680 -0.077 11.870* -1.696 1.558 0.516 11.944*	6 -1 -50 17 -19 21 5 -19 143
GROUP.sum1:ROI.sum1 – GROUP.sum1:ORDER.sum1 GROUP.sum1:ORDER.sum1:ROI.sum1 Koreans (Intercept) ORDER.sum1 ORDER.sum1:ROI.sum1 Learners (Intercept) ORDER.sum1 ROI.sum1 ORDER.sum1:ROI.sum1 Datives Fixed effects Koreans + Learners (Intercept) 255 GROUP.sum1 16 ORDER.sum1 7	3.934 1.787 2.801 NA NA NA NA NA NA	3.780 3.840 3.743 NA NA NA NA NA NA	-1.041 0.465 0.748 NA NA NA NA NA NA	28.6245 5.6579 -0.5729 408.927 -23.732 12.678 4.110 687.117 -2.677	7.5154 8.3197 7.3962 34.451 13.993 8.139 7.964 57.527	3.809* 0.680 -0.077 11.870* -1.696 1.558 0.516 11.944*	-1 -50 17 -19 21 5 -19 143
<pre>GROUP.sum1:ORDER.sum1 GROUP.sum1:ORDER.sum1:ROI.sum1 Koreans (Intercept) ORDER.sum1 ROI.sum1 ORDER.sum1:ROI.sum1 Learners (Intercept) ORDER.sum1 ROI.sum1 ORDER.sum1:ROI.sum1 Datives Fixed effects Koreans + Learners (Intercept) 255 GROUP.sum1 16 ORDER.sum1 7</pre>	1.787 2.801 NA NA NA NA NA NA	3.840 3.743 NA NA NA NA NA NA	0.465 0.748 NA NA NA NA NA	5.6579 -0.5729 408.927 -23.732 12.678 4.110 687.117 -2.677	8.3197 7.3962 34.451 13.993 8.139 7.964 57.527	0.680 -0.077 11.870* -1.696 1.558 0.516 11.944*	-50 17 -19 21 5 -19 143
GROUP.sum1:ORDER.sum1:ROI.sum1 Koreans (Intercept) ORDER.sum1 ROI.sum1 ORDER.sum1:ROI.sum1 Learners (Intercept) ORDER.sum1 ROI.sum1 ORDER.sum1:ROI.sum1 Datives Fixed effects Koreans + Learners (Intercept) 255 GROUP.sum1 16 ORDER.sum1 7	2.801 NA NA NA NA NA NA	3.743 NA NA NA NA NA NA	0.748 NA NA NA NA NA NA	-0.5729 408.927 -23.732 12.678 4.110 687.117 -2.677	7.3962 34.451 13.993 8.139 7.964 57.527	-0.077 11.870* -1.696 1.558 0.516 11.944*	17 -19 21 5 -19 143
Koreans (Intercept) ORDER.sum1 ROI.sum1 ORDER.sum1:ROI.sum1 Learners (Intercept) ORDER.sum1 ROI.sum1 ORDER.sum1:ROI.sum1 Datives Fixed effects Koreans + Learners (Intercept) 255 GROUP.sum1 16 ORDER.sum1 7	NA NA NA NA NA	NA NA NA NA NA	NA NA NA NA NA	408.927 -23.732 12.678 4.110 687.117 -2.677	34.451 13.993 8.139 7.964 57.527	11.870* -1.696 1.558 0.516 11.944*	-19 21 5 -19 143
ORDER.sum1 ROI.sum1 ORDER.sum1:ROI.sum1 Learners (Intercept) ORDER.sum1 ROI.sum1 ORDER.sum1:ROI.sum1 Datives Fixed effects Koreans + Learners (Intercept) 255 GROUP.sum1 16 ORDER.sum1 7	NA NA NA NA	NA NA NA NA	NA NA NA NA	-23.732 12.678 4.110 687.117 -2.677	13.993 8.139 7.964 57.527	-1.696 1.558 0.516 11.944*	21 5 -19 143
ROI.sum1 ORDER.sum1:ROI.sum1 Learners (Intercept) ORDER.sum1 ROI.sum1 ORDER.sum1:ROI.sum1 Datives Fixed effects Koreans + Learners (Intercept) 255 GROUP.sum1 16 ORDER.sum1 7	NA NA NA NA	NA NA NA NA	NA NA NA	12.678 4.110 687.117 -2.677	8.139 7.964 57.527	1.558 0.516 11.944*	5 -19 143
ORDER.sum1:ROI.sum1 Learners (Intercept) ORDER.sum1 ROI.sum1 ORDER.sum1:ROI.sum1 Datives Fixed effects Koreans + Learners (Intercept) 255 GROUP.sum1 16 ORDER.sum1 7	NA NA NA	NA NA NA	NA NA NA	4.110 687.117 -2.677	7.964 57.527	0.516 11.944*	-19 143
Learners (Intercept) ORDER.sum1 ROI.sum1 ORDER.sum1:ROI.sum1 Datives Fixed effects Koreans + Learners (Intercept) 255 GROUP.sum1 16 ORDER.sum1 7	NA NA	NA NA	NA NA	687.117 -2.677	57.527	11.944*	143
ORDER.sum1 ROI.sum1 ORDER.sum1:ROI.sum1 Datives Fixed effects Koreans + Learners (Intercept) 255 GROUP.sum1 16 ORDER.sum1 7	NA	NA	NA	-2.677			
ROI.sum1 ORDER.sum1:ROI.sum1 Datives Fixed effects Koreans + Learners (Intercept) 255 GROUP.sum1 16 ORDER.sum1 7					14.742	-0.182	
ORDER.sum1:ROI.sum1 Datives Fixed effects Koreans + Learners (Intercept) 255 GROUP.sum1 16 ORDER.sum1 7	NA	NA	NA	<i>c</i>			-10
Datives Fixed effects Koreans + Learners (Intercept) 255 GROUP.sum1 16 ORDER.sum1 7				68.979	13.293	5.189*	2
Fixed effects Koreans + Learners (Intercept) 255 GROUP.sum1 16 ORDER.sum1 7	NA	NA	NA	7.642	13.292	0.575	2
Koreans + Learners (Intercept)255GROUP.sum116ORDER.sum17							
GROUP.sum1 16 ORDER.sum1 7							
ORDER.sum1 7	.3465	5.8437	43.696*	585.362	38.279	15.292*	108
	.0903	5.5118	2.919*	206.328	36.697	5.623*	45
ROI.sum1 4	.2931	4.0972	1.780	2.519	8.443	0.298	- (
	.5502	3.2110	1.417	59.412	7.855	7.564*	(
ORDER.sum1:ROI.sum1 0	.8064	3.2017	0.252	58.578	7.804	-7.506*	- (
GROUP.sum1:ROI.sum1 -14	.1599	3.2110	-4.410*	20.700	7.855	2.635*	-
GROUP.sum1:ORDER.sum1 3	.9353	3.6101	1.090	-5.384	7.960	-0.676	-2
GROUP.sum1:ORDER.sum1:ROI.sum1 2	.3191	3.2017	0.724	-25.191	07.804	-3.228*	-2
Koreans (Intercept) 23	8.923	7.588	31.485*	380.172	19.568	19.428*	634
ORDER.sum1	2.771	3.972	0.697	10.866	8.599	1.264	-42
ROI.suml 1	8.717	3.824	4.894*	38.811	6.627	5.857*	4
ORDER.sum1:ROI.sum1 -	1.766	3.788	0.466	-31.780	6.554	-4.849*	-37
Learners (Intercept) 27	0.733	9.191	29.457	789.970	73.976	10.67*	154
ORDER.sum1 1	1.908	7.675	1.552	-2.789	19.202	0.145	- 8
ROI.suml -	9.641	5.223	1.846	80.11	14.300	5.602	-
ORDER.sum1:ROI.sum1	3.069	5.223	0.588	-83.65	14.300	-5.850	- 8

R model: (lmer(ADJ-DWT~(1+ORDER.sum|Participant) + (1+ORDER.sum|Item) +GROUP.sum:ROI

Fixed effects for the models including both groups and for each group, for the first and second noun and each of the 802 three reading time measures, for accusative and dative structures. 803

Accusative Sentences

First fixations.

No effects were found in the analysis of first fixations. Given that there was neither an effect of Group nor any interaction with Group, no further models were performed.

First pass dwell times

The analysis of first pass dwell times for N1 and N2 revealed effects of Group (β = -810 344.94, se = 64.89, t= -5.32, p<.001), of ROI (β = -153.94, se = 28.62, t= -5.38, p<.001) and their 811 interaction (β = 112.21, se = 39.47, t= 2.84, p<.005). No other effects or interactions reached 812 significance. The same, sum-coded model showed significant main effects of Group (β = -813 138.76, se = 33.25, t= -4.17, p<.001), of ROI (β = 40.52, se = 7.52, t= 5.39, p<.001) and their 814 interaction (β = 28.62, se = 7.52, t= 3.81, p<.0002). Independent models were subsequently 815 run on the data for the native Koreans and L2 learners, using the same model without the 816 Group factor. 817

For native Koreans, no effects were significant [Order (β = 39.25, se = 33.37, t= 1.18, 818 ns); ROI (β = -33.58, se = 21.88, t= -1.53, ns); Order x ROI (β = 16.44, se = 31.86, t= 0.52, ns)]. 819 Despite numerical differences, native Koreans showed no variation in first pass reading 820 times as a function of scrambling for accusative sentences when reading the first two 821 nouns. No effects emerged at the Verb region (Order.sum = β = 9.18, SE = 12.24, t = 0.749, 822 ns). 823

For L2 learners, the analysis of N1 and N2 revealed an effect of ROI (β = 68.98, SE = 824 13.29, t = 5.19, p<.001), but no effect of Order (β = -9.93, se = 39.71, t= -0.25, ns) or the inter-825 action (β = 30.57, se = 53.71, t= 0.58, ns). L2 learners spent more time reading the first than 826 the second noun, independent of Order (canonical or scrambled). No effects emerged at 827 the Verb region (Order.sum: β = -22.50, se = 54.33, t= -0.41). It is of interest to note the 828 same pattern of results emerged for analyses conducted on the entire data set; indeed 47% 829 of scrambled accusatives were excluded from the above analyses, which were conducted 830 on correct trials only. 831

Total dwell times

The sum-coded model of total reading times including both Korean natives and L2 833 learners showed an effect of Group (β = 406.58, se = 42.89, t = 9.48, p<.001) Order (β = - 834 61.809, se = 16.93, t =-3.65, p<.002) and their interaction (β = -50.59, se = 14.61, t = -3.46, 835 p<.001). Independent models were subsequently run on the two groups. 836

For Koreans, no effects emerged for N1 and N2 (Order (β = 35.56, se = 33.65, t = 1.06, 837 ns); ROI (β = -27.37, se = 29.96, t = -0.91, ns); Order x ROI (β = -34.47, se = 42.76, t = -0.81, ns). 838 Reading times did not differ as a function of scrambling during the processing of the first 839 two nouns. Independent analyses of the verb region equally failed to reveal a significant 840 effect of Order (β = 9.90, se = 23.02, t = 0.43, ns). 841

For the L2 learners, the sum coded model revealed an effect of Order (β = -108.91, se 842 = 35.75, t = -3.046, p<.01), but no effect of ROI (β =20.95, se = 28.64, t = 0.73, ns) nor their 843 interaction (β = 24.24, se = 28.64, t = 0.40, ns). Total reading times were longer for scrambled 844 than canonical word order, for both N1 and N2. No effects emerged at the Verb region 845 (Order.sum: β = -22.50, se = 54.33, t = -0.41, ns).. 846

Dative Sentences

First fixations.

The analysis of N1 and N2 revealed an effect of Group and its interaction with ROI $(\beta = -14.16, se = 3.21, t = -4.41, p < .01)$. Independent models were run on the data for each 850

805

806

809

832

847

854

855

856

857

858

859

860

851

N1 compared to N2, independent of Order. No other effects were significant. L2 learners showed no effects.

First pass dwell times.

The analysis of first pass dwell times at N1 and N2 revealed effects of Group (β = 206.33, se = 36.70, t = 5.62, p<.001), ROI (β = 59.41, se = 7.86, t = 7.56, p<.001), and the interactions between Group x ROI (β = 20.70, se = 7.86, t = 2.635 p<.01), Order x ROI (β =-58.58, se = 7.80, t = -7.51, p<.001) and the higher order interaction of Group x Order x ROI (β = -25.19, se = 7.80, t = -3.23, p<.001). Independent analyses were subsequently performed on the two groups.

Group. Native Koreans showed an effect of ROI, due to longer first fixation durations on

For Koreans, there was a trend for the effect of Order (β = 41.43, se = 21.28, t = 1.95, 861 p<.06) and a significant interaction Order x ROI (β = -126.59, se = 26.21, t = -4.83, p<.001). 862 For canonical word order, there was no effect of ROI (β =-14.41, se = 18.64, t = -0.77, ns), 863 whereas there was a highly significant effect of ROI for scrambled word order (β =-140.95, 864 se = 18.64, t = -7.56, p<.001). Korean native speakers showed longer reading times for the 865 first than the second noun in scrambled dative sentences, whereas they showed no differ-866 ence in reading times for the two nouns in canonical dative sentences. 867

For L2 learners, a similar pattern emerged. There was an effect of Order (β = 169.98, 868 se = 41.66, t = 4.08 p<.001) and a significant interaction of Order x ROI (β = -334.97, se = 58.07, t= -5.77, p<.001). For canonical word order, there was no effect of ROI (β = 7.292, se 870 = 40.10, t = 0.18 ns), but for scrambled word order the effect of ROI was highly significant 871 $(\beta = -327.70, \text{ se} = 42.00, \text{ t} = -7.80, \text{ p} < .001)$. L2 learners showed no difference in first pass 872 dwell times for N1 and N2 for canonical dative sentences, but were considerably slower 873 to read the first (dative marked) noun, than the second (nominative marked) noun for 874 scrambled dative sentences. 875

3.2.3. Total dwell times

The sum coded model, involving both groups, revealed a pattern similar to that 878 found for first pass reading times. The model showed main effects of Group (β =-836.27, 879 se = 124.79, t = -6.70 p<.001) and Order (β = 361.79, se = 59.12, t = 6.12, p<.001), and signifi-880 cant interactions between Group x Order (β = -203.50, se = 80.86, t = -2.517, p<.01), Order x 881 ROI (β -351.83, se = 74.89, t = -4.70, p<.001) and the higher order interaction of Group x 882 Order x ROI (β = 202.93, se = 103.36, t = 1.96, p<.05). Independent analyses were subse-883 quently performed on the two groups. 884

For native Koreans, there was an effect of Order ($\beta = 157.48$, se = 27.94, t = 5.64, p<.001) 885 and a significant interaction between Order and ROI (β = -149.44, se = 36.99, t = - 4.04, 886 p<.001). For canonical word order, there was no effect of ROI (β = -16.31, se = 26.17, t = -887 0.62, ns), whereas there was a highly significant effect of ROI for scrambled word order (β 888 = -165.75, se = 26.47, t = -6.26, p<.001). This pattern mimics that found for first pass dwell 889 times, with increased reading times for the first compared to the second noun specifically 890 in scrambled dative sentences. 891

For the L2 learners, a similar pattern emerged. There was a significant effect of Order 893 $(\beta = 355.64, se = 82.68, t = 4.30, p < .001)$ that was modified by the interaction with ROI ($\beta =$ 894 -352.16, se = 99.16, t = -3.55, p<.001). L2 learners took significantly longer to read the first 895 than the second noun for scrambled sentences (β =-330.82, se = 72.21, t = -4.58, p<.001), but 896 showed no difference in reading times for the two nouns for canonical word order (β = 897 21.19, se = 68.33, t = 0.31, ns). No reliable differences were found at the Verb region. 898

Table 5. Likelihood to make a regressive saccade (SD in parentheses) to N1 and N2 during reading for each 899 Group (Koreans vs. L2 learners) as a function of Case (accusative vs. dative) and Order (canonical vs. 900 scrambled). 901

869



		Acc	cusative		Dat	ive		
	Canonical		Scrambled		Canonical		Scrambled	
	N1	N2	N1	N2	N1	N2	N1	N2
Koreans	82(39)	19(39)	80(40)	15(36)	84(37)	32(47)	81(39)	37(49)
Learners	85(36)	41(49)	93(26)	48(50)	87(33)	37(48)	91(28)	46(50)

3.2.4. Regressions

As a final measure, we calculated whether readers made a regressive saccade to N1 904 and/or N2. Independent models were run on the data for Acusative and Dative structures. 905 For Accusatives, the sum coded model involving both groups revealed an effect of Group 906 and its interaction with ROI (β = -0.24, se = 0.10, z = -2.40, p<.02). Independent models on 907 the two groups revealed an effect of ROI for both Koreans ($\beta = 1.81$, se = 0.14, z = 13.06, 908 p<.001) and L2 learners (β = 1.24, se = 0.15, z = 8.19, p<.001) due to a greater probability to 909 make a regressive saccade to N1 than to N2, independent of Order. The difference was 910 larger, however, for Koreans. For Datives, the sum coded model involving both groups 911 revealed only an effect of ROI (β = 1.30, se = 0.08, z = 14.69, p<.001), due to a higher prob-912 ability to make a regressive saccade to N1 than N2, independent of Order. The data are 913 summarized in Table 5. 914

3.3. Discussion.

The present experiment examined the effect of scrambling on online sentence 916 comprehension and reading times in native Koreans and L2 learners. In comparison to the 917 results reported for Experiment 1, we found greater similarity in the pattern of results for 918 the two groups as concerns comprehension, despite the lower accuarcy and longer 919 reading times in the L2 group. 920

Concerning accuracy, both groups showed an overall decrease in sentence 921 comprehension for scrambled sentences, as shown by the dip in accuracy for the probe 922 questions following sentences with scrambled as compared to canonical word order. This 923 was nonetheless substantially more apparent in the L2 group. Interestingly, the effect was 924 true independent of sentence structure (accusative or dative), for both groups. In this vein, 925 it is notable that L2 learners demonstrated higher accuracy in the present experiment, with 926 written materials, than in Experiment 1, with auditory presentation, although for 927 scrambled accusative structures accuracy on the probe question was still at chance level. 928 This result is reminiscent of that reported by Kim et al. (2018) who found that children 929 who were hertitage speakers of Korean performed better on a task requiring the 930 processing of case when a prior context was provided than in the absence of such, but still 931 did not perform above chance. 932

The effect of scrambling on reading times differed for accusative and dative 933 structures. Consider, first, the results for accusatives. For first pass reading times, no 934 notable effects were found in either the native control or the L2 group; the only effect was 935 an overall increase in reading times for N1 in the L2 group, independent of word order. 936 Total reading times showed that while native controls continued to show no effect of 937 scrambling, the L2 group showed longer reading times in scrambled sentences, for both 938 nouns, compared to sentences with canonical word order. Thus, for accusative structures 939 the native control group showed no evidence of a cost of scrambling whereas the L2 group 940 did but only later in processing, during re-readings of the sentence. Moreover the effect 941 was not specific to the first noun in the L2 group, i.e. they did not specifically hesitate at 942 the first noun when marked for the accusative rather than the nominative, but took longer 943 to read both nouns in scrambled than canonical word order. Finally, no effects were found 944 at the verb, in either group, thus showing that participants were concentrating primarily 945 on case marked nouns during processing. 946

902

903

For dative structures, the effect of scrambling was apparent for both native controls 947 and L2 learners, from the first pass through sentences to total reading times. In both 948 groups, we found a significant increase in dwell times on the first noun compared to the 949 second noun, specifically for scrambled sentences. For canonical structures no differences 950 were found for the reading times of the two nouns. This is important, as it rules out the 951 possibility that the increased reading times for the first noun in scrambled dative 952 sentences was merely a length effect. Indeed, the dative marker for animate nouns 에게 953 (eykey) is one syllable block longer than the nominative marker (\circ) (i) or 7 (ga) 954 depending on the syllable structure of the noun). On average across the set of our 955 materials, the dative-marked noun was one syllable block longer than the nominative-956 marked noun. That this did not incur longer reading times of the second noun compared 957 to the first noun in canonical (SOV) sentences allows us to conclude that the systematic 958 increase in reading times for the dative marked noun in N1 position in scrambled 959 sentences was not due to length. Rather, when encountering a dative marked noun in 960 initial position, participants dwelled upon such to compute the sentence structure prior 961 to moving on to the next noun in the sentence. This result is in line with numerous results 962 from studies conducted in Japanese, showing that native speakers are slower to accept 963 grammatically correct sentences when they are scrambled than in canonical order 964 (Imamura et al., 2016; Koizumi & Tamakoa, 2004; 2010; Miyamoto & Takahashi, 2002). 965 However, the evidence of a processing cost for scrambling in Japanese is more elusive in 966 self paced reading; Shibata et al. (2005) found only marginal effects for native speakers, 967 while none were reported in two other studies (Mitsugi & MacWhinney, 2010; Yamasita, 968 1997). The lack of an effect in self-paced reading may nonetheless be tied to the measure 969 itself, which may be too coarse to pick up on within clause scrambling costs (Shibata et 970 al., 2005). 971

The absence of an effect of scrambling on reading times was also reported by Mitsugi 972 & MacWhinney (2010) in a self paced reading study conducted in Japanese that included 973 a native control group and two L2 groups whose native languages differed as concerns 974 the typological similarity to Japanese (English vs. Korean). The authors concluded that 975 scrambling did not incur a processing cost and that the L2 learners' native language did 976 not play a predominant role. Two caveats are in order. First, the authors did not compare 977 the groups statistically, but ran independent analyses on each. Second, the Korean learner 978 group did in fact show an increase in reading time for the first noun in scrambled dative-979 accusative structures (N1dat-N2acc-N3nom) compared to scrambled accusatives (N1acc-980 N2nom-N3dat). Our results show that both Koreans and L2 learners showed increased 981 reading times when the dative noun was fronted but not for scrambled accusatives. Due 982 to systematic differences in the number of syllable blocks for the dative and accusative 983 case markers, we did not conduct a direct comparison of accusative and dative structures. 984 Mitsugi and MacWhinney (2010) hypothesized that the increased processing time for 985 fronted dative-marked nouns in Japanese was due to the lower validity and cue strength, 986 as concerns the assignment of syntactic roles of the dative compared to the accusative, 987 rather than to costs associated with movement and restructuring. The pattern of results 988 we obtained across the two structures does not lend support to the idea that the accusative 989 has higher cue validity. Our L2 learners did not reliably use the accusative marker when 990 fronted, i.e. in scrambled accusative sentences, whether auditory (Experiment 1, see also 991 Frenck-Mestre et al., 2018) or written (Experiment 2). Moreover, comprehension was 992 overall better for dative than accusative sentences, across both presentation formats. 993

4. General discussion

The present study used eye traking to examine the online processing of nominal 996 morphology for native Korean speakers and L2 learners in both spoken utterances 997 (Experiment 1) and written sentences (Experiment 2). For both formats, materials were 998 presented in either canonical (SOV) or scrambled (OSV) word order, and sentences 999

995

contained either dative or monotransitive accusative verbs. Overall, our study provides a 1000 complex pattern of results, whereby presentation format, specific case marking and word 1001 order (scrambling) all played a role in the online processing of case. This was true for both 1002 native Koreans and L2 learners whose L1 was French. The pattern of online processing of 1003 case was more similar across native and L2 groups for written than auditory format, in 1004 line with several studies (Hopp, 2006, 2009, 2015; Frenck-Mestre et al., 2018; Jackson et al., 1005 2012; Jackson & Dussias, 2009; Mitsugi & MacWhinney, 2016). Our unique examination of 1006 processing across formats within the same study allows us to clearly demonstrate such. 1007 Moreover, the results of the present study provide a near perfect replication of results for 1008 the auditory processing of case, in both native Koreans and L2 learners (Frenck-Mestre et 1009 al., 2018). 1010

For written sentences, we found that scrambling incurred a processing cost for both 1011 L2 learners and native speakers, but differentially as a function of case marking. These 1012 results corroborate and further our previous findings (Frenck-Mestre et al., 2018), and 1013 highlight the factors that affect the capacity to process case online in Korean. They also 1014 challenge certain findings concerning the impact of scrambling on native speakers' performance in reading (Mitsugi & MacWhiney, 2010; Yamashita, 1997; but see Miyamoto & Takahashi, 2002; Shibata et al., 2005). 1017

During auditory processing, native speakers rapidly exploited case information to 1018 compute the structure of the utterance as soon as enough information was available to 1019 rule out alternative interpretations. This was revealed by their looks to the correct image, 1020 starting from the second noun in the utterance and continuing through to the end of the 1021 utterance. In line previous results (Hopp, 2015; Kamide et al., 2003a, 2003b; Mitsugi & 1022 MacWhiney, 2016) we did not find any effects prior to the onset of the second auditory 1023 noun. That is, despite having a full second to process the visual scene prior to the onset of 1024 the utterance, native speakers showed no preference for either image during the first au-1025 ditory noun. In prior studies (Hopp, 2015; Kamide et al., 2003a, 2003b; Mitsuig & 1026 MacWhinney, 2016), participants could only predict the target object once they had inte-1027 grated information provided by the first elements. In our materials, although the first 1028 noun was overtly case marked, some ambiguity remained concerning its syntactic role up 1029 until the processing of the second noun whose case marking should have largely dimin-1030 ished any alternative interpretation (although, with the dative structures, some ambiguity 1031 could have remained up until the final verb). Moreover, because nominal case markers 1032 are affixed in Korean, this information comes into play relatively late for listeners to be 1033 able to launch a saccade to the correct image prior to the onset of the second noun (Rayner, 1034 1989). Hence, one would not predict any effect prior to processing N2. Our native speakers 1035 clearly exploited case as soon as it became available and used it incrementally as the ut-1036 terance unfolded to build a syntactic representation. This result replicates our previous 1037 study of the online auditory processing of case in Korean by native speakers (Frenck-Mes-1038 tre et al., 2018) and is in line with numerous other studies of native speakers' ability to 1039 process case (Hopp, 2015; Kamide, et al., 2003a, 2000b; Kim, 1999; Koh, 1997; Koizumi & 1040 Tamaoka, 2010; Mitsugi & MacWhinney, 2016; Miyamoto & Takahashi, 2004). 1041

For the group of L2 learners, the pattern of results found during auditory processing 1042 of case morphology largely replicates that found in previous online auditory studies, 1043 whereby these participants do not demonstrate an ability to exploit case to predict up-1044 coming elements but wait until the end of the utterance, when all information is available, 1045 to compute structure and meaning. This has been found in Japanese (Mitsugi & MacWhin-1046 ney, 2016), German (Hopp, 2015) and Korean (Frenck-Mestre et al., 2018). Moreover, when 1047 utterances contain scrambled elements, L2 participants show a strong initial reliance on 1048 word order over case morphology, as reported by Hopp (2015) and Frenck-Mestre et al. 1049 (2018). This was mitigated, however, by the type of case marking, with a far stronger reli-1050 ance on word order for accusative than dative structures. This effect of the specific type 1051 of nominal case marking replicates that found previously for adult L2 learners whose L1 1052 was French, but not for those whose L1 was typologically more similar to Korean (Frenck-1053 Mestre et al., 2018), and for heritage speakers of Korean, whose L1 was English (Kim et 1054 al., 2018).

By manipulating presentation format, we showed that the L2 learners were better 1056 able to exploit case information when allowed to process it at will. That is, in comparison 1057 to the results obtained for auditory materials, the L2 learners had higher accuracy for 1058 scrambled sentences during reading, most likely due to the possibility of either dwelling 1059 on elements that carried crucial syntactic information and/or re-reading them, which is 1060 not possible during auditory processing. This gain in comprehension was true for both 1061 dative and accusative sentences, but greater for the latter due to the extremely poor 1062 performance on scrambled accusatives during auditory processing. The increased 1063 capacity to process case morphology during reading is in line with the results of several 1064 eye movement and self paced reading studies with L2 learners, showing that some can 1065 even perform at native like levels provided sufficient proficiency (Hopp, 2006, 2009; 1066 Jackson et al., 2012; Jackson & Dussias, 2009). It is noteworthy that we found this gain for 1067 L2 learners who were far less proficient than those tested in previous studies. In addition, 1068 although our participants had the task of answering a probe question, said probe tapped 1069 comprehension and not the grammaticality of the sentence. Nonetheless, the probe 1070 question did necessitate the identification of the subject of the prior sentence, which may 1071 have directed participants' attention to grammatical roles. Under such a hypothesis, the 1072 greater ability of the L2 learners to exploit case morphology during reading may partially 1073 be explained by their attention being drawn to this feature (Jackson & Bobb, 2009). 1074

In relation to the potential cost of scrambling, our results provide distinct answers 1075 depending on the presentation format, case marking and participant group. During 1076 auditory processing, the native Korean group showed no processing cost linked to 1077 scrambling, either in terms of accuracy or the immediate use of case to determine the 1078 structure of the utterance (cf also Frenck-Mestre et al., 2018). In contrast, the L2 group 1079 showed a definite cost of scrambling during auditory processing, which was impacted by 1080 the specific structure, with scrambled monotransitive accusatives posing greater 1081 disruption than scrambled datives, which replicates previous findings (Frenck-Mestre et 1082 al., 2018; Kim et al., 2018). The impact of scrambling was more pronounced during 1083 reading, with both the native and L2 group demonstrating significantly longer reading 1084 times at the first compared to the second noun for scrambled dative sentences. For 1085 accusative structures, only the L2 group showed an increase in reading time for scrambled 1086 sentences and such was true for both the first and second noun. Hence, during reading 1087 scrambled datives produced a specific processing cost at NP1 for all participants, but 1088 accusatives only produced a general slowing and only in the L2 group. 1089

The pattern of results we obtained during reading suggest that for either reasons of 1090 syntactic complexity or comparative frequency, scrambling is costly, even for native 1091 speakers. This result is in line with several studies of Japanese using offline measures, 1092 which showed that grammaticality judgements were slowed for scrambled sentences, 1093 albeit for far more complex ones than those used herein (Imamura et al., 2016, Koizuma 1094 & Tamakoa, 2004, 2010; Miyamoto & Takahashi, 2002). This contrasts with previous online 1095 studies that used self paced reading and showed either minimal or no effects of 1096 scrambling (Shibata et al., 2005; Mitsugi & MacWhinney; Yamashita, 1997). By recording 1097 eye movments, as opposed to the coarser measure that is provided by manual responses 1098 in self paced reading, we were able to evidence the transient nature of the difficulty 1099 associated with scrambling. However, as highlighted by Shibata et al. (2005) and as 1100 underscored by the difference in patterns we obtained for accusative and dative 1101 structures, within clause scrambling may produce effects that go undetected when 1102 restructuring is relatively easy, as was apparently the case for monotransitive accusative 1103 sentences. 1104

Last, we can note that across both auditory and written processing, we found distinct 1105 patterns of processing as a function of case marking. Dative structures resisted scambling 1106 better than accusative structures for both auditory and written format for L2 learners as 1107

1148

1149

1150

1151

1152

1153

1154

1158

1161

1162

1163

1164

revealed by both accuracy data and reading times (cf. Kim et al., 2018, for auditory 1108 processing, in heritage speakers). During reading, both native and L2 learners showed a 1109 cost of scrambling for dative structures, whereas only the L2 learners showed an increase 1110 in reading time for scrambled accusatives and such was not specific to the first, scrambled 1111 noun. The differences in processing for these two structures may be attributed to 1112 numerous factors. The dative case in Korean differs from the accusative both semantically 1113 and syntactically (Aissen, 2003; Ahn & Cho, 2007; Chung & Lee, 2017; Frenck-Mestre et 1114 al., 2018; Kwon & Zribi-Hertz, 2008; Lee, 1999; Sohn, 1999). In addition, the dative and 1115 accusative differ as concerns their phonetic form, which may well affect their saliency 1116 during auditory processing, although this has been claimed more in the context of non-1117 native than native processing (Frenck-Mestre et al., 2018; Kim et al., 2018). Dative case is 1118 also more reliable than accusative in that the dative is rarely omitted whereas accusative 1119 may be dropped depending upon discourse constraints (Ahn, 2015; Aissen, 2003; Kwon 1120 & Zribi-Hertz, 2008). In addition, the group of second language learners in the present 1121 study, were native speakers of French, which has a distinctive morphological marker for 1122 the dative but not accusative or nominative. This may have contributed to these learners 1123 acquiring the dative earlier in their L2 trajectory (see also Goldschneider & Deykeser, 1124 2001). Any or all of these factors may have played a role in the differential effects we found 1125 for monotransitive accusative and dative structures. This difference in processing as a 1126 function of the specific type of case marking has been attested in several studies and 1127 should hence be taken into account in future research (Frenck-Mestre et al., 2018; Kim et 1128 al., 2018). 1129

In conclusion, the present set of experiments provide clear evidence of the 1130 incremental nature of syntactic processing involving the immediate extraction of case to 1131 determine sentence structure for native speakers, but a strong reliance on word order over 1132 grammatical case for L2 learners. For the latter group, the apparent inability to compute 1133 nominal case morphology during online processing was more pronounced during 1134 listening than reading, in line with several studies of L2 processing. Importantly, the effect 1135 of scrambling in L2 processing differed according to the specific case marking, a factor 1136 that has not systematically been explored in previous work. This adds to previous native 1137 data in both auditory and written processing (Frenck-Mestre et al., 2018; Koh, 1997; Lee, 1138 1997). Last, for both native speakers and L2 learners, we provide evidence of a transient 1139 cost of scrambling during reading even for syntactically simple declarative sentences. 1140

Acknowledgments:This research was funded by an Academy of Korean Studies Grant (AKS grant1141# 2015-R44) as well as an Appel à Projet de Recherche International, Aix-Marseille Universite (AA-1142PRI-4-2016) to CFM, and from the Excellence Initiative of Aix-Marseille University - A*MIDEX, a1143French "Investissements d'Avenir" programme".1144

REFERENCES

- Ahn, H. (2015). Second Language Acquisition of Korean Case by Learners with Different First Languages (Doctoral dissertation). University of 1146 Washington. 1147
- Ahn, H., & Herschensohn, J. (2013). Anglophone acquisition of case particles in L2 Korean. In Jennifer Cabrelli Amaro et al (Eds.). *Proceedings* of the 12th Generative Approaches to Second Language Acquisition. (pp 1-10). Somerville, MA: Cascadilla Proceedings Project.
- Ahn, H.-D., & Cho, S. (2007). Subject-Object Asymmetries of Morphological Case Realization. Korean Society for Language and Information, 11, 53-76.
- Aissen, J. (2003). Differential Object Marking: iconicity vs. economy, Natural Language & Linguistic Theory, 21: 435-483.
- Bai, J., Shi, J., Jiang, Y., He, S., & Weng, X. (2011) Chinese and Korean characters engage the same visual word form area in proficient early Chinese-Korean bilinguals. PlosOne6(7) e22765, 1-8.
- Barr, D. J., Levy, R. Scheepers, C., & Tily, H. J. (2013). Random effects structure for confirmatory hypothesis testing: Keep it maximal. *Journal of Memory and Language*, 68, 255-278.
 Bates, D., Mächler, M., Boler, B., & Walker, S. (2015). Fitting Linear Mixed-Effects Models Using Ime4. *Journal of Statistical Software*, 67 (1), 1157
- Bates, D., Mächler, M., Boler, B., & Walker, S. (2015). Fitting Linear Mixed-Effects Models Using lme4. Journal of Statistical Software, 67 (1), 1-48.
- Carrasco, H., & Frenck-Mestre, C. (2014). Phonological and orthographic cues enhance the processing of inflectional morphology. ERP evidence 1159 from L1 and L2 French. Frontiers in Psychology, 5, Article ID 888. 1160
- Cho, S.-Y. & Choe, J.-J. (2001). Nominal Markers and Word Order in Korean. In Benjamin K. T'sou, Olivia O.Y. Kwong and Tom B.Y. Lai (Eds.). Proceedings of the 15th Pacific Asia Conference on Language, Information and Computation, 247-257.
- Choi, H.-Y. (1996). Optimizing structure in Context: Scrambling and information structure. Ph.D. Dissertation, Stanford.
- Choi, W., & Koh, S. (2009). The perceptual span during reading Korean sentences. Korean Open Access Journal, 2009, 20, 573-601.

Chomsky, N. (1995). The Minimalist Program. Cambridge, MA: The MIT Press.

- Chung, E. S., & Lee, E.-K. (2017). Morpho-syntactic processing of Korean case-marking and case drop. *Linguistic Research*, 34(2), 191–204.
- Clahsen, H., & Felser, C. (2006). Grammatical processing in language learners. *Applied Psycholinguistics*, 27, 3–42. Clifton, C., Ferreira, F., Henderson, J. M., Inhoff, A. W., Liversedge, S. P., Reichle, E. D., & Schotter, E. R. (2016). Eye movements in reading
- and information processing: Keith Rayner's 40 year legacy. *Journal of Memory and Language*, 86, 1–19.
- Duguine, I. & Köpke, B. (2019). Procssing strategies used by Basque-French bilingual and Basque monolingual children for the production of the subject-agent in Basque. *Linguistic Approaches to Bilingualism*, 9, 514-541.
 Dumay, N., Frauenfelder, U.H., & Content, A. (2002). The Role of the Syllable in Lexical Segmentation in French: Word-Spotting Data. *Brain*
- Dumay, N., Frauenfelder, U.H., & Content, A. (2002). The Role of the Syllable in Lexical Segmentation in French: Word-Spotting Data. *Brain* and Language, 81(1-3):144-61

Finley, S.R. (2006). Vowel harmony in Korean and Morpheme correspondence. Harvard Studies in Korean Linguistics, 11, 131-144.

- Frenck-Mestre, C., Carrasco, H., McLaughlin, J., Osterhout, L.; Foucart, A. (2010). Linguistic input factors in native and L2 processing of inflectional morphology: Evidence from ERPs. *Language,Interaction and Acquisition*, 1(2), 206-228.
- Frenck-Mestre, C. Kim, S-K., Choo, H., Ghio, A. Herschensohn, J. & Koh, S. (2018). Look and listen! The online processing of Korean case by native and non-native speakers. *Language, Cognition and Neuroscience*, 34(3), 385-404.
- Frenck-Mestre, C., Osterhout, L., McLaughlin, J. & Foucart, A. (2008). The effect of phonological realization of inflectional morphology on verbal agreement in French; Evidence from ERPs. *Acta Psychologica*, 128, 528-536.
- Georg, S., Michalove, P.A., Ramer, A.M., & Sidwell, P.J. (1998). Telling general linguists about Altaic. Journal of Linguistics, 35, 65-98.
- Goldschneider, J. M. & DeKeyser, R. M. (2001). Explaining the "natural order of L2 morpheme acquisition" in English: A metaanalysis of multiple determinants. *Language Learning*, 51, 1-50.
- Havik, E., Roberts, L., Van Hout, R., Schreuder, R., & Haverkort, M. (2009). Processing subject-object ambiguities in the L2: A selfpaced reading study with German L2 learners of Dutch. *Language Learning*, 59(1), 73-112.
- Hohenstein, S., & Kliegl, R. (2014). Semantic preview benefit during reading. Journal of Experimental Psychology: Learning, Memory, and Cognition, 40, 166–190. doi:10.1037/a0033670
- Hopp, H. (2006). Syntactic features and reanalysis in near-native processing. Second Language Research, 22(3), 369-397.
- Hopp, H. (2007). Ultimate Attainment at the Interfaces in Second Language Acquisition: Grammar and Processing. *Groningen Dissertations in Linguistics* 65
- Hopp, H. (2009). The syntax-discourse interface in near-native L2 acquisition: Off-line and on-line performance. *Bilingualism, Language and Cognition*, 12(4). 463-483.
- Hopp, H. (2010). Ultimate attainment in L2 inflection: Performance similarities between non-native and native speakers. *Lingua*, 120, 901-931.

Hopp, H. (2015). Semantics and morphosyntax in predictive L2 sentence processing. *International Review of Applied Linguistics in Language Teaching*, 53, 277–306.

- Hopp, H. (2016). Learning (not) to predict: Grammatical gender processing in second language acquisition. Second Language Research, 32(2), 277-307.
- Imamura, S., Sato, Y., & Koizumi, M. (2016). The Processing Cost of Scrambling and Topicalization in Japanese. *Frontiers in Psychology*, doi.org/10.3389/fpsyg.2016.00531
- f, C.N. (2008). Proficiency level and the interaction of lexical and morphosyntactic information during L2 sentence processing. *Language Learning*, 58, 875–909.
- Jackson, C.N. & Bobb, S. (2009). The processing and comprehension of wh-questions among L2 German speakers. *Applied Psycholinguistics*, 30(4):603-636
- Jackson, C.N. & Dussias, P. E. (2009). Cross-linguistic differences and their impact on L2 sentence processing. *Bilingualism, Language and Cognition*, 12(1) 65-82.
- Jackson, C.N., Dussias, P. E. & Hristova (2012). Using eye-tracking to study the on-line processing of case-marking information among intermediate L2 learners of German. *IRAL Int Rev Appl Linguist Lang Teach*, 50(2): 101–133.

Jackson, K.H. (2008). The effect of information structure on Korean scrambling. Doctoral dissertation. University of Hawaii at Manoa.

- Jaffré, J.-P., & Fayol, M. (2006). Orthography and literacy in French. In R.M. Joshi and P.G. Aaron (Eds.) *Handbook of Orthography and Literacy* (pp 81-104). Lawrence Erlbaum,
- Janssen, B. & Meir, N. (2019). Production, comprehension and repetition of accusative case by monolingual Russian and bilingual Russian-Dutch and Russian-Hebrew children. *Bilingualism: Language and Cognition*, 9, 736-765.
- Kamide, Y., Altmann, G. T. M. & Haywood, S. L. (2003a). The time-course of prediction in incremental sentence processing: Evidence from anticipatory eye movements. *Journal of Memory and Language*, 49, 133-156.
- Kamide, Y., Scheepers, C. & Altmann, G. T. M. (2003b). Integration of syntactic and semantic information in predictive processing: Crosslinguistic evidence from German and English. *Journal of Psycholinguistic Research*, 32, 37-55.
- Kaplan, R.M., & Bresnan, J. (1982). Lexical-functional grammar: A formal system for grammatical representation. In J. Bresnan (Ed.) The Mental Representation of Grammatical Relations. (pp. 173-281). Cambridge MA: MIT Press..
- Kim, Y. (1999). The effect of case marking information on Korean sentence processing. Language and Cognitive processes, 14(5/6), 687-714.
- Kim, H. (2002). Korean tense consonants as singletons. In Proceedings of the 38th Annual Meeting of the Chicago Linguistics Society (pp. 329– 344). Chicago: University of Chicago Press.
- Kim, J-B., & Choi, I. (2004). The Korean Case System: A Unified, Constraint-based Approach. 어학연구, 40(4), 885-921
- Kim S., Liu, L., & Cao, F. (2017). How does first language (L1) influence second language (L2) reading in the brain? Evidence from Korean-English and Chinese-English bilinguals. *Brain and Language*. 171:1-13.
- Kim, K., O'Grady, W., & Schwartz, B.D. (2018). Case in Heritage Korean. Linguistic approaches to bilingualism. 8(2), 252-282.
- Kim, S-Y., Radach, R., & Vorstius, C; (2012). Eye movements and parafoveal processing during reading in Korean. *Reading and Writing*, 25, 1053-1078.
- Ko, H. (2018). Scrambling in Korean Syntax. In Mark Aronoff (Ed.) New York: *Oxford Research Encyclopedia of Linguistics*. New York: Oxford University Press.
- Koh, S. (1997). The Resolution of the Dative NP Ambiguity in Korean. Journal of Psycholinguistic Research, 26, 265-273.
- Koizumi, M. & Tamaoka, K. (2004). Cognitive processing of Japanese sentences with ditransitive verbs. *Gengo Kenkyu* (Journal of the Linguistic Society of Japan), 173-190.

1165

1166

1167

1168

1169

1173

1174

1175

1176

1177

1178

1179

1180

1181

1182

1183

1184

1185

1186

1187

1188

1189

1190

1191 1192

1193

1194

1195

1196

1197

1198

1199

1200

1201

1202

1203

1204

1205

1206

1207

1208

1209

1210

1211

1212

1213

1214

1217

1218

1219

1220

1221

1222 1223

1224

1225

1226

1227

1228 1229

1230

1231

- Koizumi, M. & Tamaoka, K. (2010). Psycholinguistic evidence for the VP-internal subject position in Japanese. Linguistic Inquiry, 41, 663-680. 1233 Kwon, S. N., & Zribi-Hertz, A. (2008). Differential function marking, cases, and information structure: Evidence from Korean. Language, 84, 1234 258-299. 1235
- Largy, P., & Fayol, M. (2001). Oral crues improve subject-verb agreement in written French. International Journal of Psychology, 36, 121-132.
- Lee, E. (2007). Types of scrambling in Korean syntax. (Doctoral dissertation). University of North Carolina at Chapel Hill.
- Lee, H. (2007). Case ellipsis at the grammar/pragmatics interface: a formal analysis from a typological perspective. Journal of Pragmatics, 39, 1465-1482.
- Lee, H. (2011). Gradients in Korean case ellipsis: An experimental investigation. Lingua, 121, 21-34.
- Lee, I. (1999). A Principles-and Parameters Approach to the Acquisition of IP in Korean (Doctoral dissertation). University of Essex.
- Lee, Q. (1997). Dative constructions and Case theory in Korean (Doctoral dissertation). Simon Frazier University, Canada.
- Lee, H. & Choi, H. (2010). Focus types and subject-object asymmetry in Korean case ellipsis: A new look at focus effects. In Ryo Otoguro, Kiyoshi Ishikawa, Hiroshi Umemoto, Kei Yoshimoto and Yasunari Harada (Eds.) Proceedings of the 24th Pacific Asia Conference on Language, Information and Computation. 213--222
- Lee, Y., Lee, H.L. & Gordon, P.C. (2007). Linguistic complexity and information structure in Korean: Evidence from eye-tracking during reading. Cognition, 104(3):495-534.
- Lee, K-M. & Ramsey, R. (2011). A History of the Korean Language. Cambridge University Press: New York.
- Lee, S-H. & Song, J-Y. (2012). Annotating Particle Realization and Ellipsis in Korean In. Proceedings of the 6th Linguistic Annotation Workshop, 175 - 183
- Matuschek, H., Kliegl, R., Vasishth, S., Baayen, H., & Bates, D, (2017). Balancing Type I error and power in linear mixed models. Journal of Memory and Language, 94, 305-315
- Mitsugi, S., & MacWhinney, B. (2010). Second language processing in Japanese scrambled sentences. In B.VanPatten and J. Jegerski (Eds.), Research in second language processing and parsing (vol. 53, pp. 159–175). Philadelphia, PA: John Benjamins.
- Mitsugi, S., & MacWhinney, B. (2016). The use of case marking for predictive processing in second language Japanese. Bilingualism, Language 1255 and Cognition, 1, 19-35 1256 1257
- Miyamoto, E. T., & Takahashi, S. (2002). Sources of difficulty in the processing of scrambling in Japanese. In M. Nakayama (Ed.), Sentence Processing in East Asian Languages, (pp. 167-188). Stanford, CA: CSLI.
- Miyamoto, E. T. & Takahashi, S. (2004). Filler-Gap Dependencies in the Processing of Scrambling in Japanese. Language and Linguistics, 5, 153-166.
- Pae, H.K.(2011) Is Korean a syllabic alphabet or an alphabetic syllabary? Writing Systems Research, 3(2):103-115
- Pidanziak, C.J. & Witty, S.M. (2011). Framing Korean Complex-Coda Resolution with Optimality Theory. Suvremena Lingvistika, 37(71):87-103.
- Schütze, K. (2001). On Korean "Case Stacking: The varied functions of the particles ka and lul. The Linguistic Review. 18, 193-232
- Shibata, H., Suzuki, M., Kim, J., Gyoba, J., & Koizumi, M. (2005). Reading Times and Priming Effects in Japanese Scrambled Sentences. Tohoku psychologica folia, 63, 84-94.
- Sohn, H.-M. (1999). The Korean Language. Cambridge University Press, Cambridge
- Takahashi, S., & Hulsey, S. (2009). Wholesale Late Merger: Beyond the A/Ā Distinction. Linguistic Inquiry, 40(3), 387-426.
- Timberlake, A. (2004). A reference grammar of Russian. Cambridge, UK: Cambridge University Press.
- Yamashita, H. (1997). The effects of word-order and case marking information on the processing of Japanese. Journal of Psycholinguistic Research, 1270 26(2), 163-188. 1271 1272
- Yoon, H. W., Cho, K. D., Chung, J. Y. & Park, H. W. (2005). Neural mechanisms of Korean word reading: A functional magnetic resonance imaging study. Neuroscience Letters, 373, 206-211.
- Wang, A., Yeon, J., Zhou, W., Shu, H., & Yan, M. (2016). Cross-language parafoveal semantic processing: Evidence from Korean-Chinese 1274 bilinguals. Psychonomic Bulletin and Review, 23, 285-290.

1237

1238

1239

1240

1241

1242

1243

1244

1245

1246

1247

1248

1249

1250

1251

1252

1253

1254

1258

1259 1260

1261

1262

1263

1264

1265

1266

1267

1268

1269

1273