

New route formulations for the Split-Delivery Vehicle Routing Problems

Ruslan Sadykov, Isaac Balster, Teobaldo Bulhões, Pedro Munari

► To cite this version:

Ruslan Sadykov, Isaac Balster, Teobaldo Bulhões, Pedro Munari. New route formulations for the Split-Delivery Vehicle Routing Problems. One-day workshop on the Inventory Routing Problem, May 2022, Champs-sur-Marne, France. hal-03899404

HAL Id: hal-03899404 https://hal.science/hal-03899404


Submitted on 14 Dec 2022

HAL is a multi-disciplinary open access archive for the deposit and dissemination of scientific research documents, whether they are published or not. The documents may come from teaching and research institutions in France or abroad, or from public or private research centers. L'archive ouverte pluridisciplinaire **HAL**, est destinée au dépôt et à la diffusion de documents scientifiques de niveau recherche, publiés ou non, émanant des établissements d'enseignement et de recherche français ou étrangers, des laboratoires publics ou privés.

New route formulations for the Split-Delivery VRP

Ruslan Sadykov

Inria Centre at the University of Bordeaux



Joint work with Isaac Balster (Inria),

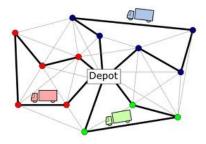
Teobaldo Bulhões (UFPB, Brazil), and Pedro Munari (UFSC, Brazil)

Workshop on the Inventory Routing Problem Ecole des Ponts Paristech, May 20, 2022

From standard CVRP to SDVRP's

Classic Capacitated Vehicle Routing Problem - CVRP

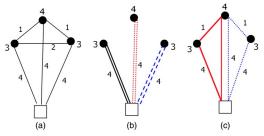
Objective: minimise routing costs.



Split delivery variants - SDVRP's

- The single visit requirement for customers is relaxed.
- Each client can now be visited by one or more vehicles.

Practical motivation



Instance (a) with Q = 5. The cost is 24 (with 3 vehicles) for the CVRP (b)

and 18 (with 2 vehicles) for the SDVRP. Source: [Archetti and Speranza, 2012].

Routing savings can reach up to 50% [Archetti et al., 2006].

Research motivation

CG-based approaches and BCP algorithms:

Feillet, Dejax, Gendreau and Gueguen (2006) Jin, Liu and Eksioglu (2008) Moreno, De Aragão and Uchoa (2010) Desaulniers (2010) Archetti, Bouchard and Desaulniers (2011) Archetti, Bianchessi and Speranza (2011) Munari and Savelsbergh (2020)

BC algorithms (current state-of-the-art):

Archetti, Bianchessi and Speranza (2014) Ozbaygin, Karasan and Yaman (2018) Bianchessi and Irnich (2019) Gouveia, Leitner and Ruthmair (2021) Munari and Savelsbergh (2022)

Research motivation

CG-based approaches and BCP algorithms:

Feillet, Dejax, Gendreau and Gueguen (2006) Jin, Liu and Eksioglu (2008) Moreno, De Aragão and Uchoa (2010) Desaulniers (2010) Archetti, Bouchard and Desaulniers (2011) Archetti, Bianchessi and Speranza (2011) Munari and Savelsbergh (2020)

BC algorithms (current state-of-the-art):

Archetti, Bianchessi and Speranza (2014) Ozbaygin, Karasan and Yaman (2018) Bianchessi and Irnich (2019) Gouveia, Leitner and Ruthmair (2021) Munari and Savelsbergh (2022)

The SDVRP has a similar structure to the IRP!

Current BCP algorithms for the SDVRP's

- Based on extreme delivery patterns [Desaulniers, 2010]
- Pricing problem is harder than the standard RCSPP
- To use the standard RCSPP solver [Sadykov et al., 2021], we need to discretize delivery quantities
- Are there route formulations which allow us to use the standard RCSPP solver without full discretization?

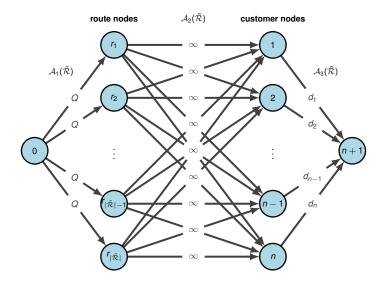
Base formulation for SDVRP's

- C set of customers
- \triangleright \mathcal{R} set of elementary [and time-feasible] routes.
- ▶ c^r cost of route $r \in \mathcal{R}$
- ▶ $h_{rS} = 1$ iff route $r \in \mathcal{R}$ enters subset $S \subseteq C$ of customers
- ▶ θ_r number of vehicles which follow route $r \in \mathcal{R}$ (variable)

$$\begin{array}{lll} \text{(F0):} & \text{Min} & \sum_{r \in \mathcal{R}} c^r \theta_r, \\ & \text{s.t.} & \sum_{r \in \mathcal{R}} h_{rS} \theta_r \geq \left\lceil \sum_{i \in S} d_i / Q \right\rceil, & \forall S \subseteq \mathcal{C}, \\ & \theta_r \in \mathbb{Z}_+, & \forall r \in \mathcal{R}. \end{array}$$

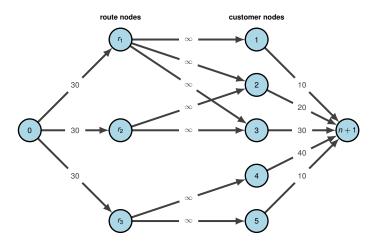
- Constraints are strong k-path inequalities [Baldacci et al., 2008, Archetti et al., 2011].
- No information about delivery quantities in route variables!

Flow graph $\mathcal{F}(\tilde{\mathcal{R}})$ to show correctness of (F0) $\tilde{\mathcal{R}}$ is the set of routes in the solution of (F0)



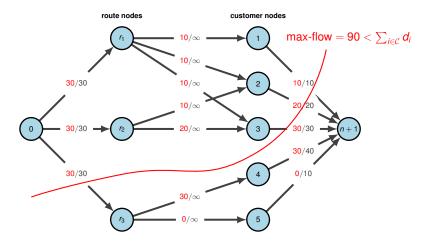
An example of flow graph $\mathcal{F}(\tilde{\mathcal{R}})$

Customers $C = \{1, 2, 3, 4, 5\}$ with demands $d = \{10, 20, 30, 40, 10\}$, and vehicle capacity Q = 30. $\tilde{\mathcal{R}} = \left\{ r_1 = \{0, 1, 2, 3, 6\}, r_2 = \{0, 2, 3, 6\}, r_3 = \{0, 4, 5, 6\} \right\}$



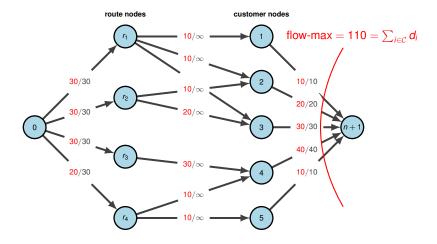
Checking feasibility with $\mathcal{F}(\tilde{\mathcal{R}})$

The max-flow value in $\mathcal{F}(\tilde{\mathcal{R}})$ tells us if $\tilde{\mathcal{R}}$ is a feasible solution.

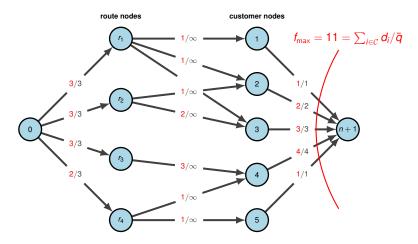


 $\sum_{r \in \tilde{\mathcal{R}}} h_{r,\{4,5\}} \theta_r (1) < \left\lceil \sum_{i \in \{4,5\}} d_i / Q \right\rceil (\left\lceil 50/30 \right\rceil = 2)$ $\Rightarrow \text{ strong } k \text{-path inequality for } S = \{4,5\} \text{ is violated}$

Checking feasibility with $\mathcal{F}(\tilde{\mathcal{R}})$ (II) $\tilde{\mathcal{R}}^* = \left\{ r_1 = \{0, 1, 2, 3, 6\}, r_2 = \{0, 2, 3, 6\}, r_3 = \{0, 4, 6\}\}, r_4 = \{0, 4, 5, 6\} \right\}$



A dominance rule for optimal solutions Divide arc capacities in $\mathcal{F}(\tilde{\mathcal{R}})$ by $\bar{q} = gcd(Q, d_1, d_2, ..., d_n)$.



Dominance rule: There exists an optimal solution in which all delivery quantities in all routes are multiples of \bar{q}

Strengthened formulation (F2)

 R' — set of all resource-feasible routes (but not necessarily elementary)

► $D_i = \{\bar{q}, 2\bar{q}, \dots, d_i\}$ — possible delivery quantities to $i \in C$.

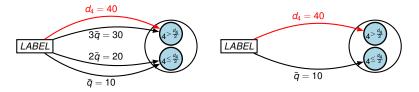
- ▶ $b_{iF}^r = b_{i,d_i}^r$ # of times $r \in \mathcal{R}'$ delivers full demand to $i \in \mathcal{C}$.
- b^r_{iP} = ∑_{q∈Di\{di}} b^r_{iq} # of times r ∈ R' delivers partial demand to i.

$$\begin{array}{ll} (\mathsf{F2}): & \text{Objective and all constraints in (F0)} \\ & \displaystyle \sum_{r\in\mathcal{R}'}(2b_{i\mathsf{F}}^r+b_{i\mathsf{P}}^r)\theta_r\geq 2, \quad \forall i\in\mathcal{C}. \end{tabular} (*) \end{array}$$

(*) is a special case of strong minimum number of vehicles (SVM) constraints from [Archetti et al., 2011].

Pricing problem for formulation (F2)

Example:
$$i = 4$$
, $d_4 = 40$, $\bar{q} = 10$.



- ► Arcs incoming to nodes *i* with delivery *q* ∉ {*q*, *d_i*} can be removed without compromising correctness
- Their removal does not weaken formulation (F2)

A family of formulations (FK)

A valid inequality for a customer $i \in C$

$$\sum_{r \in \mathcal{R}'} \sum_{q \in D_i} (qb_{iq}^r) \theta_r \ge d_i, \tag{*}$$

where b_{iq}^r is the # of times $r \in \mathcal{R}'$ visits $i \in \mathcal{C}$ delivering $q \in D_i$.

Given $K < d_i/\bar{q}$, after Chvátal-Gomory rounding with multiplier $\frac{K-1}{d_i-\epsilon}$:

$$\sum_{r\in\mathcal{R}'}\sum_{q\in D_i}\sum_{k=1}^{K}(b_{iq}^r g_{iq}^k k) \geq K, \qquad (**)$$

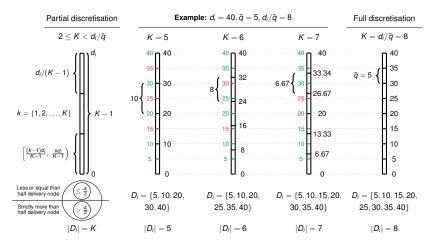
where $g_{iq}^k = 1$ iff $\frac{(k-1)d_i}{K-1} \leq q < \frac{kd_i}{K-1}$.

(FK): Objective and all constraints in (F0)

Inequalities (*) $\forall i \in C : K \ge d_i/\bar{q}$ Inequalities (**) $\forall i \in C : K < d_i/\bar{q}$

From partial to full discretisation: illustration

- Number of incoming arcs for vertices *i* ∈ C in the pricing for (FK) is at most K.
- Full discretisation formulation (F K_{max}), $K_{max} = \max_{i \in C} \left\{ \frac{d_i}{\overline{q}} \right\}$.



Valid inequalities

 x_{ij}^r — # of times $r \in \mathcal{R}'$ follows arc $(i, j) \in \mathcal{A}, i, j \in \mathcal{C} \cap \{0\}$.

Rounded capacity inequalities:

$$\sum_{r \in \mathcal{R}} \sum_{\substack{(i,j) \in \mathcal{A}: \\ |\{i,j\} \cap S| = 1}} x_{ij}^r \theta_r \ge 2 \left[\sum_{i \in S} d_i / Q \right], \quad \forall S \subseteq \mathcal{C}.$$

3-row subset-row packing inequalities:

$$\sum_{r \in \mathcal{R}} \left[\sum_{i \in S} \sum_{\substack{q \in D_i: \\ q > d_i/2}} \frac{1}{2} b_{iq}^r \right] \theta_r \le 1, \quad \forall S \subseteq \mathcal{C}, \ |S| = 3.$$

Valid inequalities (II)

3-row subset-row covering inequalities:

$$\sum_{r \in \mathcal{R}} \left[\sum_{i \in \mathcal{S}} \sum_{\substack{q \in D_i: \\ q > 0}} \frac{1}{2} b_{iq}^r \right] \theta_r \ge 2, \quad \forall \mathcal{S} \subseteq \mathcal{C}, \ |\mathcal{S}| = 3.$$

Limited memory technique ([Pecin et al., 2017]) is used for all non-robust cuts.

Implementation

- C++ libraries BaPCod [Sadykov and Vanderbeck, 2021] and VRPSolver extension [Pessoa et al., 2020] are used to leverage all the latest advances on exact solution of the classic CVRP
- VRPSolver is extended with
 - separation procedures for strong k-path inequalities
 - covering sets (to support limited-memory Chvátal-Gomory rank-1 covering cuts and strong k-path inequalities in the pricing)
- Branching on arcs and Ryan-and-Foster branching

Computational evaluation

Instance sets

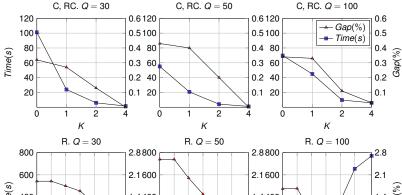
- SDVRPTW 504 test instances, derived from 56 classic Solomon's VRPTW instances, having n = {25, 50, 100} and Q = {30, 50, 100}.
- SDVRP 352 test instances, derived from 88 instances (S, SD, eil, p), limiting, or not, the size of the fleet (LF/UF) and rounding, or not, distances (LF-r/UF-r).

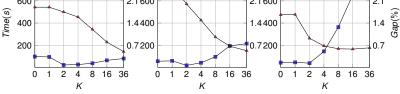
Initial upper bounds

We use an ILS-based matheuristic proposed by [Alvarez and Munari, 2022] to generate initial upper bounds.

Comparison of formulations (FK)

Root node results for all SDVRPTW instances with n = 50.





Comparison with the state-of-the-art on the SDVRPTW

n	Benchmark run – 3600s					Long run – 18000s		
	(FK_{max})	MS22	BI19	A11	(F2)	(FK_{max})	Best(F2, FK _{max})	
25	168	168	168	168	168	168	168 (0)	
50	152 (27)	123	104	86	136	168	168 (40)	
100	54 (48)	4	5	8	24	55	56 (50)	
<i>{</i> 50 <i>,</i> 100 <i>}</i>	206	127	109	94	160	223	224 (90)	
{25, 50, 100}	374 (75)	295	277	262	328	391	392 (90)	
OI average Gap (%)	1.66	-	-	-	3.02	1.56	1.57	

MS22: Munari and Savelsbergh (2022)

BI19: Bianchessi and Irnich (2019)

A11: Archetti et al. (2011)

- Formulation (*FK*_{max}) finds 374 optimal solutions, 75 for the first time, within one hour benchmark tests.
- Formulations (F2) and (FK_{max}) all together find 392 optimal solutions, 90 for the first time, within five hours.

Comparison with the state-of-the-art on the SDVRP

Formulation	(F <i>K</i>),	K =	$\min(K_{\max},$	10)
-------------	----------------	-----	------------------	-----

Tests	Model or reference – test set size	Opt	Opt*	LB*
	<i>FK</i> (MH) – 352	94 (88 [†])	10 (6 [†])	121 (53 [†])
Benchmark run – 7200s	Munari and Savelsbergh (2022) – 224 [†]	85	-	-
	Gouveia et al. (2021) - 352	106	-	-
Long run – 18000s	<i>FK</i> (MH) – 352	112 (106 [†])	14 (10 [†])	130 (53 [†])
	<i>FK</i> (BKS) – 352	121 (115 [†])	19 (15 [†])	134 (53 [†])
	Best of long runs – 352	123 (117 [†])	20 (16 [†])	136 (54 [†])

[†] number of corresponding instances in the reduced test set considered in Munari and Savelsbergh (2022).

- Formulation (*FK*) finds 94 (88) optimal solutions, 10 (6) for the first time, within two hours benchmark tests.
- Our best results overall account for 123 (117) optimal solutions, 20 (16) for the first time, within five hours.

Conclusions

- A new family of partially discretised route formulations (*FK*) for SDVRP's.
- A new dominance rule (\bar{q}) for optimal SDVRP's solutions.
- ► Experimentally (FK) becomes stronger with K ↑
- BCP algorithm is the new state-of-the-art for the SDVRPTW

Perspectives

- Our BCP algorithm can be easily extended to other variants such as multiple depots [Gouveia et al., 2021], heterogeneous fleet [Belfiore and Yoshizaki, 2009], using the generic VRPSolver model.
- Further strengthening of formulation (FK_{max}) requires a generalized RCSPP solver fo the pricing
- We are bad for at finding good primal solutions!
- Extension to inventory and/or production routing problems?

Inventory Routing Problem: the structure

We consider the same variant as [Desaulniers et al., 2016]:

- Production quantities p^t₀ of a single commodity for every period t ∈ T = 1,..., T.
- Homogeneous fleet of H vehicles with capacity Q
- ▶ Demands d_i^t of each clients $i \in C$ in each period $t \in T$
- ▶ Inventory capacities C_i^t for every $(i, t) \in C \cup \{0\} \times T$
- Maximum-Level (ML) replenishment policy
- Initial inventories can be cancelled out due to the FIFO dominance rule
- ► Total inventory $\sum_{i \in C \cup \{0\}} I_i^t$ is known after each period $t \in T$

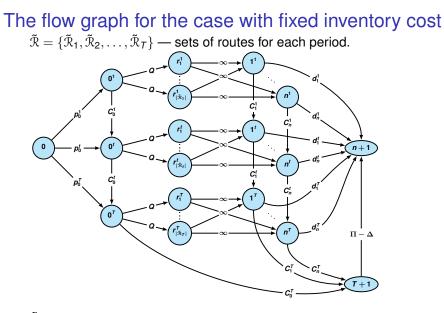
Inventory Routing Problem: the structure

We consider the same variant as [Desaulniers et al., 2016]:

- Production quantities p^t₀ of a single commodity for every period t ∈ T = 1,..., T.
- Homogeneous fleet of H vehicles with capacity Q
- ▶ Demands d_i^t of each clients $i \in C$ in each period $t \in T$
- ▶ Inventory capacities C_i^t for every $(i, t) \in C \cup \{0\} \times T$
- Maximum-Level (ML) replenishment policy
- Initial inventories can be cancelled out due to the FIFO dominance rule
- ► Total inventory $\sum_{i \in C \cup \{0\}} I_i^t$ is known after each period $t \in T$

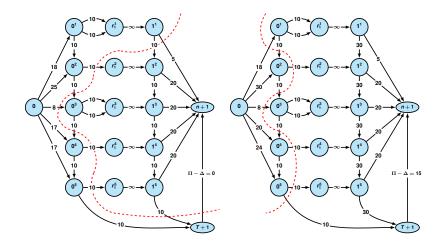
Case with fixed inventory cost

The inventory cost is a constant if, in every period, holding costs are the same for all customers and the supplier



 $\tilde{\mathcal{R}}$ forms a feasible IRP solution iff the max-flow value in the flow graph is equal to $\Pi = \sum_{t \in \mathcal{T}} p_0^t$.

Examples of infeasible sets of routes



A cut with node T + 1 on the source side

 (U_0, U_1, \ldots, U_n) — set of nodes on the sink side

For a route $r \in \mathcal{R}_t$ to cross the cut, it should visit at least one client in set

$$S(t, U_0, \ldots, U_n) = \begin{cases} \{i \in \mathcal{C} : t \in U_i\}, & t \notin U_0, \\ \emptyset, & t \in U_0. \end{cases}$$

In order the have value of the cut $\ge \Pi$, the total capacity of route arcs which cross the cut should not be smaller than

$$\mu(U_0, U_1, \dots, U_n) = \sum_{i \in \mathcal{C}} \sum_{t \in U_i} d_i^t - \sum_{t \in U_0} p_0^t - \sum_{i \in \mathcal{C} \cup \{0\}} \sum_{\substack{t \notin U_i: \\ \{t+1\} \in U_i}} C_i^t$$

Thus,
$$\sum_{t \in \mathcal{T}} \sum_{t \in \mathcal{R}_t} h_{r, S(t, U_0, \dots, U_n)} \theta_r \ge \left\lceil \frac{\mu(U_0, U_1, \dots, U_n)}{Q} \right\rceil$$

A cut with node T + 1 on the sink side

 (U_0, U_1, \ldots, U_n) — characterisation of a cut (set of nodes in the flow graph in the sink side)

In order the have value of the cut $\geq \Pi,$ the total capacity of route arcs which cross the cut should not be smaller than

$$\nu(U_0, U_1, \dots, U_n) = \sum_{t \notin U_0} \rho_0^t - \sum_{i \in \mathcal{C}} \sum_{t \notin U_i} d_i^t - \sum_{i \in \mathcal{C} \cup \{0\}} \sum_{\substack{t \notin U_i: \\ \{t+1\} \in U_i \cup \{T+1\}}} C_i^t$$

Thus,
$$\sum_{t\in\mathcal{T}}\sum_{t\in\mathcal{R}_t}h_{r,\mathcal{S}(t,U_0,\ldots,U_n)}\theta_r \geq \left|\frac{\nu(U_0,U_1,\ldots,U_n)}{Q}\right|$$

Formulation for the case with fixed inventory cost

$$\begin{split} \text{Min} \quad & \sum_{t \in \mathcal{T}} \sum_{r \in \mathcal{R}_t} c^r \theta_r + \text{ fixed inventory cost,} \\ \text{s.t.} \quad & \sum_{t \in \mathcal{T}} \sum_{t \in \mathcal{R}_t} h_{r, S(t, U_0, \dots, U_n)} \theta_r \geq \left\lceil \frac{\mu(U_0, U_1, \dots, U_n)}{Q} \right\rceil, \qquad \forall (U_0, U_1, \dots, U_n), \\ & \sum_{t \in \mathcal{T}} \sum_{t \in \mathcal{R}_t} h_{r, S(t, U_0, \dots, U_n)} \theta_r \geq \left\lceil \frac{\nu(U_0, U_1, \dots, U_n)}{Q} \right\rceil, \qquad \forall (U_0, U_1, \dots, U_n), \\ & \sum_{r \in \mathcal{R}_t} h_{r, \{i\}} \theta_r \leq 1, \qquad \qquad \forall t \in \mathcal{T}, i \in \mathcal{C}, \\ & \sum_{r \in \mathcal{R}_t} \theta_r \leq H, \qquad \qquad \forall t \in \mathcal{T}, r \in \mathcal{R}_t. \end{split}$$

The work has just started...

- Extension to the case with general holding costs.
- How do we separate generalized (strong) k-path inequalities?
- How do we make the formulation stronger by considering delivery quantities in paths?
- Which known and new cutting planes can we use?
- What is the performance of "cut-based" formulations?
- Extension to the production-routing problems?

References I



Alvarez, A. and Munari, P. (2022).

Heuristic approaches for split delivery vehicle routing problems.

Technical report, number 8790, Operations Research Group, Production Engineering Department, Federal University of Sao Carlos - Brazil.

Archetti, C., Bouchard, M., and Desaulniers, G. (2011).

Enhanced branch and price and cut for vehicle routing with split deliveries and time windows.

Transportation Science, 45:285–298.

- Archetti, C., Savelsbergh, M. W. P., and Speranza, M. G. (2006). Worst-case analysis for split delivery vehicle routing problems. *Transportation Science*, 40.
- Archetti, C. and Speranza, M. G. (2012).

Vehicle routing problems with split deliveries. International Transactions in Operational Research, 19(1-2):3–22.

References II



Baldacci, R., Christofides, N., and Mingozzi, A. (2008).

An exact algorithm for the vehicle routing problem based on the set partitioning formulation with additional cuts.

Mathematical Programming, 115:351–385.

Belfiore, P. and Yoshizaki, H. T. Y. (2009).

Scatter search for a real-life heterogeneous fleet vehicle routing problem with time windows and split deliveries in brazil.

European Journal of Operational Research, 199(3):750–758.



Casazza, M., Ceselli, A., and Wolfler Calvo, R. (2021).

A route decomposition approach for the single commodity split pickup and split delivery vehicle routing problem.

European Journal of Operational Research, 289(3):897–911.

Desaulniers, G. (2010).

Branch-and-price-and-cut for the split-delivery vehicle routing problem with time windows.

Operations Research, 58:179–192.

References III



Desaulniers, G., Rakke, J. G., and Coelho, L. C. (2016). A branch-price-and-cut algorithm for the inventory-routing problem. *Transportation Science*, 50(3):1060–1076.

- Gouveia, L., Leitner, M., and Ruthmair, M. (2021).

Multi-depot routing with split deliveries: models and a branch-and-cut algorithm.

Optimization Online 8658.



Pecin, D., Pessoa, A., Poggi, M., and Uchoa, E. (2017). Improved branch-cut-and-price for capacitated vehicle routing. *Mathematical Programming Computation*, 9(1):61–100.



Pessoa, A., Sadykov, R., Uchoa, E., and Vanderbeck, F. (2020). A generic exact solver for vehicle routing and related problems. *Mathematical Programming*, 183:483–523.

References IV

Sadykov, R., Uchoa, E., and Pessoa, A. (2021).

A bucket graph-based labeling algorithm with application to vehicle routing.

Transportation Science, 55(1):4–28.

Sadykov, R. and Vanderbeck, F. (2021).

BaPCod — a generic Branch-And-Price Code.

Technical report HAL-03340548, Inria Bordeaux — Sud-Ouest.