

# Impacts of mechanical fields on hydrogen transport in ITER divertor monoblocks

Shihao Bian, Jonathan Mougenot, Yann Charles, Xavier Bonnin, Tom

Wauters, Richard Pitts

### ► To cite this version:

Shihao Bian, Jonathan Mougenot, Yann Charles, Xavier Bonnin, Tom Wauters, et al.. Impacts of mechanical fields on hydrogen transport in ITER divertor monoblocks. 4th International Conference on Metals and Hydrogen, Oct 2022, Ghent, Belgium. . hal-03886786

## HAL Id: hal-03886786 https://hal.science/hal-03886786v1

Submitted on 6 Dec 2022

**HAL** is a multi-disciplinary open access archive for the deposit and dissemination of scientific research documents, whether they are published or not. The documents may come from teaching and research institutions in France or abroad, or from public or private research centers. L'archive ouverte pluridisciplinaire **HAL**, est destinée au dépôt et à la diffusion de documents scientifiques de niveau recherche, publiés ou non, émanant des établissements d'enseignement et de recherche français ou étrangers, des laboratoires publics ou privés.



Distributed under a Creative Commons Attribution 4.0 International License

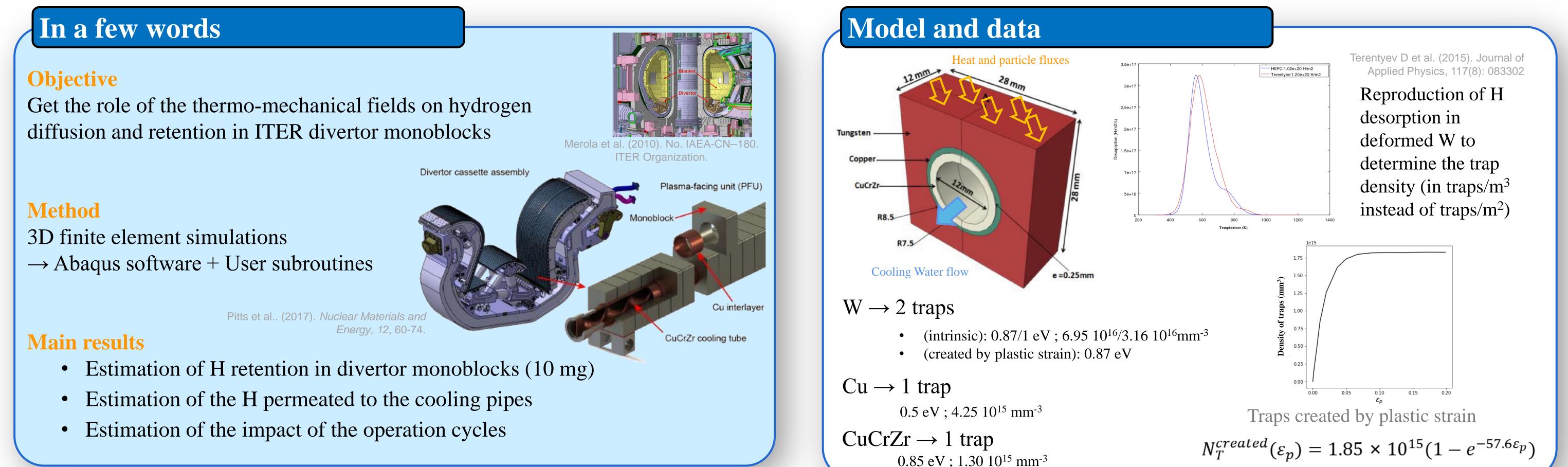


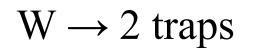
Impacts of mechanical fields on hydrogen transport in ITER divertor monoblocks

S. Bian<sup>a</sup>, J. Mougenot<sup>a</sup>, Y. Charles<sup>a</sup>, X. Bonnin<sup>b</sup>, T. Wauters<sup>b</sup>, and R. Pitts<sup>b</sup>

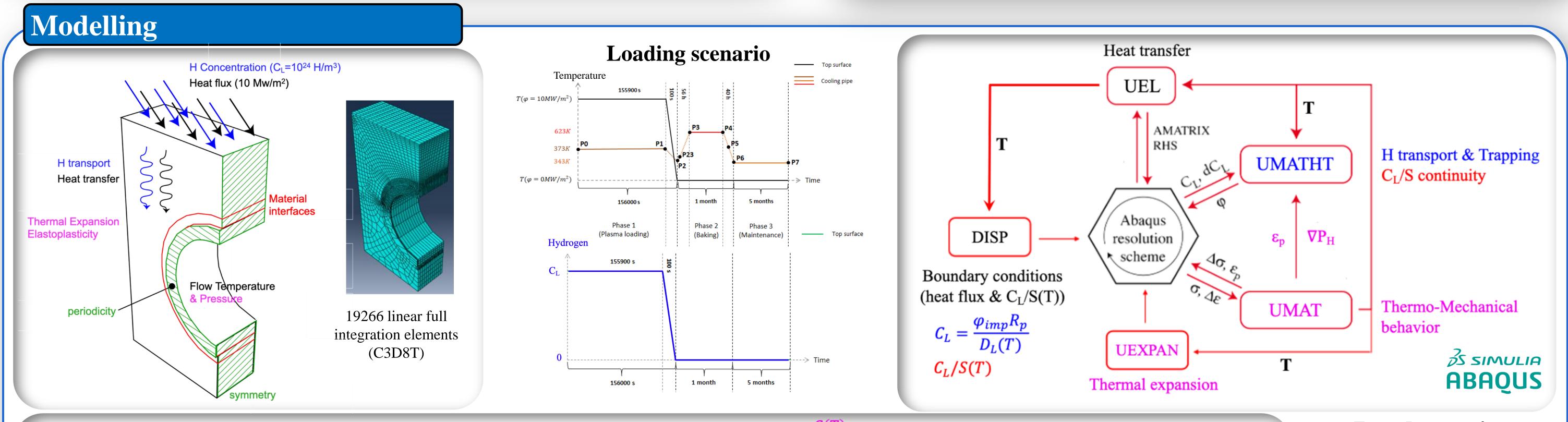
<sup>a</sup> Université Sorbonne Paris Nord, Laboratoire des Sciences des Procédés et des Matériaux LSPM, CNRS, UPR 3407, F-93430, Villetaneuse, France <sup>b</sup> ITER Organization, Route de Vinon-sur-Verdon, CS 90046, 13067, St. Paul Lez Durance Cedex, France







0.85 eV; 1.30 10<sup>15</sup> mm<sup>-3</sup>



Elasticity: E(T) & v(T) Plasticity (Isotropic Hardening):  $\sigma_y = \sigma_0(T) + K(T)(1 - e^{-C(T)\varepsilon_p})$  Thermal expansion:  $\varepsilon_{th} = (\alpha(T) \Delta T)I$ H transport equation:  $\frac{\partial C_L}{\partial t} + \frac{\partial C_T}{\partial t} = \nabla (D_L(T)\nabla C_L + \frac{D_L(T)V_H}{RT}C_L\nabla P_H)$  H trapping equation:  $\frac{\partial C_T}{\partial t} = \frac{k}{N_L}C_L(N_T(\varepsilon_p) - C_T) - pC_T$ Heat transfer :  $\rho(T)C_p(T)\frac{\partial T}{\partial t} = \nabla (\lambda(T)\nabla T)$  Material interfaces:  $C_L/S(T)$  continuity E(T) & v(T): Young's modulus & Poisson ratio /  $\sigma_Y$ : yield stress /  $\sigma_0(T)$ : elastic limit / K(T) & C(T): material parameters /  $\varepsilon_p$ : plastic strain /  $\alpha(T)$ : CTE

 $C_L \& C_T$ : diffusing & trapping concentration of H /  $D_L$ : diffusion coefficient of H /  $V_H$ : molar volume of H /  $P_H$ : hydrostatic stress

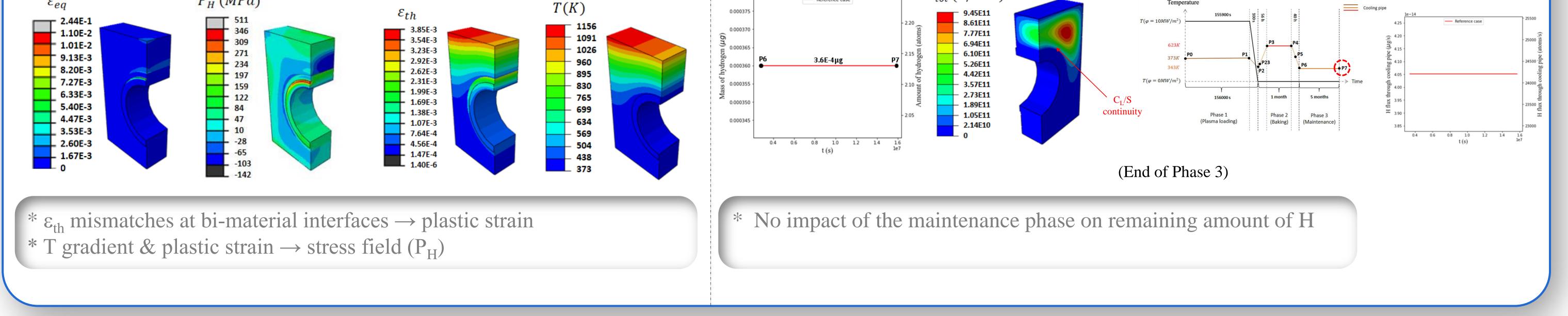
k & p: trapping & detrapping parameters /  $N_L \& N_T$ : density of lattice sites & trapping sites / S(T): solubility of H

# Implantation

« coupled temp displacement »

Simultaneous resolution

Results Phase 1 Phase 2  $C_{tot} (H/mm^3)$  $C_{tot}$  (H/mm<sup>3</sup>) Reference cas — Reference cas • P23 Cooling pipe 0.127µg 1.43E15 8.61E11 0.10 1.29E15 7.77E11 1.16E15 6.94E11 1.02E15 0.08 6.10E11 8.83E14 5.26E11 7.46E14 2 0.06 ž 0.06 4.42E11 6.09E14 3.57E11 Se 0.04 -1 month 5 months 0.04 4.72E14 2.73E11 3.35E14 1.89E11 - 1.98E14 - 6.10E13 1.05E11 - 2.14E10 0.00 0.5 (End of Phase 1) (End of Phase 2) \* 0.3% of H remained mainly in the half upper part of W \* H stored in W, near the W/Cu interface 47% of H passed towards cooling pipe \* Estimation of total H for all divertor monoblocks \* (assuming same exposure conditions) : 10 mg Phase 3  $C_{tot}$  (H/mm<sup>3</sup>)  $P_H$  (MPa)  $\varepsilon_{eq}$ 0.00037



ITER is the Nuclear Facility INB no. 174. The views and opinions expressed herein do not necessarily reflect those of the ITER Organization. This publication is provided for scientific purposes only. Its contents should not be considered as commitments from the ITER Organization as a nuclear operator in the frame of the licensing process.