

EURO-EXPERT: Cyprus Data Summary

Livia Holden, Anna Tsalapatanis, Venetia Argyropoulou

▶ To cite this version:

Livia Holden, Anna Tsalapatanis, Venetia Argyropoulou. EURO-EXPERT: Cyprus Data Summary. European Research Council. 2022. hal-03853166

HAL Id: hal-03853166

https://hal.science/hal-03853166

Submitted on 15 Nov 2022

HAL is a multi-disciplinary open access archive for the deposit and dissemination of scientific research documents, whether they are published or not. The documents may come from teaching and research institutions in France or abroad, or from public or private research centers.

L'archive ouverte pluridisciplinaire **HAL**, est destinée au dépôt et à la diffusion de documents scientifiques de niveau recherche, publiés ou non, émanant des établissements d'enseignement et de recherche français ou étrangers, des laboratoires publics ou privés.

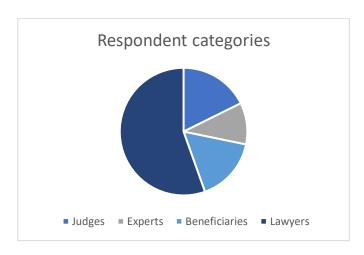
CULTURAL EXPERTISE IN EUROPE: WHAT IS IT USEFUL FOR? (EURO-EXPERT)

PI: LIVIA HOLDEN | Post-Doc: ANNA TSALAPATANIS | Data Collector: VENETIA ARGYROPOULOU First Date of Publication: 20/05/2019
Revision and Update: 01/02/2022

Quality of Sample

There was a total of 294 responses to the Cypriot survey, (52, 18%) were Judges, (163, 55%) were Lawyers, (31, 11%) were experts, and (48, 16%) were beneficiaries.

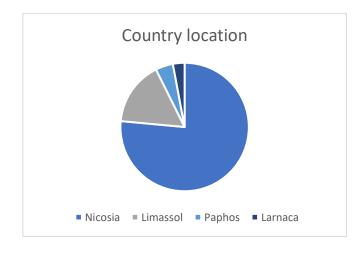
| Respondent categories | % | # |
|-----------------------|------|-----|
| Judges | 18% | 52 |
| Experts | 11% | 31 |
| Beneficiaries | 16% | 48 |
| Lawyers | 55% | 163 |
| Total | 100% | 294 |



Country locations

Of the (19%, 68) of respondents who indicated their location, (76%, 52) were based in Nicosia, (16%, 11) in Limassol, (4%, 3) in Paphos and (3%, 2) in Larnaca.

| Country location | % | # |
|------------------|------|----|
| Nicosia | 76% | 52 |
| Limassol | 16% | 11 |
| Paphos | 4% | 3 |
| Larnaca | 3% | 2 |
| Total | 100% | 68 |









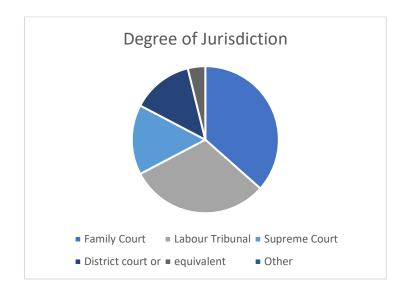
CULTURAL EXPERTISE IN EUROPE: WHAT IS IT USEFUL FOR? (EURO-EXPERT)

PI: LIVIA HOLDEN | Post-Doc: ANNA TSALAPATANIS | Data Collector: VENETIA ARGYROPOULOU First Date of Publication: 20/05/2019
Revision and Update: 01/02/2022

Judges

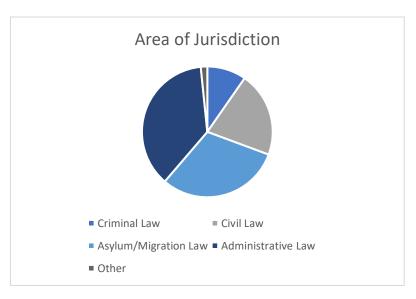
The most common degree of jurisdiction for Judges was 'Family court' (37%, 19), then 'Labour Tribunal' (31%, 16), followed by 'Supreme Court' (15%, 8) from the and 'District Court or equivalent' (13%,7).

| Degree of Jurisdiction | % | # |
|------------------------------|------|----|
| Family Court | 37% | 19 |
| Labour Tribunal | 31% | 16 |
| Supreme Court | 15% | 8 |
| District court or equivalent | 13% | 7 |
| Other | 4% | 2 |
| Total | 100% | 52 |



The most common area of jurisdiction was 'Administrative Law' (37%, 23), followed by 'Asylum and Migration Law' (31%,19), Civil Law (21%, 13), 'Criminal Law' (10%, 6) and 'Other' (25, 1).

| Area of Jurisdiction | % | # |
|-----------------------------|------|----|
| Administrative Law | 37% | 23 |
| Asylum and Migration law | 31% | 19 |
| Civil Law | 21% | 13 |
| Criminal Law | 10% | 6 |
| Other | 2% | 1 |
| Total | 100% | 62 |









CULTURAL EXPERTISE IN EUROPE: WHAT IS IT USEFUL FOR? (EURO-EXPERT)

PI: LIVIA HOLDEN | Post-Doc: ANNA TSALAPATANIS | Data Collector: VENETIA ARGYROPOULOU First Date of Publication: 20/05/2019

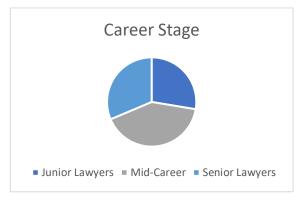
Revision and Update: 01/02/2022

Lawyers

Of the 169 Lawyers that responded, (41%, 55) indicated mid-career followed by senior lawyers (31%, 42)

and junior lawyers (28%, 37).

| Career Stage | % | # |
|----------------|------|-----|
| Junior Lawyers | 28% | 37 |
| Mid-Career | 41% | 55 |
| Senior Lawyers | 31% | 42 |
| Total | 100% | 134 |



For the areas of law practiced 'Contracts and Obligations' (14%, 44), was the most common followed by 'Criminal Law' (13%, 40), 'Business and Commercial Law' (11%, 35), 'Constitutional Law' (10%,32), 'Environmental Law' (8%, 26), 'Banking, Bankruptcy, and Insolvency Law' (6%, 18) and 'European Law' also on 6% (18). All the remaining areas received 5 % or less.

| Areas of Law | % | # |
|-------------------------------------|------|-----|
| Contracts and obligations | 14% | 44 |
| Criminal law | 13% | 40 |
| Business and commercial law | 11% | 35 |
| Constitutional law | 10% | 32 |
| Environmental law | 8% | 26 |
| Banking, bankruptcy, and insolvency | 6% | 18 |
| European law | 6% | 18 |
| Family law | 5% | 15 |
| Administrative law | 4% | 14 |
| Labour law | 3% | 11 |
| Inheritance law | 3% | 9 |
| Intellectual and patent law | 3% | 9 |
| Financial law | 3% | 8 |
| International human rights | 2% | 7 |
| Property law | 2% | 6 |
| Refugee and asylum law | 2% | 6 |
| Private international law | 2% | 5 |
| Immigration law | 1% | 4 |
| Other | 1% | 4 |
| Sports law | 1% | 2 |
| Health law | 0% | 1 |
| Medical and bio law | 0% | 1 |
| Total | 100% | 315 |









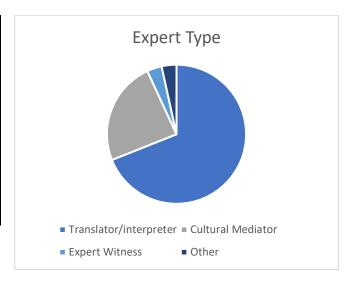
CULTURAL EXPERTISE IN EUROPE: WHAT IS IT USEFUL FOR? (EURO-EXPERT)

PI: LIVIA HOLDEN | Post-Doc: ANNA TSALAPATANIS | Data Collector: VENETIA ARGYROPOULOU First Date of Publication: 20/05/2019
Revision and Update: 01/02/2022

Experts

The most common type of expert selected was 'Translator/Interpreter' on (69%, 20), followed by 'Cultural Mediator' (24%, 7), followed by one respondent selecting 'Expert Witness' and another indicating 'Other'.

| Expert Type | % | # |
|------------------------|------|----|
| Translator/interpreter | 69% | 20 |
| Cultural Mediator | 24% | 7 |
| Expert Witness | 3% | 1 |
| Other | 3% | 1 |
| Total | 100% | 29 |



The most common response to the question regarding area of specialisation was 'North Africa (27%, 7) followed by 'South Asia' (19%, 5) and then the 'Middle East' (15%, 4). 'Sub-Saharan Africa', 'East Asia', South East Asia' and 'Minority/Indigenous populations in Europe' were each selected two times. 'South and Central America' and 'Other' were selected once.

| Area of | % | # |
|---------------------|------|----|
| Specialisation | | |
| North Africa | 27% | 7 |
| South Asia | 19% | 5 |
| Middle East | 15% | 4 |
| Sub-Saharan Africa | 8% | 2 |
| East Asia | 8% | 2 |
| South East Asia | 8% | 2 |
| Minority/Indigenous | 8% | 2 |
| populations in | | |
| Europe | | |
| South and Central | 4% | 1 |
| America | | |
| Other | 4% | 1 |
| Total | 100% | 26 |









CULTURAL EXPERTISE IN EUROPE: WHAT IS IT USEFUL FOR? (EURO-EXPERT)

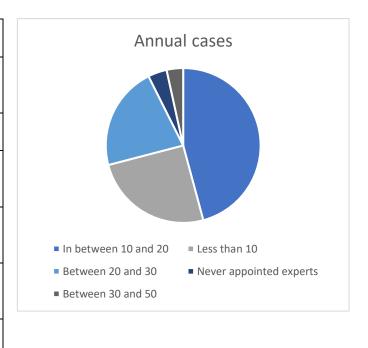
PI: LIVIA HOLDEN | Post-Doc: ANNA TSALAPATANIS | Data Collector: VENETIA ARGYROPOULOU First Date of Publication: 20/05/2019
Revision and Update: 01/02/2022

Frequency

Frequency of involvement

To the question of how many experts did they instruct annually, most responding judges and lawyers (46%, 93) choose 'In between 10 and 20', followed by 'Less than 10' (25%, 51) and 'Between 20 and 30' (22%, 44), 'Never appointed experts (4%, 8) and (3%, 7) respondents selected 'Between 30 and 50'.

| Annual cases | % | # |
|-------------------------|-----|-----|
| In between 10 and 20 | 46% | 93 |
| Less than 10 | 25% | 51 |
| Between 20 and 30 | 22% | 44 |
| Never appointed experts | 4% | 8 |
| Between 30 and 50 | 3% | 7 |
| Total | 100 | 203 |



(47%, 14) of experts provided less than 5 written reports, (30%, 7) indicated a number of written reports between 5 and 10, (7%, 2) indicated a number of expert reports between 10 and 20, (7%, 2) indicated a number of expert reports between 20 and 50, (7%, 2) indicated 'Other' and (3%, 1) indicated between 50 and 100.



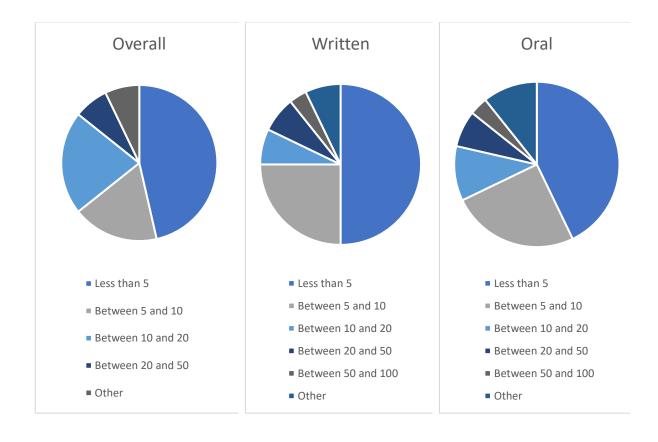




CULTURAL EXPERTISE IN EUROPE: WHAT IS IT USEFUL FOR? (EURO-EXPERT)

PI: LIVIA HOLDEN | Post-Doc: ANNA TSALAPATANIS | Data Collector: VENETIA ARGYROPOULOU First Date of Publication: 20/05/2019
Revision and Update: 01/02/2022

(43%, 12) of experts provided a total of less than 5 oral reports, (23%, 7) indicated a number of oral reports between 5 and 10, (13%, 3) indicated a number of oral reports between 10 and 20, (7%, 2) indicated a number of oral reports between 20 and 50, (10%, 1) indicated between 50 and 100 and (10%, 3) choose 'Other'.









CULTURAL EXPERTISE IN EUROPE: WHAT IS IT USEFUL FOR? (EURO-EXPERT)

PI: LIVIA HOLDEN | Post-Doc: ANNA TSALAPATANIS | Data Collector: VENETIA ARGYROPOULOU First Date of Publication: 20/05/2019
Revision and Update: 01/02/2022

Fields of law

The most common area of use of cultural expertise was 'Banking, Bankruptcy and Insolvency Law' (24%, 114), followed by 'Administrative Law' (15%, 72), 'Business and Commercial Law' (12%, 60), 'Immigration Law' (7%, 34), 'Constitutional Law' (6%,27) and 'Refugee and Asylum Law' (5%,22), with all the remaining areas of law accounting for 5% or less.

| Fields of Law | % | # |
|--------------------------------|------|-----|
| Banking, bankruptcy, and | 24% | 114 |
| insolvency | | |
| Administrative law | 15% | 72 |
| Business and commercial law | 12% | 60 |
| Immigration law | 7% | 34 |
| Constitutional law | 6% | 27 |
| Refugee and asylum law | 5% | 22 |
| International human rights law | 4% | 20 |
| Family law | 4% | 17 |
| Inheritance law | 3% | 16 |
| Criminal law | 3% | 13 |
| Health law | 3% | 13 |
| Contracts and obligations | 2% | 12 |
| Intellectual and patent law | 2% | 10 |
| Private international law | 2% | 10 |
| Financial law | 2% | 9 |
| Medical and bio law | 2% | 9 |
| Environmental law | 1% | 7 |
| Property law | 1% | 7 |
| European law | 1% | 6 |
| Sports law | 1% | 5 |
| Labour law | 0% | 2 |
| Total | 100% | 485 |









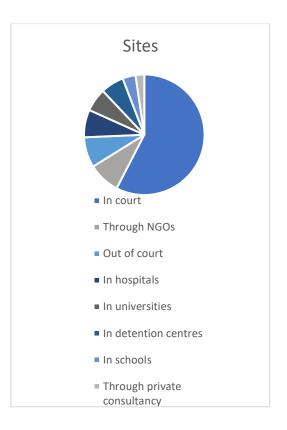
CULTURAL EXPERTISE IN EUROPE: WHAT IS IT USEFUL FOR? (EURO-EXPERT)

PI: LIVIA HOLDEN | Post-Doc: ANNA TSALAPATANIS | Data Collector: VENETIA ARGYROPOULOU First Date of Publication: 20/05/2019
Revision and Update: 01/02/2022

Sites

The most common site of cultural expertise was 'In court' (57%, 148), followed by 'Through NGOs' (9%, 22), 'Out of Court' (9%, 21), 'In hospitals' (7%, 19), 'In Universities' and 'In detention centres' each received 6% each (16) with all remaining categories receiving 3% or less.

| Sites | % | Total |
|-----------------------------|------|-------|
| In court | 58% | 148 |
| Through NGOs | 9% | 22 |
| Out of court | 8% | 21 |
| In hospitals | 7% | 19 |
| In universities | 6% | 16 |
| In detention centres | 6% | 16 |
| In schools | 4% | 9 |
| Through private consultancy | 2% | 6 |
| Total | 100% | 257 |









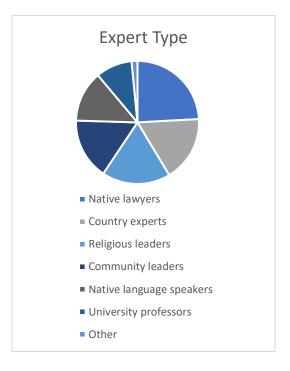
CULTURAL EXPERTISE IN EUROPE: WHAT IS IT USEFUL FOR? (EURO-EXPERT)

PI: LIVIA HOLDEN | Post-Doc: ANNA TSALAPATANIS | Data Collector: VENETIA ARGYROPOULOU First Date of Publication: 20/05/2019
Revision and Update: 01/02/2022

Typology of Experts

The most common response to the question regarding the expert type was 'Native lawyers' (24%, 63), followed by 'Religious leaders' (18%, 47), Country experts' (17%, 45), Community leaders' (16%, 42), 'Native language speakers' (13%, 35), 'University professors' (10%, 25) and 'Other' (2%, 4).

| Expert Type | % | # |
|--------------------------|------|-----|
| Native lawyers | 24% | 63 |
| Country experts | 17% | 45 |
| Religious leaders | 18% | 47 |
| Community leaders | 16% | 42 |
| Native language speakers | 13% | 35 |
| University professors | 10% | 25 |
| Other | 2% | 4 |
| Total | 100% | 261 |









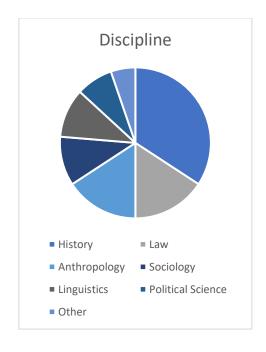
CULTURAL EXPERTISE IN EUROPE: WHAT IS IT USEFUL FOR? (EURO-EXPERT)

PI: LIVIA HOLDEN | Post-Doc: ANNA TSALAPATANIS | Data Collector: VENETIA ARGYROPOULOU First Date of Publication: 20/05/2019
Revision and Update: 01/02/2022

Discipline

The (10%, 27) who selected 'University professors' were asked to specify the disciplines of those professors. The most common responses were 'History' (34%, 13) followed by 'Law' and 'Anthropology' both (16%, 6), 'Sociology' (11%, 4), Linguistic (11%, 4), Political science (11%, 4) and 'Other' (5%, 2).

| . | | |
|----------------------|------|----|
| Discipline | % | # |
| History | 34% | 13 |
| Law | 16% | 6 |
| Anthropology | 16% | 6 |
| Sociology | 11% | 4 |
| Linguistics | 11% | 4 |
| Political Science | 8% | 3 |
| Other | 5% | 2 |
| Total | 100% | 38 |









CULTURAL EXPERTISE IN EUROPE: WHAT IS IT USEFUL FOR? (EURO-EXPERT)

PI: LIVIA HOLDEN | Post-Doc: ANNA TSALAPATANIS | Data Collector: VENETIA ARGYROPOULOU First Date of Publication: 20/05/2019

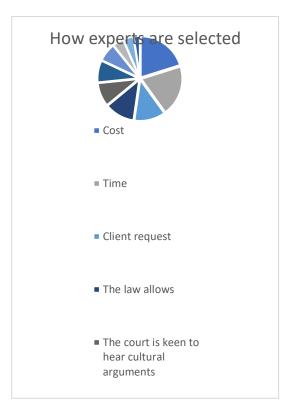
Revision and Update: 01/02/2022

Modalities

Appointment of Experts

The most commonly factor influencing the decision to appoint was that the appointment of experts was 'Cost' (20%, 84), followed by 'Time' (20%, 83), then 'Client request' (12%, 51), 'The law allows' (12%, 49), 'The court is keen to hear cultural arguments' (9%, 39), 'Successful legal outcomes (9%, 36), 'The reputation of the expert' (7%, 30) 'The court/ prosecutor/ Home Office have already appointed their expert' (4%, 18), 'Advised by the court' (4%, 17) and 'Useful for an out of court settlement' (2%, 10).

| How experts are selected | % | # |
|------------------------------|------|-----|
| Cost | 20% | 84 |
| Time | 20% | 83 |
| Client request | 12% | 51 |
| The law allows | 12% | 49 |
| The court is keen to hear | 9% | 39 |
| cultural | | |
| arguments | | |
| Successful legal | 9% | 36 |
| outcomes | | |
| The reputation of the expert | 7% | 30 |
| The court/ Home Office have | 4% | 18 |
| already | | |
| appointed their expert | | |
| Advised by the court | 4% | 17 |
| Useful for an | 2% | 10 |
| out of court settlement | | |
| Total | 100% | 417 |









CULTURAL EXPERTISE IN EUROPE: WHAT IS IT USEFUL FOR? (EURO-EXPERT)

PI: LIVIA HOLDEN | Post-Doc: ANNA TSALAPATANIS | Data Collector: VENETIA ARGYROPOULOU First Date of Publication: 20/05/2019
Revision and Update: 01/02/2022

Most experts started giving opinions after being 'Contacted by a lawyer' (31%, 8), followed by 'Contacted by the Home office' (27%, 7), 'Contacted by the clients' (23%, 6), 'Referred by a colleague' (15%, 4) and 'Contacted by a court' (4%, 1).

| How experts started their career | % | # |
|---|------|----|
| Contacted by a lawyer | 31% | 8 |
| Contacted by the Ministry of the interior | 27% | 7 |
| Contacted by the clients' | 23% | 6 |
| Referred by a colleague | 15% | 4 |
| Contacted by a court | 4% | 1 |
| Total | 100% | 26 |









CULTURAL EXPERTISE IN EUROPE: WHAT IS IT USEFUL FOR? (EURO-EXPERT)

PI: LIVIA HOLDEN | Post-Doc: ANNA TSALAPATANIS | Data Collector: VENETIA ARGYROPOULOU First Date of Publication: 20/05/2019
Revision and Update: 01/02/2022

Experts most frequently choose 'Work as an expert for NGOs' (43%, 15, followed by both 'Instructed by lawyers as need arises' and having been 'Contacted directly by clients' both (17%, 6), 'Instructed by courts' and Instructed by the Ministry of the Interior both (11%, 4).

| Who instructs the experts | % | # |
|---|------|----|
| Work as an expert for NGOs | 43% | 15 |
| Instructed by lawyers as need arises | 17% | 6 |
| Instructed by the litigants/ applicants/ defendants/ complainants | 17% | 6 |
| Instructed by courts | 11% | 4 |
| Instructed by the Ministry of the Interior | 11% | 4 |
| Total | 100% | 35 |









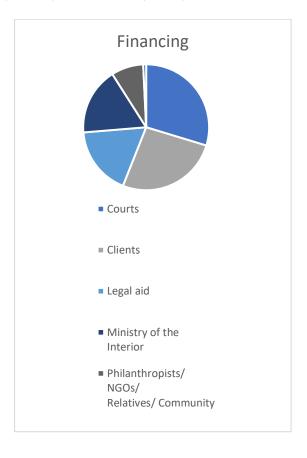
CULTURAL EXPERTISE IN EUROPE: WHAT IS IT USEFUL FOR? (EURO-EXPERT)

PI: LIVIA HOLDEN | Post-Doc: ANNA TSALAPATANIS | Data Collector: VENETIA ARGYROPOULOU First Date of Publication: 20/05/2019
Revision and Update: 01/02/2022

Cost of Cultural Expertise

Cultural expertise is most commonly financed by 'Courts' (30%, 79), followed by 'Clients' (26%, 70), 'Legal aid' (18%, 47), 'Ministry of the Interior, (18%, 46), 'Philanthropists/NGOs/Relative/Community' (8%, 22) and 'Other' (1%, 2).

| How are experts paid? | % | # |
|--|------|-----|
| Courts | 30% | 79 |
| Clients | 26% | 70 |
| Legal aid | 18% | 47 |
| Ministry of the Interior | 17% | 46 |
| Philanthropists/ NGOs/ Relatives/ Community | 8% | 22 |
| Other | 1% | 2 |
| Total | 100% | 273 |









CULTURAL EXPERTISE IN EUROPE: WHAT IS IT USEFUL FOR? (EURO-EXPERT)

PI: LIVIA HOLDEN | Post-Doc: ANNA TSALAPATANIS | Data Collector: VENETIA ARGYROPOULOU First Date of Publication: 20/05/2019
Revision and Update: 01/02/2022

Remuneration of cultural expertise

'Paid at a set price per report' and 'Standard hourly rate' were both equally represented (50%, 6).

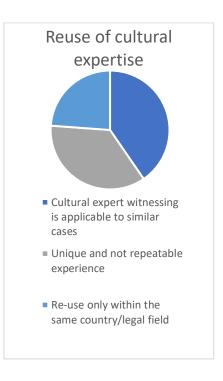
| Remuneration of experts | % | # |
|--------------------------------|------|----|
| Paid at a set price per report | 50% | 6 |
| Standard hourly rate | 50% | 6 |
| Total | 100% | 12 |



Reuse of cultural expertise

The most frequent response to the question of the reuse of cultural expertise was 'Cultural expertise being applicable in similar cases' (40%, 78) followed by 'Unique and not repeatable experience' (36%, 69) and 'Can only be reproduced in the same country/legal field' (24%, 46).

| Reuse of cultural expertise | % | Count |
|---|------|-------|
| Cultural expert witnessing is applicable to similar cases | 40% | 78 |
| Unique and not repeatable experience | 36% | 69 |
| Re-use only within the same country/legal field | 24% | 46 |
| Total | 100% | 196 |









CULTURAL EXPERTISE IN EUROPE: WHAT IS IT USEFUL FOR? (EURO-EXPERT)

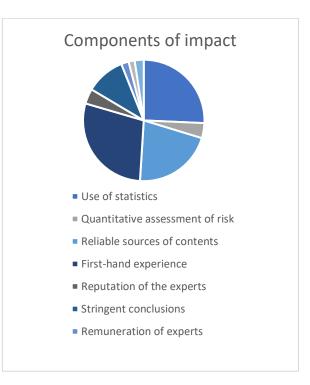
PI: LIVIA HOLDEN | Post-Doc: ANNA TSALAPATANIS | Data Collector: VENETIA ARGYROPOULOU First Date of Publication: 20/05/2019
Revision and Update: 01/02/2022

Impact

Components of Impact

The most common components of impact include 'First-hand experience' (29%, 71) followed by 'Use of statistics' (26%, 64), 'Reliable sources of contents' (21%, 53), 'Stringent conclusions' (10%, 26) with all the remaining categories accounting for 4% or less.

| Components of impact | % | # |
|---------------------------------|------|-----|
| Use of statistics | 26% | 64 |
| Quantitative assessment of risk | 4% | 10 |
| Reliable sources of contents | 21% | 53 |
| First-hand experience | 29% | 71 |
| Reputation of the experts | 4% | 10 |
| Stringent conclusions | 10% | 26 |
| Remuneration of experts | 3% | 5 |
| Advocacy | 2% | 4 |
| Style | 1% | 6 |
| Total | 100% | 249 |



Usefulness

The most common response to the question regarding the usefulness of cultural expertise was 'Very useful' (29%, 59), followed by 'Moderately useful' (25%, 50), then 'Slightly useful' (21%, 43), 'Extremely useful' (20%, 40) and 'Not useful at all' (5%, 11).







CULTURAL EXPERTISE IN EUROPE: WHAT IS IT USEFUL FOR? (EURO-EXPERT)

PI: LIVIA HOLDEN | Post-Doc: ANNA TSALAPATANIS | Data Collector: VENETIA ARGYROPOULOU First Date of Publication: 20/05/2019

Revision and Update: 01/02/2022

| Usefulness of cultural expertise | % | # |
|----------------------------------|------|-----|
| Very useful | 29% | 59 |
| Moderately useful | 25% | 50 |
| Extremely useful | 20% | 40 |
| Slightly useful | 21% | 43 |
| Not at all useful | 5% | 11 |
| Total | 100% | 203 |



Usefulness: fields

Cultural expertise is most useful in 'Migration law' (55%, 124), followed by 'More useful in civil law than criminal law' (38%, 86), 'More useful in criminal law rather than civil law' (6%, 13) and other (1%, 1).





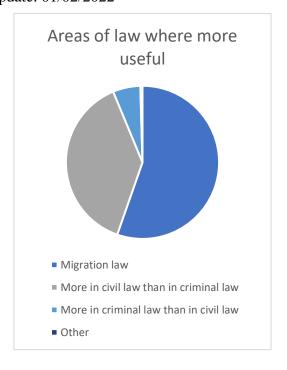


CULTURAL EXPERTISE IN EUROPE: WHAT IS IT USEFUL FOR? (EURO-EXPERT)

PI: LIVIA HOLDEN | Post-Doc: ANNA TSALAPATANIS | Data Collector: VENETIA ARGYROPOULOU First Date of Publication: 20/05/2019

Revision and Update: 01/02/2022

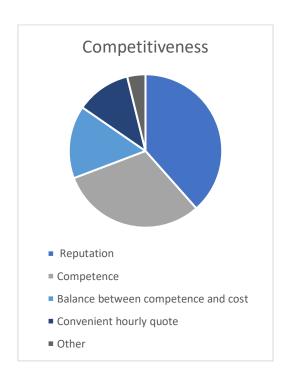
| Areas of law where cultural expertise is more useful | % | # |
|---|------|-----|
| Cultural expertise is most useful in immigration law | 55% | 124 |
| Cultural expertise is more useful in civil law than in criminal law | 38% | 86 |
| Cultural expertise is more useful in criminal law than in civil law | 6% | 13 |
| Other | 1% | 1 |
| Total | 100% | 224 |



Competitiveness

Experts thought that their expertise was competitive because of their 'Reputation (38%, 10), 'Competence' (31%, 8), then 'Balance between competence and cost' (15%, 4), and 'Convenient hourly quotes' (12%, 30). One respondent (4%) indicated 'Other'.

| Competitiveness | % | # |
|-------------------------------------|------|----|
| Reputation | 38% | 10 |
| Competence | 31% | 8 |
| Balance between competence and cost | 15% | 4 |
| Convenient hourly quote | 12% | 3 |
| Other | 4% | 1 |
| Total | 100% | 26 |









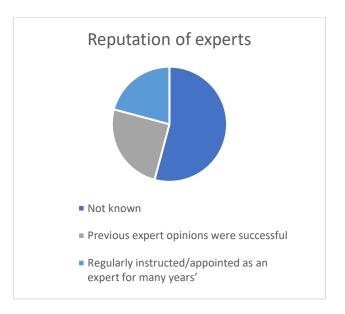
CULTURAL EXPERTISE IN EUROPE: WHAT IS IT USEFUL FOR? (EURO-EXPERT)

PI: LIVIA HOLDEN | Post-Doc: ANNA TSALAPATANIS | Data Collector: VENETIA ARGYROPOULOU First Date of Publication: 20/05/2019
Revision and Update: 01/02/2022

Reputation of Experts

The majority of experts said that they did not know how they built their reputation (52%, 13), followed by 'Previous expert opinion were successful' (28%, 6) and 'Regularly instructed/appointed as an expert for many years' (20%, 5).

| Reputation of experts | % | # |
|--|------|----|
| Not known | 52% | 13 |
| Previous expert opinions were successful' | 28% | 6 |
| Regularly instructed/appointed as an expert for many years | 20% | 5 |
| Total | 100% | 24 |



Improved Access

Database

Regarding the question of the usefulness of a case law database, the most common response was that it would be 'Somewhat useful' (39%, 76), followed by 'No use' (38%, 74) and 'Very useful' (22%, 43).





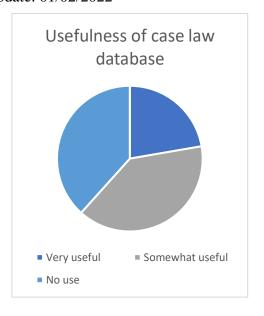


CULTURAL EXPERTISE IN EUROPE: WHAT IS IT USEFUL FOR? (EURO-EXPERT)

PI: LIVIA HOLDEN | Post-Doc: ANNA TSALAPATANIS | Data Collector: VENETIA ARGYROPOULOU First Date of Publication: 20/05/2019

Revision and Update: 01/02/2022

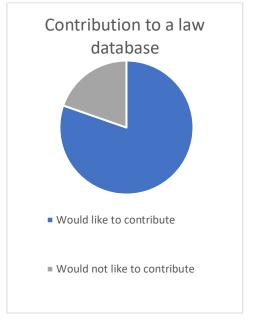
| Usefulness of case law database | % | # |
|---------------------------------|------|-----|
| Somewhat useful | 39% | 76 |
| No use | 38% | 74 |
| Very useful | 22% | 43 |
| Total | 100% | 193 |



Contribution to law database

Most respondents did wish to contribute to the establishment of a case law database (80%, 94), while (20%, 23) did not.

| Contribution to a law database | % | # |
|--------------------------------|------|-----|
| Would like to contribute | 80% | 94 |
| Would not like to contribute | 20% | 23 |
| Total | 100% | 121 |



Capacity Building

The most common response to the question regarding the usefulness of a program teaching cultural expertise was 'Definitely yes' (45%, 101), followed by 'Probably yes' (25%, 55), then 'Might or might not' (18%, 40), 'Probably not' (8%, 17) and 'Definitely not' (4%, 9)



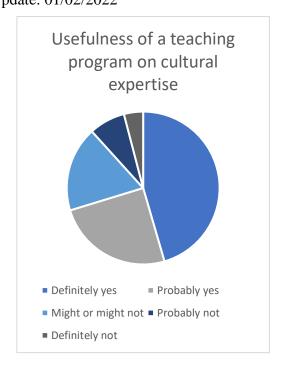




CULTURAL EXPERTISE IN EUROPE: WHAT IS IT USEFUL FOR? (EURO-EXPERT)

PI: LIVIA HOLDEN | Post-Doc: ANNA TSALAPATANIS | Data Collector: VENETIA ARGYROPOULOU First Date of Publication: 20/05/2019
Revision and Update: 01/02/2022

| Usefulness of a teaching program on cultural expertise | % | # |
|--|------|-----|
| Definitely yes | 45% | 101 |
| Probably yes | 25% | 55 |
| Might or might not | 18% | 40 |
| Probably not | 8% | 17 |
| Definitely not | 4% | 9 |
| Total | 100% | 222 |



Organisations interested in a teaching program

With regards to the question on interest in the teaching program, the most common response was 'Interested in teaching themselves' (79%, 31), then 'Knowing professional organisations that may be interested' (13%, 5) and 'Other' (3, 8%).

| Organisations interested in a teaching program | % | # |
|--|------|-----|
| Interested in teaching themselves | 79% | 31 |
| Know professional organisations interested in teaching | 13% | 5 |
| Other | 8% | 3 |
| Total | 100% | 155 |







