

# Ozone-assisted oxidation of ethylene in a jet-stirred reactor: An experimental and modeling study

Caroline Smith Lewin, Olivier Herbinet, Frédérique Battin-Leclerc, Jérémy

Bourgalais

## ► To cite this version:

Caroline Smith Lewin, Olivier Herbinet, Frédérique Battin-Leclerc, Jérémy Bourgalais. Ozone-assisted oxidation of ethylene in a jet-stirred reactor: An experimental and modeling study. Chemical Physics Letters, 2022, 806 (18), pp.139986. 10.1016/j.cplett.2022.139986 . hal-03847088

## HAL Id: hal-03847088 https://hal.science/hal-03847088v1

Submitted on 10 Nov 2022

**HAL** is a multi-disciplinary open access archive for the deposit and dissemination of scientific research documents, whether they are published or not. The documents may come from teaching and research institutions in France or abroad, or from public or private research centers. L'archive ouverte pluridisciplinaire **HAL**, est destinée au dépôt et à la diffusion de documents scientifiques de niveau recherche, publiés ou non, émanant des établissements d'enseignement et de recherche français ou étrangers, des laboratoires publics ou privés.



Distributed under a Creative Commons Attribution - NonCommercial - NoDerivatives 4.0 International License

1	Ozone-Assisted Oxidation of Ethylene in a Jet-Stirred
2	Reactor: an Experimental and Modeling Study
3	
4	Caroline Smith Lewin, Olivier Herbinet, Frédérique Battin-Leclerc, and Jérémy Bourgalais*
5	
6	Université de Lorraine, CNRS, LRGP, F-54000 Nancy, France.
7	
8	
9 10	
11	
12	
13	
14	
15	
16	
17	
18	
19	
20	
21	
22	
23	
24	
25	
26	
20 27	
28	
29	*Corresponding author: Jérémy Bourgalais
30	e-mail: jeremy.bourgalais@cnrs.fr
31	ORCID: 0000-0003-4710-8943
32	Phone: (33)3-72-74-38-17

#### KEYWORDS

Ozonolysis; Jet-stirred reactor; mass-spectrometry; gas chromatography; kinetic
 model

#### 36 ABSTRACT

37 Ozone addition is a promising method to achieve improvement and control of 38 combustion/ignition processes due to ozone-derived chemistry. However, the complexity 39 induced by ozonolysis reactions make investigations on O<sub>3</sub>-assisted oxidation with alkenes still 40 scarce. In this work, the ozone-assisted oxidation of ethylene was studied in a jet-stirred 41 reactor from 300 to 1000 K. The main products were identified and quantified by mass 42 spectrometry/gas chromatography analysis. The mole fractions were then compared to those 43 computed with a kinetic model from the literature. This work provides data for the 44 development of detailed chemical kinetic models relevant to atmospheric and combustion 45 chemistry studies.

46

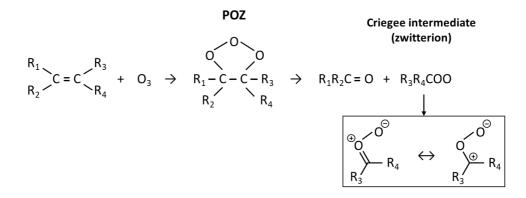
#### 47 **INTRODUCTION**

48 The so-called ozonolysis process during the gas-phase oxidation of organic compounds 49 in presence of ozone (O<sub>3</sub>) has been the subject of numerous studies for over a century in 50 different scientific fields. The exothermic 1,3-dipolar cycloaddition of O<sub>3</sub> reaction onto 51 unsaturated volatile organic compounds leads to the formation of reactive species called 52 Criegee intermediates through a three-step mechanism [1,2]. Criegee intermediates affect the 53 oxidative capacity of the atmosphere by being both a direct source of oxygenated compounds 54 and radicals and by reacting with other species to form low-volatility compounds leading to 55 the growth of aerosols and particles that impact the radiation balance and air quality (e.g., [3-56 6]). O3-assisted oxidation of hydrocarbons is also a subject of recent interest in low-57 temperature combustion studies due to the recent rise of investigations into non-equilibrium 58 plasma-assisted combustion techniques and chemically controlled engine designs for 59 emission control and efficiency enhancement [7-11]. Efficiently generated by electric 60 discharge, O<sub>3</sub> is a low-temperature reaction promoter and an enhancer of combustion 61 processes through the formation of various reactive intermediates [12–14]. This enhancement 62 is related to O<sub>3</sub> chemistry, with the production of oxygen atoms from the thermal 63 decomposition of O<sub>3</sub> at elevated temperatures accelerating the overall chain-propagating 64 process, as well as the rapid exothermic ozonolysis reactions initiating direct reactions

between fuel and O<sub>3</sub> at low temperatures (even at room temperature). While the direct reaction between O<sub>3</sub> and saturated hydrocarbons is almost negligible, the nearly barrierless reaction with unsaturated species (a difference of several orders of magnitude [15]) is very fast. Although considerable studies have been conducted on O<sub>3</sub>-assisted oxidation of alkanes [16–23], investigations on alkenes are scarce, partially due to the much higher chemical complexity induced by these ozonolysis reactions.

71 Most ozonolysis reactions involve the formation of a primary cyclic 1,2,3-trioxy 72 ozonide (POZ) from the van der Waals  $O_3$ -alkene complex resulting from the addition of  $O_3$ 73 onto the C=C bond. POZ then decomposes to form a carbonyl compound (R1R2C=O) and 74 carbonyl oxide (R<sub>3</sub>R<sub>4</sub>COO), the famous Criegee intermediate (CI), via homolytic cleavage of C-75 C and C-O bonds (see FIGURE 1). After that, the quenching processes of the Criegee 76 intermediate give access to many reaction pathways, such as the formation of 1,2,4-trioxy 77 cyclic secondary ozonide (SOZ) [24–31]. A single O-O bond of the POZ can also break to give a 78 POZ biradical, making the accessible kinetic networks even more complicated [32,33]. For 79 recent reviews of Cl's reaction pathways, readers may refer to Osborn & Taatjes [34] and 80 Taatjes [35].

81



82 83

FIGURE 1. Formation of POZ and Criegee intermediate from ozonolysis reaction.

84

Due to the multiplicity of kinetic pathways involved in ozonolysis, grey areas remain even in the chemistry of the simplest O<sub>3</sub>-alkene system. The chemical pathways following the reaction of O<sub>3</sub> with ethylene (CH<sub>2</sub>=CH<sub>2</sub>), despite being extensively studied for decades (see [36–41] for the most recent studies) are still not fully understood and significant disagreements remain between quantitative experiments and kinetic model predictions. The most recent quantitative investigation on the O<sub>3</sub>-assisted oxidation of C<sub>2</sub>H<sub>4</sub> was reported by

91 Rousso et al. [39]. The oxidation of  $C_2H_4$  was carried out in a near atmospheric pressure (933) 92 mbar) jet-stirred reactor (JSR) from 300 to 1000 K by adding 1000 ppm of O<sub>3</sub>. The mole fraction 93 as a function of temperature of the oxidation products were obtained by electron-ionization 94 mass spectrometry analysis. Their data were compared to the predictions of a kinetic model 95 developed at Princeton [42-44], in which ozonolysis reactions were described using global 96 reactions based on IUPAC recommendations. They reported significant discrepancies between 97 the experimental data and the predictions, even for the consumption of  $C_2H_4$  and  $O_3$ , from 98 low to intermediate temperatures (< 700 K) suggesting missing major reaction pathways in 99 the kinetic model. However, no mechanistic insight has been provided and many questions 100 remain regarding the formation pathways of intermediates in this system.

101 The aim of this work is to focus on the mostly unknown kinetic networks initiated by 102 ozonolysis reactions over a wide temperature range. While O atoms from the O<sub>3</sub> thermal 103 decomposition are of interest in lowering the fuel conversion temperature, ozonolysis can 104 initiate alkene-based fuel conversion at even lower temperatures and may have an impact on 105 auto-ignition [45]. In this work, new experimental data are generated over a wider range of 106 experimental conditions for the O<sub>3</sub>-assisted oxidation of C<sub>2</sub>H<sub>4</sub> to confront the predictions of 107 current kinetic models. Especially, due to a different experimental configuration, the newly 108 obtained data shows that a global ozonolysis mechanism can accurately simulate the mole 109 fractions of the main products as well as the consumption of  $C_2H_4$  and  $O_3$ . The  $O_3$ -assisted 110 oxidation of  $C_2H_4$  was carried out in a JSR between 300 K and 1000 K with varying the mole 111 fraction of O<sub>3</sub> from 1000 to 2000 ppm. The identification and the quantification of the main 112 products and stable intermediates were performed by gas chromatography with mass 113 spectrometry, thermal conductivity and flame ionization detections, and the obtained mole 114 fractions were recorded as a function of temperature. The experimental data were then 115 confronted to the predictions of the abovementioned kinetic model from the literature [42-116 44] to provide mechanistic insights into the  $O_3$ -assisted oxidation of  $C_2H_4$ .

117

#### 118 **EXPERIMENTAL SETUP**

The experimental setup used in this work has been extensively described in the past, see for instance Bourgalais et al. [46], and only the essential information and modifications for the current experiments are given here. Constant pressure, residence time, and equivalence ratio of 1.067 bar, 2.5 s, and 0.5, respectively, were maintained for all the

123 experiments, with a continuous flowing gas mixture with mole fraction of 0.02 ethylene, 0.12 124 O<sub>2</sub>, and 0.86 He in the JSR using calibrated Bronkhorst mass flow controllers (relative 125 uncertainty of 0.5%). He and O<sub>2</sub> are provided by Messer (both 99.999% pure) and C<sub>2</sub>H<sub>4</sub> by Air 126 Liquide with a purity of 99.95%. A JSR temperature range from 300 to 1000 K was investigated 127 and the flow rates were adjusted to maintain a constant nominal residence time. A preheating 128 zone upstream of the JSR inlet ensured the temperature gradient inside the vessel to be 129 limited. The annular quartz tube has an approximate cross section of 0.25 cm<sup>2</sup> and a length of 130 12 cm. The tube, as well as the JSR, is heated using THERMOCOAX resistances. To provide 131 progressive preheating, its length is divided into two heating stages (6 cm long each) that are 132 set to two different temperatures. For experiments without O<sub>3</sub>, the preheaters were set to 133 temperatures close to the desired temperature in the JSR. However, for O<sub>3</sub>-assisted oxidation 134 experiments, this procedure was followed only below the JSR temperature of 425 K, which is 135 the threshold for the onset of O<sub>3</sub> thermal decomposition (as will be discussed later). From this 136 temperature, to prevent O<sub>3</sub> decomposition before entering the reactor, the first preheater 137 was set to 353 K and the second to 393 K, regardless of the JSR temperature. The reactor 138 temperature was measured with a K-type thermocouple positioned in a glass finger close to 139 the JSR center with an uncertainty of around 1%.

The C<sub>2</sub>H<sub>4</sub> ozonolysis experiments were achieved adding an O<sub>3</sub> mole fraction of 1000 and 2000 ppm using an ozone generator (BMT 802N). Gas feeds of C<sub>2</sub>H<sub>4</sub> and O<sub>3</sub> were mixed just before entering the preheated zone of the JSR (see FIGURE 2 for a scheme of the experimental setup). An ozone analyzer (BMT 965 ST) based on a dual-beam UV photometer at 254 nm was used at the exit of the JSR to measure the O<sub>3</sub> mole fraction. The uncertainty of 15% for the measurement of the O<sub>3</sub> mole fraction was derived including accuracy and repeatability error.

147

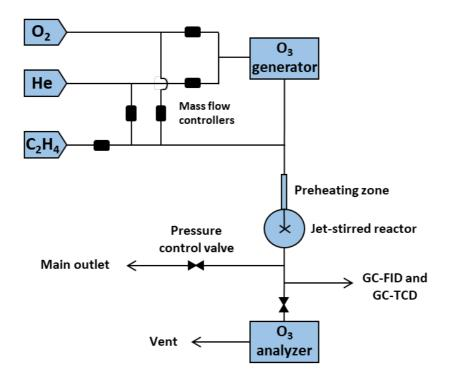


FIGURE 2. Scheme of the experimental setup.

148

151 C<sub>2</sub>H<sub>4</sub> and its oxidation products were quantified using two gas chromatographs (GCs) 152 connected to the exit of the JSR, one with a carbosphere-packed column and a thermal 153 conductivity detector (TCD) to quantify lightweight and permanent gas species, the second 154 with a Q-Bond capillary column and a flame ionization detector (FID) preceded by a 155 methanizer for the quantification of organic compounds. For species identification, a GC 156 equipped with a Q-Bond capillary column was coupled to a quadrupole mass spectrometer. 157 lons were generated via electron impact ionization at 70 eV. The mole fractions of species 158 detected with the FID were calibrated using the effective carbon number (ECN) method. Their 159 calibration factors were deduced from that of  $C_2H_4$  by taking into account their effective 160 carbon number. The relative uncertainties in their mole fractions were estimated to be  $\pm 10\%$ . 161 The obtained carbon balance presented values from 87.8 to 107.0%, with an average of 99.6% 162

163 KINETIC MODEL

An up-to-date kinetic model developed at Princeton coupling an ethylene oxidation mechanism and an O<sub>3</sub> sub-mechanism was used to simulate the experimental data [42–44]. Based on IUPAC recommendation (https://iupac.org/), the following direct reactions between O<sub>3</sub> and C<sub>2</sub>H<sub>4</sub> were implemented to simulate global ozonolysis reactions:

- $168 \qquad O_3 + C_2 H_4 \leftrightarrow CH_2 O + OH + HCO \qquad (1)$
- 169  $O_3 + C_2H_4 \leftrightarrow CH_2O + CO + H_2O \qquad (2)$
- 170  $O_3 + C_2H_4 \leftrightarrow CH_2O + H + H + CO_2 \qquad (3)$
- 171  $O_3 + C_2H_4 \leftrightarrow CH_2O + CO_2 + H_2$  (4)

172 Using the CHEMKINPro software [47], the oxidation of C<sub>2</sub>H<sub>4</sub> without O<sub>3</sub> was modelled 173 considering a perfectly stirred reactor (see results in FIGURE S1 in Supplementary Material) as 174 it is usually the case when modelling JSR, since the residence time in the preheating zone is 175 only a few percent of that in the JSR [48]. In the  $O_3$ -assisted oxidation case, two plug flow 176 reactors (PFR) were included ahead of the JSR to simulate the experimental preheating zone 177 composed of two heating stages. This strategy of including a PFR was also used by Rousso et 178 al. [39]. This was performed to account for the reactivity, especially the O<sub>3</sub> thermal 179 decomposition, before entering the JSR. The PFR simulations were based on the physical 180 dimensions of the quartz tube from the entrance of the preheating zone to the JSR and utilizes 181 the same temperature as used in the experiments. A numerical comparison between the 182 composition at the outlet of the second PFR and that of the outlet of the JSR during O<sub>3</sub>-assisted 183 oxidation, as well as simulations using both reactor configurations (with and without PFRs), 184 are presented in Supplementary Material. FIGURE S2 well demonstrates that a significant 185 amount of O<sub>3</sub> enters the JSR. As it can be seen in FIGURE S3, a slightly improved agreement 186 when PFRs were considered is observed. Flow rates used in each experiment were also 187 implemented in the model and were provided as inputs of the PFRs.

188

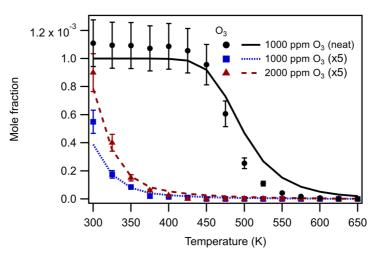
#### 189 **RESULTS**

190 As a starting point, oxidation experiments without O<sub>3</sub> addition were first conducted 191 from 300 to 1000 K, as a reference for no low-temperature chemistry behavior. The evolution 192 of the mole fractions of C<sub>2</sub>H<sub>4</sub>, O<sub>2</sub>, the intermediates (CH<sub>2</sub>O, C<sub>3</sub>H<sub>6</sub>, CH<sub>3</sub>CHO, CH<sub>4</sub>, and oxirane 193 C<sub>2</sub>H<sub>4</sub>O), and the major products (CO and CO<sub>2</sub>) as a function of temperature are given in FIGURE 194 S1. No decrease in the mole fraction of C<sub>2</sub>H<sub>4</sub> and O<sub>2</sub> is observed below 800 K in the absence of 195 ozone. Note that H<sub>2</sub>O is also predicted as a major product with a mole fraction comparable of 196 those of CO and CO<sub>2</sub>, but it remains difficult to quantify it accurately by GC analysis. Oxirane 197 was detected with a maximum mole fraction of 130 ppm at 850 K and mainly formed from 198 HO<sub>2</sub> + C<sub>2</sub>H<sub>4</sub> by direct epoxidation. An overall good agreement between experimental data and 199 simulations is observed even if a slight overestimation of the predicted conversion of C<sub>2</sub>H<sub>4</sub> is

200 noticed between 800 and 850 K. At these temperatures, the conversion of  $C_2H_4$  is mainly 201 driven by addition of OH on  $C_2H_4$ , as can be observed in the flow rate analysis of FIGURE S4, 202 at 900 K. The rate constants provided in the literature for this reaction and currently 203 implemented in the kinetic model correspond to the formation of all the three  $C_2H_5O$  isomers 204 (CH<sub>2</sub>CH<sub>2</sub>OH, OCH<sub>2</sub>CH<sub>3</sub>, and HOCHCH<sub>3</sub>) [49]. This might result in a slight overestimation of 205 CH<sub>3</sub>CHO (see FIGURE S1). These results on the oxidation of neat  $C_2H_4$  give confidence to the 206 experimental setup and the analysis procedure used in this work.

207 Thermal decomposition of O<sub>3</sub> was also measured before considering the O<sub>3</sub>-assisted 208 oxidation of C<sub>2</sub>H<sub>4</sub>. O<sub>3</sub> mole fraction as a function of temperature was recorded at the same 209 residence time and pressure as in the ozonolysis case but without C<sub>2</sub>H<sub>4</sub>, using as gas mole 210 fractions:  $0.12 O_2/0.001 O_3/0.879$  He. FIGURE 3 presents the O<sub>3</sub> mole fraction as a function of 211 temperature for neat O<sub>3</sub> thermal decomposition and for C<sub>2</sub>H<sub>4</sub> oxidation with two O<sub>3</sub> mole 212 fractions (1000 and 2000 ppm). Consistent with previous data in the literature [39,44,50], the 213 thermal decomposition of  $O_3$  starts ~450 K and ~90% of  $O_3$  is consumed by 550 K. This result 214 indicates that above this temperature, fuel interactions with O-atoms can potentially compete 215 with ozonolysis reactions in the formation of intermediate species and products.

216



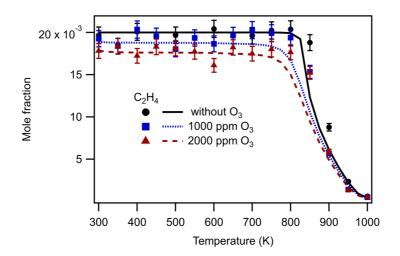
217

218FIGURE 3. O3 mole fraction as a function of temperature. Data in black correspond to the219thermal decomposition of 1000 ppm of O3 (without C2H4). Data in blue and red correspond220to C2H4 oxidation with 1000 ppm and 2000 ppm of O3, respectively. The markers refer to the221experimental data and the lines to simulations.

223 Compared to neat  $O_3$  thermal decomposition,  $O_3$ -assisted oxidation of  $C_2H_4$  in FIGURE 224 3 shows that the addition of  $C_2H_4$  induces a drastic shift of the  $O_3$  consumption toward lower 225 temperatures, with a consumption of ~90% of  $O_3$  at 300 K and ~99% at 350 K. The simulations 226 show a relatively good agreement for  $O_3$  consumption for both mole fraction conditions. 227 Increasing by a factor of two the mole fraction of  $O_3$  in presence of  $C_2H_4$  does not change the 228 conversion yield of  $O_3$ .

229 FIGURE 4 shows that with the addition of  $O_3$ , the conversion of  $C_2H_4$  starts since room 230 temperature. A decrease in the mole fraction of  $C_2H_4$ , 4.5% and 9% respectively, compared to 231 the initial mole fraction is observed at 300 K. Multiplying the mole fraction of O<sub>3</sub> by two leads 232 to a twofold decrease of C<sub>2</sub>H<sub>4</sub> at low temperatures. The C<sub>2</sub>H<sub>4</sub> conversion is stable between 400 233 and 800 K, but decreases significantly from 850 K, indicating a transition to the high-234 temperature kinetic regime. No temperature shift is observed compared to the O<sub>3</sub>-free 235 experiments, but the conversion is more important (a factor of 5 at 850 K) when  $O_3$  is added. 236 This difference reduces as the temperature increases, until it becomes almost negligible at 237 about 950 K. A similar onset of the high-temperature reactivity under different O<sub>3</sub>-addition 238 levels suggests that the addition of O-atom from the thermal decomposition of O<sub>3</sub> hardly 239 alters the kinetics of the  $C_2H_4$  oxidation above 800 K.

240



241

FIGURE 4. Consumption as a function of temperature of C<sub>2</sub>H<sub>4</sub> diluted in a gas mixture made
 of O<sub>2</sub>, O<sub>3</sub>, and He. Two inlet mole fractions of O<sub>3</sub> have been used: 1000 (blue squares) and
 2000 ppm (red triangles).

246 The simulation is in good agreement with the experimental data over all the 247 temperature range. The model still slightly overestimates the conversion of  $C_2H_4$  at high 248 temperature, above 700 K. This discrepancy can be related to the overestimation of the 249 reaction C<sub>2</sub>H<sub>4</sub> + HO<sub>2</sub>. A sensitivity analysis for C<sub>2</sub>H<sub>4</sub> at 750 K (1000 ppm of O<sub>3</sub>, see FIGURE S5) 250 shows that the C<sub>2</sub>H<sub>4</sub> mole fraction is mainly influenced by the reaction with HO<sub>2</sub>. The formation 251 of HO<sub>2</sub> is promoted by the O-atoms from the thermal decomposition of O<sub>3</sub>. HO<sub>2</sub> is mainly 252 produced from the H-abstraction of HCO by O<sub>2</sub> and HCO is originated from the reaction O + 253 C<sub>2</sub>H<sub>4</sub>. FIGURE S6 shows the simulated mole fractions of O-atoms and OH radicals with and 254 without O<sub>3</sub>. The mole fraction of O-atoms increases below 600 K in agreement with the 255 thermal decomposition of O<sub>3</sub> (see FIGURE 3) and reaches a plateau around 650 K, matching 256 with the increase of the mole fraction of OH. The mole fractions of O-atoms and OH radicals 257 when  $O_3$  is added gradually join the mole fractions of O-atoms and OH when no  $O_3$  is added 258 from 800 K. The stability of the fuel mole fraction from room temperature up to 600 K shows 259 that there is no significant impact of the thermal decomposition of  $O_3$  on the  $C_2H_4$  reactivity. 260 The conversion of  $C_2H_4$  is not affected by potential competition from O-derived chemistry. 261 Flow rate analyses were performed at 350 and 650 K for the 1000 ppm of O<sub>3</sub> case (see FIGURES 262 S8 and 5). At 650 K, the decomposition of O<sub>3</sub> into O-atoms corresponds to 52% of the total O<sub>3</sub> 263 consumption.

264

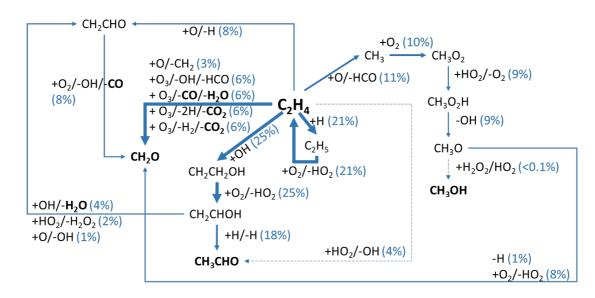
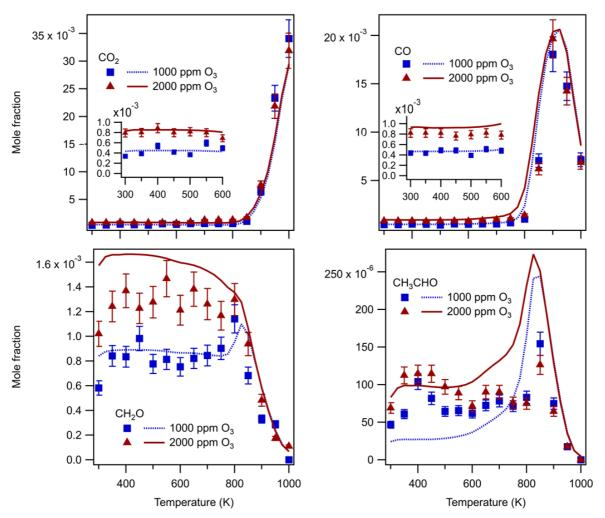


FIGURE 5. Flow rate analysis for C<sub>2</sub>H<sub>4</sub> oxidation assisted by O<sub>3</sub> (1000 ppm) at 650 K
 obtained by simulations. Each arrow denotes the percentage of the corresponding pathway.
 268

269 The good agreement observed in this work between simulation and experiments for 270 the conversion of  $C_2H_4$  deviates from the work of Rousso et al. [39], who showed a poor 271 agreement between experiments and simulation. Rousso et al. observed experimentally a 272 decrease of the C<sub>2</sub>H<sub>4</sub> conversion as the temperature increased around 500 K. This increase of 273 the C<sub>2</sub>H<sub>4</sub> mole fraction, however, does not seem to have any chemical explanation and might 274 be due to the thermal decomposition of O<sub>3</sub> in the injection line, as in their experimental setup 275  $O_3$  and  $C_2H_4$  are injected through two separate heated lines into the JSR. The effect of the 276 thermal decomposition of  $O_3$  is also reflected in Rousso et al. [39]'s profile of formaldehyde, 277 which is the major product at low temperatures, and whose mole fraction drops to 0 between 278 500 – 800 K in their study. Based on the global reactions implemented in the model to describe 279 the ozonolysis process, a 1:1 mole fraction of CH<sub>2</sub>O:C<sub>2</sub>H<sub>4</sub>(consumed) is expected, but was not 280 observed from 500 K by Rousso et al. [39]. In the present work, all gas lines were mixed before 281 entering the preheating zone upstream of the reactor, in contrast to the separate injection of 282  $O_3$  and  $C_2H_4$  in Rousso et al. [39]'s work. As shown in FIGURE 6, a similar agreement between 283 simulation and experiments as for C<sub>2</sub>H<sub>4</sub> was found for CH<sub>2</sub>O with a CH<sub>2</sub>O:C<sub>2</sub>H<sub>4</sub>(consumed) mole 284 fraction ratio of 1:1. To be sure about the mentioned bias in the experiments of Rousso et al. 285 [39], additional experiments and simulations have been done using a similar injection 286 configuration. Similar profiles for C<sub>2</sub>H<sub>4</sub> and CH<sub>2</sub>O as those of Rousso et al. [39] have been found 287 (see FIGURE S7).

288 As is shown in FIGURE 6, a similar agreement between simulations and experiments as 289 for C<sub>2</sub>H<sub>4</sub> can be observed for the mole fraction profile of the main products, CH<sub>2</sub>O, CO, and 290  $CO_2$ . At the lowest temperatures,  $CH_2O$  is the main product formed by the ozonolysis of  $C_2H_4$ . 291 At 350 K and in the case of 1000 ppm of O<sub>3</sub>, the mole fraction of CH<sub>2</sub>O is about 800 ppm, which 292 is twice the mole fraction of CO and CO2. At 800 K, the mole fractions of CO and CH2O are 293 equivalent (around 1000 ppm). CH<sub>2</sub>O, CO, and CO<sub>2</sub> are formed through the global reactions 294 implemented in the kinetic model to describe ozonolysis (see FIGURE S8/equations 1 to 4). 295 Those reactions allow to fairly well reproduce the mole fraction profiles of the main products. 296 In the case of 2000 ppm of  $O_3$ , however,  $CH_2O$  is overestimated by up to ~50%, indicating 297 needed refinements in the considered product formation pathways. Water is also one of the 298 major expected products at low temperatures, but as for the O<sub>3</sub>-free experiments, it could not 299 be quantified in this work. The predicted mole fraction of water is  $\sim$  250 ppm (see FIGURE S9).

- 300 Note that a 2-fold increase in the mole fraction of O<sub>3</sub> leads to an approximately 2-fold increase
- 301 in the mole fraction of major products at low temperatures.
- 302



303

FIGURE 6. Comparison of experimental and predicted mole fractions as a function of
 temperature of low-temperature products measured during the O<sub>3</sub>-assisted oxidation of
 C<sub>2</sub>H<sub>4</sub>. The symbols correspond to the experimental results and the lines to the predictions of
 the kinetic model.

- 308
- •

309 Two minor products were also detected, acetaldehyde (see FIGURE 6) and oxirane (see 310 FIGURE S10). Concerning CH<sub>3</sub>CHO, discrepancies between experiments and simulations can 311 be observed with overestimation up to a factor of two above 600 K. For 2000 ppm of O<sub>3</sub>, the 312 experimental data show a stable formation of CH<sub>3</sub>CHO up to 800 K while the simulated mole 313 fraction profile starts increasing from 600 K. The flow rate analysis at 650 K (see FIGURE 5) 314 shows that the discrepancies at high temperature are still linked to the overestimation of the reaction  $C_2H_4 + OH$ . The main fate of the  $CH_2CH_2OH$  radical coming from the addition reaction  $C_2H_4 + OH$  is an H-abstraction by  $O_2$  leading to ethenol ( $CH_2CHOH$ ). Note that according to the literature, ethenol has never been observed so far in GC and thus was not observed in this work either, probably due to a fast tautomerization into  $CH_3CHO$ . In the 1000 ppm  $O_3$  case, experiments display a local maximum mole fraction located at 400 K, which is not reproduced by the model.

Concerning oxirane, simulation also underestimates the mole fraction at the lowest temperatures. The simulated profile starts to increase only above 550 K, while the experimental data show a stable formation of about 12 ppm from 400 K and 500 K for both initial O<sub>3</sub> concentrations. The mole fraction of oxirane is fairly well reproduced at higher temperatures.

326 The underestimation of the production of the two minor products at low temperature 327 shows missing reaction pathways in the kinetic model. The reaction mechanisms should 328 therefore be more detailed than the global ozonolysis reactions that are currently 329 implemented in the kinetic model. The formation of oxirane observed at low temperatures 330 can be explained by the 1,2,3-trioxy ozonide (POZ) biradical decomposition giving oxirane and 331 singlet oxygen as proposed in the literature but the exit channel with the formation of oxygen 332 atom is predicted to be minor due to a higher energy barrier. Alternatively, the reaction 333 between CI and  $C_2H_4$  can also be a source of oxirane with formaldehyde as co-product. The 334 measurement of the oxirane mole fraction profile in this work will provide a constraint for 335 future implementation of the kinetic parameters of the POZ biradical decomposition. 336 Moreover, a potential missing source for acetaldehyde could be the dissociation of the 337 hydroxymethyl formate (HOCH<sub>2</sub>OHCO), coming from the isomerization of the POZ, through a 338 C-O bond rupture.

339 Methanol was also detected in smaller amounts than CH<sub>2</sub>O, CO, and CO<sub>2</sub> since 300 K 340 in the 2000 ppm O<sub>3</sub> case but with a higher mole fraction than CH<sub>3</sub>CHO and oxirane (see FIGURE 341 S10). In the 1000 ppm O<sub>3</sub> case, methanol only starts at 550 K. Above this temperature, both 342 profiles seem relatively similar. The mole fraction of methanol in both O3 cases oscillates 343 between 30 and 70 ppm with a maximum around 700-750 K and is no longer detected above 344 850 - 900 K. The shape of the simulated mole fraction profile is relatively similar to the 345 experimental one at the highest temperatures, but with an order of magnitude lower and with 346 a  $\sim$ 90 K temperature shift. This temperature range fits with the formation of O-atoms (see

347 FIGURE S6). The flow rate analysis at 650 K (see FIGURE 5) shows that the main source of 348 methanol is the reaction  $C_2H_4 + O$  leading to the formation of  $CH_3$  with HCO. The main fate of 349 CH<sub>3</sub> is the addition of O<sub>2</sub> to form CH<sub>3</sub>OO and then methyl hydroperoxide (CH<sub>3</sub>OOH). The 350 formation of hydroperoxides following the reaction  $C_2H_4 + O_3$  could not be addressed in this 351 work due to their decomposition during the GC analysis but have been observed in the 352 literature [39]. However, the formation of CH<sub>3</sub>OH at low temperatures is not predicted by the 353 kinetic model and the temperature range does not fit with the formation of O-atoms. The 354 current formation of CH<sub>3</sub>OH in the atmosphere is mainly due to the reactions of OH radical 355 with CH<sub>3</sub> and CH<sub>3</sub>OO [51,52], which are currently implemented in the kinetic model. This result 356 shows that a reaction pathway is missing and that, as for CH<sub>3</sub>CHO, CH<sub>3</sub>OH would come from 357 secondary reactions after the ozonolysis of C<sub>2</sub>H<sub>4</sub>.

358 Note that formic acid, HCOOH, has also been detected by GC-MS after condensation 359 of the gas phase using a liquid nitrogen trap, but cannot be quantified since FID is not sensitive 360 to formic acid. Its detection shows that it should be formed in notable amounts. As proposed 361 by Neeb et al. [53], the production of HCOOH can occur via a bimolecular reaction between 362 Cls and CH<sub>2</sub>O, an important primary product at the lowest temperatures (see FIGURE 6).

363

#### 364 CONCLUSION

365 The influence of the addition of O<sub>3</sub> on the oxidation of C<sub>2</sub>H<sub>4</sub> was experimentally 366 investigated in a JSR coupled with GC analysis at temperatures from 300 to 1000 K under O<sub>3</sub> 367 addition of 1000 and 2000 ppm. The evolution with temperatures of the mole fraction of eight 368 species was reported. The addition of O<sub>3</sub> enhanced the production of formaldehyde (CH<sub>2</sub>O), 369 methanol (CH<sub>3</sub>OH), acetaldehyde (CH<sub>3</sub>CHO), oxirane (C<sub>2</sub>H<sub>4</sub>O), formic acid (HCOOH), CO, and 370 CO<sub>2</sub>. This work also demonstrates that the initial ozonolysis reaction shifts the temperature 371 window of the conversion of C<sub>2</sub>H<sub>4</sub> and product formation to a lower temperature regime, in 372 which the traditional C<sub>2</sub>H<sub>4</sub> oxidation cannot be initiated. However, the major role of the O<sub>3</sub> 373 addition in the oxidation of C<sub>2</sub>H<sub>4</sub> remains limited since the additional conversion of C<sub>2</sub>H<sub>4</sub> is 374 below 10% with the initial mole fraction of  $O_3$  used in this work and it does not change the 375 chemistry of the high temperature regime. Nonetheless CH<sub>2</sub>O, which is an important 376 atmospheric pollutant, is the main product of the low-temperature ozonolysis reaction with a 377 significant mole fraction ~1000 ppm. This quantitative result is important to consider 378 especially for closed environments such as warehouses or fruit stores, where non-negligible

amounts of C<sub>2</sub>H<sub>4</sub> can be present [54]. If these places use air purifiers, a phenomenon that is growing lately because of COVID-19, then a significant amount of formaldehyde can be expected, as many indoor appliances have been shown to generate significant amounts of O<sub>3</sub> [55]. More generally, the quantification of oxidation products and stable intermediates under conditions relevant to atmospheric and combustion studies provides a database of temperature-dependent products that can be used as a valuable guidance for future validation and improvement of detailed chemical kinetic models.

386 It has been shown that the configuration of the experimental setup and especially the 387 mixing gas lines is important if one wants accurate quantitative ozonolysis experiments and 388 avoid any thermal degradation of O<sub>3</sub> before reacting with the fuel. The experimental data 389 were confronted to a kinetic model with an implemented ozone/ozonolysis submechanism 390 based on IUPAC recommendations. Overall, contrary to what was mentioned in the literature, 391 a kinetic model based on global reactions of the ethylene ozonolysis accurately reproduces 392 the conversion of  $C_2H_4$ ,  $O_3$ , and main products over a wide temperature range from 300 K to 393 1000 K. The kinetic model is able to capture the trend of the mole fraction profile of the small 394 products above 800K, but below this temperature, disagreements between experiments and 395 simulations are noted. The disagreements are also slightly worse at 2000 ppm than at 1000 396 ppm of O<sub>3</sub>. This demonstrates that the implementation of a higher level of detail is needed in 397 the kinetic model with further intermediate pathways to predict the entire product 398 distribution derived from the  $C_2H_4$  ozonolysis chemistry. However, this is beyond the scope of 399 the current study because this would require a total remodeling of the current kinetic model 400 which is based on a global approach of the ozonolysis process. For this, it would be necessary 401 to have information on the kinetics and products of all the main and secondary reactions of 402 the CI network. For example, the formation of methanol is difficult to intuit because the 403 structure is different from the initial reactant. Due to its formation at low temperature, it is 404 likely to be formed from dissociation reactions following the formation of CI. Rousso et al. [39] 405 also detected methanol and mentioned that its formation is difficult to address because it 406 could come from several pathways. The improvement of the knowledge of the C<sub>2</sub>H<sub>4</sub> ozonolysis 407 reaction network would benefit first from a fine identification of the elusive intermediates, 408 which could not be detected in this work, to provide hints on the missing reaction pathways 409 using for instance advanced spectroscopic techniques, such as PEPICO coupled with tunable 410 photoionization sources.

### 412 ACKNOWLEDGMENTS

- 413 No acknowledgements.
- 414

### 415 **REFERENCES**

- 416 [1] R. Criegee, G. Wenner, Die Ozonisierung des 9,10-Oktalins, Justus Liebigs Annalen
  417 Der Chemie. 564 (1949) 9–15. https://doi.org/10.1002/jlac.19495640103.
- 418 [2] R. Huisgen, Kinetics and Mechanism of 1,3-Dipolar Cycloadditions, Angewandte
- 419 Chemie International Edition in English. 2 (1963) 633–645.
- 420 https://doi.org/10.1002/anie.196306331.
- 421 [3] L. Vereecken, A. Novelli, D. Taraborrelli, Unimolecular decay strongly limits the
- 422 atmospheric impact of Criegee intermediates, Phys. Chem. Chem. Phys. 19 (2017) 31599–
  423 31612. https://doi.org/10.1039/C7CP05541B.
- 424 [4] R. L. Caravan, M.A. H. Khan, B. Rotavera, E. Papajak, I. O. Antonov, M.-W. Chen,
- 425 K. Au, W. Chao, D. L. Osborn, J. Jr-Min Lin, C. J. Percival, D. E. Shallcross, C. A. Taatjes,
- 426 Products of Criegee intermediate reactions with NO 2 : experimental measurements and
- 427 tropospheric implications, Faraday Discussions. 200 (2017) 313–330.
- 428 https://doi.org/10.1039/C7FD00007C.
- 429 [5] M. Ehn, J.A. Thornton, E. Kleist, M. Sipilä, H. Junninen, I. Pullinen, M. Springer, F.
- 430 Rubach, R. Tillmann, B. Lee, F. Lopez-Hilfiker, S. Andres, I.-H. Acir, M. Rissanen, T.
- 431 Jokinen, S. Schobesberger, J. Kangasluoma, J. Kontkanen, T. Nieminen, T. Kurtén, L.B.
- 432 Nielsen, S. Jørgensen, H.G. Kjaergaard, M. Canagaratna, M.D. Maso, T. Berndt, T. Petäjä, A.
- 433 Wahner, V.-M. Kerminen, M. Kulmala, D.R. Worsnop, J. Wildt, T.F. Mentel, A large source
- 434 of low-volatility secondary organic aerosol, Nature. 506 (2014) 476–479.
- 435 https://doi.org/10.1038/nature13032.
- 436 [6] B. Yang, P. Ma, J. Shu, P. Zhang, J. Huang, H. Zhang, Formation mechanism of
- 437 secondary organic aerosol from ozonolysis of gasoline vehicle exhaust, Environmental
- 438 Pollution. 234 (2018) 960–968. https://doi.org/10.1016/j.envpol.2017.12.048.
- 439 [7] Y. Ju, J.K. Lefkowitz, C.B. Reuter, S.H. Won, X. Yang, S. Yang, W. Sun, Z. Jiang, Q.
- Chen, Plasma Assisted Low Temperature Combustion, Plasma Chem Plasma Process. 36
  (2016) 85–105. https://doi.org/10.1007/s11090-015-9657-2.
- 442 [8] Y. Ju, W. Sun, Plasma assisted combustion: Dynamics and chemistry, Progress in
  443 Energy and Combustion Science. 48 (2015) 21–83.
- 444 https://doi.org/10.1016/j.pecs.2014.12.002.
- 445 [9] S. Wenting, J. Yiguang, Nonequilibrium Plasma-Assisted Combustion: A Review of 446 Recent Progress, (2013) 12.
- 447 [10] S. Starikovskaia, D.A. Lacoste, G. Colonna, Non-equilibrium plasma for ignition and 448 combustion enhancement, Eur. Phys. J. D. 75 (2021) 231.
- 449 https://doi.org/10.1140/epjd/s10053-021-00240-2.
- 450 [11] A. Starikovskiy, N. Aleksandrov, Plasma-assisted ignition and combustion, Progress
- 451 in Energy and Combustion Science. 39 (2013) 61–110.
- 452 https://doi.org/10.1016/j.pecs.2012.05.003.
- 453 [12] W. Sun, X. Gao, B. Wu, T. Ombrello, The effect of ozone addition on combustion:
- 454 Kinetics and dynamics, Progress in Energy and Combustion Science. 73 (2019) 1–25.
- 455 https://doi.org/10.1016/j.pecs.2019.02.002.
- 456 [13] X. Gao, Y. Zhang, S. Adusumilli, J. Seitzman, W. Sun, T. Ombrello, C. Carter, The
- 457 effect of ozone addition on laminar flame speed, Combustion and Flame. 162 (2015) 3914–
- 458 3924. https://doi.org/10.1016/j.combustflame.2015.07.028.

- 459 [14] X. Gao, J. Zhai, W. Sun, T. Ombrello, C.D. Carter, The Effect of Ozone Addition on
- 460 Autoignition and Flame Stabilization, in: 54th AIAA Aerospace Sciences Meeting, American
- 461 Institute of Aeronautics and Astronautics, San Diego, California, USA, 2016.
- 462 https://doi.org/10.2514/6.2016-0960.
- 463 [15] X. Gao, B. Wu, W. Sun, T. Ombrello, C. Carter, Ozonolysis activated autoignition in
- 464 non-premixed coflow, J. Phys. D: Appl. Phys. 52 (2019) 105201.
- 465 https://doi.org/10.1088/1361-6463/aaf785.
- 466 [16] A. Alfazazi, A. Al-Omier, A. Secco, H. Selim, Y. Ju, S.M. Sarathy, Cool diffusion
- 467 flames of butane isomers activated by ozone in the counterflow, Combustion and Flame. 191
- 468 (2018) 175–186. https://doi.org/10.1016/j.combustflame.2017.12.034.
- 469 [17] T. Ombrello, S.H. Won, Y. Ju, S. Williams, Flame propagation enhancement by
- 470 plasma excitation of oxygen. Part I: Effects of O3, Combustion and Flame. 157 (2010) 1906–
  471 1915. https://doi.org/10.1016/j.combustflame.2010.02.005.
- 472 [18] J.-B. Masurier, F. Foucher, G. Dayma, P. Dagaut, Investigation of iso-octane
- 473 combustion in a homogeneous charge compression ignition engine seeded by ozone, nitric
- 474 oxide and nitrogen dioxide, Proceedings of the Combustion Institute. 35 (2015) 3125–3132.
  475 https://doi.org/10.1016/j.proci.2014.05.060.
- 476 [19] S. Sayssouk, D. Nelson-Gruel, C. Caillol, P. Higelin, Y. Chamaillard, Towards control
- 477 of HCCI combustion by ozone addition: a mathematical approach to estimate combustion
- 478 parameters, IFAC-PapersOnLine. 49 (2016) 361–368.
- 479 https://doi.org/10.1016/j.ifacol.2016.08.054.
- 480 [20] S. Ji, X. Lan, J. Lian, H. Xu, Y. Wang, Y. Cheng, Y. Liu, Influence of Ozone on
- 481 Ignition and Combustion Performance of a Lean Methane/Air Mixture, Energy Fuels. 31
- 482 (2017) 14191–14200. https://doi.org/10.1021/acs.energyfuels.7b02389.
- 483 [21] D. Singleton, C. Carter, S.J. Pendleton, C. Brophy, J. Sinibaldi, J.W. Luginsland, M.
- Brown, E. Stockman, M.A. Gundersen, The effect of humidity on hydroxyl and ozone
- 485 production by nanosecond discharges, Combustion and Flame. 167 (2016) 164–171.
- 486 https://doi.org/10.1016/j.combustflame.2016.02.016.
- 487 [22] J.-B. Masurier, F. Foucher, G. Dayma, P. Dagaut, Homogeneous Charge Compression
- Ignition Combustion of Primary Reference Fuels Influenced by Ozone Addition, Energy
   Fuels. 27 (2013) 5495–5505. https://doi.org/10.1021/ef401009x.
- 490 [23] C.B. Reuter, T.M. Ombrello, Flame enhancement of ethylene/methane mixtures by
- 491 ozone addition, Proceedings of the Combustion Institute. 38 (2021) 2397–2407.
- 492 https://doi.org/10.1016/j.proci.2020.06.122.
- 493 [24] C.W. Gillies, J.Z. Gillies, R.D. Suenram, F.J. Lovas, E. Kraka, D. Cremer, Van der
- 494 Waals complexes in 1,3-dipolar cycloaddition reactions: ozone-ethylene, ACS Publications.
- 495 (2002). https://doi.org/10.1021/ja00007a010.
- 496 [25] J.Z. Gillies, C.W. Gillies, R.D. Suenram, F.J. Lovas, W. Stahl, The microwave
- 497 spectrum and molecular structure of the ethylene-ozone van der Waals complex, ACS
  498 Publications. (2002). https://doi.org/10.1021/ja00190a056.
- 499 [26] L. Nord, Ozone complexes in solid nitrogen, Journal of Molecular Structure. 96
- 500 (1983) 37–44. https://doi.org/10.1016/0022-2860(82)90055-2.
- 501 [27] P.S. Bailey, J.A. Thompson, B.A. Shoulders, Structure of the Initial Ozone-Olefin
- 502 Adduct, J. Am. Chem. Soc. 88 (1966) 4098–4099. https://doi.org/10.1021/ja00969a042.
- 503 [28] L.A. Hull, I.C. Hisatsune, J. Heicklen, Low-temperature infrared studies of simple
- 504 alkene-ozone reactions, J. Am. Chem. Soc. 94 (1972) 4856–4864.
- 505 https://doi.org/10.1021/ja00769a010.
- 506 [29] C.K. Kohlmiller, L. Andrews, Infrared spectrum of the primary ozonide of ethylene in
- 507 solid xenon, J. Am. Chem. Soc. 103 (1981) 2578–2583. https://doi.org/10.1021/ja00400a016.
- 508 [30] H. Kuehne, H.H. Guenthard, Spectroscopic study of the ozone-ethylene reaction.

- 509 Matrix-infrared spectra of three isotopic ethylene ozonides, J. Phys. Chem. 80 (1976) 1238-
- 510 1247. https://doi.org/10.1021/j100552a025.
- 511 [31] M. Hawkins, C.K. Kohlmiller, L. Andrews, Matrix infrared spectra and photolysis and
- 512 pyrolysis of isotopic secondary ozonides of ethylene, J. Phys. Chem. 86 (1982) 3154–3166.
  513 https://doi.org/10.1021/j100213a019.
- 514 [32] H.E. O'Neal, C. Blumstein, A new mechanism for gas phase ozone–olefin reactions,
- 515 International Journal of Chemical Kinetics. 5 (1973) 397–413.
- 516 https://doi.org/10.1002/kin.550050310.
- 517 [33] L.B. Harding, W.A. Goddard, Mechanisms of gas-phase and liquid-phase ozonolysis,
- 518 J. Am. Chem. Soc. 100 (1978) 7180–7188. https://doi.org/10.1021/ja00491a010.
- 519 [34] D.L. Osborn, C.A. Taatjes, The physical chemistry of Criegee intermediates in the gas
- 520 phase, International Reviews in Physical Chemistry. 34 (2015) 309–360.
- 521 https://doi.org/10.1080/0144235X.2015.1055676.
- 522 [35] C.A. Taatjes, Criegee Intermediates: What Direct Production and Detection Can Teach
- Us About Reactions of Carbonyl Oxides, Annual Review of Physical Chemistry. 68 (2017)
   183–207. https://doi.org/10.1146/annurev-physchem-052516-050739.
- 525 [36] C.C. Womack, M.-A. Martin-Drumel, G.G. Brown, R.W. Field, M.C. McCarthy,
- 525 [50] C.C. Wollack, M.-A. Martin-Druner, O.C. Brown, R.W. Field, M.C. McCarthy, 526 Observation of the simplest Criegee intermediate CH <sub>2</sub> OO in the gas-phase ozonolysis of
- 527 ethylene, Sci. Adv. 1 (2015) e1400105. https://doi.org/10.1126/sciadv.1400105.
- 528 [37] T.L. Nguyen, H. Lee, D.A. Matthews, M.C. McCarthy, J.F. Stanton, Stabilization of
- 529 the Simplest Criegee Intermediate from the Reaction between Ozone and Ethylene: A High-
- 530 Level Quantum Chemical and Kinetic Analysis of Ozonolysis, J. Phys. Chem. A. 119 (2015)
- 531 5524–5533. https://doi.org/10.1021/acs.jpca.5b02088.
- 532 [38] M. Pfeifle, Y.-T. Ma, A.W. Jasper, L.B. Harding, W.L. Hase, S.J. Klippenstein,
- 533 Nascent energy distribution of the Criegee intermediate CH2OO from direct dynamics
- calculations of primary ozonide dissociation, J. Chem. Phys. 148 (2018) 174306.
- 535 https://doi.org/10.1063/1.5028117.
- 536 [39] A.C. Rousso, N. Hansen, A.W. Jasper, Y. Ju, Low-Temperature Oxidation of Ethylene
- 537 by Ozone in a Jet-Stirred Reactor, J. Phys. Chem. A. 122 (2018) 8674–8685.
- 538 https://doi.org/10.1021/acs.jpca.8b06556.
- 539 [40] A. C. Rousso, N. Hansen, A. W. Jasper, Y. Ju, Identification of the Criegee
- 540 intermediate reaction network in ethylene ozonolysis: impact on energy conversion strategies
- and atmospheric chemistry, Physical Chemistry Chemical Physics. 21 (2019) 7341–7357.
- 542 https://doi.org/10.1039/C9CP00473D.
- 543 [41] N. Genossar, J. P. Porterfield, J. H. Baraban, Decomposition of the simplest
- ketohydroperoxide in the ozonolysis of ethylene, Physical Chemistry Chemical Physics. 22
  (2020) 16949–16955. https://doi.org/10.1039/D0CP02798G.
- 546 [42] X. Shen, X. Yang, J. Santner, J. Sun, Y. Ju, Experimental and kinetic studies of
- 547 acetylene flames at elevated pressures, Proceedings of the Combustion Institute. 35 (2015)
  548 721–728. https://doi.org/10.1016/j.proci.2014.05.106.
- 549 [43] H. Zhao, J. Fu, F.M. Haas, Y. Ju, Effect of prompt dissociation of formyl radical on
- 550 1,3,5-trioxane and CH2O laminar flame speeds with CO2 dilution at elevated pressure,
- 551 Combustion and Flame. 183 (2017) 253–260.
- 552 https://doi.org/10.1016/j.combustflame.2017.05.005.
- 553 [44] H. Zhao, X. Yang, Y. Ju, Kinetic studies of ozone assisted low temperature oxidation
- of dimethyl ether in a flow reactor using molecular-beam mass spectrometry, Combustion and
- 555 Flame. 173 (2016) 187–194. https://doi.org/10.1016/j.combustflame.2016.08.008.
- 556 [45] C.B. Reuter, T.M. Ombrello, S.G. Tuttle, Can ozonolysis reactions influence
- 557 detonations?, Shock Waves. 32 (2022) 363–371. https://doi.org/10.1007/s00193-022-01082-6.
- 558 [46] J. Bourgalais, O. Herbinet, H.-H. Carstensen, J. Debleza, G.A. Garcia, P. Arnoux, L.S.

- 559 Tran, G. Vanhove, B. Liu, Z. Wang, M. Hochlaf, L. Nahon, F. Battin-Leclerc, Jet-Stirred
- 560 Reactor Study of Low-Temperature Neopentane Oxidation: A Combined Theoretical,
- 561 Chromatographic, Mass Spectrometric, and PEPICO Analysis, Energy Fuels. 35 (2021)
- 562 19689–19704. https://doi.org/10.1021/acs.energyfuels.1c02080.
- 563 [47] R.J. Kee, F.M. Rupley, J.A. Miller, M.E. Coltrin, J.F. Grcar, E. Meeks, H.K. Moffat,
- A.E. Lutz, G. Dixon-Lewis, M.D. Smooke, CHEMKIN Collection, release 3.6; Reaction Design. Inc.; San Diego, CA, (2000).
- 566 [48] O. Herbinet, G. Dayma, Jet-Stirred Reactors, in: F. Battin-Leclerc, J.M. Simmie, E.
- 567 Blurock (Eds.), Cleaner Combustion, Springer London, London, 2013: pp. 183–210.
- 568 https://doi.org/10.1007/978-1-4471-5307-8\_8.
- 569 [49] J.P. Senosiain, S.J. Klippenstein, J.A. Miller, Reaction of Ethylene with Hydroxyl
- 570 Radicals: A Theoretical Study, J. Phys. Chem. A. 110 (2006) 6960–6970.
- 571 https://doi.org/10.1021/jp0566820.
- 572 [50] J. Jian, H. Hashemi, H. Wu, A.W. Jasper, P. Glarborg, A reaction mechanism for
- ozone dissociation and reaction with hydrogen at elevated temperature, Fuel. 322 (2022)
  124138. https://doi.org/10.1016/j.fuel.2022.124138.
- 575 [51] R.L. Caravan, M.A.H. Khan, J. Zádor, L. Sheps, I.O. Antonov, B. Rotavera, K.
- 576 Ramasesha, K. Au, M.-W. Chen, D. Rösch, D.L. Osborn, C. Fittschen, C. Schoemaecker, M.
- 577 Duncianu, A. Grira, S. Dusanter, A. Tomas, C.J. Percival, D.E. Shallcross, C.A. Taatjes, The
- 578 reaction of hydroxyl and methylperoxy radicals is not a major source of atmospheric
- 579 methanol, Nat Commun. 9 (2018) 4343. https://doi.org/10.1038/s41467-018-06716-x.
- 580 [52] J.-F. Müller, Z. Liu, V.S. Nguyen, T. Stavrakou, J.N. Harvey, J. Peeters, The reaction
- of methyl peroxy and hydroxyl radicals as a major source of atmospheric methanol, Nat
- 582 Commun. 7 (2016) 13213. https://doi.org/10.1038/ncomms13213.
- 583 [53] P. Neeb, O. Horie, G.K. Moortgat, The Ethene–Ozone Reaction in the Gas Phase, J.
- 584 Phys. Chem. A. 102 (1998) 6778–6785. https://doi.org/10.1021/jp981264z.
- 585 [54] C.G. Rao, Engineering for Storage of Fruits and Vegetables: Cold Storage, Controlled 586 Atmosphere Storage, Modified Atmosphere Storage, Academic Press, 2015.
- 587 [55] H. Salonen, T. Salthammer, L. Morawska, Human exposure to ozone in school and
- 588 office indoor environments, Environment International. 119 (2018) 503–514.
- 589 https://doi.org/10.1016/j.envint.2018.07.012.
- 590