

## Pyrometry technique Radiation and temperature of aluminum flame

Samuel Jeanjean, Fabien Halter, Guillaume Legros, Christian Chauveau

#### ▶ To cite this version:

Samuel Jeanjean, Fabien Halter, Guillaume Legros, Christian Chauveau. Pyrometry technique Radiation and temperature of aluminum flame. 1st Workshop on Metal-enabled Cycle of Renewable Energy (MECRE), Oct 2022, Eindhoven, Netherlands. 2022, 10.13140/RG.2.2.31317.50402. hal-03844540

HAL Id: hal-03844540

https://hal.science/hal-03844540

Submitted on 8 Nov 2022

**HAL** is a multi-disciplinary open access archive for the deposit and dissemination of scientific research documents, whether they are published or not. The documents may come from teaching and research institutions in France or abroad, or from public or private research centers. L'archive ouverte pluridisciplinaire **HAL**, est destinée au dépôt et à la diffusion de documents scientifiques de niveau recherche, publiés ou non, émanant des établissements d'enseignement et de recherche français ou étrangers, des laboratoires publics ou privés.

# Radiation and temperature of aluminum flame

S.JEANJEAN<sup>(1)</sup>, F.HALTER<sup>(1,2)</sup>, G.LEGROS<sup>(1,2)</sup>, C.CHAUVEAU<sup>(1)</sup>

(1) ICARE-CNRS, UPR3021, 1C av. de la Recherche Scientifique, 45071 Orléans, France (2) Université d'Orléans Cedex 2, France

## Background

#### General context:

 The severity of the restriction on pollutant emissions pushes car manufacturers towards a sophistication of the power train, and even the total electrification of the vehicles, questioning the way of storing the onboard energy and the conversion mode of the primary energy.

### **ANR** project:

Several research teams are studying metal combustion as an energetic vector for transportation:

- Description of the aluminum flame
- Product of the magnesium flame
- Reduction of the metal oxide thanks to the solar energy
- Feasibility of integration into a vehicle

# Objectives

- Calculate the **temperature** of the condensed phase
- Evaluate a part of the **radiated power** in order to do an energy balance

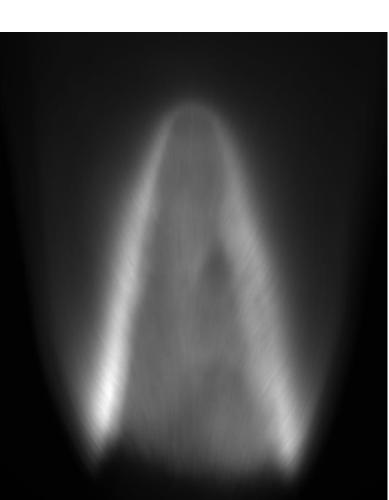
### Future works

- Describe a non-pressurized and a pressurized confined flame
- Observe the flame front closely

Experimental Optical Setup: (a) Backlight (b-e-j) Lens (c)Pinhole (d) Chopper (f) Laser (g) Burner (h) Photodiode

(i) Acquisition system (n) Black surface (p) 905nm filter (*l*) 700nm filer

(k-q) Cameras (o) Signal generator (r) Fluxmeter



*Image of a flame through* the 700nm filter

The experimental set-up allows to measure the radiated power, the power density and to acquire pictures. A spectrometer is also installed but not presented in this poster

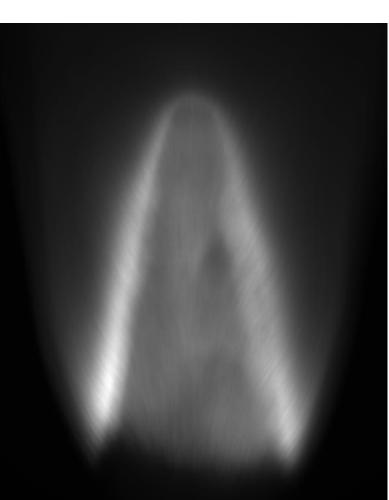
Flame specificity:

Bunsen burner

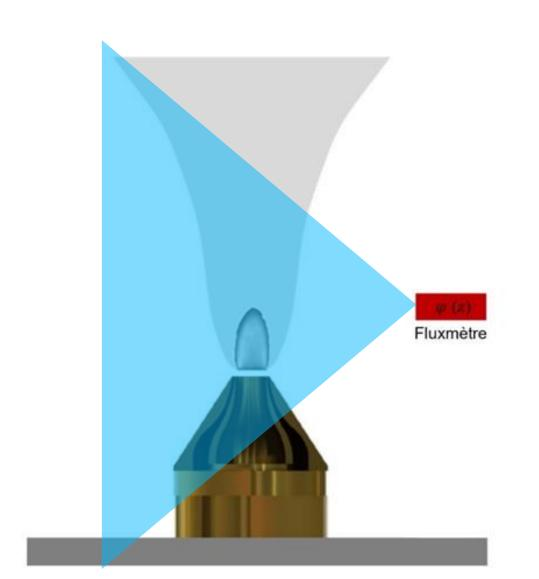
Al/air mixture

Power: 10kW

Experimental set-up



and stabilize the flame



Solid angle visualization of the fluxmeter

# Pyrometry technique

Work in progress (cameras are used)

The flame is considered as axisymmetric and the scattering is neglected.

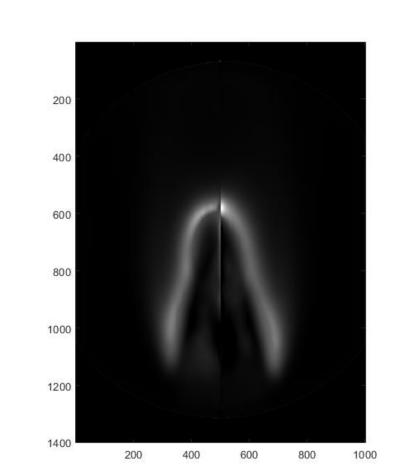
The experimental set-up provides four images; two pairs of images at 905 nm and 705 nm with and without backlight.

Each pair of images is used to evaluate the absorption at, each point.

Then with an onion-peeling-like deconvolution, it is possible to find out the local emissions considering the absorption.

The temperature is calculated thanks to the ratio of two Planck's law.

For the moment, too much noise is observed. The use of 4 images instead of 2 heightens this noise. This leads to an under evaluation of the absorption, especially near the flame front.



Local Absorption at 905nm

Local emission at 905nm

Legros, G., Wang, Q., Bonnety, J., Kashif, M., Morin, C., Consalvi, J.-L., Liu, F., 2015. Simultaneous soot temperature and volume fraction measurements in axis-symmetric flames by a two-dimensional modulated absorption/emission technique. Combustion and Flame 162, 2705–2719. https://doi.org/10.1016/j.combustflame.2015.04.006

# Results Emissions

Work in progress (fluxmeter are used)

Presence of a 500W-pilot flame to ignite

radiation plume negligible compared to the radiation emitted by the flame.

By observing several powder densities, the radiative power seems to be constant at around 40% for an equivalence ratio between 0.8 and 1.5.

This behavior can be explained by the fact that the unburnt particles react with the ambient air and create a double flame (a premixed flame and a diffusion flame).

Under the equivalence ratio of 0.8 the drop in power highlights the stability issues and the extinction of the flame.

