

# Ketenimines as Intermediates To Access Difluoromethoxylated Scaffolds

Anaïs Loison, Gilles Hanquet, Fabien Toulgoat, Thierry Billard, Armen

Panossian, Frédéric Leroux

## ► To cite this version:

Anaïs Loison, Gilles Hanquet, Fabien Toulgoat, Thierry Billard, Armen Panossian, et al.. Ketenimines as Intermediates To Access Difluoromethoxylated Scaffolds. Organic Letters, 2022, 10.1021/acs.orglett.2c03283 . hal-03843401

# HAL Id: hal-03843401 https://hal.science/hal-03843401

Submitted on 8 Nov 2022

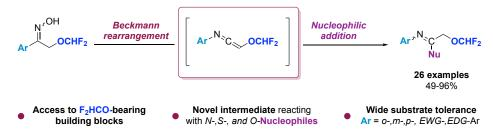
**HAL** is a multi-disciplinary open access archive for the deposit and dissemination of scientific research documents, whether they are published or not. The documents may come from teaching and research institutions in France or abroad, or from public or private research centers. L'archive ouverte pluridisciplinaire **HAL**, est destinée au dépôt et à la diffusion de documents scientifiques de niveau recherche, publiés ou non, émanant des établissements d'enseignement et de recherche français ou étrangers, des laboratoires publics ou privés.

## Ketenimines as intermediates to access difluoromethoxylated scaffolds

Anaïs Loison,<sup>a</sup> Gilles Hanquet,<sup>a</sup> Fabien Toulgoat,<sup>b,c</sup> Thierry Billard,<sup>b</sup> Armen Panossian<sup>a,\*</sup> and Frédéric R. Leroux<sup>a,\*</sup>

<sup>a</sup>Université de Strasbourg, Université de Haute-Alsace, CNRS, ECPM, UMR 7042-LIMA, 67000, Strasbourg, France <sup>b</sup>Université Lyon 1, CNRS, Institute of Chemistry and Biochemistry (ICBMS-UMR CNRS 5246), 43 Bd du 11 novembre 1918, 69622, Villeurbanne, France

°CPE Lyon, 43 boulevard du 11 Novembre 1918, 69616, Villeurbanne



Supporting Information Placeholder

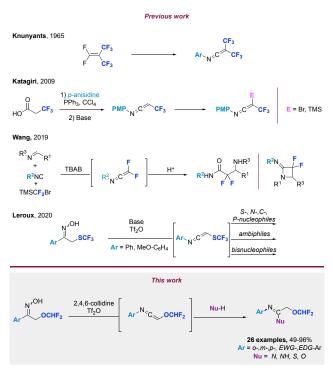
**ABSTRACT:** We report herein the *in situ* generation of difluoromethoxylated ketenimines. This novel intermediate is readily obtained from the corresponding oxime through a Beckmann rearrangement. The reactivity potential of this species is demonstrated as it easily undergoes addition of various nucleophiles, with a great modularity of the starting oxime. The broad applicability of this transformation leads to a chemical library of original molecules, bearing -OCHF<sub>2</sub>, an Emergent Fluorinated Group (EFG).

The importance of organofluorinated compounds in medicinal chemistry or agrochemistry is nowadays undeniable, fluorine atoms being present in more than 20% of the commercial pharmaceuticals<sup>1</sup> and in 53% of agrochemicals<sup>2</sup>. Fluorine has indeed shown its ability to modify the biological as well as physicochemical properties of molecules compared to their hydrogen-bearing analogues.<sup>3,4</sup> Nevertheless, most of such compounds bear a trifluoromethyl group or a single fluorine atom.<sup>1,2</sup> Thus, the demand for alternative groups -- Emergent Fluorinated Groups (EFG)-- in order to provide new reactivities/modes of action and thus potentially improve biological activities, is perpetually increasing.<sup>5</sup> Whereas difluoromethyl and trifluoromethoxy substituents have recently gained visibility, -OCHF2 is still rarely encountered. The difluoromethoxy group is yet emerging as particularly interesting, combining the previously mentioned classical properties of fluorine with unique properties due to the presence of the proton. The difluoromethoxy moiety can indeed act as a hydrogen donor through weak hydrogen bonding interactions. Furthermore, this group has the ability to modulate the lipophilicity of molecules in accordance with their environment.<sup>6–8</sup> This is the result of a simple rotation of the O-CHF2 bond, allowing to change the overall dipole moment of the moiety. Besides, unlike Ar-OCF3 or Ar-OCH3, Ar-OCHF2 shows no preferential conformation of the -OCHF2 bond (whether in the arene plane or orthogonal to it). An increase of the binding

affinity to active sites might thus be induced by this adaptability. The Aryl-OCHF<sub>2</sub> moiety is already found in a few bioactive compounds, thus highlighting its key importance in modern fluorine chemistry: potent enzyme inhibitor<sup>9</sup> Roflumilast, anti-pump inhibitor Pantoprazole<sup>10</sup> (Protonix<sup>®</sup>), antimicrobial agents,<sup>11</sup> or anti-HIV agents.<sup>12</sup>

In view of these interesting properties of the -OCHF<sub>2</sub> moiety, we felt the urge to develop a new strategy for its introduction, especially since the methods allowing access to aliphatic  $F_2HCO$ - compounds are scarce.<sup>13–21</sup> As a complementary strategy with regard to the difluoromethylation of aliphatic alcohols, we chose to explore the development of a reactive  $F_2HCO$ -containing intermediate, which could be engaged in a broad array of reactions to afford a vast diversity of high value scaffolds.

Scheme 1. Reported syntheses and reactivities of fluorinated ketenimines

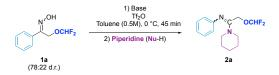


In sight of the previous research in our group on trifluoromethanesulfanylated ketenimines<sup>22</sup> and of the known wide reactivity of ketenimines in general,<sup>23–28</sup> we decided to investigate the use of F<sub>2</sub>HCO-bearing ketenimines as key intermediates for the synthesis of valuable motifs such as amidines, imidates as well as thioimidates. The interest of the obtained scaffolds is all the more important given the presence of these structures in biologically active molecules.<sup>29–31</sup> As a matter of fact, ketenimines bearing fluorinated substituents have been underinvestigated. Apart from F<sub>3</sub>CSsubstituted ketenimines, only bis(trifluoromethyl), trifluoromethyl and bis(difluoro) derivatives have been reported respectively by Knunyants<sup>32–38</sup> (1965), Katagiri (2009)<sup>39</sup> and Wang (2019)<sup>40</sup> (Scheme 1).

In this paper we report the *in situ* synthesis of various difluoromethoxylated ketenimines, followed by their use as general tools for the introduction of the emergent  $-OCHF_2$  moiety by submission to the nucleophilic addition of amines, thiols, as well as alcohols.

The postulated key  $F_2$ HCO-bearing ketenimine intermediate was generated *in situ* from the corresponding oxime probably through a Beckmann rearrangement. Unfortunately, unlike its trifluoromethanesulfanylated analogue<sup>22</sup>, the ketenimine intermediate could never be observed nor isolated, resulting only in the obtention of the corresponding amide upon capture of water. We subsequently decided to test the reactivity of this transient species with nucleophiles. Starting with the conditions used for the nucleophilic addition on trifluoromethanesulfanylated ketenimines —2,4,6-collidine (2.0 equiv.), Tf<sub>2</sub>O (1.0 equiv.) in toluene—,<sup>22</sup> various solvents, bases, as well as reactant stoichiometries were screened (**Table 1**). Piperidine was chosen as the nucleophile for the optimisation as it had proven to give the best results in the case of F<sub>3</sub>CS-bearing intermediates.

### Table 1. Optimization of the reaction conditions



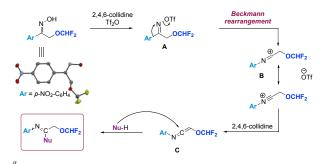
Entry	$Tf_2O$	NuH	Base	Yield <sup>a</sup>
	(equiv.)	(equiv.)	(2.1 equiv.)	(%)
1	1.0	1.0	2,4,6-	Traces
			collidine	
2	2.0	2.0	2,4,6-	14 (11)
			collidine	
3	2.0	2.0	2,4,6-	27 (21) <sup>b</sup>
			collidine	
4	1.5	1.5	2,4,6-	25 (20)
			collidine	
5	1.1	1.4	2,4,6-	90 (70)
			collidine	
6	1.0	1.1	2,4,6-	67 (55)
			collidine	
7	1.1	1.4	2,4,6-	50 (39)°
			collidine	
8	1.1	1.4	pyridine	Traces
9	1.1	1.4	2,6-lutidine	43 (34)
10	1.1	1.4	DIPEA	32 (25)

<sup>*a*</sup>All yields are isolated yields after purification *via* column chromatography, starting from the 78:22 mixture of diastereomeric oximes (0.5 mmol) **1a**, and recalculated from the amount of starting active diastereomer of **1a**; .in parentheses, uncorrected isolated yield (i.e. based on the starting mixture of isomers of the oxime). <sup>*b*</sup>Purified over basified silica. <sup>*c*</sup>THF was used as a solvent instead of toluene.

Regarding the stoichiometry of the different reactants involved in the reaction (Table 1, entries 1-6), it appeared that at least a small excess of triflic anhydride was necessary in order to ensure the complete conversion of the oxime. A slight excess of nucleophile compared to Tf<sub>2</sub>O was thus required in turn, to prevent the quenching of the nucleophile by excess Tf<sub>2</sub>O or TfOH. Similarly, 2.1 equivalents of the base were necessary to form the activated oxime A, then to deprotonate the nitrilium intermediate B involved in the Beckmann rearrangement in order to form the ketenimine C (see Scheme 2.).<sup>41–43</sup> It appeared that when THF was used as solvent instead of toluene, the yield of the reaction rapidly decreased from 90 to 50 % (Table 1, entry 7). Regarding the choice of the organic base, 2,4,6-collidine still gave the best results with the cleanest reaction mixture. Indeed, employing pyridine only resulted in the obtention of traces of product (entry 8), whereas 2,6-lutidine and DIPEA gave respectively 43% and 32% yield (entries 9 and 10) and tricky purifications. Moreover, in the case of nucleophilic addition of amines, the removal of the organic base from the reaction media was always challenging. Rewardingly, a simple washing with an aqueous solution of copper sulfate was found to be a convenient solution. The stereochemistry of the starting oxime is of key importance for this transformation. The reaction was usually performed using a 78:22 mixture of diastereoisomers of the oxime 1a.<sup>44</sup> Nevertheless, when performing the addition of a nucleophile on each of the isomers separately, only the major oxime yielded the expected product. These results are consistent with a Z configuration of the major diastereoisomer (i.e. with the aryl group being

located *trans* to the OH one), following the described stereospecificity of the Beckmann transformation<sup>45</sup> under classical conditions. This assignment is supported by the similarity with the Infra-Red Spectra of oximes in which the aromatic is *trans* to the -OH, as well as the higher NMR shifts of the major oxime<sup>46,47</sup> and finally by an X-Ray diffraction crystallographic structure of the nitrophenylsubstituted major isomer; accordingly, the mechanism discussed above was proposed (**Scheme 2**).

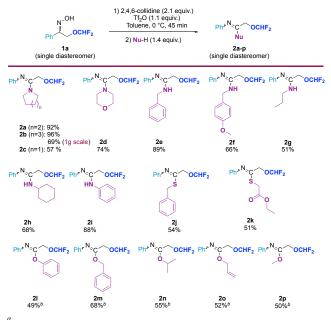
#### Scheme 2. Proposed mechanism<sup>a</sup>



<sup>a</sup> The crystallographic structure is registered under CCDC number 2201857, and is displayed with ellipsoids at the 50% probability level (see SI for details).

With the optimized conditions in hand, the nucleophilic behaviour of various secondary amines was tested yielding the corresponding amidines as single isomers in good to excellent yields (Scheme 3).48 Endocyclic aliphatic secondary amines with 5-7membered rings gave good yields of the desired amidines 2a-d, especially azepane which afforded the expected product with 96% yield (2b). Aryl-, benzyl- or alkyl-derived primary amines were also used as potent nucleophiles with slightly lower yields (2e-i, 51–89%), probably due to a lower nucleophilicity. Aliphatic npropylamine (2g) notably only gave the expected product with a yield of 51%. The reaction was also investigated using two thiols: benzyl mercaptan and mercaptoethyl acetate, yielding respectively 2j (54%) and 2k (51%). Surprisingly, despite the low reactivity of alcohols, their nucleophilic addition was also observed in moderate yields. As a reminder no such product had been obtained from the reaction with trifluoromethanesulfanylated ketenimines.<sup>22</sup> Besides, the use of alkoxides formed via prior deprotonation with NaH allowed us to increase these yields. After apparent degradation of these products into the corresponding amides during the aqueous work-up and over silica, we decided to directly purify the crude materials by column chromatography using basified silica gel, allowing reasonable yields (21-p, 49-68%).

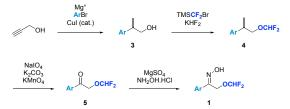
### Scheme 3. Scope for the addition of nucleophiles<sup>a</sup>



<sup>a</sup> All reactions were carried out on the pure major isomer of the oxime; all yields are isolated yields after work-up with sat. aqueous CuSO4 and purification via column chromatography, starting from the active diastereomer of the oxime only (0.5 mmol). <sup>b</sup> Alcohols were subjected to deprotonation by NaH (1.4 equiv.) in toluene before addition on the ketenimine intermediate. The crude was directly purified over basified silica gel.

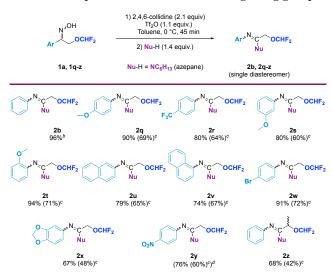
Moreover, a general route was developed to access the oximes starting from propargyl alcohol (See **Scheme 4**). The addition of a Grignard reagent leads to prop-2-en-1-ol **3**, which is then difluoromethylated with  $TMSCF_2Br$ . An oxidative cleavage of **4** leads to ketone **5**. The corresponding oxime is finally obtained from reaction with hydroxylamine.

Scheme 4. General route to access F2HCO-bearing oximes.



This allowed us to vary the aromatic moiety and thus to investigate its influence on the nucleophilic addition (See Scheme 5).48 As a matter of fact, by substituting the phenyl with either electronwithdrawing or electron-donating groups, no notable variation of the yield was observed, indicating that the Beckmann rearrangement does not seem to be influenced by the electronic character of the migrating group. Furthermore, the position of a given substituent, e.g. the methoxy group in 2q,s-t, does not seem to impact reactivity either. The reaction also tolerated well the presence of a bromine atom in the para position, with 91% yield of 2w, showing an interesting potential for post-functionalization via cross-coupling reactions for instance. The presence of a bulky aromatic group, such as naphthalene (2u, 2v) or 1,3-benzodioxole (2x), seemed to decrease slightly the yields of the reaction. In addition, the transformation on an α-substituted oxime proved efficient and yielded 2z in 68%.

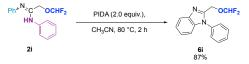
### Scheme 5. Scope for the variation of the migrating group<sup>a</sup>



<sup>a</sup> Unless otherwise stated, all compounds were isolated after work-up with sat. aqueous CuSO4 and purification via column chromatography, the yields are isolated yields after purification via column chromatography, starting from the mixture (d.r.=61:39 -90:10) of oximes (0.2-0.5 mmol), recalculated from the amount of starting active diastereomer of the oxime. <sup>b</sup> Starting from the pure active isomer of the oxime. <sup>c</sup> In parentheses, uncorrected yield based on the mixture of isomeric oximes. <sup>d</sup> Due to rapid degradation over silica, the given yields were determined by <sup>19</sup>F-NMR using  $\alpha, \alpha, \alpha$ -trifluorotoluene as an internal standard.

Furthermore, amidines being known to be suitable substrates for heterocycle synthesis,<sup>49</sup> we decided to investigate the versatility of our synthetized compounds. As a matter of fact, post-functionalisation of fully *N*-substituted amidines proved difficult, nevertheless the H-bearing ones offered more possibilities. In that perspective, **2i** was cyclized into **6i**—since benzimidazole is a structure of particular interest for medicinal chemistry—<sup>50-52</sup> by treatment with PIDA.<sup>53</sup> The product was obtained in 87% yield (**Scheme 6**).

## Scheme 6. Synthesis of benzimidazole 6i from amidine 2i



In conclusion, we have developed an efficient method to access valuable new difluoromethoxylated molecules *via* the addition of nucleophiles on  $F_2$ HCO-bearing ketenimines as intermediates. The transformation gave moderate to excellent yields with different types of nucleophiles such as amines, thiols and even alkoxides, which failed to produce the corresponding products in the case of the parent  $F_3$ CS-derived ketenimines. Besides, the migration of aryl groups, supposedly going through a Beckmann rearrangement, tolerated very well a variation of both the electrophilic and steric profile of the latter, enabling the access to functionalized molecules. The study of other versatile  $F_2$ HCO-bearing intermediates to access valuable difluoromethoxylated compounds is underway in our laboratory.

## ASSOCIATED CONTENT

### Data Availability Statement

The data underlying this study are available in the published article and its online supplementary material.

### **Supporting Information**

The Supporting Information is available free of charge on the ACS Publications website. Experimental procedures, characterization data, crystal data and NMR spectra for all new compounds.

## **AUTHOR INFORMATION**

## **Corresponding Authors**

\* frederic.leroux@unistra.fr; armen.panossian@unistra.fr

#### Notes

The authors declare no competing financial interests.

## ACKNOWLEDGMENT

We gratefully acknowledge the French Agence Nationale de la Recherche (ANR) (grant number ANR-20-CE07-0004, Ap-PET-I), the CNRS, the Université de Strasbourg, the Université Lyon 1 and CPE–Lyon for financial support. AL is much grateful to the French Ministry of Higher Education, Research and Innovation for funding. The French Fluorine Network (GIS-Fluor) is also acknowledged for its support.

## REFERENCES

- Inoue, M.; Sumii, Y.; Shibata, N. Contribution of Organofluorine Compounds to Pharmaceuticals. ACS Omega 2020, 5, 10633– 10640. https://doi.org/10.1021/acsomega.0c00830.
- (2) Ogawa, Y.; Tokunaga, E.; Kobayashi, O.; Hirai, K.; Shibata, N. Current Contributions of Organofluorine Compounds to the Agrochemical Industry. *iScience* 2020, 23, 101467. https://doi.org/10.1016/j.isci.2020.101467.
- (3) Johnson, B. M.; Shu, Y.-Z.; Zhuo, X.; Meanwell, N. A. Metabolic and Pharmaceutical Aspects of Fluorinated Compounds. J. Med. Chem. 2020, 63, 6315–6386. https://doi.org/10.1021/acs.jmedchem.9b01877.
- (4) Glyn, R. J.; Pattison, G. Effects of Replacing Oxygenated Functionality with Fluorine on Lipophilicity. J. Med. Chem. 2021, 64, 10246–10259. https://doi.org/10.1021/acs.jmedchem.1c00668.
- (5) D. Cahard, J. Ma (Eds.), Emerging Fluorinated Motifs: Synthesis, Properties, and Applications, *Wiley*, Germany, 2020.
- (6) Zafrani, Y.; Ye, D.; Gershonov, E.; Saphier, S. Difluoromethyl Bioisostere: Examining the "Lipophilic Hydrogen Bond Donor" Concept. J. Med. Chem. 2017, 60, 797-804. 10.1021/acs.jmedchem.6b01691.
- (7) Zafrani, Y.; Sod-Moriah, G.; Yeffet, D.; Berliner, A.; Amir, D.; Marciano, D.; Elias, S.; Katalan, S.; Ashkenazi, N.; Madmon, M.; Gershonov, E.; Saphier, S. CF<sub>2</sub>H, a Functional Group-Dependent Hydrogen-Bond Donor: Is It a More or Less Lipophilic Bioisostere of OH, SH, and CH<sub>3</sub>? *J. Med. Chem.* **2019**, *62*, 5628–5637. https://doi.org/10.1021/acs.jmedchem.9b00604.
- (8) Huchet, Q. A.; Trapp, N.; Kuhn, B.; Wagner, B.; Fischer, H.; Kratochwil, N. A.; Carreira, E. M.; Müller, K. Partially Fluorinated Alkoxy Groups – Conformational Adaptors to Changing Environments. J. Fluorine Chem. 2017, 198, 34–46. https://doi.org/10.1016/j.jfluchem.2017.02.003.
- (9) Chauret, N.; Guay, D.; Li, C.; Day, S.; Silva, J.; Blouin, M.; Ducharme, Y.; Yergey, J. A.; Nicoll-Griffith, D. A. Improving Metabolic Stability of Phosphodiesterase-4 Inhibitors Containing a Substituted Catechol: Prevention of Reactive Intermediate Formation and Covalent Binding. *Bioorganic Med. Chem. Lett.* **2002**, *12*, 2149–2152. https://doi.org/10.1016/S0960-894X(02)00349-9.
- (10) Cheer, S. M.; Prakash, A.; Faulds, D.; Lamb, H. M. Pantoprazole. Drugs 2003, 63, 101–132. https://doi.org/10.2165/00003495-200363010-00006.
- (11) Takahata, M.; Mitsuyama, J.; Yamashiro, Y.; Yonezawa, M.; Araki, H.; Todo, Y.; Minami, S.; Watanabe, Y.; Narita, H. In Vitro and In Vivo Antimicrobial Activities of T-3811ME, a Novel Des-F(6)-Quinolone. *Antimicrob. Agents Chemother.* **1999**, *43*, 1077–1084. https://doi.org/10.1128/AAC.43.5.1077.
- (12) Ohmine, T.; Katsube, T.; Tsuzaki, Y.; Kazui, M.; Kobayashi, N.; Komai, T.; Hagihara, M.; Nishigaki, T.; Iwamoto, A.; Kimura, T.; Kashiwase, H.; Yamashita, M. Anti-HIV-1 Activities and

Pharmacokinetics of New Arylpiperazinyl Fluoroquinolones. *Bioorganic Med. Chem. Lett.* **2002**, *12*, 739–742. https://doi.org/10.1016/S0960-894X(02)00003-3.

- (13) Loison, A.; Toulgoat, F.; Billard, T.; Hanquet, G.; Panossian, A.; Leroux, F. R. Recent Synthetic Methods towards the –OCHF<sub>2</sub> Moiety. *Tetrahedron* 2021, 99, 132458. https://doi.org/10.1016/j.tet.2021.132458.
- (14) Xie, Q.; Ni, C.; Zhang, R.; Li, L.; Rong, J.; Hu, J. Efficient Difluoromethylation of Alcohols Using TMSCF<sub>2</sub>Br as a Unique and Practical Difluorocarbene Reagent under Mild Conditions. *Angew. Chem. Int. Ed.* **2017**, *56*, 3206–3210. https://doi.org/10.1002/anie.201611823.
- (15) Zhang, R.; Ni, C.; Xie, Q.; Hu, J. Difluoromethylation of Alcohols with TMSCF<sub>2</sub>Br in Water: A New Insight into the Generation and Reactions of Difluorocarbene in a Two-Phase System. *Tetrahedron* **2020**, *76*, 131676. https://doi.org/10.1016/j.tet.2020.131676.
- (16) Chen, Q.-Y.; Wu, S.-W. A Simple Convenient Method for Preparation of Difluoromethyl Ethers Using Fluorosulfonyldifluoroacetic Acid as a Difluorocarbene Precursor. J. Fluorine Chem. 1989, 44, 433–440. https://doi.org/10.1016/S0022-1139(00)82808-0.
- (17) Levchenko, K.; Datsenko, O. P.; Serhiichuk, O.; Tolmachev, A.; Iaroshenko, V. O.; Mykhailiuk, P. K. Copper-Catalyzed O-Difluoromethylation of Functionalized Aliphatic Alcohols: Access to Complex Organic Molecules with an OCF<sub>2</sub>H Group. *J. Org. Chem.* **2016**, *81*, 5803–5813. https://doi.org/10.1021/acs.joc.6b00628.
- (18) Hagooly, Y.; Cohen, O.; Rozen, S. A General Route for Constructing Difluoromethyl Ethers. *Tetrahedron. Lett.* 2009, 50, 392–394. https://doi.org/10.1016/j.tetlet.2008.11.023.
- (19) Hagooly, Y.; Sasson, R.; Welch, M. J.; Rozen, S. Preparation of Alkyl and Aryl Chlorodifluoromethyl Ethers Using BrF<sub>3</sub>. Eur. J. Org. Chem. 2008, 2875–2880. https://doi.org/10.1002/ejoc.200800231.
- (20) Dolbier, W. R.; Wang, F.; Tang, X.; Thomoson, C. S.; Wang, L. Three Step Procedure for the Preparation of Aromatic and Aliphatic Difluoromethyl Ethers from Phenols and Alcohols Using a Chlorine/Fluorine Exchange Methodology. J. Fluorine Chem. 2014, 160, 72–76. https://doi.org/10.1016/j.jfluchem.2014.01.018.
- (21) Liu, G.-K.; Li, X.; Qin, W.-B.; Peng, X.-S.; Wong, H. N. C.; Zhang, L.; Zhang, X. Facile Difluoromethylation of Aliphatic Alcohols with an S-(Difluoro-Methyl)Sulfonium Salt: Reaction, Scope and Mechanistic Study. *Chem. Commun.* 2019, *55*, 7446–7449. https://doi.org/10.1039/C9CC03487K.
- (22) Guérin, T.; Pikun, N. V.; Morioka, R.; Panossian, A.; Hanquet, G.; Leroux, F. R. Synthesis and Use of Trifluoromethylthiolated Ketenimines. *Chem. Eur. J.* **2020**, 26, 14852-14855. https://doi.org/10.1002/chem.202002723.
- (23) Krow, G. R. Synthesis and Reactions of Ketenimines. Angew. Chem. Int. Ed. 1971, 10, 435–449. https://doi.org/10.1002/anie.197104351.
- (24) Lu, P.; Wang, Y. The Thriving Chemistry of Ketenimines. Chem. Soc. Rev. 2012, 41, 5687-5705. https://doi.org/10.1039/c2cs35159e.
- (25) Lu, P.; Wang, Y. Strategies for Heterocyclic Synthesis via Cascade Reactions Based on Ketenimines. *Synlett* 2010, 165–173. https://doi.org/10.1055/s-0029-1218558.
- (26) Alajarin, M.; Marin-Luna, M.; Vidal, A. Recent Highlights in Ketenimine Chemistry. *Eur. J. Org. Chem.* 2012, 5637–5653. https://doi.org/10.1002/ejoc.201200383.
- (27) Allen, A. D.; Tidwell, T. T. Ketenes and Other Cumulenes as Reactive Intermediates. *Chem. Rev.* 2013, 113, 7287–7342. https://doi.org/10.1021/cr3005263.
- (28) Dodd, R. H.; Cariou, K. Ketenimines Generated from Ynamides: Versatile Building Blocks for Nitrogen-Containing Scaffolds. *Chem. Eur. J.* 2018, 24, 2297–2304. https://doi.org/10.1002/chem.201704689.
- (29) Bundgaard, H.; Larsen, J. D. N-Sulfonyl Imidates as a Novel Prodrug Form for an Ester Function or a Sulfonamide Group. J. Med. Chem. 1988, 31, 2066–2069. https://doi.org/10.1021/jm00119a002.
- (30) Delprino, L.; Giacomotti, M.; Dosio, F.; Brusa, P.; Ceruti, M.; Grosa, G.; Cattel, L. Toxin-Targeted Design for Anticancer Therapy. I: Synthesis and Biological Evaluation of New Thioimidate Heterobifunctional Reagents. J. Pharm. Sci. 1993, 82, 506–512. https://doi.org/10.1002/jps.2600820515.

- (31) Ellis, G. P., Luscombe, D. K (Eds.) 5 Amidines and Guanidines in Medicinal Chemistry. In *Progress in Medicinal Chemistry; Elsevier* 1993. https://doi.org/10.1016/S0079-6468(08)70378-3.
- (32) Gambaryan, N. P.; Rokhlin, E. M.; Zeifman, Yu. V.; Knunyants, I. L. Bis(Trifluoromethyl)Ketene Anil. *Russ. Chem. Bull.* 1965, 14, 731–732. https://doi.org/10.1007/BF00846744.
- (33) Knunyants, I. L.; Zeifman, Yu. V.; Lushnikova, T. V.; Rokhlin, E. M.; Abduganiev, Yo. G.; Utebaev, U. Dehydrofluorination with Triethylamine-Boron Trifluoride Adduct. New Synthesis of Per-fluoromethacrylic Acid Derivatives and Related Compounds. J. Fluorine Chem. 1975, 6, 227–240. https://doi.org/10.1016/S0022-1139(00)83002-X.
- (34) Del'tsova, D. P.; Gambaryan, N. P. Fluorinated Heterocumulenes. *Russ. Chem. Bull.* 1976, 25, 837–840. https://doi.org/10.1007/BF00922392.
- (35) Del'tsova, D. P.; Gambaryan, N. P. Fluoro-Containing Heterocumulenes. *Russ. Chem. Bull.* **1973**, *22*, 2500–2504. https://doi.org/10.1007/BF00926404.
- (36) Simonyan, L. A.; Safronova, Z. V.; Gambaryan, N. P.; Antipin, M. Yu.; Struchkov, Yu. T. Fluoro-Containing Heterocumulenes. *Russ. Chem. Bull.* **1980**, *29*, 272–277. https://doi.org/10.1007/BF00961761.
- (37) Gambaryan, N. P.; Avetisyan, É. A. Fluorine-Containing Heterocumulenes. *Russ. Chem. Bull.* 1976, 25, 337–342. https://doi.org/10.1007/BF00922470.
- (38) Shapiro, A. B.; Del'tsova, D. P.; Kokorin, A. I.; Rozantsev, E. G. Synthesis and properties of paramagnetic bis(trifluoromethyl)ketenimine and its cyclodimer. *Izvestiya Akademii Nauk SSSR*, *Seriya Khimicheskaya* 1980, , 413–416.
- (39) Katagiri, T.; Handa, M.; Asano, H.; Asanuma, T.; Mori, T.; Jukurogi, T.; Uneyama, K. Preparations and Reactions of 2-Trifluoromethylketenimines. J. Fluorine Chem. 2009, 130, 714–717. https://doi.org/10.1016/j.jfluchem.2009.05.020.
- (40) Zhang, R.; Zhang, Z.; Zhou, Q.; Yu, L.; Wang, J. The Generation of Difluoroketenimine and Its Application in the Synthesis of α,A-Difluoro-β-amino Amides. *Angew. Chem. Int. Ed.* **2019**, *58*, 5744– 5748. https://doi.org/10.1002/anie.201901591.
- (41) De Luca, L.; Giacomelli, G.; Porcheddu, A. Beckmann Rearrangement of Oximes under Very Mild Conditions. J. Org. Chem. 2002, 67, 6272–6274. https://doi.org/10.1021/jo025960d.
- Yu, M.; Zhang, Q.; Wang, J.; Huang, P.; Yan, P.; Zhang, R.; Dong, D. Triflic Anhydride-Mediated Beckmann Rearrangement Reaction of β-Oximyl Amides: Access to 5-Iminooxazolines. *J. Chem. Sci.* 2016, *128*, 951–956. https://doi.org/10.1007/s12039-016-1085-1.
- (43) Campbell, J. B.; Davenport, T. V. Synthesis of Anthranilonitriles by Fragmentation of Isatin Oxime Triflates. *Synth. Commun.* 1989, 19, 2255–2263. https://doi.org/10.1080/00397918908052624.
- (44) No isomerization of the mixture towards an enrichment in the major oxime (presumably Z) could be achieved under heating or acidic conditions. Nevertheless, in the presence of silica in CHCl<sub>3</sub>, the pure minor oxime (presumably E) could be isomerized until reaching a 78:22 ratio in favor of the major isomer (presumably Z).
- (45) R. E. Gawley, in: Organic Reactions, Wiley, USA, 1988, 1–420. https://doi.org/10.1002/0471264180.or035.01.
- (46) A. M. Beauchemin, J. Moran, M.-E. Lebrun, C. Séguin, E. Dimitrijevic, L. Zhang, S. I. Gorelsky, Intermolecular Cope-Type Hydroamination of Alkenes and Alkynes. *Angew. Chem. Int. Ed.* 2008, 47, 1410–1413.
- (47) Loy, N. S. Y.; Choi, S.; Kim, S.; Park, C.-M. The Synthesis of Pyrroles and Oxazoles Based on Gold α-Imino Carbene Complexes. *Chem. Commun.* **2016**, *52*, 7336–7339. https://doi.org/10.1039/C6CC01742H.
- (48) In all the cases, the product (amidine, thioimidate, imidate) was obtained as a single diastereoisomer. We were unable to ascertain its configuration as no crystal could be obtained despite our efforts, however in analogy with the -SCF<sub>3</sub> derivatives, we assumed the aryl to be *trans* to the added nucleophile.
- (49) Aly, A.; Brïose, S.; Gomaa M. A.-M. Amidines: their synthesis, reactivity, and applications in heterocyclic synthesis. *Arkivoc* 2018, 6, 85–138. https://doi.org/10.24820/ark.5550190.p010.607.
- (50) Yogita, B., Silakari. O. The Therapeutic Journey of Benzimidazoles: A Review. *Bioorg. Med. Chem.* 2012, 20, 6208–6236. https://doi.org/10.1016/j.bmc.2012.09.013.
- (51) Rangappa K.; Hiremathad, S. A.; Budagumpi, S.; Mallanna Nagaraja B. Comprehensive Review in Current Developments of

Benzimidazole-Based Medicinal Chemistry. *Chem. Biol. Drug Des.* **2015**, *86*, 19–65. https://doi.org/10.1111/cbdd.12462.

- (52) Mahesh, V. S.; Bhoi, M. J.; Rathwa, S. K.; Jethava, D. J; Acharya, P. T.; Patel, D. B.;Patel. H. D. Benzimidazole: A Milestone in the Field of Medicinal Chemistry. *Mini-Rev. Med. Chem.* 2020, 20, 532–565. https://doi.org/10.2174/1389557519666191122125453.
- (53) Zhongzhi, Z.; Cen, J.; Tang X.; Li, J.; Wu W; Jiang, H. Access to Amidines and Arylbenzimidazoles: Zinc-Promoted Rearrangement of Oxime Acetates. *Adv. Synth. Catal.* **2018**, *360*, 2020–2031. https://doi.org/10.1002/adsc.201701490.