

# A methodology to develop simplified kinetic schemes for detonation simulations

Fernando Veiga-Lopez, Ashwin Chinnayya, J. Melguizo-Gavilanes

## ▶ To cite this version:

Fernando Veiga-Lopez, Ashwin Chinnayya, J. Melguizo-Gavilanes. A methodology to develop simplified kinetic schemes for detonation simulations. 28th International Colloquium on the Dynamics of Explosions and Reactive Systems, Jun 2022, Napoli, Italy. hal-03828292

HAL Id: hal-03828292

https://hal.science/hal-03828292

Submitted on 25 Oct 2022

**HAL** is a multi-disciplinary open access archive for the deposit and dissemination of scientific research documents, whether they are published or not. The documents may come from teaching and research institutions in France or abroad, or from public or private research centers.

L'archive ouverte pluridisciplinaire **HAL**, est destinée au dépôt et à la diffusion de documents scientifiques de niveau recherche, publiés ou non, émanant des établissements d'enseignement et de recherche français ou étrangers, des laboratoires publics ou privés.

28<sup>th</sup>ICDERS June 19<sup>th</sup>-24<sup>th</sup>, 2022 Naples, Italy

# A methodology to develop simplified kinetic schemes for detonation simulations

F. Veiga-Lopez, A. Chinnayya, J. Melguizo-Gavilanes Institut Pprime, UPR 3346 CNRS, ISAE–ENSMA 86961 Futuroscope-Chasseneuil Cedex, France

#### 1 Introduction

One of the main challenges in combustion modeling is the integration of the chemistry. For illustrative purposes, a detailed mechanism for a typical hydrocarbon fuel used in transportation may include hundreds of species and thousands of reactions [1]. Significant efforts have been made to develop reduction techniques aiming to keep their predictive capabilities intact while minimizing the number of species transported such as quasi-steady state, directed graph, manifold and genetic algorithms methods [2–4] or simpler systematic approaches based on error metrics [5]. The turbulent combustion community has spearheaded most of these efforts likely driven by industrial needs [6,7], both in stationary and mobile energy conversion systems, so that more fuel efficient and less polluting alternatives can be devised.

The detonation community has lacked such drivers and has been satisfied with a mostly qualitative understanding of the phenomenon given by the simplest descriptions of the chemistry; this is due in part to the very stringent resolution requirements to adequately resolve multidimensional detonation fronts. In actuality, when predictions are needed for limiting behaviors (i.e., detonability limits, detonation initiation/diffraction and quenching) experimental databases continue to be the most reliable source [8], although some success has been achieved recently when coupling inviscid hydrodynamic solvers with  $H_2$ - $O_2$  detailed kinetics (9 species/21 reactions) [9, 10].

Integrating more complex fuels remains prohibitively expensive, hence, a good compromise would be to develop simplified kinetic schemes (extensions to the one-step model) that are capable of reproducing quantitatively the limiting behaviors mentioned above. Some past and recent efforts on simplified modeling for detonation applications include two- to five-step schemes developed with varying degrees of sophistication [11–14]. One common feature present in detonation initiation, propagation and diffraction is that their fronts are observed to be curved. Conventional fitting procedures, however, rely on using the laminar planar ZND structure hoping to reproduce the complex thermodynamic changes and associated chemical rates in the induction zone of multidimensional detonations. As it will be discussed below, kinetic schemes fitted in such a way (or variations thereof such as targeting constant volume induction times over a temperature

and pressure range of interest) not only fail at predicting the minimum reactive layer height for detonation propagation under yielding confinement [9] but also at capturing the simplest extension to the ZND model, i.e., slightly-curved/quasi-steady detonation waves, the so called  $D - \kappa$  curves.

It is only natural to expect that fitting the rates of simplified schemes to capture the critical curvatures predicted by detailed mechanisms would result in simplified kinetics that reproduce more closely the expected chemical rates in the reaction zone at sub- $D_{CJ}$  conditions. Next, we present a methodology in which  $D - \kappa$  curves obtained with detailed kinetics are used as the fitting target.

### 2 Physical model

#### 2.1 Governing equations

The flow is described by the compressible reactive Euler equations including curvature losses.

$$\begin{split} \frac{\mathrm{d}\rho}{\mathrm{d}t} &= -\rho \frac{(\dot{\sigma} - w(1-\eta)\alpha)}{\eta}, \\ \frac{\mathrm{d}w}{\mathrm{d}t} &= w \frac{(\dot{\sigma} - w\alpha)}{\eta}, \\ \frac{\mathrm{d}p}{\mathrm{d}t} &= -\rho w^2 \frac{(\dot{\sigma} - w\alpha)}{\eta}, \\ \frac{\mathrm{d}Y_k}{\mathrm{d}t} &= \frac{W_k \dot{\omega}_k}{\rho}, \quad (k=1,...,N) \end{split} \qquad \dot{\sigma} &= \sum_{k=1}^N \left(\frac{\overline{W}}{W_k} - \frac{h_k}{c_p T}\right) \frac{\mathrm{d}Y_k}{\mathrm{d}t}, \\ \alpha &= \frac{1}{A} \frac{\mathrm{d}A}{\mathrm{d}x} = \kappa \left(\frac{D}{w} - 1\right). \end{split}$$

where,  $\rho$ , w, p, and t are the mixture density, axial velocity in the wave-attached frame, pressure, and time, respectively. The mass fraction, molecular weight and net production/consumption rate per unit mass of species k are given by  $Y_k$ ,  $W_k$  and  $\dot{\omega}_k$ . Here  $\eta=1-M^2$  is the sonic parameter and  $M=w/a_f$  is the Mach number relative to the leading shock computed using the frozen speed of sound,  $a_f$ .  $\dot{\sigma}$  is the thermicity,  $\alpha$  the axial area change,  $\overline{W}$  is the mean molar mass of the mixture,  $c_p$  the mixture specific heat at constant pressure, and  $h_k$  is the specific enthalpy of species k. Finally,  $\kappa$  is the curvature of the wave front given by  $2/R_c$  for spherical waves, and  $1/R_c$  for cylindrical waves with  $R_c$  being the local radius of curvature; see [15] for additional details. It can be readily shown that setting  $\alpha=0$  reverts the formulation to the ideal case included in Browne et al. [16]. The implementation in the Shock and Detonation Toolbox (SDT) [16] only entails adding the terms containing  $\alpha$ , making it rather straight forward, and most importantly, allowing us to investigate arbitrary chemical mechanisms written in Cantera format [17] (i.e., .cti files).

#### 2.2 Chemical modeling

The chemistry is modeled using the same strategy presented in Taileb et al. [9], namely, chemical schemes of increasing complexity (single-step, three-step chain-branching and detailed kinetics [18]). For completeness, we briefly describe the most salient features and assumptions made in the simplified schemes. In the single-step model, the fuel, F, is directly converted into products following a single irreversible Arrhenius

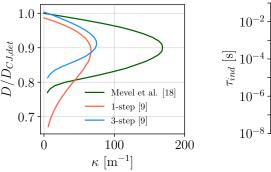
reaction,  $F \to P$ , occurring at a rate  $k = A_s \exp(-E_a/R_uT)$ . In the three-step chain-branching model, we account for *initiation*, *branching* and *termination* steps that mimic, respectively, the initial thermally neutral decomposition of the fuel (F) to produce active radicals (Y) at rate  $k_I$ , the subsequent abrupt increase of the radical pool at rate  $k_B$ , and their final conversion into products (P) at rate  $k_T$  accompanied by heat release.

$$\begin{array}{ll} \underline{\text{Initiation:}} & F \xrightarrow{k_I} Y, & k_I = k_C \exp \left[ \frac{E_I}{R_u} \left( \frac{1}{T_I} - \frac{1}{T} \right) \right] \\ \underline{\text{Branching:}} & F + Y \xrightarrow{k_B} 2Y, & k_B = k_C \exp \left[ \frac{E_B}{R_u} \left( \frac{1}{T_B} - \frac{1}{T} \right) \right] \\ \underline{\text{Termination:}} & Y \xrightarrow{k_T} P, & k_T = k_C \end{array}$$

The additional degrees of freedom in the latter model (i.e., initiation/branching activation energies and cross-over temperatures) allows for increased flexibility to reproduce more complex chemical behaviors. Finally, the reactive mixture is assumed to have a constant mean molar mass,  $\overline{W}$ , and ratio of specific heats,  $\gamma = c_p/c_v$ , when modeled with the simplified schemes; see [9] for further details.

#### 3 $D - \kappa$ curves

Figure 1 (left) shows the  $D-\kappa$  curves obtained for a stoichiometric  $H_2$ - $O_2$  mixture at ambient pressure and temperature using the chemical models described above, and the same kinetic parameters as in Taileb et al. [9]:  $A_s=1.1\times 10^9~{\rm s}^{-1}$ , and  $E_a/R_u=11277~{\rm K}$ , for single step; and  $k_C=2\times 10^7~{\rm s}^{-1}$ ,  $E_I/R_u=25000~{\rm K}$ ,  $E_B/R_u=9300~{\rm K}$ ,  $T_I=2431~{\rm K}$ ,  $T_B=1430~{\rm K}$ , for three-step chain-branching chemistry. The mixture is characterized by  $\gamma$  and the total heat release, Q, whose values are given in Table 1.



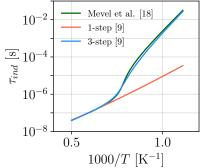


Figure 1:  $D - \kappa$  curves (left) and constant volume induction times,  $\tau_{\rm ind}$  (right) at  $\rho_{\rm vN}$  obtained with detailed kinetics [18] and simplified kinetics.  $D_{\rm CJ,\,det}$  is the steady propagation velocity computed with detailed chemistry. Conditions: stoichiometric H<sub>2</sub>-O<sub>2</sub> at  $p_0 = 100$  KPa and  $T_0 = 300$  K.

Figure 1 clearly shows that simplified mechanisms fitted to reproduce the constant volume induction times of detailed kinetics, as was done in [9], yield significantly different turning points (i.e.,  $\kappa_{\rm crit}$ ). More interesting is the fact that the  $\kappa_{\rm crit}$  obtained ( $\kappa_{\rm crit, 1-step}=67.4~{\rm m}^{-1}$ ;  $\kappa_{\rm crit, 3-step}=74.8~{\rm m}^{-1}$ ;  $\kappa_{\rm crit, det}=168.5~{\rm m}^{-1}$ ) follows the same trend as that of the 2-D simulations of Taileb et al. [9] where the critical reactive layer heights,  $h_{\rm crit}$ , for detonation propagation under yielding confinement were determined; a higher critical front curvature yields a lower  $h_{\rm crit}$ . To compare with their results we use a crude estimate for the curvature

Table 1: Detonation and thermodynamic properties for a stoichiometric  $H_2$ - $O_2$  mixture for all chemical models used. The pre-exponential factors for simplified kinetics are also shown. Initial conditions:  $p_0 = 100 \text{ kPa}$  and  $T_0 = 300 \text{ K}$ .

	$D_{ m CJ}$ [m/s]	$T_{ m vN}$ [K]	$\gamma (0 - vN - CJ)$	Q [MJ/kg]	$A_s; k_C [s^{-1}]$	$l_{\mathrm{ind}}$ [ $\mu$ m]
Mevel et al. [18]	2839.9	1768.7	1.4 - 1.315 - 1.218	-	-	41
1-step [9]	2801.5	1674.8	1.33	4.800	$6.0 \times 10^{9}$	87.9
New 1-step	2836.9	1769.5	1.35	4.606	$1.08 \times 10^{10}$	36.2
3-steps [9]	2850.4	1723.7	1.33	4.990	$2.0 \times 10^{7}$	46.8
New 3-steps	2836.2	1768.7	1.35	4.613	$4.0 \times 10^{7}$	21.4

defined as  $\kappa_{\rm eq} \propto 1/h_{\rm crit}$ :  $\kappa_{\rm eq, 1-step} = 41.7~{\rm m}^{-1}$ ;  $\kappa_{\rm eq, 3-step} = 50.0~{\rm m}^{-1}~\kappa_{\rm eq, detailed} = 166.7~{\rm m}^{-1}$ . Note that in both cases,  $\kappa_{\rm 1-Step} < \kappa_{\rm 3-step} \ll \kappa_{\rm Detailed}$ . This last observation may imply that using  $\kappa_{\rm crit}$  as a fitting target for the development of simplified schemes could yield improved predictive capabilities in multidimensional simulations.

#### 4 Fitting methodology

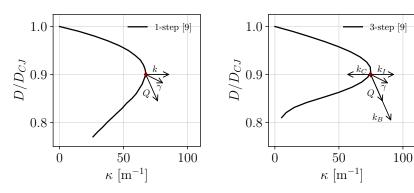
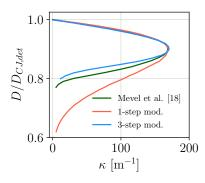


Figure 2: Influence of the thermodynamic and kinetic parameters on the calculated  $D - \kappa$  curves for single-step (left) and three-step chain-branching kinetics (right). The size of the arrows indicates how sensitive the curve is to changes in each parameter.

Figure 2 shows the effect of varying the thermodynamic and kinetic parameters of the simplified schemes on the resulting  $D-\kappa$  curves. The size of the arrows indicates how sensitive the curve is to changes in each parameter. For the modified mechanisms we chose to improve our initial conditions by matching as best as possible the steady detonation velocity,  $D_{\rm CJ}$ , and von Neumman temperature,  $T_{\rm vN}$ , computed with detailed kinetics. This entailed finding the best combination of Q and  $\gamma$  while ensuring that we were able to capture the proper velocity deficits for increasing  $\kappa$ , as well as the curve's turning point,  $\kappa_{\rm crit}$ .

The parameters found after the fitting exercise are included in Table 1, and the updated  $D - \kappa$  curves are shown in Fig. 3-left. Note that only  $A_s$  and  $k_C$  were modified and the initiation/branching activation energies and cross over temperatures were left unchanged. In agreement with the large activation energy asymptotics in [15]: (i) given fixed thermodynamic conditions and  $E_a/R_u$ , higher k results in larger  $\kappa_{\rm crit}$ 

values; (ii) an increase in  $T_{\rm vN}$ , given by the new thermodynamics (i.e., Q and  $\gamma$ ), yields a decrease in  $D(\kappa_{\rm crit})$  and an increment in  $\kappa_{\rm crit}$ . While both simplified schemes reproduce quite well the expected behavior for  $D/D_{\rm CJ,\,det} > D/D_{\rm CJ,\,det}(\kappa_{\rm crit})$  significant deviations are present for larger deficits. The differences in the computed values of  $\kappa$  using detailed/three-step chain-branching kinetics when compared with those of single-step for  $D/D_{\rm CJ,\,det} < 0.9$  are a consequence of the known inability of the single step model to adequately reproduce the  $H_2$ - $O_2$  ignition delay times at post-shock temperatures below the chain-branching cross-over temperature (see Fig. 3- right). Nonetheless, we speculate that this may not be a first order effect for accurately predicting  $h_{\rm crit}$  in multidimensional simulations; capturing  $\kappa_{\rm crit}$  may suffice.



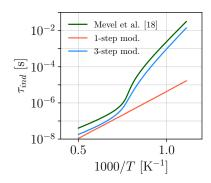


Figure 3:  $D-\kappa$  curves (left), and constant volume induction times,  $\tau_{\rm ind}$  (right) at  $\rho_{\rm vN}$  obtained with the modified simplified schemes compared with detailed kinetics results. Conditions: stoichiometric H<sub>2</sub>-O<sub>2</sub> at  $p_0=100$  KPa and  $T_0=300$  K.

#### 5 Conclusion

A methodology to develop simplified kinetic schemes was presented in which  $D - \kappa$  curves obtained with detailed kinetics are used as the fitting target, aiming to capture the turning point of the curve,  $\kappa_{\rm crit}$ . The updated schemes developed here are currently being used to determine  $h_{\rm crit}$  using the same configuration of Taileb et al. [9] to test whether our hypothesis is valid. We will report our findings at the meeting.

#### Acknowledgements

Financial support from the Agence Nationale de la Recherche Program JCJC (FASTD ANR-20-CE05-0011-01) is gratefully acknowledged. This work was supported by the CPER FEDER Project of Région Nouvelle Aquitaine. FVL also acknowledges the support from Agencia Estatal de Investigación of Spain under grant PID2019-108592RB-C41.

#### References

[1] H. Wang, E. Dames, B. Sirjean, D. Sheen, R. Tangko, A. Violi, J. Lai, F. Egolfopoulos, D. Davidson, R. Hanson *et al.*, "A high-temperature chemical kinetic model of n-alkane (up to n-dodecane), cyclohexane, and methyl-, ethyl-, n-propyl and n-butyl-cyclohexane oxidation at high temperatures," *JetSurF version*, vol. 2, no. 2, p. 19, 2010.

- [2] J. Van Oijen, F. Lammers, and L. De Goey, "Modeling of complex premixed burner systems by using flamelet-generated manifolds," *Combustion and Flame*, vol. 127, no. 3, pp. 2124–2134, 2001.
- [3] P. Pepiot and H. Pitsch, "Systematic reduction of large chemical mechanisms," in 4th joint meeting of the US Sections of the Combustion Institute, Philadelphia, PA, 2005, pp. 324–330.
- [4] J. J. Hernández, R. Ballesteros, and J. Sanz-Argent, "Reduction of kinetic mechanisms for fuel oxidation through genetic algorithms," *Mathematical and Computer Modelling*, vol. 52, no. 7-8, pp. 1185–1193, 2010.
- [5] S. Coronel, J. Melguizo-Gavilanes, D. Davidenko, R. Mével, and J. Shepherd, "Reduction methodology for detailed kinetic mechanisms: application to n-hexane-air hot surface ignition," in *Asia Pacific Combustion Conference*, vol. 11, 2017.
- [6] A. Felden, L. Esclapez, E. Riber, B. Cuenot, and H. Wang, "Including real fuel chemistry in les of turbulent spray combustion," *Combustion and Flame*, vol. 193, pp. 397–416, 2018.
- [7] W. Zheng, C. Kaplan, R. Houim, and E. Oran, "Flame acceleration and transition to detonation: Effects of a composition gradient in a mixture of methane and air," *Proceedings of the Combustion Institute*, vol. 37, no. 3, pp. 3521–3528, 2019.
- [8] M. Kaneshige and J. E. Shepherd, "Detonation database," 1997.
- [9] S. Taileb, J. Melguizo-Gavilanes, and A. Chinnayya, "Influence of the chemical modeling on the quenching limits of gaseous detonation waves confined by an inert layer," *Combustion and Flame*, vol. 218, pp. 247–259, 2020.
- [10] J. Melguizo-Gavilanes, V. Rodriguez, P. Vidal, and R. Zitoun, "Dynamics of detonation transmission and propagation in a curved chamber: a numerical and experimental analysis," *Combustion and Flame*, vol. 223, pp. 460–473, 2021.
- [11] B. Varatharajan, M. Petrova, F. Williams, and V. Tangirala, "Two-step chemical-kinetic descriptions for hydrocarbon–oxygen-diluent ignition and detonation applications," *Proceedings of the Combustion Institute*, vol. 30, no. 2, pp. 1869–1877, 2005.
- [12] M. Short and J. J. Quirk, "On the nonlinear stability and detonability limit of a detonation wave for a model three-step chain-branching reaction," *Journal of Fluid Mechanics*, vol. 339, pp. 89–119, 1997.
- [13] Z. Liang and L. Bauwens, "Cell structure and stability of detonations with a pressure-dependent chain-branching reaction rate model," *Combustion Theory and Modelling*, vol. 9, no. 1, pp. 93–112, 2005.
- [14] Z. Liang, S. Browne, R. Deiterding, and J. Shepherd, "Detonation front structure and the competition for radicals," *Proceedings of the Combustion Institute*, vol. 31, no. 2, pp. 2445–2453, 2007.
- [15] R. Klein, J. C. Krok, and J. Shepherd, "Curved quasi-steady detonations: Asymptotic analysis and detailed chemical kinetics," 1995.
- [16] S. Browne, J. Ziegler, and J. Shepherd, "Numerical solution methods for shock and detonation jump conditions," *GALCIT report FM2006*, p. 90, 2008.
- [17] D. G. Goodwin, R. L. Speth, H. K. Moffat, and B. W. Weber, "Cantera: An object-oriented soft-ware toolkit for chemical kinetics, thermodynamics, and transport processes," https://www.cantera.org, 2021, version 2.5.1.
- [18] R. Mével, J. Sabard, J. Lei, and N. Chaumeix, "Fundamental combustion properties of oxygen enriched hydrogen/air mixtures relevant to safety analysis: Experimental and simulation study," *International Journal of Hydrogen Energy*, vol. 41, no. 16, pp. 6905–6916, 2016.