

Impact of crossflow microfiltration on aroma and sensory profiles of a potential functional citrus-based food

Imane Hammad, Manuel Dornier, Marc Lebrun, Isabelle Maraval, Patrick Poucheret, Claudie Dhuique-Mayer

► To cite this version:

Imane Hammad, Manuel Dornier, Marc Lebrun, Isabelle Maraval, Patrick Poucheret, et al.. Impact of crossflow microfiltration on aroma and sensory profiles of a potential functional citrus-based food. Journal of the Science of Food and Agriculture, 2022, 102 (13), pp.5768-5777. 10.1002/jsfa.11926 . hal-03816518

HAL Id: hal-03816518 https://hal.science/hal-03816518

Submitted on 9 Feb 2023

HAL is a multi-disciplinary open access archive for the deposit and dissemination of scientific research documents, whether they are published or not. The documents may come from teaching and research institutions in France or abroad, or from public or private research centers. L'archive ouverte pluridisciplinaire **HAL**, est destinée au dépôt et à la diffusion de documents scientifiques de niveau recherche, publiés ou non, émanant des établissements d'enseignement et de recherche français ou étrangers, des laboratoires publics ou privés.

1	Impact of crossflow microfiltration on aroma and sensory profiles of a potential
2	functional citrus-based food
3	
4	Imane Hammad ¹ , Manuel Dornier ^{1*} , Marc Lebrun ^{1,2} , Isabelle Maraval ^{1,2} ,
5	Patrick Poucheret ¹ , Claudie Dhuique-Mayer ^{1,2}
6 7 8 9	¹ QualiSud, Univ Montpellier, Avignon Univ, Cirad, Institut Agro, Univ La Réunion, Montpellier, France ² CIRAD, UMR QualiSud, F-34398 Montpellier, France
10	
11	*Corresponding author: <manuel.dornier@supagro.fr></manuel.dornier@supagro.fr>

12 Declaration of conflict of interest: none

13 Abstract

BACKGROUND - Citrus juices can be cold-concentrated by crossflow microfiltration (CMF) 14 15 in order to obtain functional foods enriched in carotenoids, flavonoids and pectins. The work aimed to characterize the organoleptic quality of this type of micronutrient-dense foods through 16 their aroma profile and sensory analysis. Two citrus concentrates with and without a 17 diafiltration step were compared. RESULTS - Both citrus products were very different linked 18 to aroma compound, sugar and organic acid contents. Due to its sugar/acidity balance and its 19 better aromatic profile responsible for the citrus-floral flavor, the concentrate without 20 diafiltration was preferred by the sensory panel. Thanks to a simple transfer model, we showed 21 that retention of volatiles clearly varied from an aroma compound to another. The terpene 22 23 hydrocarbons were the most retained by the membrane during CMF probably because they were strongly associated to insoluble solids by adsorption. CONCLUSION - Even the process 24 25 modified their organoleptic profiles, both citrus-based products were well rated and can be consumed directly as pleasant functional drinks. 26

27

28 Keywords

29 Citrus aroma, membrane technology, carotenoid concentrate, volatile compounds, sensory30 analysis.

31 **1. Introduction**

Citrus fruit juices and derived products are widely consumed in the world and are considered 32 33 as micronutrient-dense food with attractive taste and aroma. Their nutritional benefits are mainly attributed to vitamins (C, B, pro-A), dietary fibers (pectins), minerals as well as 34 phytomicronutrients such as carotenoids and polyphenols¹. Recently, different studies showed 35 that some fruit juices could be cold-treated by crossflow microfiltration (CMF) in order to 36 enhance their nutritional quality ^{2–4}. Indeed, this process allowed fruit juices to be enriched up 37 to around 10-fold in carotenoids, some flavonoids and pectins. CMF can be carried out at low 38 temperature. It allows the organoleptic quality and the nutritional potential of the juice to be 39 preserved while consuming less energy ^{5,6}. 40

41

Bioactive insoluble compounds such as carotenoids, some flavonoids or pectins are retained by 42 the porous CMF membranes. Moreover, solutes can be removed by addition of a diafiltration 43 step to modulate sugar content making the potential functional citrus-based food healthier. The 44 interest of these "citrus concentrates" was evaluated mainly through their nutritional quality. 45 46 The carotenoid bioaccessibility and uptake by intestinal cells of a clementine concentrate have already been reported by Gence et al. (2018)⁷. Overall results indicated that citrus concentrates 47 obtained from industrial flash-pasteurized juices contained more bioaccessible carotenoids. 48 49 Other formulated citrus juices were concentrated in order to optimize carotenoid/flavonoid profiles ^{8,9}. Finally, a functional citrus based-food elaborated with *Citrus clementina* juice was 50 tested *in vivo* and its consumption was shown to prevent metabolic syndrome/diabetes type 2 51 52 in rats ¹⁰. So, the concentrates obtained by CMF can be considered as potential new functional foods. They could meet consumer demands for food offering health benefits and provide an 53 alternative to regular citrus juice consumption. 54

These functional citrus based-foods had a similar texture to marmalade or coulis and so could be consumed directly as a healthy product. The majority of citrus fruits and derived products are preferred by consumers because of their color, flavor and aroma ¹¹. Therefore, in parallel with nutritional studies, it appears necessary to better assess the acceptability of the product by consumers. If the impact of the membrane process has been evaluated on the bioactive compounds, its impact on the organoleptic quality and especially on aroma profile is not documented. However, it is probably strong as already mentioned for other citrus juices ^{12,13}.

62

63 Consequently, the aim of the present work was to evaluate the impact of CMF technology on 64 the organoleptic quality of a functional citrus-based food, focusing on flavor. From 2 65 concentrates obtained with and without a diafiltration step, we examined how the processing of 66 a mix of clementine and grapefruit juices modified the content of volatiles and sensory profile 67 through a sensory descriptive analysis coupled with a quantitative analysis of aroma 68 compounds. Finally, retention of the different aroma compounds by the CMF membrane were 69 assessed from the measured concentration factors using a simple transfer model.

- 70
- 71

2. Materials and methods

72

73 *2.1 Preparation of citrus juices*

A formulated 60/40% v/v clementine (*Citrus clementina* Hort. Ex Tan.) and pink grapefruit (*Citrus paradisi* Macf.) juice was chosen as the initial citrus juice. This blend allowed to obtain interesting carotenoids and flavonoid profiles, bioactive compounds which have a strong positive effect on health ⁹. Because of the difficulties in sourcing fresh fruits (seasonality) and in extracting the juice in the required quantities (30 L of juice in total), commercial flashpasteurized 100% pure juices purchased from a local food supplier (Carrefour, Saint Clément de Rivière, France) were used in this study. The juices were stored 3 or 4 days at 4°C before being used to formulate 15 L batches of the citrus juice. As mentioned in a previous study ⁹, this citrus juice had 10.7% total soluble solids, 0.9% titratable acidity (pH 3.45) and 0.36% suspended insoluble solids. It contained a high concentration 8.7 mg·kg⁻¹ of carotenoids (βcarotene, β-cryptoxanthin and lycopene) and 570 mg·kg⁻¹ of flavonoids (hesperidin and naringin).

- 86
- 87

2.2 Crossflow microfiltration process

CMF was performed as described by Hammad et al. (2020) ⁹ using the same laboratory device 88 equipped with 0.2 µm average pore diameter alumina tubular membranes with 55 cm² effective 89 surface area (Pall-Exekia, Bazet, France) and using the same operating conditions (temperature 90 30°C, transmembrane pressure 2.6 bar, crossflow velocity 5 m·s⁻¹). Two concentrates were 91 obtained by recovering the retentate up to a mass reduction ratio MRR (Eq. 1) between 8 and 9 92 without or after a final purification step by diafiltration. This last step consisted in adding 93 distilled water to the system at the end of the concentration until a diamass ratio DMR (Eq. 2) 94 95 of around 1 was reached.

- 96 $MRR = 1 + \frac{m_p}{m_r}$ (1)
- 97 $DMR = \frac{m_w}{m_r}$ (2)

98 with m_p , m_r and m_w , mass of permeate, retentate and water added (kg).

100 Concentrate obtained without the diafiltration step was labelled DF0 and concentrate with 101 diafiltration DF1. Both concentrates were stocked in amber sealed bottles under N_2 and kept 102 frozen (-20°C) until analysis.

103

104 *2.3 Overall sugar and acid composition*

Sugar/acid ratio (S/A) was calculated by dividing total soluble solids (TSS) by titratable acidity
(TA). TSS was measured at 25°C with a digital refractometer (Pal3 Pocket, Atago Tokyo,
Japan) and TA was measured by titration with 0.1 mol·L⁻¹ NaOH.

- 108
- 109

2.4 Analysis of aroma compounds

For aroma compound extraction, 1 g of product with addition of 100 µL of internal standard 110 (620 mg·L⁻¹ butanol) were placed in a 10 mL vial and extracted by HS-SPME according to 111 Corrales et al. (2017)¹⁴. In the case of the concentrates, the products were diluted 8 times in 112 113 order to obtain the same pulp content as in the initial juice. Indeed, the pulp content had a very strong effect on the release of aroma compounds in the headspace that corroborate the results 114 already obtained ¹⁵. Extraction was carried out at 50°C with 10 min incubation followed by 45 115 116 min trapping, using a 65 µm polydimethylsiloxane/divinylbenzene/carboxen fiber (Supelco, Bellefonte, USA). 117

118 Then an Agilent 6890 / MSD 5973 N tandem mass / gas chromatograph (Agilent Technologies, 119 Palo Alto, USA) and an MPS-2 autosampler (Gerstel GmbH & Co, KG) were used. A polar capillary column DBWax UI (60 m × 0.25 mm × 0.25 μm), from J & W Scientific (Folsom, 120 USA) was chosen with a H₂ carrier gas flow rate of 1.5 mL·min⁻¹. Injection was realized in 121 splitless mode at 250°C and the following temperature program was used for elution: 3°C·min⁻ 122 ¹ from 40 to 170°C, then 10°C·min⁻¹ up to 240°C and held for 10 min. Analyzer and source 123 temperatures were 150 and 250°C, respectively. Data were analyzed with Mass Hunter version 124 B.06.00 (Agilent Technologies, Palo Alto, USA). Compound identification was performed by 125 comparing their mass spectra with those of NIST 2014 (National Institute of Standard 126 127 Technology). Co-injection of C8-C20 n-alkane (Sigma-Aldrich, St Louis, USA) was used to

128 calculate the Kovats Retention Index (RI) for comparison with those found on the Flavornet,

129 Pherobase and NIST websites. Three replicates were carried out for all the samples.

For each aroma compound i, the concentration factor CF_i was calculated comparing its contents
C_i in the final concentrate and the initial juice evaluated through semi-quantitative
measurements as butanol equivalent according to Eq. 3.

133
$$C_i = \frac{m_{butanol}}{m_{sample}} \frac{A_i}{A_{butanol}}$$
(3)

with C_i content of the compound i (mg·kg⁻¹); A_i and A_{butanol} peak areas of the compound i and
butanol (internal standard); m_{butanol} mass of butanol added (mg); m_{sample} mass of the sample
(kg).

137 CF_i can be used to evaluate the losses of the aroma compound i (%) in the final retentate through138 the Eq. 4.

139 Losses of $i = 100 \left(1 - \frac{CF_i}{MRR}\right)$ (4)

Standard addition calibration was performed on a selection of aroma compounds for a more precise quantification. Five points from 0.25 to 8.00 mg·kg⁻¹ were chosen and the obtained linear regression coefficients (\mathbb{R}^2) ranged from 0.90 to 0.97. These compounds were selected through their well-known relevant contribution to the citrus aromas and their availability by chemical suppliers.

145

146 *2.5 Odor activity values*

Odor activity values (OAV) were performed to better appreciate the contribution of each volatile aroma compound in citrus juice and concentrates. OAV were calculated dividing the content of the aroma compound by its odor threshold value in water. Thresholds used to calculate the OAV were obtained from literature ^{16–18}.

151

152 *2.6 Descriptive sensory analysis*

A quantitative descriptive analysis was carried out in the CIRAD - UMR Qualisud (Montpellier, 153 France) sensory analysis laboratory with individual booths, according to the ISO 13299 154 standard (2016) with 12 panelists (8 women and 4 men between 21 and 60 years old). They 155 were trained according to the ISO 8586 standard (2012) and were familiarized with sensory 156 characteristics of citrus concentrates in a single session. These panelists were invited for the 157 second time to evaluate the citrus DF0 and DF1 concentrates. The samples were presented at 158 24°C to the panelists in 25 mL transparent glass bottles bearing a random 3-letter code, in a 159 monadic manner under red lighting. The room temperature and relative humidity were 160 21.6±0.8°C and 24±3%. Twenty attributes were defined (Table 1) and evaluated on a scale of 161 0 (weak intensity) to 10 (strong intensity). Samples were evaluated in duplicate and the results 162 were noted as the average values. 163

164

165 *2.7 Evaluation of the retention of aroma compounds during microfiltration*

In order to evaluate the retention rate R_i for each aroma compound i, the simple model already suggested by Servent et al. (2020) ⁴ was used (Eq. 4). This model allowed the theoretical concentration factor \widehat{CF}_i as a function of MRR and DMR to be calculated assuming that there were no losses, R_i was constant and the system behave like a perfect stirred reactor.

170
$$\widehat{CF}_{i} = \mathrm{MRR}^{R_{i}} \mathrm{e}^{\mathrm{DMR}(R_{i}-1)}$$
(4)

For each compound i, R_i was evaluated thanks to the solver tool of MS-Excel (non-linear GRG
method) by minimizing the sum of squared deviations between experimental and calculated
concentration factors for both DF0 and DF1 trials.

174

175 *2.8 Statistical analysis*

All statistical analyses were performed using XLSTAT software version 2019.4.1 (Addinsoft,
Paris, France). Data were analyzed using one-way analysis of variance in order to determine

significant differences (p < 0.05). Tukey's multiple comparison method was used to further examine any significant difference between results. Principal Component Analysis (PCA) was performed to distinguish the two citrus products on the quality and sensory attributes as well as the aroma profile, using volatile compound concentration factor and sensory evaluation scores.

- 182
- 183

3. Results and discussion

184

185 *3.1 Sensory evaluation of the citrus-based food*

The sensory profiles of the two concentrates obtained by CMF without and with the diafiltration step DF0 and DF1 respectively were graphically illustrated by a radar chart diagram in Fig.1. The day of tasting, the 20 attributes described in Table 1 were analyzed and evaluated by the trained sensory panel. Sensory evaluation showed that the two concentrates were significantly different (p < 0.05) for the majority of the attributes (15/20). The scores for citrus and clementine odor, citrus aroma (clementine and grapefruit), the sweet and sour taste, overall quality and viscosity mouthfeel, remained the highest for DF0 compared with DF1.

The difference between the scores of sweet and sour taste in DF0 (3.55 and 6.25) and in DF1 193 (1.30 and 3.22) can be explained by the removal of a large percentage of water-soluble 194 compounds such as sugars and acids in DF1 during the diafiltration step. Conversely, 195 undesirable sensory attributes including chemical, and oxidized, fermented impression were 196 significantly (p < 0.05) more intense in DF1 than in DF0. This observation could be due to the 197 high concentration of the compounds 6-methyl-5-hepten-2-one, α-copaene and octyl acetate in 198 DF1. According to the literature, it has been shown that these compounds are responsible for 199 mushroom woody, earthy, spicy, sulfurous and pungent odors ^{17,19–22}. 200

The high scores of citrus aroma and citrus clementine odor observed in DF0 compared to DF1 could be explained by the fact that the volatile compounds responsible for these attributes were positively correlated with the amount of sugars in the sample ²³. Indeed, the CMF process also contributed to concentrating the monoterpenes responsible for the citrus flavor ¹⁸. The high scores of overall quality for DF0 (6.59) which are better than DF1 (4.28), could be related to monoterpenes which were more concentrated in DF0 than in DF1. In addition, according to the comments provided by the sensory panel and to better understand this difference between the two concentrates, we then carried out identification and quantification of the aromatic compounds described as follows.

210

211 *3.2 Profile of aroma compounds in the initial juice*

For the more precise quantification through standard addition calibration, the 9 selected aroma 212 compounds in the initial juice were 4 monoterpene hydrocarbons, D-limonene, β -myrcene, γ -213 terpinene, terpinolene; 2 sesquiterpene hydrocarbons, caryophyllene, humulene, and 3 214 215 monoterpene alcohols, linalool, terpinen-4-ol et α -terpineol (Figure 2). As expected for a citrus juice, D-limonene was widely dominant (16.5 mg·kg⁻¹) and the contents of all the other 216 compounds were below 1 mg·kg⁻¹. These results were in accordance with the values presented 217 in the literature. For instance, Shui et al. (2019) quantified in sweet orange juices 24 mg kg⁻¹ of 218 limonene, 1.4 mg·kg⁻¹ of myrcene, 0.06 mg·kg⁻¹ of y-terpinene, 0.20 mg·kg⁻¹ of linalool, 0.02 219 mg·kg⁻¹of caryophyllene ¹⁷ and Özkaya et al. (2019) quantified in satsuma mandarin 0.07 mg· 220 kg⁻¹ of caryophyllene, 0.12 mg·kg⁻¹ of terpinen-4-ol, 3.8 mg·kg⁻¹ of α -terpineol²⁴. The major 221 part of our juice was represented by clementine juice (Citrus clementina Hort ex Tan) which is 222 a hybrid between orange (Citrus sinensis) and mandarin (Citrus deliciosa Ten) and thus 223 displaying aroma compounds similar to their parents ²⁵. Furthermore, no specific volatile 224 compounds such as nootkatone were identified in grapefruit juice, but we did find some aroma 225 compounds typical of pink grapefruit such as limonene and linalool (30 and 0.33 mg·kg⁻¹ 226 respectively) 26 . 227

229 The OAV results (Table 2) showed that D-limonene, terpinolene, linalool, caryophyllene, and

terpinen-4-ol had olfactory activity values that were higher than 1, which means that these compounds clearly contributed to the typical aroma of the citrus juice. In this study, particularly terpinen-4-ol (130), but also linalool (6.9) and terpinolene (5.6), had the highest OAV and were therefore powerful aromatic compounds in the product. As already mentioned, monoterpene alcohols played a significant role in the odor/aroma activity of citrus fruit ¹⁸. They included terpinen-4-ol and linalool that contributed significantly to the citrus and floral odors ²⁷.

236

237 *3.3 Effect of the process on the profile of the aroma compounds*

During the microfiltration process of citrus juice, the majority of aromatic compounds were 238 concentrated by the membrane along with the carotenoids and flavonoids identified in the 239 240 previous study ⁹. However, the concentration factors ranged over a large interval (Table 3) which showed that losses in the final retentate varied from one compound to another. For DF0, 241 242 among the 36 identified aroma compounds, losses were below 20% for 5 compounds, between 20 and 50% for 7 compounds, between 50 and 80% for 13 compounds and, above 80% for 11 243 compounds. Globally, terpene hydrocarbons were more concentrated, i.e. were less lost, than 244 245 oxygenated compounds.

246

The incomplete retention by the membrane of the aroma compounds that passed through the membrane in the permeate mainly explained these losses. According to Chaparro et al. (2017), volatile compounds could have different degrees of association with the solid fraction of the juice ²⁸. Thus, the compounds most strongly bound to the pulp could be concentrated in the retentate more easily. Bali (1991) showed that some aroma compounds could be adsorbed on the vegetal cell walls present in the pulp and would therefore be retained by the membrane ²⁹. As mentioned by Cisse et al. (2005), terpene hydrocarbons were highly apolar and a significant portion of these compounds was probably associated through weak bonds to the insoluble
 fraction which contains hydrophobic sites ¹².

Although when using membranes with a large pore diameter, physico-chemical interactions 256 257 between solutes and membrane material are often considered as negligible, they could still be involved in the differential retention of the aroma compounds. In this study, the membrane 258 material is particularly hydrophilic (α -Al₂O₃) which may have disfavored the transmembrane 259 260 transfer of the more hydrophobic compounds. Moreover, some aroma compounds may have also been lost by volatilization during microfiltration or undergone changes in their molecular 261 262 structure through oxidation reaction for instance. This assumption was the only one that could explain the concentration factors much lower than 1 that were obtained for carvone, linalool, 263 decanol and trans-linalool oxide. 264

Guliani et al (2021) have shown that carvone and linalool are highly volatile compounds ³⁰. 265 Furthermore, they are unstable and have a short half-life. Linalool is sensitive to chemical 266 modification (mainly oxidation) because of the double bonds and hydroxyl group present in its 267 structure ³¹. According to the results obtained with DF1, the diafiltration step led to a slight 268 diminution of the concentration factors for all compounds except for 5-hepten-2one, (-) 269 270 carvone, humulene, carvophyllene, α -copaene, octanal and decanal. This difference could be explained by the water added during the diafiltration step that leached out the compounds not 271 totally retained in the permeate and possibly also by the longer duration of the trial that needed 272 273 4 more hours.

These results were confirmed by the quantification of the 9 main volatile compounds obtained by standard addition calibration (Figure 2). The amount of terpene hydrocarbons, D-limonene, γ -terpinene, caryophyllene, humulene and terpinolene were similarly 4 to 5-fold concentrated by CMF (as an example 64.7; 0.59; 0.67 0.41 and 0.99 mg·kg⁻¹ in the DF0 retentate respectively). On the contrary, terpinen-4-ol and α -terpineol contents were increased only by

around 20% in the DF0 concentrate but were close to the initial juice for the DF1 concentrate. Finally, the concentration of linalool markedly decreased in both concentrates (-35 to 47%). Comparing the DF0 and DF1 concentrates, the diafiltration step led to a decrease of aroma content between 18 and 33% for most of the compounds and up to 57% for α -terpineol. Surprisingly, the concentration of sesquiterpene hydrocarbons increased in the DF1 retentate. These results could be related to a modification of the solid-liquid adsorption equilibrium during the diafiltration step ³².

These trends were reflected in OAV calculation (Table 2). By associating the total OAV to the odor and aroma perception intensity, CMF globally reinforced the aroma power of the final product especially in the case of DF0. But at the same time, the process considerably modified the aroma profile by making it evolve towards the terpene hydrocarbons which could be considered as less fine than the oxygenated compounds. So, CMF produced final products that are of interest in terms of flavor quality but the consequences of the aroma distortions induced by the process on the sensorial perception needs in depth evaluations.

293

3.4 Correlation between the volatiles compounds and sensory attributes of citrus concentrates 294 PCA based on concentration factors and sensory attributes as well as some physico-chemical 295 parameters was used to distinguish the two citrus concentrates (Fig. 3). The citrus concentrates 296 were clearly differentiated and explained by axis 1. DF0 concentrate was characterized by a 297 298 better aromatic profile responsible for the citrus-floral odor and the judges gave it a higher overall quality score. Favorable sensory attributes such as citrus odor and aroma, overall 299 300 quality, mouthfeel persistence, and the sweet and sour taste were strongly correlated (from 0.97 301 to 0.99 Pearson matrix of correlations) with some aroma compounds: p-menth-1-ene, cis-p-Menth-8-ene, γ -terpinene, α -terpineol, 1, 2-dihydrolinalool. These volatile compounds had a 302 major impact on the perceived intensity of the sensory quality of DF0 citrus concentrate as 303

confirmed by the sensory panel. We can also notice that favorable sensory attributes were
 strongly correlated to titratable acidity (TA) and sugar/acidity ratio (S/A).

306 Opposite and negative correlations (from -0.95 to -0.99) were observed for some aromatic 307 compounds (humulene, octyl acetate, 6-methyl-5-hepten-2-one, α -copaene and caryophyllene). 308 Conversely, they were positively correlated with undesirable attributes (astringency, chemical 309 oxidized and fermented impression) corresponding to DF1, that were less appreciated by the 310 sensory panel.

Other strong correlations (from 0.86 to 0.98) obtained from Pearson matrix correlations between sensory attributes (Viscosity M and V; granulometry M and V) and physico-chemical parameters (particle diameter and limit viscosity) were observed and confirmed the scores obtained from the sensory panel and the difference between the two concentrates. DF1 was grainier and less viscous than DF0.

316

317 *3.5 Retention evaluation and modelling*

Except for the 4 aroma compounds that were obviously lost during the process (carvone, 318 linalool, linalool oxide and decanol), apparent retentions were calculated thanks to the simple 319 320 model described in the material and method section. As shown in Figure 4 that compares the experimental and calculated concentration factors values, the model provided a satisfactory 321 representation of the behavior of the great majority of the aroma compounds during the process. 322 323 Although it slightly overestimated concentration factors for DF0 and underestimated them for DF1, the calculated points were very close to the first bisector. The model was less efficient for 324 the 3 measured sesquiterpene hydrocarbons (α-copaene, caryophyllene, humulene) and for 6-325 326 methyl-5-hepten-2-one. However, these results showed that the model could effectively be used to evaluate the volatile compounds retention during CMF processing. So volatilization or 327 chemical change were not the predominant phenomena involved in the loss of aroma 328

compounds. The modifications of the aroma profile during processing could mainly be explained by simple physical phenomena, retention being related to a more or less strong association with the insoluble fraction.

Comparing the retentions (R_i) for the 32 identified aroma compounds (Figure 5), we showed that almost all terpene hydrocarbons were highly retained by the membrane with R_i ranging from 1.00 to 0.63. Two monoterpene hydrocarbons appeared as exceptions with lower retention: myrcene ($R_i = 0.50$) and ocimene ($R_i = 0.16$). On the contrary, the oxygenated compounds were less retained with R_i from 0.62 to 0.18. Terpene hydrocarbons were very apolar and, these results confirmed that a significant portion of them could be adsorbed on the pulp, explaining their high retention.

339

340 **4.** Conclusion

341

342 Globally, this study investigated the organoleptic characteristics of a potential functional citrus based food obtained by membrane technology. The impact of CMF with or without the 343 diafiltration step led to a very different perception of citrus products linked to aroma compounds 344 345 and the sugar/acidity ratio. The concentrate obtained without diafiltration had a better aromatic profile responsible of citrus-floral odor than the diafiltered concentrate and obtained a higher 346 overall quality score. However, both citrus products were well noted by the trained panelists 347 348 and can be consumed directly as a pleasant healthy drink as well as a nutrient-dense beverage. Even if it is less appreciated, the diafiltered concentrate is still interesting because the 349 350 diafiltration allowed to decrease the solute content of the product (sugars, organic acids) and thus to increase the purity of carotenoids and hesperidin compared to dry matter. Thanks to a 351 simple transfer model, the impact of the membrane process on the aroma profile has been 352 353 evaluated by the experimental and calculated concentration factors. Finally, although the low retention or the losses of 4 oxygenated compounds were observed, the main apolar terpene were 354

355	highly retained by the membrane that could be related to a more or less strong association with
356	the insoluble fraction. Further investigations are needed to better understand the differential
357	affinity of the aroma compounds for the pulp and the involved phenomena. For an industrial
358	use, it would also be necessary to complete the evaluation of the process by applying it to a
359	fresh fruit juice. Finally, in vivo studies have to be performed in order to validate the health-
360	functionality of this innovative citrus-based food.
361	
362	
363	
364	
365	Acknowledgements

366 The authors thank the Algerian government and CIRAD for their financial contribution.

367 **References**

- 368
- Rampersaud GC, Valim MF. 100% citrus juice: Nutritional contribution, dietary
 benefits, and association with anthropometric measures. Crit Rev Food Sci Nutr. 2017
 Jan 2;57(1):129–40.
- Chaparro L, Dhuique-Mayer C, Castillo S, Vaillant F, Servent A, Dornier M.
 Concentration and purification of lycopene from watermelon juice by integrated
 microfiltration-based processes. Innovative Food Science & Emerging Technologies.
 2016 Oct;37:153–60.
- Polidori J, Dhuique-Mayer C, Dornier M. Crossflow microfiltration coupled with
 diafiltration to concentrate and purify carotenoids and flavonoids from citrus juices.
 Innovative Food Science & Emerging Technologies. 2018 Feb 1;45:320–9.
- Servent A, Abreu FAP, Dhuique-Mayer C, Belleville M-P, Dornier M. Concentration
 and purification by crossflow microfiltration with diafiltration of carotenoids from a by product of cashew apple juice processing. Innovative Food Science & Emerging
 Technologies. 2020 Dec 1;66:102519.
- 5. Pozderović A, Popović K, Pichler A, Jakobek L. Influence of processing parameters on
 permeate flow and retention of aroma and phenolic compounds in chokeberry juice
 concentrated by reverse osmosis. CyTA Journal of Food. 2016 Jul 2;14(3):382–90.
- 6. Chew JW, Kilduff J, Belfort G. The behavior of suspensions and macromolecular
 solutions in crossflow microfiltration: An update. Journal of Membrane Science. 2020
 Mar 1;601:117865.
- Gence L, Servent A, Poucheret P, Hiol A, Dhuique-Mayer C. Pectin structure and
 particle size modify carotenoid bioaccessibility and uptake by Caco-2 cells in citrus
 juices vs. concentrates. Food Funct. 2018;9(6):3523–31.
- di Corcia S, Dhuique-Mayer C, Dornier M. Concentrates from citrus juice obtained by crossflow microfiltration: Guidance of the process considering carotenoid bioaccessibility. Innovative Food Science & Emerging Technologies. 2020 Dec 1;66:102526.
- Hammad I, Dornier M, Servent A, Poucheret P, Dhuique-Mayer C. Modulation of
 carotenoid/flavonoid profiles and sugar content of a potential functional citrus-based
 food through crossflow microfiltration. LWT. 2021 Apr 1;141:110923.
- 10. Dhuique-Mayer C, Gence L, Portet K, Tousch D, Poucheret P. Preventive action of
 retinoids in metabolic syndrome/type 2 diabetic rats fed with citrus functional food
 enriched in β-cryptoxanthin. Food Funct. 2020 Oct 21;11(10):9263–71.
- Kim MK, Jang HW, Lee K-G. Sensory and instrumental volatile flavor analysis of
 commercial orange juices prepared by different processing methods. Food Chemistry.
 2018 Nov;267:217–22.

12. Cisse M, Vaillant F, Perez A, Dornier M, Revnes M. The quality of orange juice 405 processed by coupling crossflow microfiltration and osmotic evaporation. International 406 Journal of Food Science & Technology. 2005;40(1):105-16. 407 408 13. Saura D, Marti N, Valero M, González E, Carbonell A, Laencina J. Separation of aromatics compounds during the clarification of lemon juice by cross-flow filtration. 409 Industrial Crops and Products. 2012 Mar;36(1):543-8. 410 14. Corrales CV, Lebrun M, Vaillant F, Madec MN, Lortal S, Pérez AM, et al. Key odor and 411 physicochemical characteristics of raw and roasted jicaro seeds (Crescentia alata 412 K.H.B.). Food Research International. 2017 Jun;96:113–20. 413 15. Tsitlakidou P, Van Loey A, Methven L, Elmore JS. Effect of sugar reduction on flavour 414 release and sensory perception in an orange juice soft drink model. Food Chemistry. 415 2019 Jun 30;284:125-32. 416 16. Bai J, Baldwin EA, McCollum G, Plotto A, Manthey JA, Widmer WW, et al. Changes in 417 Volatile and Non-Volatile Flavor Chemicals of "Valencia" Orange Juice over the 418 419 Harvest Seasons. Foods. 2016 Mar;5(1):4. 17. Shui M, Feng T, Tong Y, Zhuang H, Lo C, Sun H, et al. Characterization of Key Aroma 420 Compounds and Construction of Flavor Base Module of Chinese Sweet Oranges. 421 Molecules. 2019 Jun 27;24(13):2384. 422 18. Zhang W, Chen T, Tang J, Sundararajan B, Zhou Z. Tracing the production area of 423 citrus fruits using aroma-active compounds and their quality evaluation models. J Sci 424 Food Agric. 2020 Jan 30;100(2):517-26. 425 19. Averbeck M, Schieberle PH. Characterisation of the key aroma compounds in a freshly 426 427 reconstituted orange juice from concentrate. European Food Research and Technology. 2009 Aug;229(4):611-22. 428 20. Berlinet C, Guichard E, Fournier N, Ducruet V. Effect of Pulp Reduction and 429 430 Pasteurization on the Release of Aroma Compounds in Industrial Orange Juice. Journal of Food Science. 2007 Oct;72(8):S535-43. 431 432 21. Bonneau A, Boulanger R, Lebrun M, Maraval I, Gunata Z. Aroma compounds in fresh and dried mango fruit (Mangifera indica L. cv. Kent): impact of drying on volatile 433 composition. Int J Food Sci Technol. 2016 Mar;51(3):789-800. 434 22. Cuevas FJ, Moreno-Rojas JM, Ruiz-Moreno MJ. Assessing a traceability technique in 435 fresh oranges (Citrus sinensis L. Osbeck) with an HS-SPME-GC-MS method. Towards 436 a volatile characterisation of organic oranges. Food Chemistry. 2017 Apr;221:1930-8. 437 Tsitlakidou P, Van Loey A, Methven L, Elmore JS. Effect of sugar reduction on flavour 438 23. release and sensory perception in an orange juice soft drink model. Food Chemistry. 439 2019 Jun 30;284:125-32. 440 24. Ozkaya O, Yabaci Karaoglan S, Incesu M, Yesiloglu T. The general and volatile 441 properties and the quality of two newly selected Satsuma clones (11/1 Izmir and 442 30/Izmir) grown under Mediterranean ecological conditions. 2019 Apr [cited 2021 Jul 443 26]; Available from: http://openacccess.atu.edu.tr:8080/xmlui/handle/123456789/631 444

- 25. Dhuique-Mayer C, Caris-Veyrat C, Ollitrault P, Curk F, Amiot M-J. Varietal and
 Interspecific Influence on Micronutrient Contents in Citrus from the Mediterranean
 Area. J Agric Food Chem. 2005 Mar;53(6):2140–5.
- 448 26. Goodner KL, Rouseff RL, Hofsommer HJ. Orange, Mandarin, and Hybrid Classification
 449 Using Multivariate Statistics Based on Carotenoid Profiles. J Agric Food Chem. 2001
 450 Mar 1;49(3):1146–50.
- Plotto A, Margaría CA, Goodner KL, Baldwin EA. Odour and flavour thresholds for key aroma components in an orange juice matrix: esters and miscellaneous compounds.
 Flavour and Fragrance Journal. 2008;23(6):398–406.
- 28. Chaparro L, Castillo S, Vaillant F, Servent A, Dornier M. Efecto de la microfiltración y diafiltración en el contenido de carotenoides y compuestos aromáticos del jugo de sandía (*Citrullus lanatus* L.). Bioagro. 2017;29(3):185-196.
- 457 29. Bali R. Microfiltration en flux tangentiel : applications et intérêts dans le procédé
 458 technologique de transformation de l'orange [Internet] [These de doctorat]. Montpellier
 459 1; 1991 [cited 2021 May 31]. Available from: http://www.theses.fr/1991MON13522
- Guliani A, Pooja, Verma M, Kumari A, Acharya A. Retaining the 'essence' of essential
 oil: Nanoemulsions of citral and carvone reduced oil loss and enhanced antibacterial
 efficacy via bacterial membrane perturbation. Journal of Drug Delivery Science and
 Technology. 2021 Feb 1;61:102243.
- 464 31. Raguso RA. More lessons from linalool: insights gained from a ubiquitous floral
 465 volatile. Current Opinion in Plant Biology. 2016 Aug 1;32:31–6.
- 466 32. Paravisini L, Guichard E. Interactions between aroma compounds and food matrix. In:
 467 Flavour [Internet]. John Wiley & Sons, Ltd; 2016 [cited 2021 May 27]. p. 208–34.
 468 Available from: https://onlinelibrary.wiley.com/doi/abs/10.1002/9781118929384.ch9
- 33. Bai J, Baldwin EA, McCollum G, Plotto A, Manthey JA, Widmer WW, et al. Changes in
 Volatile and Non-Volatile Flavor Chemicals of "Valencia" Orange Juice over the
 Harvest Seasons. Foods. 2016 Mar;5(1):4.
- 472 34. Zhang W, Chen T, Tang J, Sundararajan B, Zhou Z. Tracing the production area of
 473 citrus fruits using aroma-active compounds and their quality evaluation models. Journal
 474 of the Science of Food and Agriculture. 2020;100(2):517–26.
- 35. Shui M, Feng T, Tong Y, Zhuang H, Lo C, Sun H, et al. Characterization of Key Aroma
 Compounds and Construction of Flavor Base Module of Chinese Sweet Oranges.
 Molecules. 2019 Jan;24(13):2384.
- Assi-Clair BJ, Koné MK, Kouamé K, Lahon MC, Berthiot L, Durand N, et al. Effect of
 aroma potential of Saccharomyces cerevisiae fermentation on the volatile profile of raw
 cocoa and sensory attributes of chocolate produced thereof. Eur Food Res Technol. 2019
 Jul;245(7):1459–71.
- 482 37. Navarro-Martínez P, Noguera-Artiaga L, Sánchez-Bravo P, Rosas-Burgos EC, Pérez 483 López AJ, Carbonell-Barrachina ÁA. Development and characterization of liquors

- 484 prepared with an underutilized citrus by-product, the peel. Eur Food Res Technol. 2019
 485 Jan 1;245(1):41–50.
- 38. Schoenauer S, Schieberle P. Structure–Odor Activity Studies on Monoterpenoid
 Mercaptans Synthesized by Changing the Structural Motifs of the Key Food Odorant 1-*p*-Menthene-8-thiol. J Agric Food Chem. 2016 May 18;64(19):3849–61.
- 39. Shigeto A, Wada A, Kumazawa K. Identification of the novel odor active compounds
 "p-menthane lactones" responsible for the characteristic aroma of fresh peppermint leaf.
 Bioscience, Biotechnology, and Biochemistry. 2020 Feb 1;84(2):421–7.
- 40. Ndongou Moutombi FJ, Fabiano-Tixier A-S, Clarisse O, Chemat F, Touaibia M. Partial
 and Total Solvent-Free Limonene's Hydrogenation: Metals, Supports, Pressure, and
 Water Effects. Journal of Chemistry. 2020 Apr 1;2020:e5946345.

Table 1. Definition of the attributes used to describe sensory characteristics of the citrus

- 497 concentrates.

Attributes	Definition						
Odor							
Citrus	Intensity of the characteristic odor of citrus fruits such as orange, lemon, etc.						
Clementine	Intensity of the characteristic odor of clementine.						
Grapefruit	Intensity of the characteristic odor of grapefruit.						
Artificial	Intensity of the odor of sweet candy, chemical, etc.						
Visual							
Brightness	A shiny or glossy appearance resulting from the tendency of a surface to						
C 1	reflect light at one particular angle more than at another.						
Granulometry	Texture property related to the perception of the size, shape, and number of particles in the product.						
Viscosity	Texture property related to flow resistance.						
Flavor							
Sweet taste	Key flavor (sucrose, candy).						
Sour taste	Fundamental flavor (citric, tartaric acid).						
Bitter taste	Fundamental flavor (quinine solution, caffeine, etc.).						
Impression							
Astringency	Contraction of the surface of the mucous of the mouth resulting in dryness in						
0,	the middle and back of the mouth.						
Oxidized, fermented	Impression of oil degraded by contact with oxygen, aged juice.						
Chemical	Which is not natural (detergent, soap, solvent, etc.).						
Mouthfeel							
Granulometry	Texture property related to the perception of the size, shape, and number of						
	particles in the product.						
Viscosity	Texture property related to flow resistance.						
Aroma							
Citrus	Characteristic aroma of citrus fruits such as orange, lemon, etc.						
Clementine	Characteristic clementine aroma.						
Grapefruit	Characteristic grapefruit aroma.						
Persistence in the mouth	Evaluation of the intensity of the time during which the flavor or aroma remains in the mouth after swallowing the sample.						
Overall quality	Represents the overall judgment on the juice. It takes into account all the sensory elements, the presence of atypical flavors and their importance as well as the particular characteristics of the fruit juice.						

		OAV (concentration/threshold)			
	Threshold in pure water	Initial	Concentrate	Concentrate	
	$(mg \cdot kg^{-1})^{33,34,35}$	juice	DF0	DF1	
β-myrcene	0.50	0.30	0.71	0.72	
D-limonene	13.30	1.24	4.87	4.69	
γ-terpinene	2.10	0.08	0.28	0.26	
terpinolene	0.04	5.60	24.15	21.15	
linalool	0.10	6.86	4.08	3.98	
caryophyllene	0.06	2.36	10.41	15.74	
terpinen-4-ol	0.01	130.47	174.87	137.53	
humulene	0.12	0.82	3.43	4.94	
α-terpineol	9.10	0.03	0.08	0.05	

500	Table 2. Odour Activity Value (OAV) of the aroma compounds quantified in the initial juice
501	and the concentrates.

Table 3. Aroma compounds identified by SPME/GC-MS analysis and concentration factors in both DF0 and DF1 citrus juice concentrates (mean and standard deviation estimated from 3 repetitions).

Compounds	Concentrat	tion factors ^A	Kovats retention index		
In In		calculated	Literature ^B	Odor description ^C	
	concentrate	concentrate			-
	DF0	DF1			
Monoterpene hydrocarbons	9.94 (1.00)				
m-menthane	7.75 (0.98)	8.90 (1.73)	1018	nd	Peppermint ⁴⁰
α-pinene	9.53 (0.74)	6.78 (0.40)	1022	1022	Resin, pine tree, ethereal ³³
p-menthane	5.77 (0.05)	8.35 (1.30)	1022	1122	Pine, grapefruit
3-p-menthene	5.83 (0.48)	5.10 (0.33)	1054	1078	Peppermint, Grapefruit ³⁸
2-menthene		5.54 (0.55)	1060	1091	Herbal, grapefruit
cis-p-Menth-8-ene	7.14 (0.42) 4.90 (0.45)	6.39 (0.94)	1064	nd	nd
2-methyl-6-methylene 2-octene		4.61 (0.19)	1071	nd	nd
cis-2,6-dimethyl-2,6-octadiene	4.73 (0.43)	4.34 (0.01)	1074	nd	nd
2,6-dimethyl-2-trans-6-octadiene	4.12 (0.46)	3.85 (0.16)	1091	nd	nd
p-menth-1-ene	8.30 (0.57)	7.57 (1.12)	1113	1150	Citrus, grapefruit
β-myrcene	2.43 (0.28)	2.43 (0.11)	1113	1130	Floral, musty, grape, geranium ^{33,35,37}
D-limonene	4.05 (0.24)	3.87 (0.11)	1143	1143	Lemon, citrus, minty ^{21,35}
γ-terpinene	3.50 (0.14)	3.17 (0.12)	1229	1199	Woody, spearmint, sweet, citrus ^{33-35,37}
β-ocimene	1.14 (0.13)	1.06 (0.05)	1229	1240	Herbaceous, tropical, sweet, warm ²¹
p-cymene	8.74 (0.45)	7.75 (0.73)	1259	1240	Citrus, spicy, herbal ³⁷
terpinolene	4.53 (0.68)		1237	1272	Plastic ³⁷
6-methyl-5-hepten-2-one	2.37 (0.05)	3.92 (0.79)			Mushroom ³⁵
p-cymenene	6.12 (0.78)	4.37 (0.52)	1332	1338	
(-) carvone	0.17 (0.06)	5.74 (0.35)	1432	1432	Terpenic, fresh citrus, woody, spice
		0.51 (0.08)	1728	1715	Fresh, minty, herbal ³⁹
Sesquiterpene hydrocarbons					
α-copaene	6.24 (0.41)	10.22 (1.75)	1492	1492	Woody, earthy, spicy, sulfor, rubbery ^{20,21}
caryophyllene	4.57 (0.35)	6.90 (1.11)	1666	1667	Musty, green ³⁵
humulene	4.29 (0.09)	6.18 (1.07)	1597	1595	Sweet, green ³⁴
Aldehydes					
nonanal	1.99 (0.11)	1.31 (0.09)	1390	1391	Floral, citrus, soapy ^{21,33,35,37}
decanal	1.98 (0.21)	2.95 (0.68)	1505	1500	Soapy, green ²²
octanal	0.94 (0.11)	1.96 (0.17)	1279	1289	Spicy, herbal, floral, citrus, green ³³⁻
	0.94 (0.11)	1.90 (0.17)	1279	1207	35,37
Alcohols	_				
1,2-dihydrolinalool	2.55 (0.04)	2.25 (0.11)	1550	1537	Citrus, floral
linalool	0.61 (0.07)	0.59 (0.05)	1563	1547	Floral, fruity, sweet ^{33,35,36,37}
1-octanol	2.39 (1.04)	1.74 (0.16)	1575	1573	Citrus, sweet, oily
trans-linalool oxide (furanoid)	0.92 (0.22)	0.35 (0.19)	1448	1452	Floral, tea-tike, sweet ³⁶
terpinen-4-ol	1.38 (0.04)	1.08 (0.07)	1611	1602	Woody, floral, lilac ³⁵
1-decanol	0.36 (0.08)	1.71 (1.24)	1774	1771	Fresh, floral ³⁵
α-terpineol	1.62 (0.02)	1.25 (0.03)	1704	1697	Woody, spearmint, lilac ³⁷
thymol	1.66 (0.09)	1.30 (0.95)	2171	2189	Herbal
3,7-dimethyloctan-3-ol	3.55 (0.27)	2.89 (0.52)	1446	1400	Irritation, stink ³⁵
Esters					
ethyl acetate	1.76 (0.77)	1.50 (0.26)	848	854	Pear, fruity, solvent ^{33,35}
octyl acetate	0.97 (0.12)	1.53 (0.11)	1484	1483	Pungent, sour ²²
	(0.12)		1.01		A BELand we the Charles

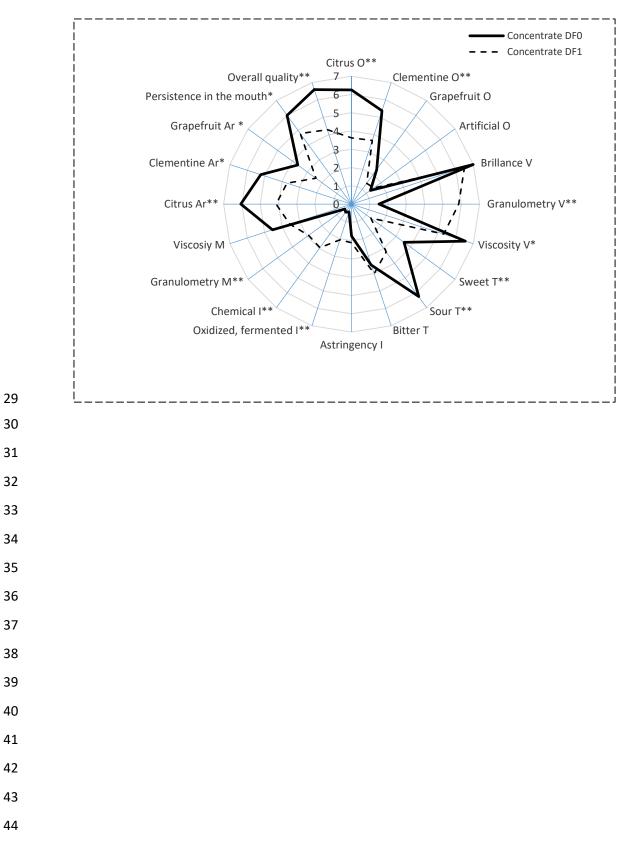
505 nd data not found; ^Acalculated from the concentrations expressed as butanol equivalent; ^BFlavornet; ^CPubChem.

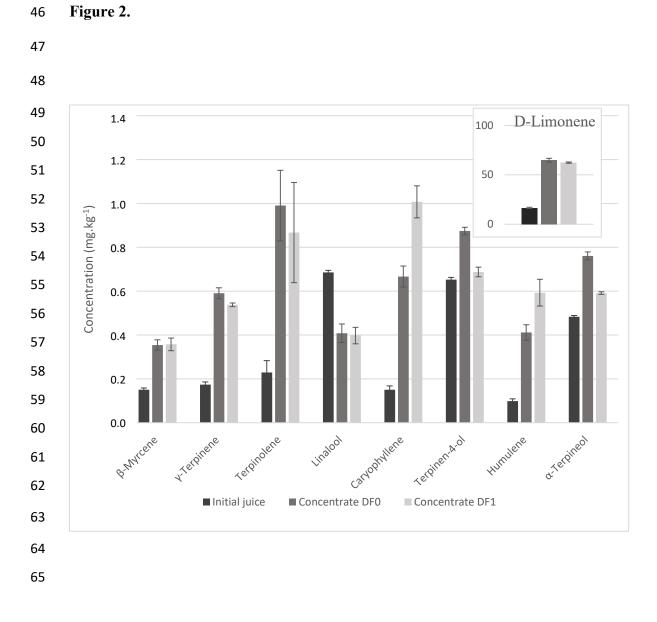
1 Figure captions

- 2 Figure 1. Sensory profile of the citrus concentrates DF0 and DF1. Descriptors preceded with
- 3 the capital letters O, V, T, I, M and Ar refer to "Odor", "Visual", "Taste", "Impression", "in
- 4 Mouth" and "Aroma" respectively. Significant difference * < 0.05, ** < 0.01 between the DF0
- 5 and DF1 concentrates by ANOVA Tukey test.
- Figure 2. Quantification of the major aroma compounds in initial juice and concentrates (based
 on standard addition method).
- 8 Figure 3. Principal Component Analysis of sensory analysis results and concentration factors
- 9 of the aroma compounds identified in the DF0 and DF1 citrus concentrates (concentration
- 10 factors calculated from concentrations expressed as butanol equivalent).
- 11 Figure 4. Comparison between experimental and calculated concentration factors for the
- 12 different aroma compounds detected in the DF0 and DF1 citrus concentrates (experimental
- 13 concentration factors calculated from concentrations expressed as butanol equivalent).
- 14 Figure 5. Retention of the aroma compounds evaluated through the model (hydrocarbons in
- 15 blue and oxygenated compounds in green).
- 16
- 17
- 18
- 19
- 20
- _ _
- 21
- 22
- 23
- 24
- 25
- _

27 Figure 1.









Axes F1 and F2 : 88.27 %

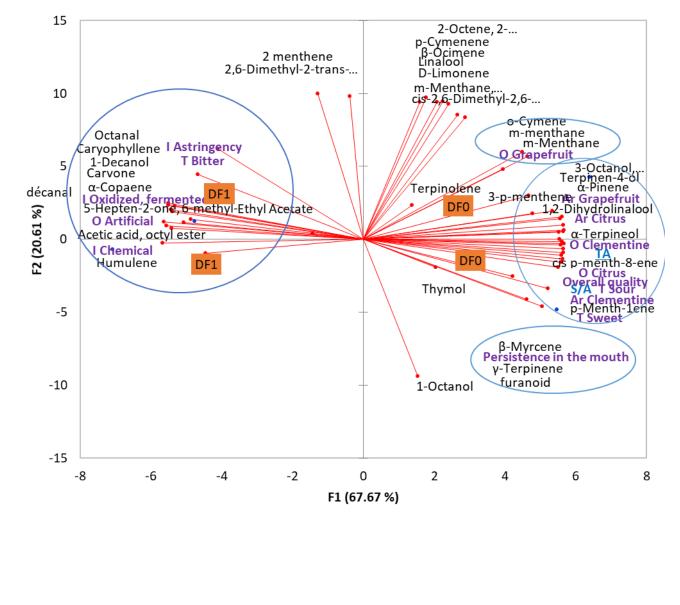
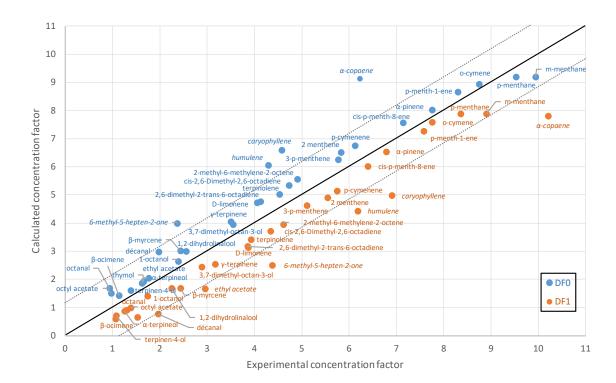


Figure 4.



- 80 Figure 5.

