

ANDES, the high resolution spectrograph for the ELT: science case, baseline design and path to construction

Alessandro Marconi, M. Abreu, V. Adibekyan, V. Alberti, S. Albrecht, J. Alcaniz, M. Aliverti, C. Allende Prieto, J. Alvarado Gómez, P. Amado, et al.

▶ To cite this version:

Alessandro Marconi, M. Abreu, V. Adibekyan, V. Alberti, S. Albrecht, et al.. ANDES, the high resolution spectrograph for the ELT: science case, baseline design and path to construction. SPIE Astronomical Telescopes + Instrumentation Ground-based and Airborne Instrumentation for Astronomy IX 2022, Jul 2022, Montréal, Canada. pp.1218424, 10.1117/12.2628689. hal-03796285

HAL Id: hal-03796285 https://hal.science/hal-03796285

Submitted on 4 Oct 2022

HAL is a multi-disciplinary open access archive for the deposit and dissemination of scientific research documents, whether they are published or not. The documents may come from teaching and research institutions in France or abroad, or from public or private research centers. L'archive ouverte pluridisciplinaire **HAL**, est destinée au dépôt et à la diffusion de documents scientifiques de niveau recherche, publiés ou non, émanant des établissements d'enseignement et de recherche français ou étrangers, des laboratoires publics ou privés.

ANDES, the high resolution spectrograph for the ELT: science case, baseline design and path to construction

A. Marconi^{1,2}, on behalf of the ANDES Consortium: M. Abreu³, V. Adibekvan^{4,5}, V. Alberti⁶, S. Albrecht⁷, J. Alcaniz⁸, M. Aliverti⁹, C. Allende Prieto^{10,11}, J. D. Alvarado Gómez¹², P. J. Amado¹³, M. Amate¹⁰, M. I. Andersen^{14,15}, E. Artigau^{16,17}, C. Baker¹⁸, V. Baldini⁶, A. Balestra¹⁹, S. A. Barnes^{12,20}, F. Baron^{16,21,17}, S. C. C. Barros^{4,5}, S. M. Bauer¹², M. Beaulieu²², O. Bellido-Tirado¹², B. Benneke^{16,17}, T. Bensby²³, E. A. Bergin²⁴, K. Biazzo²⁵, A. Bik²⁶, J. L. Birkby²⁷, N. Blind²⁸, I. Boisse²⁹, E. Bolmont^{28,30}, M. Bonaglia², X. Bonfils³¹, F. Borsa⁹, A. Brandeker²⁶, W. Brandner³², C. H. Broeg^{33,34}, M. Brogi^{35,36,37}, D. Brousseau³⁸, A. Brucalassi², J. Brynnel¹², L. A. Buchhave³⁹, D. F. Buscher¹⁸, A. Cabral³, G. Calderone⁶, R. Calvo-Ortega¹³, F. Cantalloube²⁹, B. L. Canto Martins⁴⁰, L. Carbonaro², G. Chauvin²², B. Chazelas²⁸, A.-L. Cheffot², Y. S. Cheng⁴¹, A. Chiavassa²², L. Christensen^{15,14}, R. Cirami⁶, N. J. Cook^{16,17}, R. J. Cooke⁴², I. Coretti⁶, S. Covino⁹, N. Cowan⁴³, G. Cresci², S. Cristiani^{6,44,45}, V. Cunha Parro⁴⁶, G. Cupani^{6,45}, V. D'Odorico ^{6,47,45}, I. de Castro Leão⁴⁰, A. De Cia²⁸, J. R. De Medeiros⁴⁰, F. Debras⁴⁸, M. Debus⁶³, O. Demangeon^{4,5}, M. Dessauges-Zavadsky²⁸, P. Di Marcantonio ⁶, F. Dionies¹², R. Doyon^{16,17,21}, J. Dunn⁵⁰, D. Ehrenreich^{28,30}, J. P. Faria^{4,5}, C. Feruglio⁶, M. Fisher¹⁸, A. Fontana²⁵, M. Fumagalli^{51,6}, T. Fusco^{52,29}, J. Fynbo^{14,15}, O. Gabella^{53,54,55}, W. Gaessler³², E. Gallo²⁴, X. Gao⁵⁶, L. Genolet²⁸, M. Genoni⁹, P. Giacobbe³⁶, E. Giro^{19,57}, R. S. Gonçalves^{58,8}, O. A. Gonzalez⁵⁶, J. I. González Hernández^{10,11}, F. Gracia Témich¹⁰, M.G. Haehnelt⁵⁹, C. Haniff¹⁸, A. Hatzes⁶⁰, R. Helled⁶¹, H.J. Hoeijmakers²³, P. Huke^{62,63}, A. S. Järvinen¹², S. P. Järvinen¹², A. Kaminski⁶⁴, A. J. Korn⁶⁵, D. Kouach⁶⁶, G. Kowzan⁶⁷, L. Kreidberg³², M. Landoni⁹, A. Lanotte²⁸, A. Lavail⁶⁵, J. Li²⁴, J. Liske⁶⁸, C. Lovis²⁸, S. Lucatello¹⁹, D. Lunney⁵⁶, M. J. MacIntosh⁵⁶, N. Madhusudhan⁶⁹, L. Magrini², R. Maiolino^{18,59,70}, L. Malo¹⁶, A. W. S. Man⁷¹, T. Marquart⁶⁵, E. L. Marques⁴⁶, C. J. A. P. Martins^{4,72}, A. M. Martins⁷³, P. Maslowski⁶⁷, E. Mason⁶, C. A. Mason^{15,14}, R. A. McCracken⁴¹ P. Mergo⁷⁴, G. Micela⁷⁵, T. Mitchell⁴¹, P. Mollière³², M. A. Monteiro⁴, D. Montgomery⁵⁶, C. Mordasini^{34,33}, J. Morin⁵³, A. Mucciarelli^{76,77}, M. T. Murphy⁷⁸, M. N'Diaye²², B. Neichel²⁹, A.T. Niedzielski⁷⁹, E. Niemczura⁸⁰, L. Nortmann⁶³, P. Noterdaeme^{81,82}, N. J. Nunes³, L. Oggioni⁹, E. Oliva², H. Önel¹², L. Origlia⁷⁷, G. Östlin²⁶, E. Palle^{10,11}, P. Papaderos^{4,3}, G. Pariani⁹, J. Peñate Castro¹⁰, F. Pepe²⁸, L. Perreault Levasseur ^{16,83}, P. Petit⁴⁸, L. Pino², J. Piqueras⁸⁴, A. Pollo^{85,86}, K. Poppenhaeger^{12,87}, A. Quirrenbach⁶⁴, E. Rauscher²⁴, R. Rebolo^{10,88,11}, E. M. A. Redaelli⁹, S. Reffert⁶⁴, D. T. Reid⁴¹, A. Reiners⁶³, P. Richter⁸⁷, M. Riva⁹, S. Rivoire^{53,54,55}, C. Rodríguez-López¹³, I. U. Roederer^{24,89}, D. Romano⁷⁷, S. Rousseau²² J. Rowe⁹⁰, S. Salvadori^{1,2}, N. Sanna², N. C. Santos^{4,5}, P. Santos Diaz²⁸, J. Sanz-Forcada⁹¹, M. Sarajlic³⁴, J.-F. Sauvage^{52,29}, S. Schäfer⁶³, R. P. Schiavon⁹², T. M. Schmidt²⁸, C. Selmi², S. Sivanandam^{93,94}, M. Sordet²⁸, R. Sordo¹⁹, F. Sortino⁹, D. Sosnowska²⁸, S. G. Sousa⁴, E. Stempels⁶⁵, K. G. Strassmeier^{12,87}, A. Suárez Mascareño^{10,11}, A. Sulich⁶, X. Sun¹⁸, N. R. Tanvir⁹⁵, F. Tenegi-Sanginés¹⁰, S. Thibault³⁸, S. J. Thompson¹⁸, A. Tozzi², M. Turbet⁹⁶, P. Vallée^{16,17,21}, R. Varas¹³, K. A. Venn⁹⁷, J.-P. Véran⁵⁰, A. Verma²⁷, M. Viel^{98,45,6,6}, G. Wade⁹⁹ C. Waring⁵⁶, M. Weber¹², J. Weder³⁴, B. Wehbe³, J. Weingrill¹², M. Woche¹², M. Xompero², E. Zackrisson⁶⁵, A. Zanutta⁹, M. R. Zapatero Osorio⁸⁴, M. Zechmeister⁶³, and J. Zimara⁶³

¹Department of Physics and Astronomy, University of Florence, Italy ²INAF - Osservatorio Astrofisico di Arcetri, Largo E. Fermi 5, I-50125 Firenze, Italy

³Instituto de Astrofísica e Ciências do Espaço, Universidade de Lisboa, Faculdade de Ciências, Campo Grande, PT1749-016 Lisboa, Portugal ⁴Instituto de Astrofísica e Ciências do Espaço, Universidade do Porto, CAUP, Rua das Estrelas, PT4150-762 Porto, Portugal ⁵Departamento de Física e Astronomia, Faculdade de Ciências, Universidade do Porto, Rua do Campo Alegre, 4169-007 Porto, Portugal ⁶INAF - Osservatorio Astronomico di Trieste, via G. B. Tiepolo 11, 34143 Trieste, Italy ⁷Stellar Astrophysics Centre, Department of Physics and Astronomy, Aarhus University, NV Munkegade 120, 8000 Aarhus C, Denmark ⁸Departamento de Astronomia, Observatório Nacional, 20921-400, Rio de Janeiro, RJ, Brazil ⁹INAF - Osservatorio Astronomico di Brera, Via E. Bianchi 46, 23807 Merate (LC), Italy ¹⁰Instituto de Astrofísica de Canarias (IAC), E-38200 La Laguna, Tenerife, Spain ¹¹Universidad de La Laguna, Dept. Astrofísica, E-38206 La Laguna, Tenerife, Spain ¹²Leibniz Institute for Astrophysics Potsdam (AIP), An der Sternwarte 16, D-14482 Potsdam, Germany ¹³Instituto de Astrofísica de Andalucía, CSIC, Glorieta de la Astronomía s/n, 18008 Granada, Spain ¹⁴Niels Bohr Institute, University of Copenhagen, Jagtvej 128, DK-2200, Copenhagen N, Denmark ¹⁵Cosmic Dawn Center (DAWN) ¹⁶Département de Physique, Université de Montréal, 1375 Avenue Thérèse-Lavoie-Roux, Montréal, QC, H2V 0B3, Canada ¹⁷Institut de recherche sur les exoplanètes, Université de Montreal, Canada ¹⁸Cavendish Laboratory, University of Cambridge, J J Thomson Avenue, Cambridge, CB3 OHE, UK ¹⁹INAF - Osservatorio Astronomico di Padova, Vicolo dell'Osservatorio, 5, 35122 Padova, Italy ²⁰Space Science Institute, USA ²¹Observatoire du Mont-Mégantic, Université de Montreal, Canada ²²Université Côte d'Azur, Observatoire de la Côte d'Azur, CNRS, Lagrange, CS 34229, Nice, France ²³Lund Observatory, Department of Astronomy and Theoretical Physics, Box 43, 221 00 Lund, Sweden ²⁴Department of Astronomy, University of Michigan, 311 West Hall, 1085 S. University Ave., Ann Arbor, MI, 48109, USA ²⁵INAF - Observatorio Astronomico di Roma, via Frascati 33, I-00040 Monte Porzio Catone (RM), Italy ²⁶The Oskar Klein Center, Department of Astronomy, Stockholm University, AlbaNova 10691, Stockholm, Sweden ²⁷Sub-department of Astrophysics, Denys Wilkinson Building, University of Oxford, Keble Road, Oxford, OX1 3RH, UK ²⁸Observatoire Astronomique de l'Université de Genève, Chemin Pegasi 51, Versoix, CH-1290, Switzerland ²⁹Aix Marseille Univ, CNRS, CNES, LAM, Marseille, France ³⁰Centre Vie dans l'Univers, Faculté des sciences, Université de Genève, quai Ernest-Ansermet 30, 1211 Genève 4, Switzerland

³¹Université Grenoble Alpes, CNRS, IPAG, F-38000 Grenoble, France

³²Max-Planck-Institut für Astronomie, Königstuhl 17, D-69117 Heidelberg, Germany

³³Center for Space and Habitability, Gesellsschaftstrasse 6, 3012 Bern, Switzerland

³⁴Physikalisches Institut, University of Bern, Sidlerstrasse 5, 3012 Bern, Switzerland

³⁵Department of Physics, University of Warwick, Coventry CV4 7AL, UK

³⁶INAF - Osservatorio Astrofisico di Torino, Via Osservatorio 20, I-10025, Pino Torinese, Italy

³⁷Centre for Exoplanets and Habitability, University of Warwick, Gibbet Hill Road, Coventry

CV4 7AL, UK

³⁸Université Laval, Quebec, Canada

³⁹DTU Space, National Space Institute, Technical University of Denmark, Elektrovej 328, DK-2800 Kgs. Lyngby, Denmark

⁴⁰Departamento de Física Teórica e Experimental, Universidade Federal do Rio Grande do Norte, Campus Universitário, Natal, RN, 59072-970, Brazil

⁴¹Scottish Universities Physics Alliance (SUPA), Institute of Photonics and Quantum Sciences,

School of Engineering and Physical Sciences, Heriot-Watt University, Edinburgh EH14 4AS,

UK

 $^{42}\mathrm{Centre}$ for Extragalactic Astronomy, Durham University, South Road, Durham DH1 3LE,

UK

⁴³McGill University, Canada

⁴⁴INFN - Sezione di Trieste, Italy

⁴⁵IFPU - Institute for Fundamental Physics of the Universe, via Beirut 2, I-34151 Trieste, Italy ⁴⁶Instituto Mauá de Tecnologia, Brazil

⁴⁷Scuola Normale Superiore Piazza dei Cavalieri 7, I-56126 Pisa, Italy

⁴⁸IRAP, Université de Toulouse, UMR CNRS F-5277, UPS, Toulouse, France

⁵⁰NRC Herzberg Astronomy and Astrophysics Research Centre, Canada

⁵¹Dipartimento di Fisica "G. Occhialini", Università degli Studi di Milano Bicocca, Piazza della

Scienza 3, 20126 Milano, Italy

⁵²DOTA, ONERA, F-13661 Salon cedex Air - France

⁵³Laboratoire Univers et Particules de Montpellier, France

⁵⁴CNRS, France

⁵⁵University of Montpellier, France

⁵⁶UK Astronomy Technology Centre, Royal Observatory, Blackford Hill, Edinburgh, EH9 3HJ,

Scotland, UK

⁵⁷INFN - Sezione di Padova, Italy

⁵⁸Departamento de Física, Universidade Federal Rural do Rio de Janeiro, Seropédica, Rio de Janeiro, 23897-000, Brazil

⁵⁹Kavli Institute for Cosmology and Institute of Astronomy, University of Cambridge, UK

⁶⁰Thueringer Landessternwarte Tautenburg, Sternwarte 5, D-07778 Tautenburg, Germany

⁶¹Institute for Computational Science, Center for Theoretical Astrophysics & Cosmology,

University of Zurich, Winterthurerstr. 190, CH-8057 Zurich, Switzerland

⁶²Institute for Laser and Optics, Hochschule Emden/Leer, Germany

⁶³Institut für Astrophysik und Geophysik, Georg-August-Universität, Friedrich-Hund-Platz 1, 37077 Göttingen, Germany

⁶⁴Landessternwarte, Zentrum für Astronomie der Universität Heidelberg, Königstuhl 12, 69117 Heidelberg, Germany

⁶⁵Observational Astrophysics, Department of Physics and Astronomy, Uppsala University, Box 516, SE-751 20 Uppsala, Sweden ⁶⁶Observatoire Midi-Pyrénées, CNRS, Université Paul Sabatier, 14 Av. Ed. Belin 31400 Toulouse, France ⁶⁷Institute of Physics, Faculty of Physics, Astronomy and Informatics, Nicolaus Copernicus University in Toruń, ul. Grudziądzka 5, 87-100 Toruń, Poland ⁶⁸Hamburger Sternwarte, Universität Hamburg, Gojenbergsweg 112, 21029 Hamburg, Germany ⁶⁹Institute of Astronomy, Madingley Road, University of Cambridge, Cambridge CB3 0HA, UK ⁷⁰Department of Physics and Astronomy, University College London, UK ⁷¹The University of British Columbia, Canada ⁷²Centro de Astrofísica da Universidade do Porto, Rua das Estrelas, PT4150-762 Porto, Portugal ⁷³Department of Electrical Engineering, Federal University of Rio Grande do Norte, Brazil ⁷⁴Laboratory of Optical Fibers Technology, Institute of Chemical Sciences, Faculty of Chemistry, Maria Curie Sklodowska University, Sklodowska Sq 3, 20-031 Lublin, Poland ⁷⁵INAF - Osservatorio Astronomico di Palermo, Italy ⁷⁶Department of Physics and Astronomy, University of Bologna, Italy ⁷⁷INAF - Osservatorio di Astrofisica e Scienza dello Spazio di Bologna, Italy ⁷⁸Centre for Astrophysics and Supercomputing, Swinburne University of Technology, Hawthorn, Victoria 3122, Australia ⁷⁹Institute of Astronomy, Faculty of Physics, Astronomy and Informatics, Nicolaus Copernicus University in Toruń, ul. Grudziadzka 5, 87-100 Toruń, Poland ⁸⁰University of Wroclaw, Astronomical Institute, Kopernika 11, 51-622 Wroclaw, Poland ⁸¹Institut d'Astrophysique de Paris, UMR 7095, CNRS and SU, 98bis bd Arago, 75014 Paris, France ⁸²Franco-Chilean Laboratory for Astronomy, IRL 3386, CNRS and U. de Chile, Casilla 36-D, Santiago, Chile ⁸³Quebec Artificial Intelligence Institute (Mila), 6666, rue St-Urbain #200, Montréal, Québec, H2S 3H1 CA ⁸⁴Centro de Astrobiología (CSIC-INTA), Carretera de Ajalvir km 4. E-28850 Torrejón de Ardoz, Madrid, Spain ⁸⁵Astronomical Observatory of the Jagiellonian University; ul. Orla 171, 30-244 Cracow, Poland ⁸⁶National Centre for Nuclear Research, Pasteura 7, 02-093 Warsaw, Poland ⁸⁷Potsdam University, Institute for Physics and Astronomy, Karl-Liebknecht-Straße 24/25, 14476 Potsdam, Germany ⁸⁸Consejo Superior de Investigaciones Científicas (CSIC), Spain ⁸⁹Joint Institute for Nuclear Astrophysics - Chemical Evolution of the Elements, USA ⁹⁰Bishop's University, Canada ⁹¹Centro de Astrobiología (CSIC-INTA), ESAC Campus, Villanueva de la Cañada, Madrid, Spain ⁹²Astrophysics Research Institute, Liverpool John Moores University, 146 Brownlow Hill, Liverpool, L3 5RF, United Kingdom ⁹³Dunlap Institute for Astronomy & Astrophysics, University of Toronto, 50 St. George St., Toronto, Ontario, Canada M5S 3H4

⁹⁴Department of Astronomy & Astrophysics, University of Toronto, 50 St. George St., Toronto, Ontario, Canada M5S 3H4

⁹⁵School of Physics and Astronomy, University of Leicester, University Road, Leicester, LE1 7RH, UK

⁹⁶Laboratoire de Météorologie Dynamique/IPSL, CNRS, Sorbonne Université, École Normale Supérieure, PSL Research University, École Polytechnique, 75005 Paris, France

⁹⁷University of Victoria, Department of Physics & Astronomy, Elliott Building, Room 101, 3800 Finnerty Road, Victoria, BC, V8P 5C2, Canada

⁹⁸SISSA - International School for Advanced Studies, Via Bonomea 265, 34136 Trieste, Italy ⁹⁹Department of Physics and Space Science, Royal Military College of Canada, Kingston,

Ontario, Canada, K7K7B4

ABSTRACT

The first generation of ELT instruments includes an optical-infrared high resolution spectrograph, indicated as ELT-HIRES and recently christened ANDES (ArmazoNes high Dispersion Echelle Spectrograph). ANDES consists of three fibre-fed spectrographs (UBV, RIZ, YJH) providing a spectral resolution of ~100,000 with a minimum simultaneous wavelength coverage of 0.4-1.8 μ m with the goal of extending it to 0.35-2.4 μ m with the addition of a K band spectrograph. It operates both in seeing- and diffraction-limited conditions and the fibre-feeding allows several, interchangeable observing modes including a single conjugated adaptive optics module and a small diffraction-limited integral field unit in the NIR. Its modularity will ensure that ANDES can be placed entirely on the ELT Nasmyth platform, if enough mass and volume is available, or partly in the Coudé room. ANDES has a wide range of groundbreaking science cases spanning nearly all areas of research in astrophysics and even fundamental physics. Among the top science cases there are the detection of biosignatures from exoplanet atmospheres, finding the fingerprints of the first generation of stars, tests on the stability of Nature's fundamental couplings, and the direct detection of the cosmic acceleration. The ANDES project is carried forward by a large international consortium, composed of 35 Institutes from 13 countries, forming a team of more than 200 scientists and engineers which represent the majority of the scientific and technical expertise in the field among ESO member states.

Keywords: ground-based instruments, high resolution spectrographs, infrared spectrographs, extremely large telescopes, exoplanets, stars and planets formation, physics and evolution of stars, physics and evolution of galaxies, cosmology, fundamental physics

1. INTRODUCTION

The European Extremely Large Telescope (ELT) will be the largest ground-based telescope at visible and infrared wavelengths. The flagship science cases supporting the successful ELT construction proposal were the detection of life signatures in Earth-like exo-planets and the direct detection of the cosmic expansion re-acceleration. It is no coincidence that both science cases require observations with a high-resolution spectrograph.

High-resolution spectroscopy is a truly interdisciplinary tool and, during the past decades, has enabled some of the most extraordinary discoveries spanning all fields of Astrophysics, from Planetary Sciences to Cosmology. Indeed, high-resolution spectrometers have allowed astronomers to go beyond the classical domain of astrophysics and to address some of the fundamental questions of Physics. ESO has a long and successful tradition in high resolution spectroscopy as demonstrated by the exquisite suite of medium-high resolution spectrographs offered to the community of Member States. UVES, FLAMES, CRIRES, XSHOOTER and HARPS have enabled European teams to lead in many areas of research. ESPRESSO has now joined this suite of very successful high-resolution spectrographs, fulfilling the promise of truly revolutionising some of these research areas. The scientific interest and high productivity of high-resolution spectroscopy is reflected by the fact that more than

Send correspondence to A. Marconi (alessandro.marconi@inaf.it)

30% of ESO publications are based on its high-resolution spectrographs. However, it is becoming increasingly clear that, in most areas of research, high-resolution spectroscopy has reached the "photon-starved" regime with 8-10m class telescopes. Despite major progress on the instrumentation front, further advances in these fields desperately require a larger photon collecting area. Due to its inherently "photon-starved" nature, amongst the various astronomical observing techniques, high-resolution spectroscopy requires the collecting area of Extremely Large Telescopes.

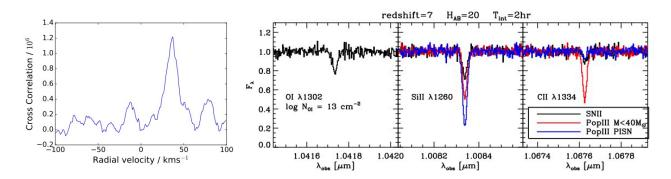


Figure 1. ANDES science highlights. Left: Cross Correlation Signal indicating the clear detection of O₂ in a Proxima-b like exoplanet in 70h of total integration (adapted from Fig. 4 of Hawker & Parry 2019, see that paper for details on the simulation). Right: Observations of a z=9 quasar with $H_{AB} = 22$ and a total integration time of 10h showing ANDES capability of distinguishing IGM enrichment by normal SNII supernovae or by low mass and pair instability Supernovae from Pop III Stars (simulations by the ANDES Science Team).

When defining the ELT instrumentation, ESO commissioned two phase-A studies for high resolution spectrographs, namely CODEX¹ (covering the 370 nm - 710 nm wavelengths range) and SIMPLE² (covering the 840 nm – 2400 nm wavelengths range). The studies, completed in 2010, demonstrated the importance of optical and near-IR high-resolution spectroscopy at the ELT. ESO thus decided to include a High-REsolution Spectrograph (HIRES) in the ELT instrumentation roadmap. At the same time, the CODEX and SIMPLE consortia realized the great scientific importance of covering the optical and near-infrared spectral ranges simultaneously: this marked the birth of the HIRES Initiative that started developing the concept of an XSHOOTER-like spectrograph, but with higher resolution, capable of providing R ~ 100.000 over the full optical and near-infrared wavelengths range. Following a community workshop in September 2012 the HIRES Initiative has prepared a White Paper summarizing a wide range of science cases proposed by the community (Maiolino et al.³) and also prepared a Blue Book with a preliminary technical instrument concept. With the start of construction of the ELT, the HIRES Initiative became a Consortium, recruiting additional institutes which expressed their interest in HIRES and responding to the ESO call for the phase-A study of HIRES. The Phase A study started in March 2016 and was successfully concluded in April 2018. Since new Institutes from USA and Canada joined the HIRES consortium, and many activities in preparation of the start of construction were performed. Finally, in December 2021, the ESO Council approved the signature of the Construction Agreement for HIRES which was then renamed ANDES (ArmazoNes high Dispersion Echelle Spectrograph).

This paper provides a general description of the ANDES project, science and consortium. In section 1 we describe the ANDES science goals and priorities, in section 3 the instrument concept and and in section 4 the consortium and its organization.

2. SCIENCE GOALS

2.1 Exoplanets and protoplanetary disks

The study of exoplanet atmospheres for a wide range of planetary objects, from gas giants to rocky planets, and from hot to temperate planets, is a primary objective in the field for the next decade. In particular, the detection of components such as molecular oxygen, water and methane in Earth- or super-Earth sized planets is considered to be truly transformational, as they may be regarded as signature of habitability or even signatures of life. Simulations of ANDES observations have been performed by Snellen et al.^{4,5} and Hawker & Parry.⁶

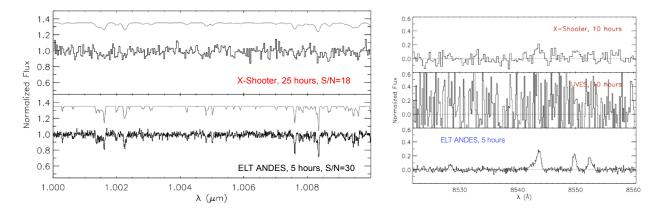


Figure 2. Left: simulated observations using VLT+XSHOOTER (top) and ANDES (bottom) of a z=7 source $J_{AB} = 20.2$. Signal-to-noise ratios per spectral channel have been calculated assuming a 25 (5) hour integration with XSHOOTER (ANDES). The top spectra in both figures are the adopted models convolved with the instrument spectral resolution. Right: simulated observations using VLT+XSHOOTER (top), VLT+UVES (middle) and ANDES (bottom) of the region below Lyman- α for a $z \approx 6$ quasars at $m_{AB} \leq 21$ mag.

ANDES will be able to probe the atmospheres in transmission during the transit of an exoplanet in front of its host star. As an example, it will be possible to detect CO_2 absorption in Trappist-1 b with a S/N of 6 in 4 transits of the planet, while O_2 absorption at 0.75 μ m can be detected in only 25 transits of the planet, i.e. less than 30 hours of observations. ANDES will also be able to directly probe exoplanets, by spatially resolving them from their host star, focussing on their reflected star light and taking advantage of the angular resolution of the ELT with AO-assisted observations. For example, it will be possible to detect the Proxima-Cen b planet in 4 nights of integration with a S/N of 8 with a relatively simple system of single conjugate adaptive optics (SCAO), similar to that used by other ELT first-light instruments. Figure 1, left, shows that ANDES will be able to detect O_2 from a Proxima-b like exoplanet in 70 h of integration.

Protoplanetary disks are a natural outcome of angular momentum conservation in star formation and are ubiquitous around young, forming stars. ANDES will be able to determine the properties of the gas in the inner star-disk region, where different competing mechanisms of disk gas dispersal are at play. This will constrain on one side the mechanisms through which the forming star acquires mass and removes the angular momentum, and on the other side the initial condition for planets formation.

2.2 Stars and Stellar Populations

The vast light-collecting power of the ELT will enable detailed high-resolution spectroscopy of individual stars, and in particular very faint red dwarfs and distant red giants in nearby galaxies, for which ANDES will be able to provide tight constraints on the atmospheric parameters. These constraints will be extremely important to characterize the stellar hosts of exoplanets. ANDES will also expand our horizon by measuring the heavyelements abundances of the most primitive and ancient stars (low mass, low metallicity) in our Galaxy and its satellites helping us to understand what is the lowest metallicity for which gas can collapse to form low-mass stars, and what are the nature and yields of the very first generation of stars (the so called Pop III stars) and their supernovae. Last, but not least, the combination of very high spectral resolving power and diffraction-limited angular resolution makes the ELT a unique resource for deepening our understanding of the physics of stellar atmospheres and nucleosynthesis processes, e.g., by allowing to spectroscopically resolve the effects of surface convection and to measure isotopic abundances of atomic species.

2.3 Galaxy Formation and evolution and the intergalactic medium

The detection of Pop III stars and the observational characterization of their properties is one of the main objectives of extragalactic astrophysics. Proto-galaxies hosting Pop III stars are expected to be too faint for direct detection. However, the signature of Pop III stars can be detected through their nucleosynthetic yields which can be potentially observed in the abundance patterns of very metal-poor absorption systems in the high-resolution, wide-range spectra of bright high-redshift sources, for example, GRB afterglows or superluminous supernovae, provided by ANDES in the NIR (Figure 1, right). The direct detection and characterization of the beginning of the reionization epoch is another very important goal in the study of galaxy formation. This process is believed to have been dominated by ultraviolet photons from the first generations of galaxies, most of which might be too faint to be observed directly even with JWST. By targeting bright quasars and GRB afterglows at high redshift as background continuum sources, ANDES will be able to study both transmission features in the Lyman- α forest and metal absorption lines associated with these reionization-epoch sources, constraining the patchiness of the reionization process, the properties of the ultraviolet background radiation and the chemical enrichment of the IGM in this epoch.

2.4 Cosmology and Fundamental Physics

The observational evidence for the acceleration of the expansion of the universe and the tensions that have been highlighted by different cosmological probes have shown that our canonical theories of cosmology and of fundamental physics may be incomplete (and possibly incorrect), and that there might be unknown physics yet to be discovered. ANDES will allow to search for, identify and ultimately characterize any new physics through several different but fundamentally inter-related observations which will enable a unique set of tests of the current cosmological paradigm. ANDES will be able to constrain the variation of fundamental physical constants like the fine-structure constant α and proton-electron mass ratio μ with the advantage, compared to laboratory measurements, of exploring variations over 12 Gyr timescales and 15 Gpc spatial scales. A detection of varying fundamental constants would be revolutionary: it would automatically prove that the Einstein Equivalence Principle is violated (i.e. gravity is not purely geometry), and that there is a fifth force. ANDES will enable a test of the CMB temperature-redshift relation, $T(z) = T_0(1+z)$, which is a robust prediction of standard cosmology but that must be directly verified by measurements. A departure from this relation can in turn reveal a violation of the hypothesis of local position invariance (and thus of the equivalence principle) or that the number of photons is not conserved. ANDES measurement will greatly improve on the existing constraints on T(z) compared to existing data. The redshifts of cosmologically distant objects drift slowly with time (the so-called Sandage effect). A redshift drift measurement is fundamentally different from all other cosmological observations and can provide a direct detection of cosmic re-acceleration, thus undoubtedly confirming cosmic acceleration, the existence of dark energy and potentially provide evidence for new physics. ANDES will be capable of detecting the redshift drift in the Ly α forests of the brightest currently known QSOs (~ 6 cm/s/decade at z = 4 for a Planck-like standard cosmology). The ELT may thus become the first facility ever to watch the Universe change in "real time".

2.5 Science Priorities

These are just a few of the many science cases that can be addressed, a collection of many of these can be found in the community white paper.³ However, in order to define the instrument baseline design a prioritization of the science cases was performed by the ANDES Science Team following criteria of scientific impact (transformational versus incremental), feasibility and competitiveness. Then, if the TLR's of the top priority science cases were enabling other science cases, the latter were not considered any further in the subsequent prioritization, as considered accomplished together with the top priority science cases. The top science priorities and associated requirements are listed below. We remark that these are not absolute science priorities, but science priorities identified with the aim of driving the instrument design.

1. Exoplanet atmospheres in transmission, requiring a spectral resolution of at least 100,000, a wavelength coverage of at least 0.50-1.80 μ m and a wavelength calibration accuracy of 1 m/s. The implementation of the above TLRs would automatically enable the following science cases:

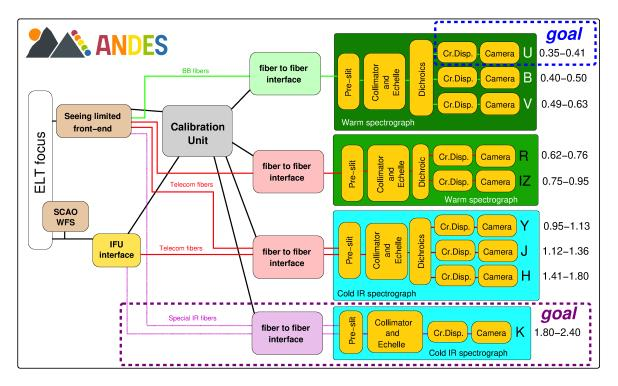


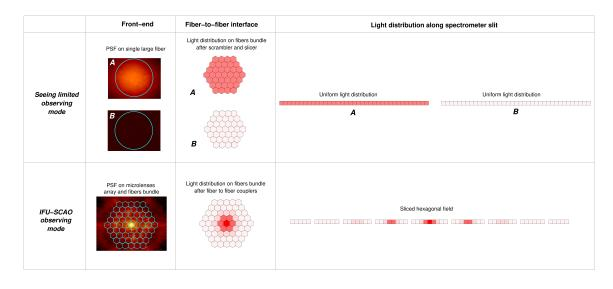
Figure 3. ANDES architectural design, outlining the instrument subsystems: Front End (seeing-limited and AO assisted with SCAO unit), Fibre Link, Calibration Unit, VIS-Blue, VIS-Red, NIR and NIR-K (cold spectrographs). Andes Logo by Alexis Lavail (Uppsala).

- reionization of the universe,
- the characterization of cool stars,
- the detection and investigation of near pristine gas,
- the study of Extragalactic transients.
- 2. Variation of the Fundamental Constants of Physics, requiring an extension to 0.37 µm in addition to the TLRs of priority 1. These extension towards the blue would also automatically enable to investigate:
 - the cosmic variation of the CMB temperature,
 - the determination of the deuterium abundance,
 - the investigation and characterization of primitive stars.

At $\lambda < 0.40 \mu m$ the throughput of the ELT is expected to be low as a consequence of the planned coating. However, even in the range 0.37-0.40 µm the system is expected to outperform ESPRESSO at the VLT, and new coating is under study by ESO and may be available a few years after first light.

- 3. Detection of exoplanet atmospheres in reflection, requiring, on top of the TLRs of priority 1, the addition of an Adaptive Optics (SCAO) system and an Integral Field Unit. Reflected-light spectra allow tracing atmospheric emission from lower altitudes on the dayside of the exoplanet. These additional TLRs would automatically enable also the following cases:
 - Planet formation in protoplanetary disks,
 - Characterization of stellar atmospheres,
 - Search of low mass Black Holes.

4. Sandage test. Its additional TLRs, are a wavelength range of 0.40-0.67 μm and a stability of 2 cm/s, enabling also:



• radial velocity searches and mass determinations of Earth-like exoplanets

Figure 4. Schematic view of the illumination and of the organization of the fibers for the two baseline observing modes of ANDES

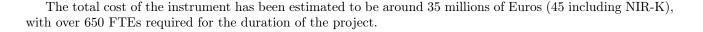
3. INSTRUMENT CONCEPT

Following phase A and further studies before the start of construction, the ANDES baseline design is that of a modular instrument consisting of three fibre-fed cross dispersed echelle spectrographs VIS-BLUE (UBV), VIS-RED (RIZ) and NIR (YJH), providing a simultaneous spectral range of 0.4-1.8 µm at a resolution of 100,000. The goal is to extend the wavelength range to 0.35-2.4 µm, with the addition of a NIR-K spectrograph. The fibre feeding allows several, interchangeable, observing modes ensuring maximization of either accuracy, throughput or spatially resolved information. Together with the SCAO module, the proposed baseline design is capable of fulfilling the requirements of the 4 top science cases.

The baseline design is summarized below but several alternatives have been evaluated during and after the Phase A study. Also, several add-ons made possible by the modular nature of the instrument have been considered. The overall concept is summarized in Figure 3: in the Front End the light from the telescope is split, via dichroics, into 4 wavelength channels: all wavelength channels are fed from the seeing-limited front end, but the infrared wavelength channels can alternatively receive adaptive optics corrected light through the integral field unit (IFU) interface.

Each wavelength channel interfaces with several fibre bundles that feed the corresponding spectrograph module. Each fibre-bundle corresponds to an observing mode and all together they constitute the Fibre Link.[?] All spectrographs, VIS-BLUE, VIS-RED, NIR and NIR-K have a fixed configuration, i.e. no moving parts, allowing to fulfil the requirements on stability. They include a series of parallel entrance slits consisting of linear micro-lens arrays each optically coupled to the fibre bundles. The split in wavelengths between the spectrographs is influenced, among other parameters by the optical throughput of the different types of fibres available on the market; therefore, the different modules can be positioned at different distances from the focal plane of the telescope (see Figure 4 for more details).

The whole instrument should be placed on the Nasmyth platform, if enough volume and mass is available. If necessary, the fibre feeding allows the VIS-RED and NIR modules to be placed in the Coudé Room, which can also host the Calibration Unit.



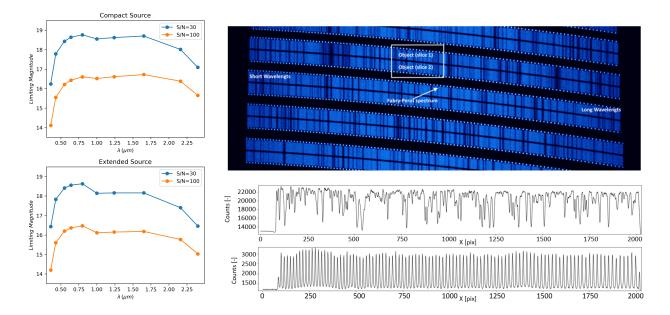


Figure 5. Left: ANDES limiting magnitudes obtained from the ETC for different S/N ratios (30 – top and 100 – bottom), compact and extended sources (left and right). Observations are in seeing-limited mode with R = 100,000 a total exposure time of 1800s. Right: ANDES E2E simulated frame. Top panel: raw data showing the spectra of a G2V star and the simultaneous calibration light from the Fabry-Perot. In the lower panel, the extracted spectra of the calibration source and the scientific target are shown.

Full end-to-end simulations are performed to evaluate the effect of technical choices on the science goals: an example is shown in figure 5, which shows a simulated ANDES raw data frame, together with the extracted spectra of the science source and of the associated Fabry-Perot for wavelength calibration. Such simulations are performed using a flexible and scalable Cloud-Based architecture, described by Genoni et al.⁷ with the adoption of in-hardware accelerated computing using the NVIDIA Cuda development system. The Exposure Time Calculator, regularly updated to take into account modifications in the design, is maintained by INAF-Arcetri and can be run at the http://hires.inaf.it/etc.html web link. This ETC can compute the limiting magnitude achievable at a given wavelength, in a given exposure time and at a given signal to noise ratio or it can compute the signal to noise ratio achievable at a given wavelength, in a given exposure time and at a given exposure time and at a given exposure time and at a given signal to noise ratio or it can compute the science Team for the extragalactic science case to show the improvement of the combination of ELT and ANDES with respect to existing, lower resolution instruments, like XSHOOTER and UVES. Although ANDES has a higher resolution and smaller spectral channels, it is able to reach much higher S/N in a much shorter time.

4. THE ANDES CONSORTIUM ORGANIZATION AND PATH TO CONSTRUCTION

The ANDES Consortium is composed of institutes from Brazil, Canada, Denmark, France, Germany, Italy, Poland, Portugal, Spain, Sweden, Switzerland, United Kingdom and USA. The full list of institutes is presented in table 1. Overall, the consortium includes 35 Institutes from 13 Countries. Consortium members are listed as authors of this paper.

The consortium is currently organized as shown in Figure 6. The Consortium is led by the PI, who is the point of contact with ESO.

The Steering Committee (SC), composed by one representative per Partner, is the ultimate decision-making body of the Consortium providing a general oversight for the Project with particular attention on Project costs and on the use of financial and human resources within the Project. The SC allows a proper connection with the funding agencies ensuring that adequate level of funding, manpower resources and infrastructures necessary to the ANDES Project are obtained.

The Executive Board (EB), composed by one representative per Country, provides regular advice to the PI and the SC on all technical and scientific matters, in order to ensure the fulfilment of the scientific objectives of the Project. The EB and the PI are responsible for preparing all the documents which require approval of the SC.

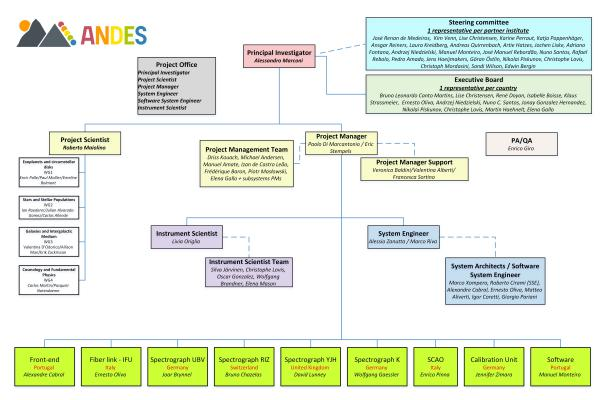


Figure 6. ANDES Consortium organization breakdown structure. ANDES logo by Alexis Lavail (Uppsala)

With a loose analogy we could associate the PI to the Prime Minister, the EB to the Government, and the SC to the Parliament.

The Project Office is composed of Project Scientist, Project Manager, Instrument Scientist, System Engineer and Software System Engineer.

The Project Scientist leads the Science team which is composed of a science team at large and of a core science team. The science team at large is composed of 4 working groups, each with a chair and two co-chairs: Exoplanets and Circumstellar Disks, Stars and Stellar Populations, Formation and Evolution of Galaxies and Intergalactic Medium, Cosmology and Fundamental Physics. The PS, as chair, the coordinators and deputies of each working group constitute the core science team. Overall, the science teams is composed of about 100 scientists.

The Project Manager leads the Project Management team and is responsible for managing the project.

The System Engineer leads the System Team which includes the managers of each of the major sub-systems and the system architects.

Finally, figure 6 also shows the countries which are leading the effort for each of thee major subsystems, as well as the major contributors for each work package.

A list of the key people in the ANDES consortium is indicated in table 2.

In December 2021, the ESO Council has approved the construction of ANDES and the signature of the Construction Agreement between ESO and INAF (the leading technical institute). The Consortium has started phase B activities with internal Welcome (remotely on January 12-13, 2022) and Kick-off (Florence, April 27-29, 2022) Meetings and is awaiting the official kick off of Phase B with ESO. Considering a completion of Phase B in 2024, the instrument should start commissioning at the telescope in 2030/2031.

5. CONCLUSIONS

The ANDES baseline design is that of three ultra-stable and modular fibre-fed cross dispersed echelle spectrographs providing a simultaneous spectral coverage of 0.4-1.8 μ m (goal 0.35-2.4 μ m) at a resolution of 100,000 with several, interchangeable, observing modes ensuring maximization of either accuracy, throughput or spatially resolved information. Overall, the studies conducted so far have shown that the ANDES baseline design can address the 4 top priority science cases, being able to provide ground-breaking science results with no obvious technical showstoppers.

The construction of ANDES includes the majority of the institutes in ESO member states with expertise in high resolution spectroscopy and will require an estimated 45 MEUR in hardware (including the K band and excluding contingencies) and about 650 FTEs. Contingencies are expected to be low (5-10%) because the proposed baseline design is based on proven technical solutions and can benefit on heritage from HARPS and ESPRESSO and other previous high-resolution spectrographs, e.g. PEPSI at the 11.8m LBT, SPIRou and CARMENES. The construction will last about 8-10 years. Therefore, with Phase B concluding in 2024, ANDES could be at the telescope as early as 2031.

Overall, ANDES is an instrument capable of addressing ground-breaking science cases while being almost (telescope) pupil independent, as it can operate both in seeing and diffraction limited modes; the modularity ensures flexibility during construction and the possibility to quickly adapt to new development in the technical as well as science landscape.

ACKNOWLEDGMENTS

The Italian effort for ANDES is supported by the Italian National Institute for Astrophysics (INAF).

The Portuguese participation is supported by FCT - Fundação para a Ciência e a Tecnologia through national funds and by FEDER through COMPETE2020 - Programa Operacional Competitividade e Internacionalização by these grants: UID/FIS/04434/2019, UIDB/04434/2020 & UIDP/04434/2020; POCI-01-0145-FEDER-032113 & PTDC/FIS-AST/32113/2017. Swedish participation in the ANDES project is made possible through the national Swedish ELT Instrumentation Consortium (SELTIC), suppored by the Swedish Research Council (VR). CJM acknowledges FCT and POCH/FSE (EC) support through Investigador FCT Contract 2021.01214.CEECIND/CP1658/CT0001. JLB acknowledges funding from the European Research Council (ERC) under the European Union's Horizon 2020 research and innovation program under grant agreement No 805445. MTM acknowledges the support of the Australian Research Council (ERC) under the European Union's Horizon 2020 research Council (ERC) under the European Union's Horizon 2020 research Council (ERC) under the European Union's Horizon 2020 research Council (ERC) under the European Union's Horizon 2020 research Council (ERC) under the European Union's Horizon 2020 research Council (ERC) under the European Union's Horizon 2020 research Council (ERC) under the European Union's Horizon 2020 research Council (ERC) under the European Union's Horizon 2020 research Council (ERC) under the European Union's Horizon 2020 research Council (ERC) under the European Union's Horizon 2020 research and innovation program under grant agreement No 804240. TMS acknowledgment the support from the SNF synergia grant CRSII5-193689 (BLUVES)

REFERENCES

- Pasquini, L., Cristiani, S., García López, R., and et al., "Codex," in [Ground-based and Airborne Instrumentation for Astronomy III], Proc. SPIE 7735, 77352F (July 2010).
- [2] Origlia, L., Oliva, E., Maiolino, R., and et al., "SIMPLE: a high-resolution near-infrared spectrometer for the E-ELT," in [Ground-based and Airborne Instrumentation for Astronomy III], Proc. SPIE 7735, 77352B (July 2010).

- [3] Maiolino, R., Haehnelt, M., Murphy, M. T., and et al., "A Community Science Case for E-ELT HIRES," ArXiv e-prints (1310.3163) (Oct. 2013).
- [4] Snellen, I. A. G., de Kok, R. J., le Poole, R., Brogi, M., and Birkby, J., "Finding Extraterrestrial Life Using Ground-based High-dispersion Spectroscopy," ApJ 764, 182 (Feb. 2013).
- [5] Snellen, I., de Kok, R., Birkby, J. L., Brandl, B., Brogi, M., Keller, C., Kenworthy, M., Schwarz, H., and Stuik, R., "Combining high-dispersion spectroscopy with high contrast imaging: Probing rocky planets around our nearest neighbors," A&A 576, A59 (Apr. 2015).
- [6] Hawker, G. A. and Parry, I. R., "High-resolution spectroscopy and high contrast imaging with the ELT: looking for O₂ in Proxima b," MNRAS 484, 4855–4864 (Apr. 2019).
- [7] Genoni, M., Landoni, M., Pariani, G., Riva, M., Bianco, A., Li Causi, G., Marquart, T., Pepe, F. A., Marconi, A., and Oliva, E., "End to end simulators: A flexible and scalable Cloud-Based architecture. Application to High Resolution Spectrographs ESPRESSO and ELT-HIRES," arXiv e-prints, arXiv:2008.05858 (Aug. 2020).

Table 1. Consortium Partners and Institutes

Country	Consortium Partners
Brazil	Board of Stellar Observational Astronomy, Federal University of Rio Grande do Norte, Natal
Canada	Observatoire du Mont-Mégantic and the Institute for Research on Exoplanets, Université de Montréal
	– COPL (Centre for Optics, Photonic and Laser), University Laval
	 Department of Physics & Astronomy, University of Victoria
	– Dunlap Institute – Dept. Astronomy & Astrophysics, University of Toronto
	– Quebec Artificial Intelligence Institute (Mila)
Denmark	Instrument Centre for Danish Astrophysics representing:
	– Niels Bohr Institute, København
	– Aarhus University
	– Danmarks Tekniske Universitet (DTU), Lyngby
France	Centre National de la Recherche Scientifique (CNRS) representing:
	– LAGRANGE, Observatoire de la Côte d'Azur, Nice
	– LAM (Laboratoire d'Astrophysique de Marseille), Marseille
	– IRAP (Institut de Recherche en Astrophysique et Planetologie), Un. Toulouse
	– IPAG (Institut de Planétologie et d'Astrophysique), Un. Grenoble Alpes
	– LUPM (Laboratoire Univers et Particules), Université de Montpellier
	– IAP (Institut d'Astrophysique de Paris)
	– LMD (Laboratoire de Météorologie Dynamique), Ecole Polytechnique
Germany	Leibniz-Institut für Astrophysik Potsdam (AIP)
	Institut für Astrophysik und Geophysik, Universität Göttingen (IAG)
	Max-Planck-Institut für Astronomie, Heidelberg
	Zentrum für Astronomie (ZAH), Universität Heidelberg
	Thüringer Landesternwarte Tautenburg (TLS)
	Department of Physics, Hamburg Observatory, Universität Hamburg (UHH)
Italy	Istituto Nazionale di Astrofisica (INAF), 'Leading Technical Institute'
Poland	Nicolaus Copernicus University in Toruń
Portugal	Instituto de Astrofísica e Ciências do Espaço, Porto
	Centro de Investigação em Astronomia/Astrofísica da Universidade do Porto
~ .	Associação para a Investigação e Desenvolvimento de Ciências, Universidade de Lisboa
Spain	Instituto de Astrofísica de Canarias
	Consejo Superior de Investigaciones Científicas (CSIC, Spain) representing:
	– Instituto de Astrofísica de Andalucía (IAA)
~ .	– Centro de Astrobiología de Madrid (CSIC-INTA)
Sweden	Lund University
	Stockholm University
<u> </u>	Uppsala University
Switzerland	Département d'Astronomie, Université de Genève
TT 1, 1 TZ1 1	Physikalisches Institut, Universität Bern
United Kingdom	Science and Technology Facilities Council representing:
	- UK Astronomy Technology Centre
	- Cavendish Laboratory & Institute of Astronomy, University of Cambridge
	- Institute of Photonics and Quantum Sciences, Heriot-Watt University
USA	Department of Astronomy, University of Michigan

Table 2.	Key persons	in the ANDES	Consortium
----------	-------------	--------------	------------

Principal Investigator	Alessandro Marconi
Steering Committee	José Renan de Medeiros, Kim Venn, Lise Christensen (chair), Karine Per-
	raut, Andreas Quirrenbach, Ansgar Reiners, Artie Hatzes, Jochen Liske, Katja
	Poppenhaeger, Laura Kreidberg, Adriano Fontana, Alessandro Marconi (PI),
	Andrzej Niedzielski, José Manuel Rebordao, Manuel Monteiro, Nuno Santos,
	Pedro Amado, Rafael Rebolo, Nikolai Piskunov, Goran Ostlin, Jens Hoeijmak-
	ers, Christoph Mordasini, Christophe Lovis, Sandi Wilson, Edwin Bergin
Executive Board	Bruno Canto, René Doyon, Lise Christensen, Isabelle Boisse, Klaus Strass-
	meier, Alessandro Marconi, Ernesto Oliva (chair), Andrzej Niedzielski, Nuno
	Santos, Jonay González Hernández, Nikolai Piskunov, Christophe Lovis, Mar-
	tin Haehnelt, Elena Gallo
Project Office	Debasta Maialina
Project Scientist	Roberto Maiolino Reele Di Marcantonio / Frie Stempele
Project Manager / Dep. System Engineer / Dep.	Paolo Di Marcantonio / Eric Stempels Alessio Zanutta / Marco Riva
Software System Engineer	Roberto Cirami
Instrument Scientist	Livia Origlia
PA/QA	Enrico Giro
Science Team	
Chairs & Co-Chairs	Enric Pallé, Emeline Bolmont, Paul Molliere (WG1: Exoplanets & Circum-
	stellar Disks) – Ian Roederer, Carlos Allende Prieto, Julián Alvarado-Gómez
	(WG2: Stars & Stellar Populations) – Valentina D'Odorico, Allison Man,
	Erik Zackrisson (WG3: Galaxies & Intergalactic Medium) – Carlos Martins,
	Pasquier Noterdaeme, Michael Murphy (WG4: Cosmology & Fundamental
	Physics)
System Team	Driss Kouach, Michael Andersen, Manuel Amate, Izan de Castro Leao, Fred-
	erique Baron, Piotr Maslowski, Elena Gallo, Veronica Baldini, Valentina Al-
	berti, Francesca Sortino (Project Management Team & Support) – Silva Jarvi-
	nen, Christophe Lovis, Oscar Gonzalez, Wolfgang Brandner, Elena Mason
	(Instrument Scientists Team) – Marco Xompero, Roberto Cirami, Alexandre
	Cabral, Ernesto Oliva, Matteo Aliverti, Igor Coretti, Giorgio Pariani (System
	Architects)
Subsystem Managers	Alexandre Cabral (Front End), Ernesto Oliva (Fibre Link), Joar Brynnel (UBV
	Spectrograph), Bruno Chazelas (RIZ Spectrograph), David Lunney (YJH Spec-
	trograph), Wolfgang Gaessler (K Spectrograph), Enrico Pinna (SCAO), Jen-
	nifer Zimara (Calibration Unit), Manuel Monteiro (Software)