

Forest management prolongates the CO2 sink in ageing oak stands

Soisick Figuères, François Ningre, Simon Martel, Denis Loustau

▶ To cite this version:

Soisick Figuères, François Ningre, Simon Martel, Denis Loustau. Forest management prolongates the CO2 sink in ageing oak stands. ICOS international conference, Sep 2022, Utrecht, Netherlands. hal-03778033

HAL Id: hal-03778033 https://hal.science/hal-03778033

Submitted on 15 Sep 2022

HAL is a multi-disciplinary open access archive for the deposit and dissemination of scientific research documents, whether they are published or not. The documents may come from teaching and research institutions in France or abroad, or from public or private research centers. L'archive ouverte pluridisciplinaire **HAL**, est destinée au dépôt et à la diffusion de documents scientifiques de niveau recherche, publiés ou non, émanant des établissements d'enseignement et de recherche français ou étrangers, des laboratoires publics ou privés.

Forest management prolongates the CO₂ sink in ageing oak stands.

Soisick Figueres¹, François Ningre², Simon Martel³, Denis Loustau¹

¹UMR 1391 ISPA, Bordeaux Science Agro, INRAE, 33140 Villenave d'Ornon, France, ²UMR 1434 SILVA, AgroParisTech, INRAE, 54000 Nancy, France, ³CNPF-IDF, 75000 Paris, France.

Key findings.

- 1. Ageing sessile and pedunculate oak stands can still accumulate carbon and positively respond to thinning.
- 2. Management maintains oak forests as net CO_2 sinks by reducing drought vulnerability and **competition**, while unmanaged are more prone to collapse under high water stress.
- 3. Adaptive management including "water-stress" thinnings is more efficient than other managements options.

Introduction.

Although it has been shown that old-growth forests can still act as carbon sinks, little is known about the permanence of these sinks under climate change [1-2]. It depends on the growth and mortality of trees which are controlled by the interplay between size effects [3-4], climate and pollution drivers [5-7], and management, including legacy effects [9]. In France, sessile and pedunculate oaks have reached their Southern and altitudinal margins and half of the oak production forests are over 80 years old and would need to be regenerated before 2100 [10]. In the meantime, an increasing number of oak forests are showing dieback signs due to extreme climate events [5-8]. This modelling experiment investigates how management would impact carbon sink permanence in ageing oak forests. We tested the model ability to reproduce the historical growth (15 stations) and carbon balance (3 stations) of oak forests in Europe and projected 11 old oak forests from 2015 to 2100 under three management and four climate scenarios.

Model evaluation.

The model GO+ [11] was evaluated using observations from fluxes measurements performed above oak forests (3 stations across Europe belonging to ICOS-RI and Fluxnet) and long-term inventories (15 stations across France). The latter are even-aged oak forests made of pedunculate and sessile oaks. The set of ecophysiological parameters values used is unique since the model is not site calibrated.

Acknowledgements.

Fluxnet and ICOS for fluxes data (N. Delpierre – Barbeau, M. Wilkinson – Alice Holt, H. Marjanovik – Jastrebarsko).

UMR SILVA for the support of the long-term LerFob experimental network (F. Ningre).

Copernicus Climate Change Service CDS for ERA5 hourly data on single levels from 1959 to present.

Financial support provided by MASA (project Forêts-21) and ADEME (project BIOSYLVE).

FLUXES COMPARISON (BARBEAU, FRANCE). 200 200 150



DE L'AGRICULTURE ET DE LA SOUVERAINETÉ



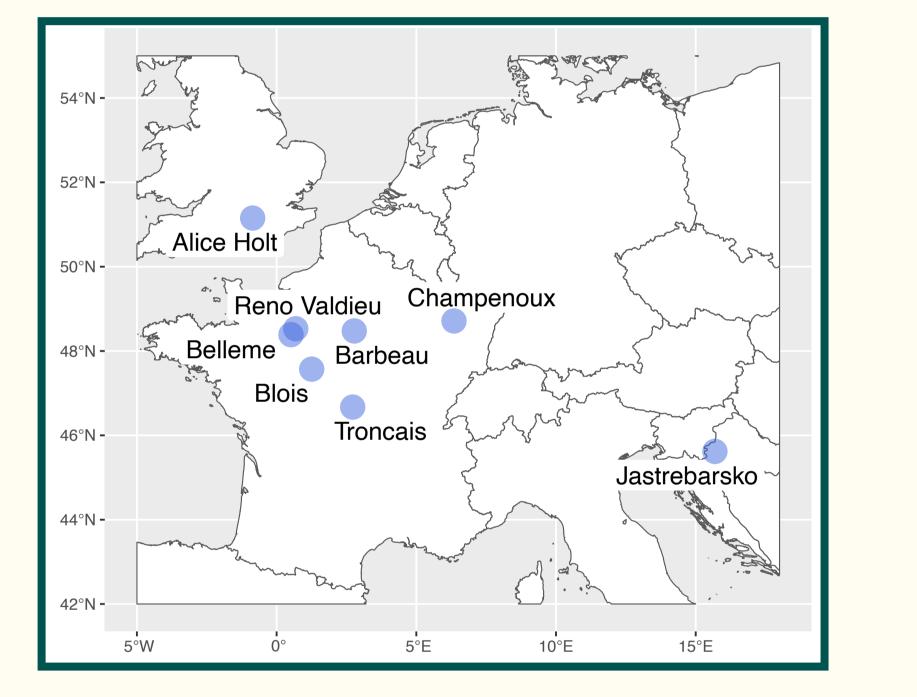


Soutenu par

MINISTÈRE

Liberté Égalité Fraternité

ALIMENTAIRE



- At the flux sites, the site and soil parameters were provided by the station P.I.s and completed using different data sources.
- Historical tree growth from 1928 to 2015 was simulated using available management data for each site in terms of thinning (basal area and number of stems removed).
- Meteorological data was reconstituted using ERA-5 interim products.

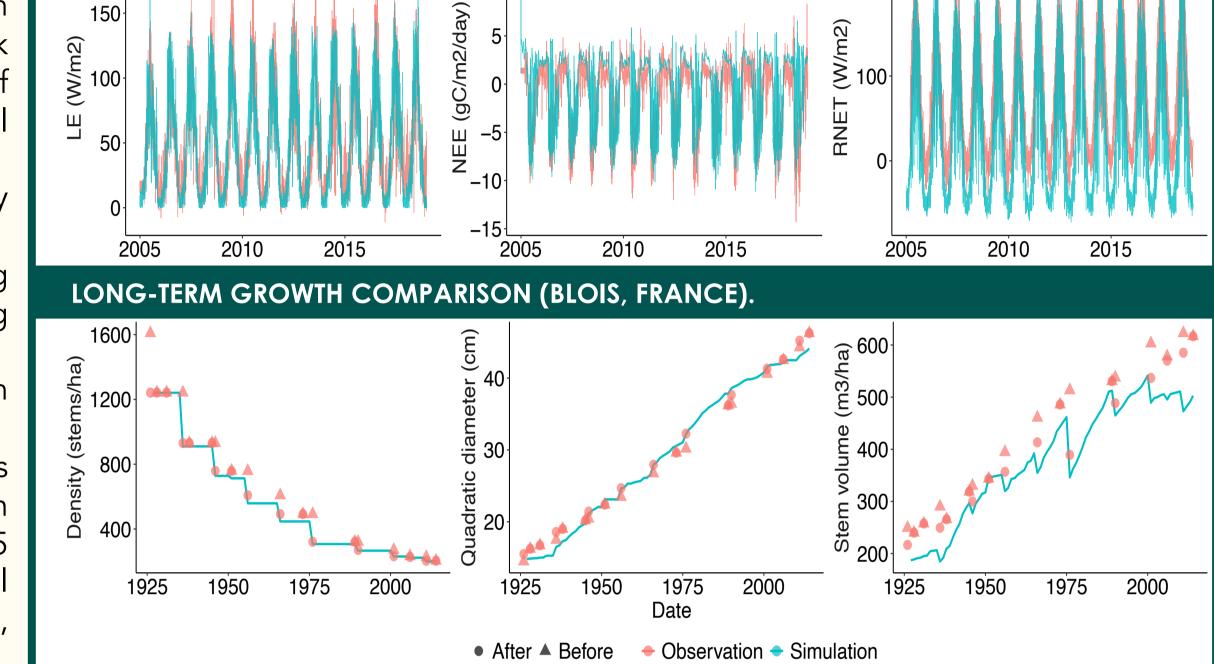
The opposite figures present evaluation results. The top plots compare latent heat flux (LE), CO2 flux (NEE) and net radiation (RNET) measured and simulated at the Barbeau station from 2005 to 2020. The plots below illustrate the comparison of model predictions with historical growth inventory at Blois (1928-2015), one of the 15 stations examined.

Projections experiment.

The eleven stands used for the model evaluation were projected from 2015 to 2100 according to the protocol detailed in the opposite table. Daily meteorological data were downloaded from the Météo-France Drias portal (2014 and 2020 releases) and recalculated at a hourly time step. Stands were initialized in 2015 using the last inventory data.

In this experiment, the reduction of tree density is provoked either by mortality (carbon starvation due to water stress or self thinning [12] due to competition) or regular thinning operations. The mortality due to hydraulic failure was not implemented in the model version used [13]. The results shown here are a subset of an extended experiment where 3 RCPs, 11 management options and a range of soil types were simulated for oaks, pines, beech and Douglas fir [14].

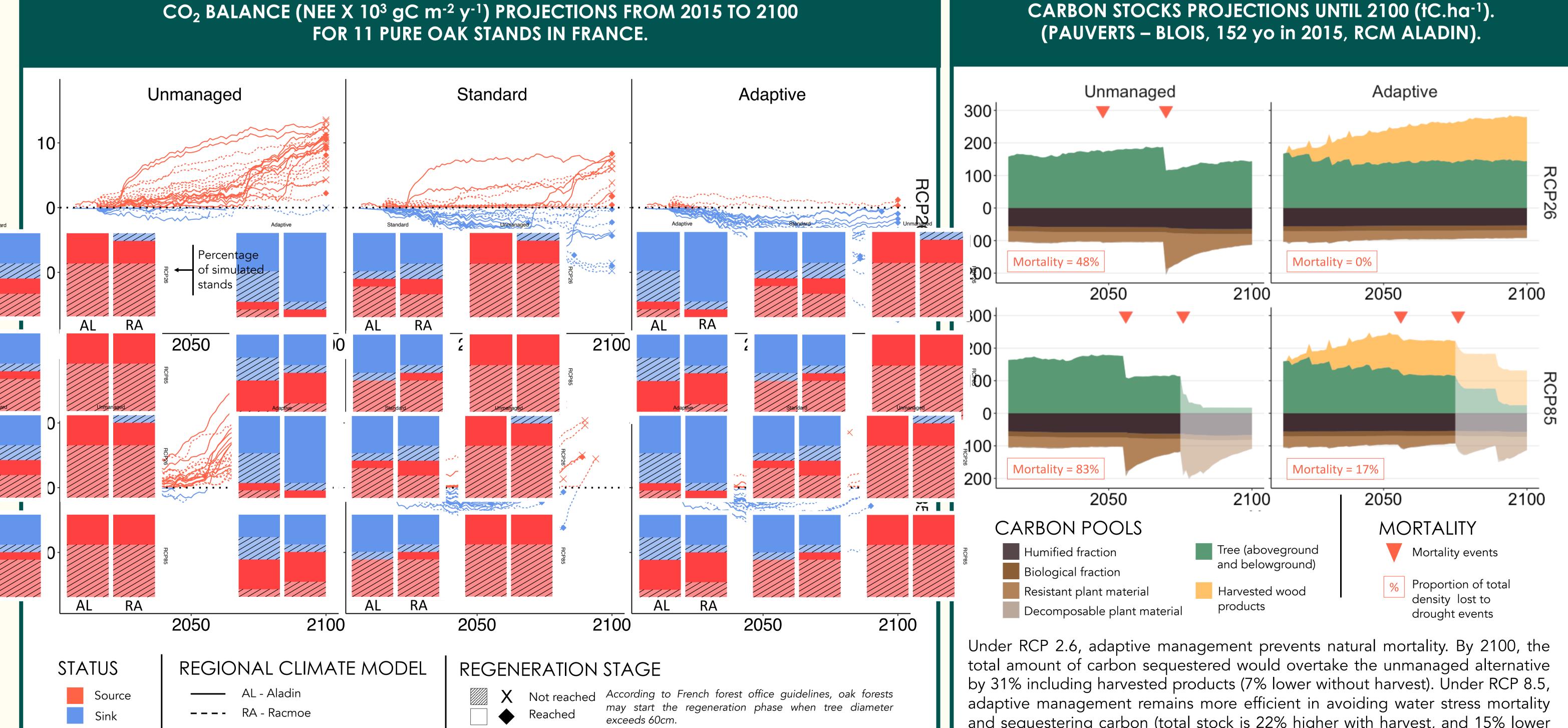
2 REGIONAL CLIMATE	2 CLIMATE SCENARIOS	3 MANAGEMENTS	11 STANDS
MODELS (RCMS)	(RCPS)	SCENARIOS	
 Aladin (Drias 2014) Racmoe (Drias 2020) 	• RCP 2.6	 Unmanaged (self-thinning) Standard (thinning triggered by competition) 	Pure, even aged oak stands, aged from



• RCP 8.5

• Adaptive (thinning triggered by competition, cumulative water stress and diameter increment).

100 to 200 years old in 2015. Standard management applied until 2015.



Simulation are stopped when stand density < 50 stems ha⁻¹, basal area G < 15 m² ha⁻¹ or competition index RDI < 0.4. The box plots give the distribution of stands reaching regeneration stage (plain colors) or stopped before (hatched area). Management maintains at least 50% of the oak stands as net CO2 sinks (blue) over the next century regardless of the climate scenario. Unmanaged stands are mostly net CO2 sources (red) since the beginning of the simulation due to the higher tree density leading to a lower photosynthesis/respiration ratio. Various observations in central Europe confirm the negative impact of tree density on oaks survival [8, 12-13]. Forest management with frequent thinnings sustained tree growth allowing stands to reach the regeneration stage. At least 50% of the managed stands (against 36% of the unmanaged stands) reached a mean DBH>60 cm. Also, the triggering of thinnings by the criterion of cumulative stress proves to be more efficient than the standard regime based solely upon the competition index.

and sequestering carbon (total stock is 22% higher with harvest, and 15% lower without.) Forest management implemented in these simulations regulates the standing biomass and the leaf area index (LAI), which reduces rainfall interception and tree transpiration, and slows down soil water depletion, thereby delaying the occurrence and severity of water stress episodes.

While dead trees are directly transferred to soil organic matter pools and decomposed in the unmanaged stand, harvesting stems by adaptive management builds up an ex-situ carbon stock, where timber is transformed into various products that contribute to the substitution of the emissions of fossil carbon [15]. Indeed, the role of management in forest carbon storage capacity strongly depends on the life span of harvested wood products.