

Flexible use of contact calls in a species with high fission-fusion dynamics

Margarita Briseño Jaramillo, José Roberto Sosa Lopez, Gabriel Ramos-Fernandez, Alban Lemasson

► To cite this version:

Margarita Briseño Jaramillo, José Roberto Sosa Lopez, Gabriel Ramos-Fernandez, Alban Lemasson. Flexible use of contact calls in a species with high fission-fusion dynamics. Philosophical Transactions of the Royal Society B: Biological Sciences, 2022, 377 (1860), pp.20210309. 10.1098/rstb.2021.0309. hal-03775365

HAL Id: hal-03775365 https://hal.science/hal-03775365

Submitted on 14 Feb 2023

HAL is a multi-disciplinary open access archive for the deposit and dissemination of scientific research documents, whether they are published or not. The documents may come from teaching and research institutions in France or abroad, or from public or private research centers. L'archive ouverte pluridisciplinaire **HAL**, est destinée au dépôt et à la diffusion de documents scientifiques de niveau recherche, publiés ou non, émanant des établissements d'enseignement et de recherche français ou étrangers, des laboratoires publics ou privés.



Distributed under a Creative Commons Attribution 4.0 International License

1 2 3	1 2	Flexible use of contact calls in a species with high fission-fusion dynamics
4 5 6 7	3 4 5	Briseño-Jaramillo Margarita ¹ , Sosa-López José Roberto ² , Ramos-Fernández Gabriel ^{3,4**} , Lemasson Alban ^{5,6**}
8 9 10 11 12 13		¹ Instituto de Neuroetología, Universidad Veracruzana Xalapa, Ver., México ² Centro Interdisciplinario de Investigación para el Desarrollo Integral Regional Unidad Oaxaca (CIIDIR), Instituto Politécnico Nacional, Oaxaca, México ³ Instituto de Investigaciones en Matemáticas Aplicadas y en Sistemas, Universidad Nacional Autónoma de México, Ciudad de México, México
14 15 16	11 12 13	⁴ Centro de Ciencias de la Complejidad, Universidad Nacional Autónoma de México, Ciudad de México, México ⁵ Univ Rennes, Normandie Univ, CNRS, Ethologie Animale et Humaine, U.M.R. 6552 - EthoS,
	14	Rennes, F-35000, France ⁶ Institut Universitaire de France, Paris, France
22 23	16	Tel.: (0052) 55 1 5531072054
24 25 26		e-mail: mbriseno@uv.mx
27 28	19	Margarita Briseño-Jaramillo ORCID ID: 0000-0002-0205-9503
29 30 31	20	José Roberto Sosa-López ORCID ID: 0000-0002-0120-0704
32 33	21	Gabriel Ramos-Fernández ORCID ID: 0000-0001-7175-3905
34 35 36	22 23	Alban Lemasson ORCID ID: 0000-0001-8418-5601
38 39	24	**G. Ramos-Fernández and A. Lemasson contributed equally to this work.
40 41 42 43	25 26	
44 45	27	ABSTRACT
46 47 48	28	
49 50		The 'social complexity hypothesis' posits that complex social systems (that entail high uncertainty)
51 52 53		require complex communicative systems (with high vocal flexibility). In species with fission-fusion
53 54 55		dynamics, where the fluid composition of temporary subgroups increases the uncertainty with which
56 57		group members must manage their social relationships, vocal communication must be particularly
58 59 60		flexible. This study assessed whether contact call rates vary with caller and audience characteristics
	34	in free-living spider monkeys, as well as with fission and fusion events. Adult females and immature

http://mc.manuscriptcentral.com/issue-ptrsb ACCEPTED MANUSCRIPT / CLEAN COPY 1

35

1

2

individuals called more when in small audience settings, while audience size did not influence adult

males. Adults called more when in the presence of the opposite sex, whereas immatures vocalized more in subgroups composed only by females. Females also called more when with their mature sons. We found higher call rates in periods during which fission and fusion events took place than in periods with more stable compositions and when the composition after a fission or fusion event changed from one sex to two sexes. A flexible use of contact calls allows individuals to identify themselves when they join others, particularly if they are members of the opposite sex. This sociospatial cohesion function reduces the uncertainty about subgroup composition.

Key words: Vocal flexibility, contact calls, social uncertainty, audience effect, New World monkeys

INTRODUCTION

According to the "social complexity hypothesis for communicative complexity", patterns of communication and patterns of social organization are functionally related [1,2]. Animals living in complex social groups should thus use complex communication systems. Several studies have shown support for this hypothesis in the case of vocal signals from a broad range of taxa, including primates, with an impact of social complexity on vocal repertoire composition [3–5], acoustic diversity and plasticity [6–8], vocal exchange rules [9] and context-dependent call rate flexibility [10,11]. However, given that the motor control that non-human primates have over their vocal tracts is limited [12] and that their vocal repertoires are composed by a limited number of call types [13,14], an effective way to deal with this problem, in the context of a complex social environment, is to use the same type of vocalization in a flexible way to transmit different messages or to fulfill different social functions. Evidence of vocal flexibility under social influences (see also "pragmatic flexibility" in [15]) has been provided in several nonhuman primate species [16,17].

ACCEPTED MANUSCRIPT

CLEAN COPY

Page 4 of 30

2 While there is no consensus about the definition of social complexity [18], it is widely 3 accepted that uncertainty is a prominent characteristic of complex systems [11]. Fission-fusion 4 dynamics, a property of animal groups that split in temporary aggregations (subgroups from here on; 5 [19], can lead to a high variability in subgroup composition. This variability implies a highly variable 6 social context in which any group member may find itself. In an effort to quantify this variability in 7 subgroup composition, Ramos-Fernandez et al. [20] used information theoretic measures of the 8 amount of uncertainty found in the composition of subgroups formed by different species. This 9 uncertainty is higher in species with high degrees of fission-fusion dynamics, like spider monkeys 10 (*Ateles geoffroyi*) and chimpanzees (*Pan troglodytes*), than in multi-level species that form variable 11 subgroups but with a more predictable composition, like geladas (*Theropitecus gelada*). In spider 12 monkeys and chimpanzees, individuals experience a high level of uncertainty about the particular set 13 of associates they have at any given time. Thus, it is expected that these species will have developed 14 behavioral mechanisms to reduce this uncertainty [20,21].

The vocal repertoire of nonhuman primates is typically composed of several acoustically and functionally distinctive types of calls. Some of these call types have a clearly identifiable function, such as alarm calls (associated with the presence of danger) [22], threat or distress calls (associated with social conflicts) [23], or food calls (associated with foraging and feeding) [24,25]. Other call types, are emitted at any time of day in a wide variety of contexts [26]. Within this category is the so-called "contact call", the signal type with the highest individual acoustic variability within the repertoire [27]. In most nonhuman primates, these call types may function for regulating spatial cohesion facilitating the location of group members by auditory signals, an essential requirement for species living in visually dense habitats [26,28] and that experience high uncertainty in the composition of their subgroups, as mentioned above. But these calls may also function, in a nonmutually exclusive way, in regulating social cohesion by facilitating and maintaining social bonds [29]. In fluid societies, identifying callers at a distance could play an important role in maintaining social relationships by reducing the uncertainty about the presence/absence of important partners.

http://mc.manuscriptcentral.com/issue-ptrsb

ACCEPTED MANUSCRIPT

CLEAN COPY

Page 5 of 30

1

89 There is evidence that shows that spider monkeys use contact calls for both spatial and social cohesion. It is known that one of these calls, the whinny call, contains information about caller identity and they have been shown to allow individuals to obtain information about subgroup members' locations[30,31]. They can serve a spacing function by which callers regulate their positions relative to each other through an evaluation of potential consequences based on their relationships [32]. Whinnies could thus help to mediate interindividual spacing during contexts where too much proximity increases feeding competition, and this seems particularly true for females who experience a lot of competition and call more than males during foraging [32]. In line with that, there is evidence that contact call rates, more so again for females, are positively correlated with the number of individuals joining or leaving their subgroup [32]. In addition, playback experiments showed that whinnies can promote the approach of close associates of a caller compared to other, less closely related, individuals [30,31]. Whinnies are loud enough to be audible by any member of a given subgroup and beyond [30]. Ordóñez-Gómez et al. [33] showed that individuals even lower the fundamental frequency of whinnies to facilitate communication and to maintain contact with distant individuals (those traveling outside their subgroup). Social cohesion is also supported by Briseño-Jaramillo et al. [34] showing that call-matching between two individuals is higher between preferred grooming partners, in line with the Dunbar's "grooming-at-distance" hypothesis [35].

The evidence points at the whinny's main function being related to regulating subgroup composition, by promoting the cohesion between callers and their closely associated recipients, and at the same time the repulsion of other recipients of the same call who are not closely associated with the caller. It is not yet clear, however, how individuals use their calls in contexts that vary in the uncertainty levels (e.g. during fusion, fission or stable periods). During these changing periods, could the whinnies function in maintaining sex-segregation and regulating sex-encounters? During stable periods, could whinnies function in the coordination of interindividual distances to different audience compositions? If so, will it be reflected in call rates at the individual and subgroup level? And

2 115 finally, it is not known whether the presence of a specific individual in the audience modifies 4 116 individual vocal behavior.

6 117 7

1

3

5

8

9

56

118 In this study, we take advantage of the large variability in subgroup composition shown by 10 11119 the species to evaluate how vocal behavior at the individual and subgroup levels varies between 12 $^{13}_{14}120$ different social contexts. We evaluate whether different age-sex classes flexibly use contact calls in 15 16¹²¹ diverse social contexts and whether fission and fusion events, when subgroup composition changes, 17 18122 are also associated with differences in calling behavior. Spider monkeys occupy large areas of dense 19 20123 forest habitats with patches of fruit trees that change seasonally [36]. They live in groups with a high 21 ²² 23¹²⁴ degree of fission-fusion dynamics, where the size and spatial cohesion of subgroups is dynamically 24 25125 adjusted depending on the availability and distribution of food [37,38]. Sex is clearly a structuring 26 27126 factor of these subgroups, as its more common to observe single- than mixed-sex subgroups [39]. 28 ²⁹₃₀127 Adult males are philopatric and more socially active than adult females [40], developing strong, 31 32¹²⁸ long-lasting relationships with one another and cooperating to compete with neighboring groups' 33 males [41]. Conversely, adult females disperse from their natal group and do not establish strong 34129 35 ³⁶130 37 bonds with kin group members [42]. Thus, males are keen to maintain social bonds, while females 38 39¹³¹ are less gregarious [43]. Hence, the value of adult female relationships is assumed to be low [44], as 40 41132 they spend less time with other group members than adult males and form smaller subgroups or 42 43133 forage alone with dependent offspring [45,46], interacting affilatively less than males do amongst 44 45 46¹³⁴ them [39]. Mixed-sex relationships involve high rates of aggression from males to females, including 47 48135 coalitionary behaviors between males when they are in mixed-sex subgroups [39]. However, male-49 50136 female relationships can vary in different circumstances (e.g. the reproductive status of females) [43] 51 ⁵²137 53 or kinship (e.g. long-term associations between mothers and mature males offspring) [47]. 54 55138

57139 Specifically, we studied how individuals of different age/sex classes flexibly modify their 58 ⁵⁹140 60 vocal behavior according to the social context by testing how contact call rates vary according to three factors: subgroup size and composition, and presence of specific individuals in the subgroup. 141

ACCEPTED MANUSCRIPT

http://mc.manuscriptcentral.com/issue-ptrsb

FAN COPY

Page 7 of 30

1

2 142 We also studied how fission and fusion events affect the calling rate at the level of the subgroup, by comparing their calling rate during periods when subgroups come together and they split in two, compared to other periods when no fission or fusion event occurs. We hypothesized that 1) if contact calls are used to regulate inter-individual distances (notably via the attraction and repulsion of conspecifics, depending on their social relationships), then subgroup size should differentially affect male and female calling behavior. Because competition (notably for food) affects females more than males [48] and because they are less invested than males in the regulation of social relationships in general [44], we predicted that large subgroups would inhibit female calling but stimulate male calling. Due to strong maternal influence, we expected that immature individuals would present the same pattern as mature females. Second, whinnies could help in the regulation of subgroup composition and notably the presence of the same or opposite sex, as callers are approached by close associates and potentially avoided by others [32]. We hypothesized that, 2) if whinnies function in coordinating sex-segregation and regulating sexencounters, contact call rates would depend on the sexual composition of the audience. We expected call rates in adult females and males to be affected by the presence of the opposite sex in the audience, especially in the case of males, who have been shown to engage in higher coalition rates with other males when in the presence of females. Due to the lack of sexual maturity, we also did not expect immatures to be affected by the presence of the opposite sex in the same way than mature sex subgroups, compared to other times when fusions led to the same sex-based composition or when there were no fusion events.

METHODS

Study site and subjects

Field work was conducted during 98 days in total from September 2016 to April 2017. The study site is located within the Otoch Ma'ax Yetel Kooh reserve, close to the Punta Laguna village in the Yucatan Peninsula, Mexico (20 ° 38' N, 87 ° 38' W). Further details about the study site can be

2 168 found in Ramos-Fernandez et al. [20]. One observer (MBJ) collected all the data on a single and 4 169 habituated group of free-ranging black-handed spider monkeys (Ateles geoffrovi), composed of 40 170 individuals (see Table S1 in Supplementary material). Individuals were identified based on facial and 171 genitalia markings and on pelage coloration. In this study we considered individuals as adults if they were at least five years old [49,50]. 11172

Behavioural observations

1

3

5 6

7 8

9 10

12 13 14173

15 16

18

20

23

25

27

30

32

34

39

41

46

17174 Spider monkeys live in groups that constantly vary in size, cohesion and composition [37]. We ¹⁹175 considered all individuals within 30 m from one another at a given time as members of the same 21 22 subgroup [30]. Observations were conducted on all individuals, older than one year old, which 24177 included 20 matures (6 males, 14 females) and 16 immatures (7 males, 9 females). Immatures were on 26178 average 3.0±1.3 years old throughout the study period. Individuals less than one year old were not ²⁸ 29¹⁷⁹ included in the analysis since they were never recorded emitting the contact call types included in this ₃₁180 study. Different subgroups were followed during consecutive days for periods of 4 to 8 hrs. per day 33181 (i.e., 32 hours per week) for a total of 548 hours. Because the size and the composition of these ³⁵182 36 subgroups can be widely variable (subgroup size 8.1±5.0 individuals), the observed subgroup was 37 38¹⁸³ semi-randomly selected, trying to equalize the total number of observation hours per individual 40184 (83.7±15 hours per individual, see supplementary material). To do so, the observer followed different 42185 43 subgroups on consecutive days and switched subgroups whose composition did not change after three 44 45</sub>186 hours in a given day. Therefore, the time spent with a given subgroup varied (3hrs16min±1hr38min).

47 48¹⁸⁷ All contact call emissions were recorded using the all occurrence sampling method, collecting 49 50188 all utterances given by any individual in the subgroup during a given time period [51]. Spider monkeys' 51 52189 whinnies (including the two subtypes: low- and high-pitched whinnies [52] are easily recognizable by 53 ⁵⁴190 ear as they show a stereotyped acoustic structure composed of a series of repeated frequency modulated 56 57191 elements [34,53]. The identities and time of all individuals joining (fusion) and leaving (fission) the 58 59192 sampled subgroup were monitored continuously, allowing for the calculation of the time that each 60 individual spent in the same subgroup with each other. To ensure the reliability of the identification of 193

ACCEPTED MANUSCRIPT /

CI FAN COPY

1

3

5 6

7 8

9 10

12

15

17 18

20

25

30

32

34 35

2 194 all sampled individuals, the observer (MBJ, systematically positioned in the center of the area occupied 4 195 by the subgroup) was assisted by one to three experienced research assistants who were distributed all 196 around in order to have visual access to all subgroup members and helped with the tracking and the 197 identification of the individuals and their whinnies. We thus recorded a total of 3340 of whinnies from 11198 mature individuals and 743 whinnies from immature individuals, failing to identify callers in our ¹³199 14 observed subgroup on 157 occasions.

¹⁶200 **Data processing**

¹⁹201 To evaluate if the changes in audience size and composition affected individual call rates, all ²¹ 22²02 observations were distributed into different time periods during which the composition of the studied 23 24203 subgroup remained stable. For example, if during an observation lasting 3 hours in total, a subgroup 26204 27 member left after 1 hour, two stable periods of time (one lasting 1 hour and a second one lasting 2 ²⁸205 hours) were distinguished. For each such period of time, we counted the number of contact calls (per ₃₁206 unit of observation time) emitted by each individual and listed the following associated characteristics 33207 of the audience:

36208 37 ³⁸209 39 40 41210 42

43 44²¹¹

45 46212

47 48213 49

⁵⁰₅₁214

52 53215

57

Subgroup size: The total number of individuals present in the audience, that is the subgroup size of the caller minus 1;

Subgroup composition: "Alone" (i.e. single adult subject or mother with immature offspring; this was named "only-mother" when the study subject was an immature offspring knowing that immature individuals were never observed alone and never observed alone with mature males), "same-sex" (i.e. only mature individuals of the same sex as the caller are present), "opposite-sex" (i.e. only mature individuals of the opposite sex as the caller are present), "both-sexes" (i.e. mixed-sex audience).

55 54 55 56216 Presence or absence of mature male offspring "with and without son" (for mothers only).

58 59217 To evaluate if the fission and fusion events affected the occurrence of contact call rates, we used the 60 218 subgroup call rate as opposed to the individual call rate in order to have a sufficient time of observation

ACCEPTED MANUSCRIPT

http://mc.manuscriptcentral.com/issue-ptrsb

/ CLEAN COPY

2 219 under different conditions. We counted the number of calls emitted by all subgroup members 45 min 4 220 before and 45min after a fission-fusion event (only fusion, only fission or both fission and fusion). We 221 noted the "composition of the audience" (only females, only males, both sexes, alone) before and after <u>9</u> 222 this fission-fusion event, and we noted if the social composition remained in the same "audience sex 11223 composition" (one sex-one sex, both sexes-both sexes) or if it changed (one sex-both sexes, both sexes-¹³224 14 one sex). For comparative purposes, we considered 90 min as an optimal period of time to see the 15 16²²⁵ impact of an audience change, since that is the average time that a subgroup remains stable (i.e. without 18226 fissions or fusions; [54]). All calls collected outside of these periods with fission-fusion events were 20₂₂₇ 21 considered to occur during stable periods. We included periods shorter than 90 min when for any ²²₂₃228 reason we could not follow the subgroup. Consequently, when during the 45 min after the social 25229 change there was any other social change, the time of the fission-fusion event was prolonged, we noted 27230 28 the total duration.

30231 Statistical analysis

33232 To test the effects of size and sex composition of audience on individual contact call rate, we built a ³⁵233 36 generalized linear mixed model (GLMM) per age-sex category, conducting a total of four analyses for 37 38²³⁴ different individual categories: mature females, mature males, immature females and immature males. 40235 For each model, fixed effects were the subgroup composition categories and the number of individuals. 42236 43 To assess the effects of presence (1) or absence (0) of a mature son, we ran an additional GLMM. 44 45²³⁷ Caller identities and the date of observation were included as random factors for all models. Since our 47238 dependent variable was a rate, we ran GLMMs using a Poisson distribution with a log-link function 49239 [55]. For all the GLMM models, we compared a null model including only the random factors with a ⁵¹₅₂240 full model including all fixed effects and their interactions. We compared the null and full models 53 54241 using a likelihood ratio test (LRT) with the ANOVA function [56]. We selected the full model as the 56242 final if the LRT was significant and only then performed Tukey post hoc comparisons. We used the ⁵⁸243 59 *lme4*, visreg and multcomp packages [57,58] in R (R Core Team 2016).

55

57

1

3

5 6

7 8

10

12

17

19

24

26

29

31 32

34

39

41

46

48

50

http://mc.manuscriptcentral.com/issue-ptrsb

ACCEPTED MANUSCRIPT / CLEAN COPY

Page 11 of 30

1

2 244 To test whether call rate varied with fission-fusion events (where periods were categorized into fusion only, fission only, both fission and fusion and stable) and whether call rate varied with changes in "audience sex composition" (one sex-one sex, one sex-both sexes, both sexes-one sexe, both sexesboth sexes), we conducted two general linear models (GLM) tests. In addition, we explored whether call rate varied before and after fission-fusion events or changes in "audience sex composition". We ran a linear mixed model (LMM) with fission-fusion event, changes in audience sex composition and time (before and after social events or changes in audience sex composition) as fixed effects, call rate as dependent variable, and identity of the event as random effect. We included in the model all main effects and the interactions between "fission-fusion event" and the "before or after the event" (45min before and after change) and "changes in audience sex composition" and "before or after the event". Because call rate residuals did not meet the assumptions of no significant outliers and normal distribution, we log-transformed call rate to meet both assumptions. The variances were homogeneous (Levene's test: p = 0.1 and 0.9, respectively). We report partial eta squared (η 2) and Tukey post hoc tests for ANOVA tests. We used IBM SPSS Statistics (v.25) to run the ANOVAs and LMM.

The complete data set and the full statistical code have been deposited in the Figshare data repository at the following address: https://figshare.com/s/e97dc3930ce827dd103c.

All field observations were in accordance with the ethical standards and legal requirements of the National Commission for Protected Areas in Mexico. Protocols were approved by the "Dirección General de Vida Silvestre" (SEMARNAT, permit #SGPA/DGVS/1405/15).

RESULTS

1. 1. Effects of size and composition of audience on individual call rate

Audience size and audience composition influenced signalers differently depending on their sex and age (Table S2, Figures 1 and 2).

http://mc.manuscriptcentral.com/issue-ptrsb

ACCEPTED MANUSCRIPT / CLEAN COPY

Mature females

1 2 269

3

5 6

7 8

10

12

17

19

²²₂₃278

24 25279

²⁹30²⁸¹

33

35

40

42 43287 44

45 46²⁸⁸

49

51

56

58

26

4 270 Concerning mature females, the full model was significantly different from the null model (LRT: 271 $\chi^{2=1071.4}$; P<0.0001), showing that mature females' calling rate was affected negatively by the 9²⁷² number of individuals in the audience: the smaller the audience, the higher their call rate (χ^2 =-7.62; 11273 *P*=0.005). Their calling rate was also affected by the sexual composition of the audience (χ^2 =1128.1; ¹³274 14 P < 0.0001), regardless of the audience size ($\chi 2 = 6.04$; P = 0.109). Post-hoc Tukey comparisons showed 15 16²⁷⁵ that mature females emitted calls at higher rates when only males were present in the audience, than 18276 when both males and females were present, and still lower call rates when they were with other 20₂₇₇ 21 females, their offspring or alone.

- Mature males

27280 28 Concerning mature males, the full model was also significantly different from the null model (LRT: χ^2 =122.81; P<0.0001). But conversely to mature females, mature males' contact call rates were not 31 32²⁸² affected by the size of the audience ($\chi 2=1.85$; P=0.17). Similarly, to mature females, the mature males' 34283 call rates were affected by the sexual composition of the audience: they called at higher rates when the ³⁶284 37 opposite sex was present ($\chi 2=60.38$; P<0.0001), regardless of the audience size ($\chi 2=5.25$; P=0.07). 38 39²⁸⁵ Post-hoc Tukey comparisons showed that mature males called at higher rates when mature females 41286 were present (with or without other males) than when being in an uni-sex subgroup.

Immature females

47 48289 Contrary to mature females and males, a sex difference was not found in immature signalers. The full 50290 models were significantly different from the null models (LRT: $\chi 2=49.91$; P<0.0001) showing that ⁵²291 53 immature females' (χ 2=-11.89; P=0.0006) similarly to mature females, were affected negatively by 54 55292 the size of the audience: the smaller the audience, the higher the call rates. Aditionally, immature 57293 female call rates were affected by the sexual composition of the audience but in a direction opposite ⁵⁹294 60 to adults ($\chi 2=19.88$; P=0.0002) with a significant interaction between social composition of the

ACCEPTED MANUSCRIPT

CLEAN COPY

1

3

5 6

10

12

17

19

26

31

36

38

43

49

54

44 45</sub>313

27306 28

2 295 audience and audience size (χ 2=49.91; P=0.04). Immature females presented higher call rates when 4 296 they were with their mother or with other members of the same sex than when in the presence of males. 297

Immature males

11299 In the same way as immature females, the full model was significantly different from the null models $^{13}_{14}300$ (LRT: $\chi 2=302.22$; P<0.0001), showing that immature males' call rates ($\chi 2=15.42$; P<0.0001) were 15 16³⁰¹ affected negatively by the size of the audience: the smaller the audience, the higher the call rates. 18302 Similar to immature females call rates were affected by the sexual composition of the audience in a ²⁰303 21 direction opposite to adults ($\chi 2=166.79$; P<0.0001) regardless of the audience size ($\chi 2=4.05$; P=0.26). ²²₂₃304 In the same way, immature male call rates called more when they were with their mother or with other 24 25305 members of the same sex than when being in presence of other females.

²⁹₃₀307 2. The effects of a specific individual's presence on contact call rates

³²308 The presence of a specific individual within the audience also influences mature females' contact call 34 35³⁰⁹ rates. The full model was significantly different from the null model (LRT: $\chi 2=105.11$; P<0.0001), 37310 showing that mature females' call rates were significantly affected by the presence of their mature son ³⁹311 40 in the audience ($\chi 2=10.59$; P<0.0001), calling at higher rates when their mature male offspring were 41 42</sub>312 present in the subgroup than when they were not (Table S2, Fig. 2).

3. Effects of fission-fusion events on subgroup call rate

46 47 48³14

- Call rate during fission-fusion, fission, fusion or no events

⁵⁰₅₁315 At the subgroup level, call rates are higher than at the individual level (Fig. 3) as they represent the 52 53316 sum of individual calling rates, which range as in Fig. 1 and Fig. 2. These rates varied significantly 55317 56 depending on the occurrence of fission-fusion events ($F_{3, 165} = 33.6$, p < 0.0001, $\eta 2 = 0.38$). The post ⁵⁷318 58 hoc test showed that subgroup call rate was significantly higher during periods when both fissions and ⁵⁹ 60³¹⁹ fusions occurred than during periods when only fusion or fissions occurred. We observed the lowest 2 320 call rates during fission events, which were not statistically different from periods with no fissions or 4 321 fusions (Table S3, Fig. 3).

7 322

1

3

5 6

8 9

11

16

18

21

28

35

46

51

53

58

60

- Call rate depending on the change of subgroup composition

10323 We also found that call rate varied significantly with changes in audience composition during fission ¹²324 and fusion events (F_{4, 164} = 22.3, p < 0.0001, η 2 = 0.88). The post hoc test showed that call rate was 14 15³²⁵ higher when there was a change from one sex to two sexes and when both sexes remained in the group, 17326 intermediate when there were no changes in sex audience and for changes from two sexes to one sex, 19327 20 and lower when there were no audience changes in the group (Table S4, Fig. 3).

²²328 The LMM showed that call rate varied with fission-fusion events and changes in audience sex 24 25³²⁹ composition ($F_{2,135} = 32.4$, p < 0.0001; and $F_{3,135} = 6.6$, p < 0.0001, respectively), the effect of the 26 27330 before or after the event variable and its interactions with other factors were not significant (Time: ²⁹331 30 $F_{1,135} = 1.1$, p = 0.07; fisison-fusion event*before or after the event: $F_{2,135} = 1.5$, p = 0.2; and changes ³¹ 32³³² in audience sex composition* before or after the event: $F_{3,135} = 1.4 \text{ p} = 0.2$), suggesting that call rate 33 34333 did not vary before and after fission-fusion events and that the effects of type of fission-fusion event 36334 37 and changes in audience sex composition are similar regardless of whether one looks at the 45 minutes ³⁸₃₉335 before or after the event.

DISCUSSION

47 48 338 We studied functional and mechanistic aspects of vocal flexibility in spider monkeys, a species with 49 50³³⁹ high levels of social complexity according to several metrics [20,43,59]. We evaluated whether 52340 individual spider monkeys vary their emission of contact calls with the size and composition of the ⁵⁴341 55 subgroup they are in, and whether calling at the subgroup level increases during periods where fission ⁵⁶ 57³⁴² and fusion events occur. We found that audience of subgroup size and composition significantly 59343 affected the contact call rates of all age-sex classes but, as predicted, in an age- and sex-dependent 344 way. Our first hypothesis was partially validated: call rates of mature females and immature

http://mc.manuscriptcentral.com/issue-ptrsb

Page 15 of 30

1

individuals of both sexes decreased when the subgroup size increased. This was not the case for the mature males' call rate. In support of our second hypothesis, we found that mature females and males increased their call rates when there was at least one individual of the opposite sex in the subgroup. Immature individuals were also affected by the sexual composition of the audience, but the pattern was the opposite as the adults', with more calls when they were with their mother or with other members of the same sex. In support of our third hypothesis, we found that mature females called more when their mature sons were present in the audience. Finally, in concordance with our fourth hypothesis, contact call rates were higher during periods with higher social instability (during fissionfusion events) than during more stable periods, especially when there was a change in sex composition.

We predicted that large audiences would inhibit females from calling but stimulate males, mainly because females are affected more than males for food competition, and they are less invested in managing their social relationships [48] . Adult females indeed showed lower call rates when the number of individuals in the audience increased. Adult females seem to be more involved than males in repelling potential competitors and avoiding aggressive interactions [60]. Given that the intensity of competition is impacted by group size and that large groups go through more tense situations [61], a possible interpretation is that females are actually using whinnies to regulate subgroup size depending on food availability. This was actually one of the first suggested functions of the whinny [62] but the evidence so far has been equivocal [30,52]. A simpler explanation, based on the cohesion function of whinnies, is that females are less prone to losing touch with the rest of the subgroup when in larger subgroups, simply because more individuals are easier to keep track of by the noise they make while moving or by their own whinnies. Smaller subgroups may require higher rates of calling by individuals simply to stay in touch with the rest of the subgroup.

As expected, contact call rates of immature individuals presented the same pattern as their mothers. This goes in line with previous findings showing that immature spider monkeys' associations with other group members are primarily determined by their mother's [47]. However, it is also possible that immatures call more in small groups for different reasons than their mother; for example, that the

2 371 mother's calls motivated their offspring to vocalize. Because adult males are known to be more socially 4 372 active than adult females [45,50], we predicted that larger subgroups would trigger more calling from 373 them. But we did not find this. It is possible that adult males are less sensitive than adult females and ⁹ 374 immatures to the size composition of the audience because their social interactions with other group 11375 members are generally relaxed and face lower levels of feeding competition. Further studies should ¹³376 14 investigate whether the presence of individuals with more or less preferred social bonds or kinship 15 16³⁷⁷ influence male calling.

1

3

5 6

7 8

10

12

17

20

31

45

50

52

54

59

18 19³⁷⁸ We also found that contact call rates were influenced by the sexual composition of the 21379 audience. Interestingly, while adult males and females called more in the presence of the opposite sex, 22 23380 24 immatures called more in the presence of a same-sex partner. This supports a function of contact calls ²⁵ 26³⁸¹ in the regulation of encounters and spacing mediation between the sexes. Our results are different to 27 28382 those obtained by Dubreuil et al [32], who showed that adult female spider monkeys called more in 29 30383 larger subgroups. However, they also found that mature females (the study had insufficient calls for ³²384 male analysis) were more likely to vocalize in the first place when the number of males increased, then 34 35³⁸⁵ when the number of females increased, and lastly when the number of males decreased or fissioned 36 37386 her subgroup, but not when the number of females decreased. Spider monkeys tend to form sex-38 ³⁹387 40 segregated subgroups [40,45] and encounters between sexes (during subgroup fusions) can be tense, 41 42³⁸⁸ with both sexes prone to receiving aggression from other adults within their group [63]. Increasing the 43 44389 rates of whinnies in presence of the opposite sex may reduce the risk of aggressive interactions by 46390 47 facilitating the location of others and spacing out appropriately [32]. In chimpanzees, the presence of 48 49</sub>391 certain males was the most important parameter in the regulation of female call rates [64]. Intra-sex 51392 competition could be another factor responsible for the tension observed during inter-sexes reunions, 53393 and individuals could call to attract allies or identify themselves to avoid aggression. Competition ⁵⁵394 56 between males for access to females is attested by high rates of appeasing embracing behaviors among 57 58³⁹⁵ males during sex encounters [39]. Competition between females is also observed with new immigrant 60396 females being more vulnerable to attack from resident females [46].

Page 17 of 30

1

2	397
3	
4 5	398
5 6	• • • •
7	399
8	400
	400
10	401
12	
	402
14	•
15	
16 17	403
19	404
20)
21	405
22	
23 24	406
25	407
27	100
28 29	408
	409
31	409
32	410
32 33	
32 33 34	
32 33 34 35	411
32 33 34 35 36	411
32 33 34 35 36 37 38	411
32 33 34 35 36 37 38 39	411 412 413
32 33 34 35 36 37 38 39 40	411 412 413
32 33 34 35 36 37 38 39 40 41	411 412 413
32 33 34 35 36 37 38 39 40 41	411 412 413
32 33 34 35 36 37 38 39 40 41 42 43 44	411 412 413 414
32 33 34 35 36 37 38 39 40 41 42 43 44 45	411 412 413 414 415
32 33 34 35 36 37 38 39 40 41 42 43 44 45 46	411 412 413 414 415
32 33 34 35 36 37 38 39 40 41 42 43 44 45 46 47	 411 412 413 414 415 416
32 33 34 35 36 37 38 39 40 41 42 43 44 45 46 47 48	 411 412 413 414 415 416
32 33 34 35 36 37 38 39 40 41 42 43 44 45 46 47 48 49 50	411 412 413 414 415 416 417
32 33 34 35 36 37 38 39 40 41 42 43 44 45 46 47 48 49 50	411 412 413 414 415 416 417
32 33 34 35 36 37 38 39 40 41 42 43 44 45 46 47 48 49 50 51 52	411 412 413 414 415 416 417 418
32 33 34 35 36 37 38 39 40 41 42 43 44 45 46 47 48 90 51 52 53	411 412 413 414 415 416 417 418
32 33 34 35 36 37 38 39 40 41 42 43 44 45 46 47 48 90 51 52 53	411 412 413 414 415 416 417 418 419
32 33 34 35 36 37 39 40 41 42 44 45 46 47 49 50 51 52 54 55 56	411 412 413 414 415 416 417 418 419 420
32 33 34 35 36 37 38 40 42 43 44 45 46 47 49 51 52 54 55 56 57	411 412 413 414 415 416 417 418 419 420
32 33 34 35 36 37 38 40 42 43 44 45 46 47 49 51 52 54 55 56 57	411 412 413 414 415 416 417 418 419 420
32 33 34 35 36 37 38 40 42 43 44 45 46 47 49 51 52 54 55 56 57	 411 412 413 414 415 416 417 418 419 420 421

The fact that the immatures' pattern differs from that of mature individuals could be due to the different social interest from males and females but also the interest they may have in individuals of the same sex as a reference to socialize. For example, immature males presented more affiliative interactions to adult males than do immature females [47]. Vocal usage certainly follows social development, as immatures typically show same-sex preferential bonding before developing heterosexual relationships [65]. In spider monkeys, strong male–male bonds begin early in life [80].

As predicted, mature females presented higher contact call rates when mature sons were present in the audience. The presence of an important social partner is a strong influence on an individual's decision to produce calls [66]. More calls in the presence of kin partners are frequently found in primates [67,68]. Our findings support the idea that, in spider monkeys, female-male close relationships in adulthood are kin-biased [47]. Cases where females provide care and protect mature sons, and vice versa, can be found in the spider monkeys' literature [47,69,70]. The presence of a mature son may also help dissuade aggression directed toward the mother herself or toward younger offspring and therefore, be a factor in promoting a mother's overall reproductive success [47]. Also supporting these results, adult females may be more prone to respond to the whinnies of their juvenile offspring than any other juveniles [71]. This suggests that contact calls in spider monkeys also play a role in mother-offspring spatial coordination.

We have analyzed contact calling rates at the individual and subgroup levels. Individual calling rates differed between contexts, albeit by small amounts. These small differences could certainly have a functional impact if every recipient has a certain probability of behaving in a certain way in response (approaching, retreating, calling in response) to every vocalization it hears. In the long term, and over all individuals that could be recipients, there would be an effect in terms of the fission-fusion dynamics and the maintenance of social relationships between callers and recipients. The fact that females call more when in smaller subgroups, and those males call equally regardless of subgroup size, could imply that subgroups of all sizes would maintain an approximately constant call rate. However, when we analyzed the effect of fission and fusion events on this subgroup calling

1

3

5 6

7 8

14

35

38

41

43

45

50

52 53

2 423 rate, we identified sources of variation that may be related to cohesion and spacing functions of 4 424 whinnies, in the context of a dynamic subgroup composition. Indeed, social instability affected 425 contact call rates at this subgroup level. We registered more calling in subgroups during periods with 9 426 fission and fusion events, when social instability was higher, than during events when subgroups 10 11427 only fissioned or during periods without changes. This result is consistent with previous studies 12 ¹³428 suggesting that contact calls allow individuals to obtain information about subgroup members' 15 16⁴²⁹ locations [30], and can serve a spacing function [32] regulating fission-fusion events. During periods 17 18430 with high uncertainty, a flexible use of whinnies, which contain information about individual 19 20431 identity, might be helping to identify and locate individuals who, depending on their social 21 ²²₂₃432 relationship with the caller, might approach or retreat from it. In our study, subgroups called at 24 25433 higher rates when individuals may have been trying to obtain information from the other individuals 26 27434 that were joining the subgroup (e.g. identity or location), that is during a fusion. Additionally, more 28 ²⁹435 30 calls were registered when subgroups changed their sex composition (from one to two sexes, or vice 31 32436 versa) than when sex composition remain stable. It seems, then, that there is a more evident 33 34437 "negotiation" based on whinnies during periods of greater tension and/or uncertainty, such as the ³⁶438 37 arrival of individuals of the opposite sex.

³⁹439 40 We did not find significant differences between subgroup call rates emitted 45 min before 42440 and 45 min after fission- fusions, probably due to the fact that the change in subgroup composition is 44441 a continuous process, rather than an instantaneous event. Therefore, we cannot conclude that the 46₄₄₂ 47 emission of calls before or after fusion or fission could influence the individuals to join or leave from 48 49</sub>443 the subgroup. Complementary studies would be necessary, taking into account the position of two subgroups before they fuse and the exact time and distance between all individuals. 51444

54445 In terms of the possible mechanisms underlying vocal flexibility, our results on audience 55 ⁵⁶446 57 effects support the idea of voluntary use of vocalizations in non-human primates. The decision of an 58 59</sub>447 individual to vocalize or remain silent could be shaped across learned contingencies and depends on 60 448 the constant evaluation of current circumstances, comprising the relationship quality between caller

Page 19 of 30

1

and receivers, the caller's present motivational state, and their particular socio-ecological interests

[2]. Individuals could decide which of many contextual cues are relevant, and that may require elaborate cognitive processes. For example, female calling behavior in chimpanzees, who also have high degrees of fission-fusion dynamics and a marked difference in the social status of males and females [72], was moderated by social inhibition, which increased with the number of bystanders [64]. Inhibitory skills are associated with social complexity as they prevent inappropriate responses in dynamic social environments[59,73]. Vocal inhibition is also found in chimpanzees when females do not produce copulation calls while other females are nearby [74], and in capuchins who do not emit food calls when the risk of competition is high [25].

Spider monkeys have been shown to perform at comparable levels to chimpanzees in inhibitory control laboratory tasks [59], leading to the suggestion that comparable degrees of fissionfusion dynamics in both taxa require similar inhibitory control of behaviors that might be inappropriate in particular social settings within a widely varying social environment [59]. Here we have found that, despite their limited vocal repertoire, spider monkeys appear to be skilled at modifying call usage in different social contexts. They could also be varying other aspects of their calls depending on the social context. For example, there is evidence that they are able to modify their calls as a function of the distance between callers and recipients, as individuals emitted and respond with low frequency whinnies when callers are outside a subgroup (separated by long distances) to facilitate vocal contact [33].

From a functional perspective, our findings suggest that: (1) contact call usage in monkeys is flexible and context-dependent, (2) contact calls are signals that may serve several non-mutually exclusive functions and the composition of subgroups could largely be regulated by whinnies during fission and fusion events in the context of sex-segregated groups. Individuals are able to adapt to the nuances of the immediate and changing social scene characteristic of a society with a high degree of fission–fusion dynamics [75] and (3) contact calls are used to reduce the uncertainty about subgroup composition and serve a socio-spatial cohesion function. From a mechanistic perspective, our results

add to the growing number of empirical demonstrations of audience effects in animals [76]. Further research is needed to determine whether the presence of specific individuals (other kin individuals, or close affiliates) can also influence call rates [77,78]. Our results support the idea that studying the potential effects of audience in species with complex social systems could allow us to predict which specific social variables may be responsible for selection on new or more complex signals and their adaptive functions [2].

Acknowledgments. We are grateful to R.I.M. Dunbar and two anonymous reviewers for their
 comments and suggestions on a previous version of the manuscript. We thank the Comisión
 Nacional de Áreas Naturales Protegidas of Mexico (CONANP) and the Environmental agency of
 Mexico (Dirección General de Vida Silvestre, SEMARNAT) for the permission we received to work
 at the Otoch Ma'ax Yetel Kooh reserve. We are very grateful to the field assistants Augusto, Eulogio
 and Macedonio Canul. We thank Filippo Aureli, Colleen M. Schaffner and Laura G. Vick for sharing
 the management of the long-term project at Punta Laguna.

Funding. MBJ received a postdoctoral fellowship from CONACYT (scholar number 220762), and
 GRF an Exploration Grant from National Geographic (WW-R008-17) and support from CONACYT
 CF-2019-263958 and DGAPA-PAPIIT IA200720.

Conflict of interest statement: The authors declare that they have no conflict of interest.

Authors' contributions: All authors contributed to the conceptualization, funding acquisition,
 project administration, formal analysis, writing original draft. Briseño-Jaramillo also performed the
 data curation.

- 499 REFERENCES
- 1. Freeberg TM, Dunbar RI, Ord TJ. 2012 Social complexity as a proximate and ultimate factor
- ⁹502 in communicative complexity. *Philos. Trans. R. Soc. B Biol. Sci.* **367**, 1785–1801.
- 503 (doi:doi.org/10.1098/rstb.2011.0213).

Page 21 of 30

1 2 504	2.	Peckre L, Kappeler PM, Fichtel C. 2019 Clarifying and expanding the social complexity
3 4 505 5	hypotł	nesis for communicative complexity. Behav. Ecol. Sociobiol. 73, 11. (doi:10.1007/s00265-018-
6 7 506	2605-4	4).
8 9 507	3.	McComb K, Semple S. 2005 Coevolution of vocal communication and sociality in primates.
10 11508	Biol. I	Lett. 1, 381–385. (doi:10.1098/rsbl.2005.0366).
12 ¹³ 509 14	4.	Manser MB, Jansen DA, Graw B, Hollén LI, Bousquet CA, Furrer RD, Le Roux A. 2014
15 16 ⁵¹⁰	Vocal	complexity in meerkats and other mongoose species. In Advances in the Study of Behavior
17 18511 19	(Vol. 4	46, pp. 281-310). Academic Press. (doi.org/10.1016/B978-0-12-800286-5.00006-7).
²⁰ 512 ²¹ 513 ²²	5.	Kavanagh E et al. 2021 Dominance style is a key predictor of vocal use and evolution across
23 24 ⁵ 14	nonhu	man primates. R. Soc. Open Sci. 8, 210873. (doi.org/10.1098/rsos.210873).
25 26515 27	6.	May-Collado LJ, Wartzok D. 2007 The freshwater dolphin Inia geoffrensis geoffrensis
²⁸ 516 29	produc	ces high frequency whistles. J. Acoust. Soc. Am. 121, 1203-1212.
³⁰ 31517	7.	Pollard KA, Blumstein DT. 2012 Evolving communicative complexity: insights from rodents
32 33518	and be	eyond. Philos. Trans. R. Soc. B Biol. Sci. 367, 1869–1878. (doi.org/10.1098/rstb.2011.0221).
34 35519 36	8.	Rebout N et al. 2020 Tolerant and intolerant macaques show different levels of structural
³⁷ ₃₈ 520	compl	exity in their vocal communication. Proc. R. Soc. B 287, 20200439.
39 40521	doi.org	g/10.1098/rspb.2020.0439).
41 42522 43	9.	Pougnault L, Levréro F, Leroux M, Paulet J, Bombani P, Dentressangle F, Deruti L, Mulot B,
⁴⁴ 523	Lemas	sson A. 2022 Social pressure drives "conversational rules" in great apes. Biol. Rev. 97, 749-
46 47524	765. (0	doi.org/10.1111/brv.12821)
48 49525 50	10.	Coye, C., Zuberbühler, K., Lemasson, A. (2022). The evolution of vocal communication:
50 51526 52	inertia	and divergence in two closely related primates. Int. J. Primatol. In press
⁵³ 54 ⁵²⁷	11.	Rebout, N., De Marco, A., Sanna, A., Micheletta, J., Lone, J-C., van Den Berg, R.F., Sterck,
55 56528	E.H.M	I., Langermans, J.A.M., Thierry, B., Lemasson, A. (2022). Tolerant and intolerant macaques
57 58529 59	differ	in the context specificity of their calls and how they 'comment' on the interactions of others.
⁶⁰ 530	Behav	Ecol Sociobiol, in press.

PT / CLEAN COPY

ACCEPTED MANUSCRI

1 2 531 3	12.	Lameira AR, Maddieson I, Zuberbühler K. 2014 Primate feedstock for the evolution of	
4 532 5	32 consonants. Trends Cogn. Sci. 18, 60–62. (doi:10.1016/j.tics.2013.10.013)		
$\frac{6}{7}$ 533	13.	Hammerschmidt K, Fischer J. 2008 Constraints in primate vocal production. In The evolut	ion
8 9 534	of con	nmunicative creativity: from fixed signals to contextual flexibility (eds U Griebel, KD Oller),	,
10 11535 12	pp. 93	3–119. Cambridge, MA.	
¹³ 536 14	14.	Owren MJ, Amoss RT, Rendall D. 2011 Two organizing principles of vocal production:	
15 16 ⁵³⁷	Impli	cations for nonhuman and human primates. Am. J. Primatol. 73, 530-544.	
17 18538 19	(doi:1	0.1002/ajp.20913).	
20539 21	15.	Cheney DL, Seyfarth RM. 2018 Flexible usage and social function in primate vocalization	s.
²² ₂₃ 540	Proc.	Natl. Acad. Sci., 201717572. (doi.org/10.1073/pnas.1717572115).	
24 25541	16.	Lemasson A, Ouattara K, Zuberbüehler K. 2013 Exploring the gaps between primate calls	
26 27542 28	and h	uman language. In The evolutionary emergence of language: evidence and inference. (eds R	L
²⁹ 543	Botha	, M Everaert), pp. 181–203. Oxford University Press.	
31 32 ⁵⁴⁴	17.	Zuberbühler K. 2012 Cooperative breeding and the evolution of vocal flexibility. In The	
33 34545 35	Oxfor	ed handbook of language evolution. The Oxford Handbook of Language Evolution (eds	
³⁶ 546 37	R K C	Gibson and M Tallerman). Oxford University Press.	
³⁸ 39547	(doi:1	0.1093/oxfordhb/9780199541119.013.0005).	
40 41548 42	18.	Fischer J. 2017 Primate vocal production and the riddle of language evolution. Psychon. B	ull.
42 43549 44	Rev. 2	24, 72–78. (doi.org/10.3758/s13423-016-1076-8).	
45 46550	19.	Aureli F et al. 2008 Fission-fusion dynamics: new research frameworks. Curr. Anthropol.	49,
47 48551	627–6	554. (doi:10.1016/j.cub.2008.08.020).	
49 50552 51	20.	Ramos-Fernandez G et al. 2018 Quantifying uncertainty due to fission-fusion dynamics as	sa
⁵² 553	comp	onent of social complexity. Proc. R. Soc. B Biol. Sci. 285, 20180532.	
54 55 ⁵⁵⁴	(doi:1	0.1098/rspb.2018.0532).	
56 57555	21.	Aureli F, Schino G. 2019 Social complexity from within: how individuals experience the	
58 59556 60	struct	ure and organization of their groups. Behav. Ecol. Sociobiol. 73, 1–13.	
557	(doi.o	org/10.1007/s00265-018-2604-5).	
		http://mc.manuscriptcentral.com/issue-ptrsb	21

22.	Zuberbühler K, Jenny D, Bshary R. 1999 The predator deterrence function of primate alarm
calls.	Ethology 105, 477–490. (doi.org/10.1046/j.1439-0310.1999.00396.x.).
23.	Slocombe KE, Zuberbühler K. 2005 Functionally referential communication in a
chimp	anzee. Curr. Biol. 15, 1779–1784. (doi.org/10.1016/j.cub.2005.08.068).
24.	Caine NG, Addington RL, Windfelder TL. 1995 Factors affecting the rates of food calls
given	by red-bellied tamarins. Anim. Behav. 50, 53-60. (doi:10.1006/anbe.1995.0220).
25.	Di Bitetti M. 2005 Food-associated calls and audience effects in tufted capuchin monkeys,.
Anim.	Behav. 69, 911–919. (doi:10.1016/j.anbehav.2004.05.021)
26.	Candiotti A, Zuberbuhler K, Lemasson A. 2012 Convergence and divergence in Diana
monke	ey vocalizations. Biol. Lett. 8, 382-385. (doi:10.1098/rsbl.2011.1182)
27.	Bouchet H, Blois-Heulin C, Lemasson A. 2013 Social complexity parallels vocal complexity:
a com	parison of three non-human primate species. Front. Psychol. 4.
(doi:1	0.3389/fpsyg.2013.00390)
28.	Kondo N, Izawa E-I, Watanabe S. 2012 Crows cross-modally recognize group members but
not no	n-group members. Proc. R. Soc. B Biol. Sci. 279, 1937–1942. (doi:10.1098/rspb.2011.2419)
29.	Arlet M, Jubin R, Masataka N, Lemasson A. 2015 Grooming-at-a-distance by exchanging
calls in	n non-human primates. Biol. Lett. 11, 20150711. (doi.org/10.1098/rsbl.2015.0711).
30.	Ramos-Fernández G. 2005 Vocal Communication in a Fission-Fusion Society: Do Spider
Monk	eys Stay in Touch With Close Associates? Int. J. Primatol. 26, 1077-1092.
(doi:1	0.1007/s10764-005-6459-z)
31.	Teixidor P, Byrne RW. 1999 The'whinny'of spider monkeys: individual recognition before
situati	onal meaning. Behaviour 136, 279–308. (doi:10.1163/156853999501333).
32.	Dubreuil C, Notman H, Pavelka MS. 2015 Sex Differences in the Use of Whinny
Vocal	izations in Spider Monkeys (Ateles geoffroyi). Int. J. Primatol. 36, 412-428. (doi:
10.100	07/s10764-015-9832-6).
	 calls 23. chimp 24. given 25. <i>Anim</i>. 26. monko 27. a com (doi:1) 28. not no 29. calls in 30. Monko (doi:1) 31. situati 32. Vocal

http://mc.manuscriptcentral.com/issue-ptrsb

ACCEPTED MANUSCRIPT / CLEAN COPY

22

2 583 33. Ordóñez-Gómez JD, Santillan-Doherty AM, Hammerschmidt K. 2019 Acoustic variation of

4 584 spider monkey (Ateles geoffrovi) contact calls is related to caller isolation and affects listeners'

585 responses. Plos One 14, e0213914. (doi.org/10.1371/journal.pone.0213914).

⁹ 586 34. Briseno-Jaramillo M, Ramos-Fernández G, Palacios-Romo TM, Sosa-López JR, Lemasson

11587 A. 2018 Age and social affinity effects on contact call interactions in free-ranging spider monkeys. 12

¹³588 Behav. Ecol. Sociobiol. 72, 192. (doi.org/10.1007/s00265-018-2615-2).

15 16⁵⁸⁹ 35. Dunbar RI. 1993 Coevolution of neocortical size, group size and language in humans. Behav. 17 18590 Brain Sci. 16, 681–694. (https://doi.org/10.1017/S0140525X00032325).

20591 36. Milton K. 2000 Quo vadis? Tactics of food search and group movement in primates and other ²² 23⁵⁹² animals. Move Why Anim. Travel Groups, 375-417. (doi:10.1007/s10071-007-0080-9).

25593 Pinacho-Guendulain B, Ramos-Fernández G. 2017 Influence of fruit availability on the 37. 27594 28 fission-fusion dynamics of spider monkeys (Ateles geoffroyi). Int. J. Primatol. 38, 466-484. (doi: ²⁹595 30 10.1007/s10764-017-9955-z).

32⁵⁹⁶ 38. Asensio N, Korstjens AH, Aureli F. 2009 Fissioning minimizes ranging costs in spider 33 34597 monkeys: a multiple-level approach. Behav. Ecol. Sociobiol. 63, 649-659. (doi:10.1007/s00265-008-36598 37 0699-9).

38 39⁵⁹⁹ 39. Slater KY, Schaffner CM, Aureli F. 2009 Sex differences in the social behavior of wild 40 41600 spider monkeys (Ateles geoffroyi yucatanensis). Am. J. Primatol. 71, 21–29. 42

43601 (doi:doi.org/10.1002/ajp.20618). 44

45 46⁶⁰² 40. Ramos-Fernandez G, Bover D, Aureli F, Vick LG. 2009 Association networks in spider 47 monkeys (Ateles geoffroyi). Behav. Ecol. Sociobiol., 999–1013. (doi:10.1007/s00265-009-0719-4). 48603

50604 41. Watts DP. 1998 Coalitionary mate guarding by male chimpanzees at Ngogo, Kibale National 51

⁵²605 Park, Uganda. Behav. Ecol. Sociobiol. 44, 43-55. (doi:doi.org/10.1007/s002650050513).

54 55606 42. Wrangham RW. 1980 An ecological model of female-bonded primate groups. Behaviour,

57607 262-300. (www.jstor.org/stable/4534085).

58

56

49

1

3

5 6

7 8

10

14

19

21

24

26

31

35

59 60

http://mc.manuscriptcentral.com/issue-ptrsb

1 2 608	43.	Aureli F, Schaffner CM. 2008 Social interactions, social relationships and the social system
3 4 609 5	of spi	der monkeys. Spider Monkeys Behav. Ecol. Evol. Genus Ateles (ed Campell CJ), pp. 236–265.
6 7 610	Camb	oridge, MA
8 9 611	44.	Van Schaik CP, Aureli F. 2000 The natural history of valuable relationships. In Natural
10 11612 12	confli	ct resolution. (eds F Aureli F, FBM de Waal) University of California Press; pp. 307–333,
13613 14	Berke	eley, CA.
15 16 ⁶¹⁴	45.	Fedigan LM, Baxter MJ. 1984 Sex differences and social organization in free-ranging spider
17 18615 19	monk	eys (Ateles geoffroyi). Primates 25, 279–294. (doi:10.1007/BF02382267).
²⁰ 616 21	46.	Shimooka Y. 2003 Seasonal variation in association patterns of wild spider monkeys (Ateles
²² 23 ⁶¹⁷	belzel	buth belzebuth) at La Macarena, Colombia. Primates 44, 83–90. (doi:10.1007/s10329-002-
24 25618 26	0028-	2).
27619 28	47.	Vick LG. 2008 11 Immaturity in spider monkeys: a risky business. In: Spider monkeys:
²⁹ 620 30	behav	vior, ecology, and evolution of the genus. Ateles (ed Campbell CJ). Cambridge University
31 32621 33	Press,	, pp 255–288, New York.
34622 35	48.	Koenig A. 2002 Competition for resources and its behavioral consequences among female
³⁶ 623 37	prima	tes. Int. J. Primatol. 23, 759–783. (doi:10.1023/A:1015524931226).
38 39 ⁶²⁴	49.	Symington MM. 1987 Sex ratio and maternal rank in wild spider monkeys: when daughters
40 41625 42	disper	rse. Behav. Ecol. Sociobiol. 20, 421–425. (doi:0.1007/BF00302985).
⁴³ 626 44	50.	Shimooka Y, Cambell CJ, Di Fiore A, Felton AM, Izawa K, Link A, Nishimura A,
45 46 ⁶²⁷	Ramo	s-Fernandez G, Wallace RB. 2008 Demography and group composition of Ateles. In: Spider
47 48628 49	monk	eys: behavior, ecology, and evolution of the genus Ateles (ed Campbell CJ). Cambridge
50629 51	Unive	ersity Press, pp 329–348, New York.
⁵² 630	51.	Altmann J. 1974 Observational study of behavior: sampling methods. Behaviour, 227–267.
54 55631 56	(doi:1	0.1163/156853974X00534).
57632 58	52.	Ramos-Fernández G. 2008 Communication in spider monkeys: the function and mechanisms
⁵⁹ 633 60	under	lying the use of the whinny. In: Spider monkeys: behavior, ecology, and evolution of the genus
634	Ateles	s (ed Campbell CJ). Cambridge University Press, pp 220–235, New York.

http://mc.manuscriptcentral.com/issue-ptrsb

PT / CLEAN COPY

ACCEPTED MANUSCRI

24

2 635 53. Eisenberg JF. 1976 Communication mechanisms and social integration in the black spider

⁴ 636 monkey, *Ateles fusciceps robustus*, and related species. ⁵

1

6

7 8

10

17

19

24

33

40

42

49

58

637 54. Ramos-Fernandez G. 2001 Patterns of association, feeding competition and vocal

638 communication in spider monkeys, Ateles geoffroyi. Ph.D. dissertation, University of Pennsylvania.

11639 55. Bolker BM, Brooks ME, Clark CJ, Geange SW, Poulsen JR, Stevens MHH, White J-SS.

 $^{13}_{14}640$ 2009 Generalized linear mixed models: a practical guide for ecology and evolution. *Trends Ecol.*

¹⁵₁₆641 *Evol.* **24**, 127–135. (doi:10.1016/j.tree.2008.10.008).

18642 56. Zuur AF, Ieno EN, Walker NJ, Saveliev AA, Smith GM. 2009 Zero-truncated and zero-

inflated models for count data. In *Mixed effects models and extensions in ecology with R*, pp. 261–21

²²₂₃644 293. Springer. (doi:10.1007/978-0-387-87458-6_11).

25645 57. Bates D, Maechler M, Bolker B, Walker S. 2014 lme4: Linear mixed-effects models using
26
27646 Eigen and S4. *R Package Version* 1, 1–23.

²⁹₃₀647 58. Hothorn T, Bretz F, Westfall P. 2008 Simultaneous inference in general parametric models.
 ³¹₃₂648 *Biom. J.* 50, 346–363. (doi:10.1002/bimj.200810425).

³⁴⁶⁴⁹ 59. Amici F, Aureli F, Call J. 2008 Fission-fusion dynamics, behavioral flexibility, and inhibitory
 ³⁶ control in primates. *Curr. Biol.* 18, 1415–1419. (doi:10.1016/j.cub.2008.08.020).

³⁸₃₉651 60. Asensio N, Korstjens AH, Schaffner CM, Aureli F. 2008 Intragroup aggression, fission–

41652 fusion dynamics and feeding competition in spider monkeys. *Behaviour* 145, 983–1001.

⁴³653 (www.jstor.org/stable/40295874)

45 46654
61. Janson CH, Goldsmith ML. 1995 Predicting group size in primates: foraging costs and
47 48655
466. predation risks. *Behav. Ecol.* 6, 326–336. (doi:10.1093/beheco/6.3.326).

- ⁵⁰⁶⁵⁶ 62. Chapman CA, Lefebvre L. 1990 Manipulating foraging group size: spider monkey food calls
 ⁵² at fruiting trees. *Anim. Behav.* **39**, 891–896. (doi.org/10.1016/S0003-3472(05)80953-4).
- Rebecchini L, Schaffner CM, Aureli F. 2011 Risk is a component of social relationships in
 spider monkeys. *Ethology* 117, 691–699. (doi:10.1111/j.1439-0310.2011.01923.x).
- ⁵⁹660 64. Laporte MN, Zuberbühler K. 2010 Vocal greeting behaviour in wild chimpanzee females.
 - 661 Anim. Behav. 80, 467–473. (doi:10.1016/j.anbehav.2010.06.005).

ACCEPTED MANUSCRIP

http://mc.manuscriptcentral.com/issue-ptrsb

CLEAN COPY

1 2 662	65.	Harlow HF. 1958 The nature of love. Am. Psychol. 13, 673.
3 4 663 5	66.	Slocombe KE, Kaller T, Turman L, Townsend SW, Papworth S, Squibbs P, Zuberbühler K.
$\frac{6}{7}$ 664	2010 1	Production of food-associated calls in wild male chimpanzees is dependent on the composition
8 9 665	of the	audience. Behav. Ecol. Sociobiol. 64, 1959-1966. (doi:10.1007/s00265-010-1006-0).
10 11666	67.	Hauser MD, Marler P. 1993 Food-associated calls in rhesus macaques (Macaca mulatta): I.
12 ¹³ 667 14	Socio	ecological factors. Behav. Ecol. 4, 194-205. (doi:10.1093/beheco/4.3.194).
15 16 ⁶⁶⁸	68.	Pollick AS, Gouzoules H, de Waal FBM. 2005 Audience effects on food calls in captive
17 18669	brown	a capuchin monkeys, Cebus apella. Anim. Behav. 70, 1273–1281.
19 20670	(doi:1	0.1016/j.anbehav.2005.03.007)
21 22 23671	69.	Chapman CA. 1990 Association patterns of spider monkeys: the influence of ecology and sex
24 25672	on soc	cial organization. Behav. Ecol. Sociobiol. 26, 409–414. (doi: 10.1007/BF00170898).
26 27673	70.	Valero A, Schaffner CM, Vick LG, Aureli F, Ramos-Fernandez G. 2006 Intragroup lethal
28 29 30 ⁶⁷⁴	aggres	ssion in wild spider monkeys. Am. J. Primatol. Off. J. Am. Soc. Primatol. 68, 732–737.
31 32675	(doi:1	0.1002/ajp.20263).
33 34676	71.	Byrne R, Teixidor P. 1999 The'whinny'of spider monkeys: Individual recognition before
35 ³⁶ 677 37	situati	onal meaning. Behaviour 136, 279–308. (doi.org/10.1163/156853999501333).
37 38 39678	72.	Wrangham RW. 1986 16. Ecology and Social Relationships in Two Species of Chimpanzee.
40 41679	Ecol	Asp. Soc. Evol, 352. (doi.org/10.1515/9781400858149).
42 43680	73.	Santos LR, Ericson BN, Hauser MD. 1999 Constraints on problem solving and inhibition:
44 45 46 ⁶⁸¹		t retrieval in cotton-top tamarins (<i>Saguinus oedipus oedipus</i>). J. Comp. Psychol. 113 , 186.
46°°° 47 48682	5	0.1037/0735-7036.113.2.186).
49 50683	74.	Townsend SW, Deschner T, Zuberbühler K. 2008 Female chimpanzees use copulation calls
51 52 ₆₈₄ 53		ly to prevent social competition. <i>PLoS One</i> 3 , e2431. (doi:10.1371/journal.pone.0002431).
54	75.	Di Fiore A, Campbell CJ. 2007 The atelines: variation in ecology, behavior, and social
55685 56		
57686 58 ⁵⁹ 687	C	ization. In: Primates in Perspective, (eds Campbell C, Fuentes A, MacKinnon KC, Panger M,
60	Бeard	<i>ler SK)</i> , Oxford University Press, 155–185, New York.

http://mc.manuscriptcentral.com/issue-ptrsb

ACCEPTED MANUSCRIPT / CLEAN COPY

2 688 76. Coppinger B, Cannistraci RA, Karaman F, Kyle SC, Hobson EA, Freeberg TM, Hay JF. 2017

⁴ 689 Studying audience effects in animals: What we can learn from human language research. *Anim.*

690 Behav. 124, 161–165.

91 77. Schel AM, Machanda Z, Townsend SW, Zuberbühler K, Slocombe KE. 2013 Chimpanzee

92 food calls are directed at specific individuals. *Anim. Behav.* **86**, 955–965.

93 (doi:10.1016/j.anbehav.2013.08.013).

78. Slocombe KE, Zuberbühler K. 2007 Chimpanzees modify recruitment screams as a function

of audience composition. *Proc. Natl. Acad. Sci.* **104**, 17228–17233. (doi:10.1073/pnas.0706741104).

²³697 **FIGURE LEGENDS**

Figure 1. At the top of the figure, we find the effects plot that shows the expected influence of audience size on the individual call rates of (a) mature females and (b) males. The lines represent predicted means derived from the generalized linear mixed model. The gray area represents the 95% confidence interval and the rug plot at the bottom of the graphs shows the location of the audience size values. At the bottom of the figure, we find the effects plot that shows the expected influence of social audience individual call rates of (c) mature females and (d) males calling. The points are the fitted values of each category of social audience and their standard errors which are based on the covariance matrix of the estimated regression coefficients.

Figure 2. Effects plot shows the expected influence of mature son presence or absence on the call rate by mature female spider monkeys. The points are the fitted values of each category (presence or absence) and their standard errors which are based on the covariance matrix of the estimated regression coefficients.

Figure 3. Plots showing the effects of social events and changes in audience composition on call rate. Error bars show the standard error. Letters indicate the results of the post hoc test, where groups with the same letters indicate nonsignificant differences.

1

3

5 6

7

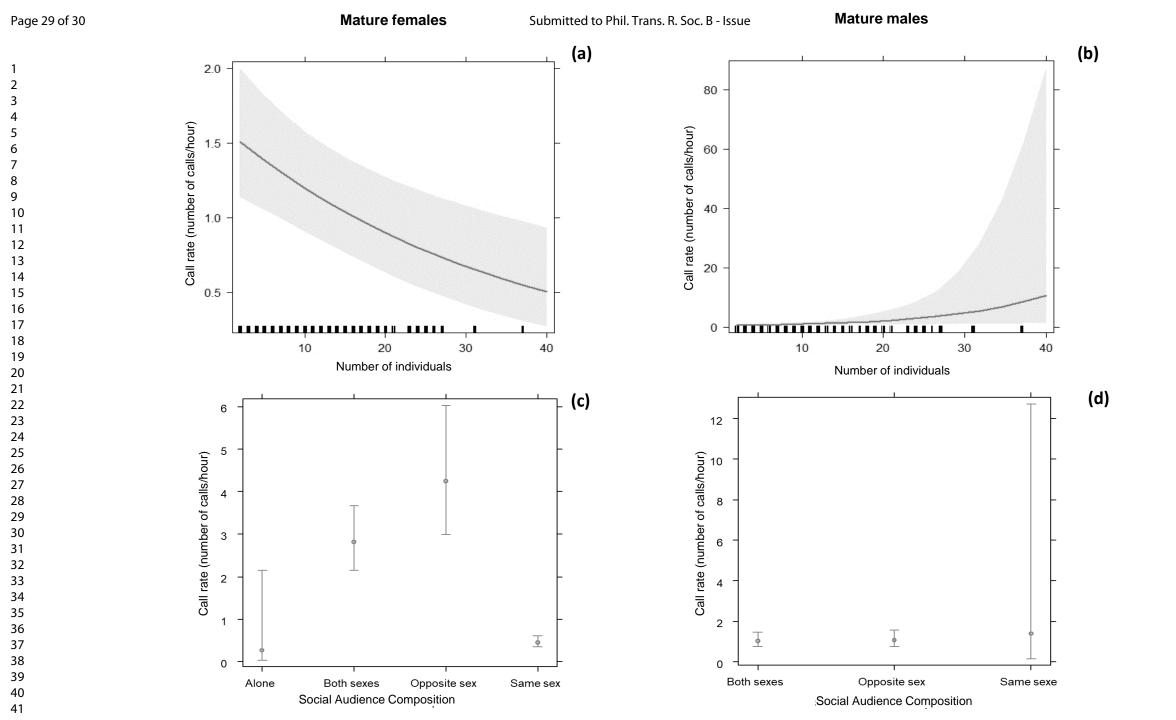
- 48 49
- 50 51
- 52

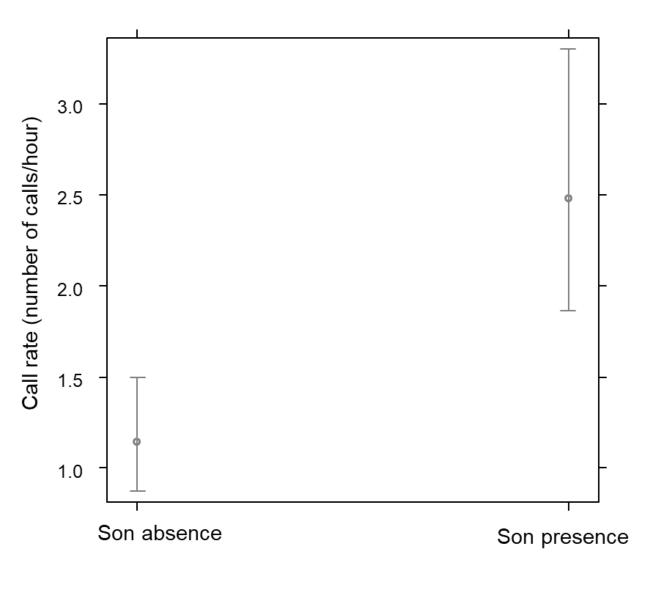
53 54

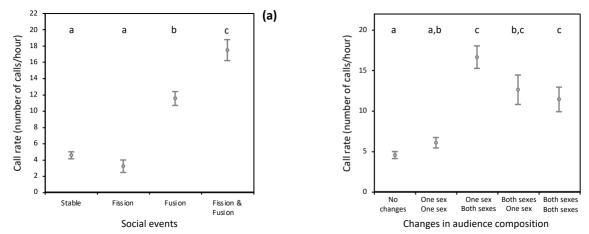
- 55
- 56 57
- 58
- 59 60

http://mc.manuscriptcentral.com/issue-ptrsb

ACCEPTED MANUSCRIPT / CLEAN COPY







(b)