

Towards increased interpretability of AI-tools in the energy sector with focus on the wind energy trading application

Konstantinos Parginos, Simon Camal, George Kariniotakis, Ricardo J. Bessa

► To cite this version:

Konstantinos Parginos, Simon Camal, George Kariniotakis, Ricardo J. Bessa. Towards increased interpretability of AI-tools in the energy sector with focus on the wind energy trading application. WindEurope Technology Workshop 2022, Jun 2022, Bruxelles, Belgium. , 2022. hal-03768257

HAL Id: hal-03768257 https://hal.science/hal-03768257

Submitted on 2 Sep 2022

HAL is a multi-disciplinary open access archive for the deposit and dissemination of scientific research documents, whether they are published or not. The documents may come from teaching and research institutions in France or abroad, or from public or private research centers. L'archive ouverte pluridisciplinaire **HAL**, est destinée au dépôt et à la diffusion de documents scientifiques de niveau recherche, publiés ou non, émanant des établissements d'enseignement et de recherche français ou étrangers, des laboratoires publics ou privés.



Distributed under a Creative Commons Attribution 4.0 International License

PO.047

Towards increased interpretability of Al-tools in the energy sector with focus on the wind energy trading application



Konstantinos Parginos¹, Simon Camal¹, Georges Kariniotakis¹, Ricardo Bessa² MINES Paris PSL | Center PERSEE¹, INESC TEC²

то



FROM

- Artificial Intelligence (AI) based tools have proven their efficiency in various applications in the energy sector ranging from forecasting to optimization and decision making.
- However, AI-based tools are often seen as black-box models and this penalizes their acceptability by end-users (traders, power system operators) a.o.).
- Developing interpretable of AI tools is a major challenge for the wider adoption of AI in the energy sector.

We propose a fitness metric tailored to the trading of a dual market price which is formed as follows:

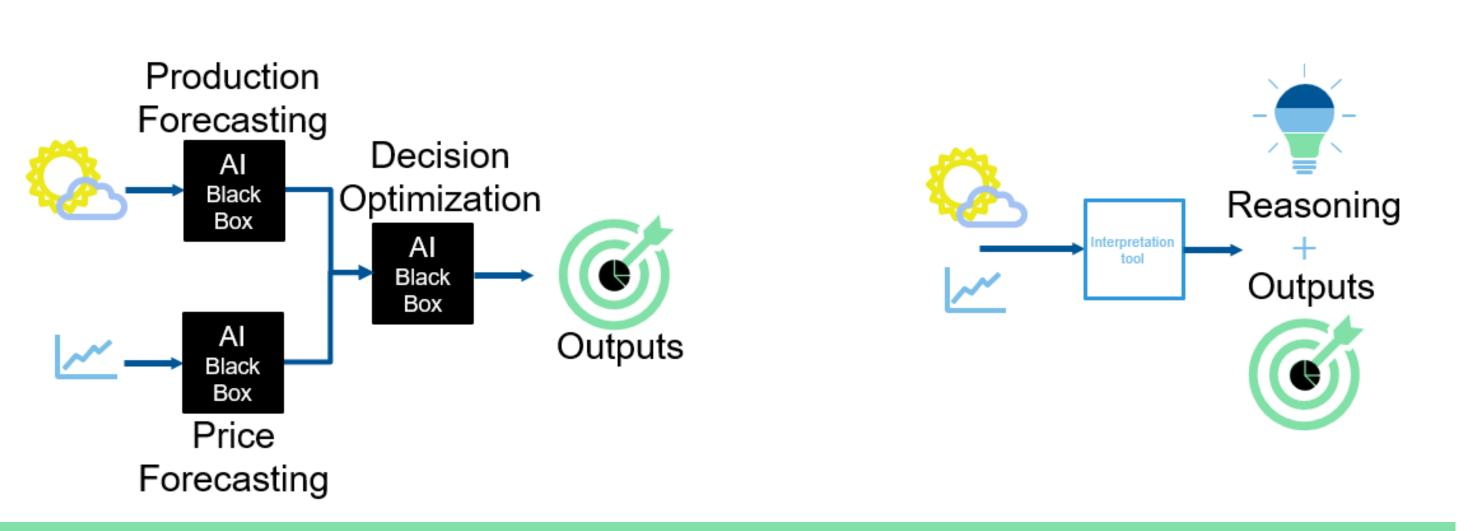
$$p^{dual} = \pi^{da} p^{E} - \left[-\lambda^{\uparrow} (p^{E} - p^{offer})^{-} + \lambda^{\downarrow} (p^{E} - p^{offer})^{+} \right]$$

imbalance cost

where ρ^{dual} is the revenue obtained by bidding ρ^{offer} when the actual energy produced is equal to ρ^{E} . The decision derived from GP is defined as Z.

The objective is to minimize the imbalance cost of our trading decisions as well the complexity of the final decision. The metric for complexity is:

$$op(Z) = \frac{\operatorname{len}(Z) - 1}{2}$$



Objectives

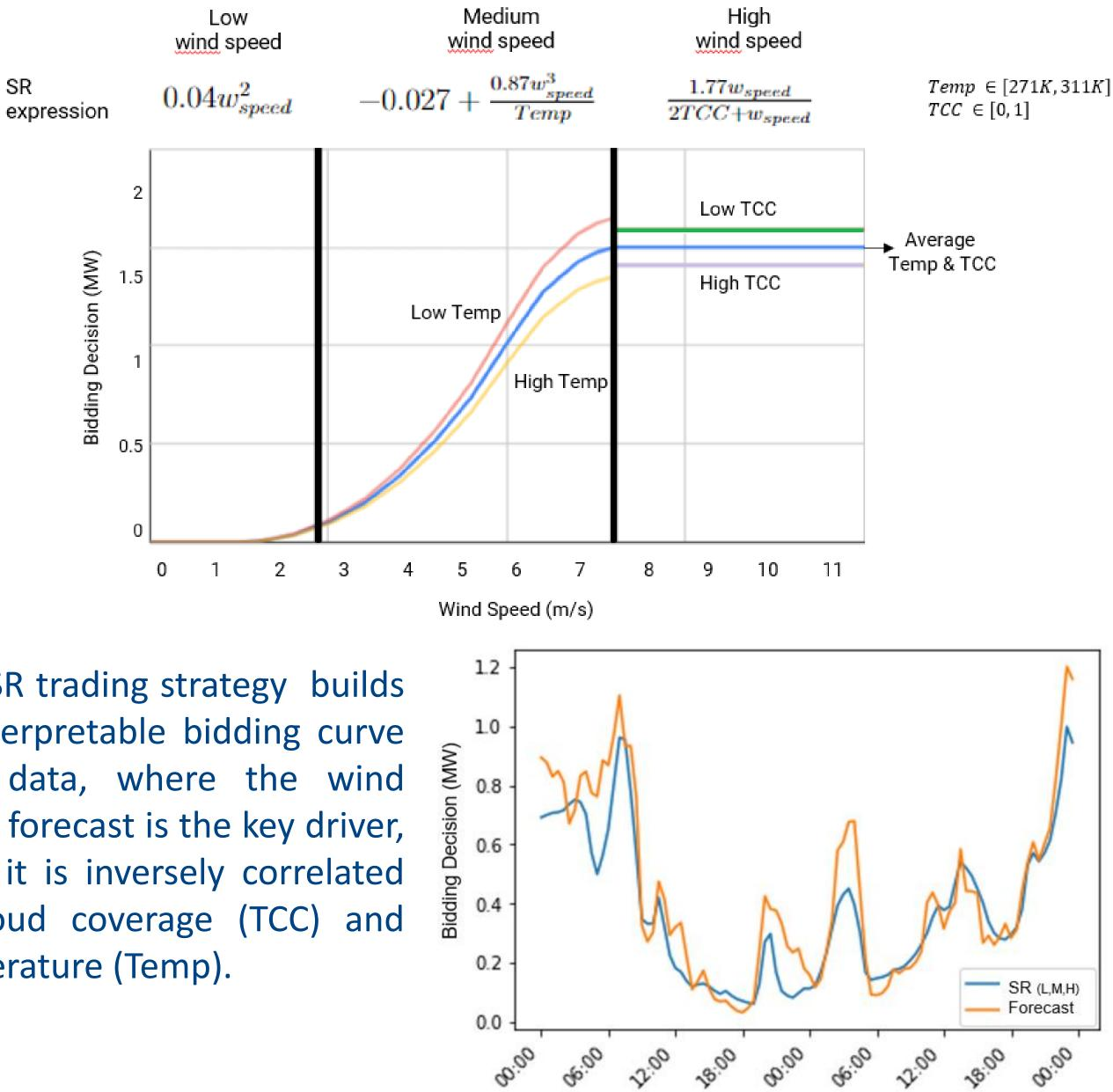
- Proposal and validation of a **data-driven modeling approach** that leverages genetic programming (GP) to derive interpretable decisions.
- The proposed approach should permit to reduce modelling complexity of various forecasting AI-tools to just one single data-driven model.
- We illustrate the applicability to the problem of trading wind production to energy markets while minimizing imbalance costs
- We compare to the standard state-of-the-art approach. However the aim is

Results

Case study:

- Four wind turbines of 2 MW each located in France.
- 2 years of production data split into learning and testing sets.
- Weather forecasts from ECMWF, Market prices from EPEX SPOT.

A Trading strategy is derived for each Wind Turbine (WT) from a GP/SR model conditioned by clusters of wind speed forecast.

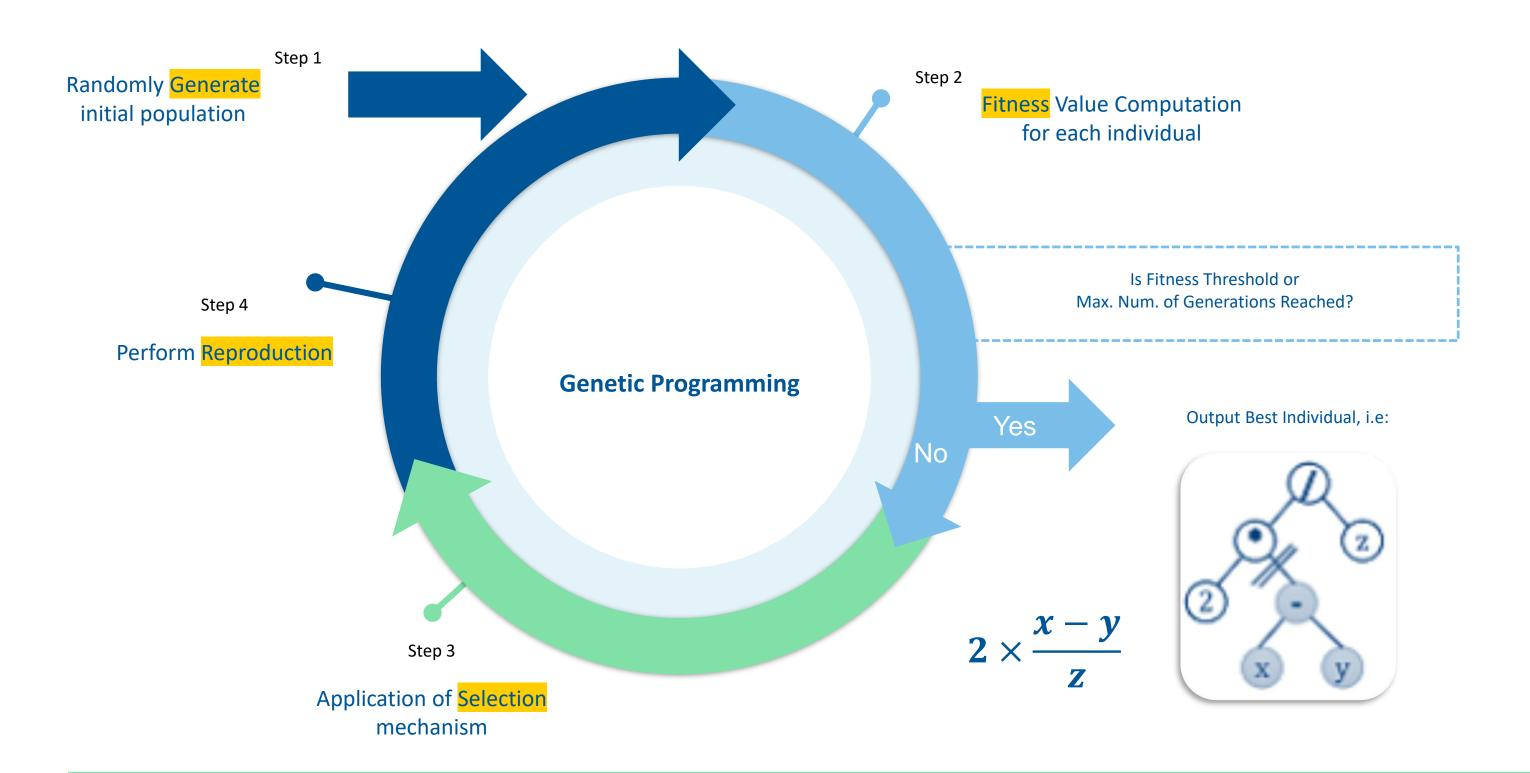


not necessarily to outperform in terms of generated revenue, but rather to improve transparency and reduce complexity by creating data-driven adhoc interpretable strategies that perform equally well to the state of the art.

Methods

We are using **Symbolic Regression (SR)** from **Genetic Programming** algorithm to derive **interpretable analytical expressions** that represent our model.

Those equations result according to a value-oriented reward function. The optimal solutions are selected naturally mimicking the biological theory of survival of the fittest. After the production of several individual tree structures that represent the analytical expressions, reproduction mechanisms are utilized to proceed to the next generation of analytical solutions, until we meet a determined threshold.



GP / SR trading strategy builds an interpretable bidding curve from data, where the wind speed forecast is the key driver, while it is inversely correlated to cloud coverage (TCC) and temperature (Temp).

Revenues (in \in) of the testing period for each of the WTs:

Selected Strategy	WT_1	WT_2	WT_4	WT_4
Bidding perfect hindsight	272.209	264.449	254.960	253.068
A: Reference Bidding	257.158	241.241	238.468	238.145
B: SR _{Global}	238.632	228.124	219.630	219.744
C: SR _(LowMedium,High)	250.051	241.338	232.002	231.072

Conclusions

By training a model with weather variables as the only input, we managed to derive interpretable trading decisions with a single SR model. The model performed better when a clustering based on wind speed was applied.

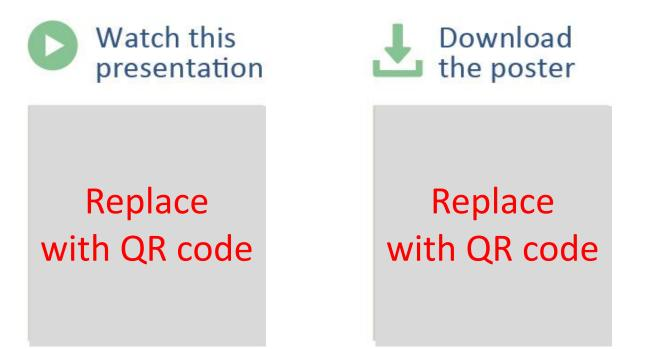
Acknowledgements

This work is carried out in part in the frame of the European project Smart4RES supported by the H2020 Framework Program and in part in the frame the Marie-Curie COFUND project Ai4theSciences



PSL Artificial Intelligence INIVERSITÉ PARIS FOR the Sciences





TECHNOLOGY Wind^{*} WORKSHOP 2022 23-24 JUNE BRUSSELS EUROPE

windeurope.org/tech2022

#WindTech2022