

Base-Mediated Generation of Ketenimines from Ynamides: Addition of Hydrazones to Give Acetimidohydrazides**

Capucine Mahe, Agathe C A d'Hollander, Kevin Cariou

► To cite this version:

Capucine Mahe, Agathe C A d'Hollander, Kevin Cariou. Base-Mediated Generation of Ketenimines from Ynamides: Addition of Hydrazones to Give Acetimidohydrazides**. European Journal of Organic Chemistry, 2022, 2022 (18), pp.e202200028. 10.1002/ejoc.202200028. hal-03721985

HAL Id: hal-03721985 https://hal.science/hal-03721985

Submitted on 13 Jul 2022

HAL is a multi-disciplinary open access archive for the deposit and dissemination of scientific research documents, whether they are published or not. The documents may come from teaching and research institutions in France or abroad, or from public or private research centers. L'archive ouverte pluridisciplinaire **HAL**, est destinée au dépôt et à la diffusion de documents scientifiques de niveau recherche, publiés ou non, émanant des établissements d'enseignement et de recherche français ou étrangers, des laboratoires publics ou privés.

Base-Mediated Generation of Ketenimines from Ynamides: Addition of Hydrazones to Give Acetimidohydrazides**

Capucine Mahe,^[a, b] Agathe C. A. D'Hollander,^[b] and Kevin Cariou^{*[a]}

Under basic conditions, *N*-arylketenimines were generated *in situ* from *N*-Boc ynamides and reacted with various hydrazones. Under heating, an addition of the deprotonated

hydrazone onto the central carbon of the ketenimines takes place giving rise to various acetimidohydrazides.

Introduction

Ketenimines are the imino analogues of ketenes and, similarly, are highly reactive substrates, which often require the need to be formed *in situ* before reacting.^[1-3] One of the most widely used approach to generate ketenimines involves the combination of a sulfonylazide (such as tosylazide) and an alkyne, under copper catalysis,^[4,5] akin to azide-alkyne cycloaddition conditions (Scheme 1a).^[6] For our part, we have recently explored the conversion of an vnamide^[7-14] into a ketenimine^[15] (including unsubstituted ones) and showed that they could be trapped by heterocyclic nucleophiles^[16] or undergo cycloaddition reactions with imines^[17] (Scheme 1b) and azallylanions (Scheme 1c).^[18] In this latter example, the basic reaction conditions served to generate both the ketenimine 2 and the aza-allyl anion 4 from the ynamide 1 and the imine 3, respectively. Under microwave heating, the cycloaddition took place, giving rise to a series of 5-membered heterocycles. These results prompted us to explore the implementation of this strategy to trigger reactions with heterodipoles such as nitrones or hydrazones. Only few examples of [3+2] cycloadditions between N-sulfonylketenimines (generated using copper catalysis) with heterodipoles such as, hydrazones^[19] or nitrones^[20] have been reported.

Results and Discussion

We thus undertook the exploration of the reactivity of *N*-Boc ynamides 1 as ketenimines precursor in the presence of various heterodipoles (Scheme 1d). We started our study with ynamide 1 a (Ar=Ph and R=H) but, whatever the conditions employed

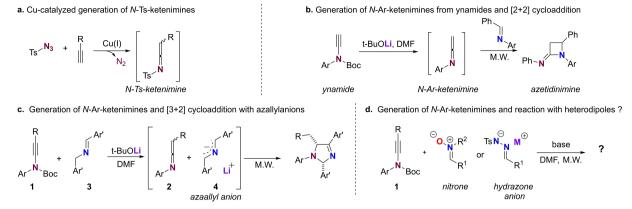
[a] Dr. C. Mahe, Dr. K. Cariou Institute of Chemistry for Life and Health Sciences
Laboratory for Inorganic Chemical Biology
75005 Paris, France
E-mail: kevin.cariou@cnrs.fr
[b] Dr. C. Mahe, Dr. A. C. A. D'Hollander
Université Paris-Saclay, CNRS
Institut de Chimie des Substances Naturelles, LabEx LERMIT, UPR 2301 91198, Gif-sur-Yvette, France
[**] A previous version of this manuscript has been deposited on a preprint

server (https://doi.org/10.26434/chemrxiv.14173427).

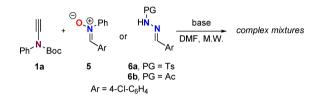
Supporting information for this article is available on the WWW under https://doi.org/10.1002/ejoc.202200028 (see SI for details), no identifiable adduct could be observed when the reaction was attempted with either nitrone **5** or *N*–Ts- and *N*–Ac-hydrazones **6a** and **6b**, respectively (Scheme 2). The heterodipole generally did not react or decomposed if the conditions were too harsh (100 °C, long reaction times), while the ketenimines seemed to be generated, as evidenced by the characterization of its adduct with dimethylamine coming from DMF.^[18]

These disappointing results led us to reconsider our design. While we had chosen an electron poor $(4-CI-C_{4}H_{4})$ arvl on the electrophilic moiety of the heterodipole, we had not fully considered the relative lack of nucleophilicity of the other moiety. We thus turned our attention to N-aryl rather than Ntosyl or N-acyl-hydrazones. Reacting equimolar amounts of hydrazone 6c and ynamide 1a at room temperature in DMF with 3 equivalents of t-BuOLi for 18 h allowed the formation of acetimidohydrazide 7 ac in 30% yield (Table 1, entry 1). The formation of this type of addition products had previously been reported using the copper-catalyzed generation of Nsulfonylketenimines.^[21-23] Further cyclization to a five-membered heteroaromatic derivative was only possible in a latter step using a Zn(II) catalyst and a stoichiometric amount of oxidant.^[21] As only the addition took place, a substoichiometric amount of Lewis acid (ZnOAc₂) was added, hoping it would improve the yield of the reaction^[17] and/or trigger the cyclization^[21] of **7 ac**, but no improvement were observed. On the contrary, after prolonged reaction time, decomposition of the reagents occurred (Entry 2). Raising the temperature to 100°C using a microwave heating for 1 h did increase the yield to 55%, despite an incomplete conversion of the ynamide (Entry 3). Quite logically, increasing the amount of ynamide 1 a (Entries 4 and 5) did not have a positive effect on the outcome. However, increasing the amount of hydrazone 6c (and base) led to the formation of 7 ac in 68% yield (Entry 6). This was further improved by running the reaction at 80°C, and 86% of 7ac were isolated (Entry 7). Changing the ratio of reagents (Entry 8, 10), adding 10 mol% of ZnOAc₂ (Entry 9) or diminishing the amount of base (Entry 11) only had a detrimental effect on the reaction, which still proceed to give 63-76% yield of 7 ac.

Having determined the optimal reaction conditions, the scope of this transformation was then explored (Scheme 3). The first variations were brought to the ynamide partner. A chloride, a methoxy group or an iodide at the *para* position of the aryl



Scheme 1. Copper(I)-catalyzed formation of ketenimines (a) vs. generation of *N*-Ar-ketenimines from ynamides (b); [3+2] cycloaddition with azallylanions (c) and objectives of the study (d).



Scheme 2. First attempts with nitrones and tosylhydrazones.

ring **Ar** were well tolerated and the addition products **7bc**–**7dc** were isolated in 94%, 76% and 54% yield, respectively. Electron-withdrawing groups (CF₃ and NO₂), however, only led to complex mixtures, presumably because of the destabilization of the ketenimine intermediate. Ynamides bearing a bulky group (TIPS) or an aromatic (Ph) on the triple bond did not react, but an alkyl chain was well tolerated and **7ec** (**R** = *n*-Bu) was obtained in 86% yield. Good yields were also obtained for a cyclopropyl-substituted ynamide (**7fc**, 58%). However, **7gc**, bearing a protected ethoxy moiety, could only be isolated in 11% yield, despite the use of a robust *tert*-butyldiphenylsilyl

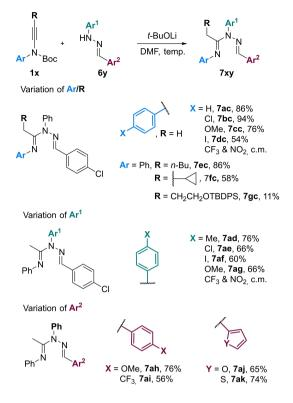
protecting group. Various 4-chloro-benzaldehyde-derived *N*-arylhydrazones were then reacted with ynamide **1a**. Again, strong electron-withdrawing groups (CF₃ and NO₂) were not compatible with the reaction conditions, but the adducts bearing an alkyl (**7ad**), a halogen (**7ae**, **7af**) or an alkoxy (**7ag**) *para* substituent on the *N*-phenyl ring **Ar**¹ were isolated in good yields (60–76%). Finally, several examples of aniline-derived hydrazones with diverse **Ar**² groups were reacted with **1a**. Phenyl, 4-anisyl (EDG), 4-trifluoromethanephenyl (EWG) as well as furanyl and thiophenyl rings (heteroaromatics) were found to be suitable for the reaction to proceed and yielded the corresponding acetimidohydrazides **7ah–7ak**.

Despite many trials, with various Lewis acids and in the presence or absence of oxidants,^[21] the cyclization of adducts **7** into the corresponding pyrazoles was never observed. Never-theless, it was possible to further derivatize these acetimidohy-drazide, for example through a Pd-catalyzed Suzuki-Miyaura cross-coupling reaction, to obtain biaryl **8** in 78% yield (Scheme 4).

		$ \begin{array}{c} \parallel & & & Ph \\ \parallel & + & HN \\ Ph'^{N} & & & & \\ Boc & & & \\ Ar & & & \\ \end{array} \xrightarrow{Ph} & & \\ DMF, temp. \end{array} \left[\begin{array}{c} \parallel & & Ph \\ \parallel & + & \Theta N \\ Ph'^{N} & & & \\ N & & & \\ Ph'^{N} & & & \\ Ar & & \\ \end{array} \right] \xrightarrow{Ph} & & \\ Ph'^{N} & \\ Ph'^{N} & & \\ Ph'^{N} & \\ Ph'^{N} & & \\ Ph'^{N} & & \\ Ph'^{N} & \\ Ph'^{N}$					
		1a 6c , Ar = 4 -Cl-C ₆ H ₄		7ac			
Entry	equiv. 1 a / equiv. 6 c	t-BuOLi (equiv.)	Additive	Solvent (0.2 M)	Time	Temp.	Yield 7 ac [%] ^[a]
1	1: 1	3.0	none	DMF	18 h	R.T.	30 ^(b)
2	1: 1	3.0	Zn(OAc) ₂ (10 mol %)	DMF	18 h	R.T.	c. m. ^[b]
3	1: 1	3.0	none	DMF	1 h	100 °C	55 ^[b]
4	1.5: 1	3.5	none	DMF	1 h	100 °C	49 ^[b]
5	1.5: 1	4.0	none	DMF	1 h	100 °C	55 ^[b]
6	1: 2	4.0	none	DMF	1 h	100 °C	68
7	1: 2	4.0	none	DMF	1 h	80 °C	86
8	1: 1	4.0	none	DMF	1 h	80 °C	65 ^[b]
9	1: 1	4.0	Zn(OAc) ₂ (10 mol %)	DMF	1 h	80 °C	63 ^[b]
10	2: 1	4.0	none	DMF	1 h	80 °C	65
11	1: 1	3.5	none	DMF	1 h	80 °C	76

[a] Isolated yields. [b] The conversion of **1 a** was incomplete; c.m. = complex mixture.





Scheme 3. Scope of the reaction.



Scheme 4. Suzuki-Miyaura cross-coupling.

Conclusion

Overall, we have been able to further explore the reactivity of ketenimines generated from ynamides, by reacting them with various heterodipoles. While nitrones and EWG-susbtituted hydrazones were found to be incompatible with the reaction conditions, *N*-arylhydrazones were suitable reacting partners. This led to the formation of diversely substituted acetimidohydrazides in good to excellent yields. We believe these nitrogenrich building blocks could find applications in coordination chemistry or medicinal chemistry, considering the various uses of hydrazones in these fields.^[24,25]

Acknowledgements

The authors acknowledge the support of the CNRS and Chimie ParisTech. C.M. thanks MESRI (Paris-Saclay University) for a Ph.D.

fellowship and A.C.A.D. thanks the Laboratory of Excellence in Research on Medication and Innovative Therapeutics (LERMIT, grant ANR-10-LABX-33 under the program Investissements d'Avenir ANR-11-IDEX-0003-01) for a postdoctoral fellowship.

Conflict of Interest

The authors declare no conflict of interest.

Data Availability Statement

The data that support the findings of this study are available in the supplementary material of this article.

Keywords: Alkynes • Hydrazones • Ketenimines • Synthetic methods • Ynamides

- [1] P. Lu, Y. Wang, Chem. Soc. Rev. 2012, 41, 5687–5705.
- [2] M. Alajarin, M. Marin-Luna, A. Vidal, Eur. J. Org. Chem. 2012, 2012, 5637– 5653.
- [3] A. D. Allen, T. T. Tidwell, Chem. Rev. 2013, 113, 7287–7342.
- [4] I. Bae, H. Han, S. Chang, J. Am. Chem. Soc. 2005, 127, 2038-2039.
- [5] M. Whiting, V. V. Fokin, Angew. Chem. Int. Ed. 2006, 45, 3157–3161; Angew. Chem. 2006, 118, 3229–3233.
- [6] J. E. Hein, V. V. Fokin, Chem. Soc. Rev. 2010, 39, 1302-1315.
- [7] G. Evano, A. Coste, K. Jouvin, Angew. Chem. Int. Ed. 2010, 49, 2840–2859; Angew. Chem. 2010, 122, 2902–2921.
- [8] K. A. DeKorver, H. Li, A. G. Lohse, R. Hayashi, Z. Lu, Y. Zhang, R. P. Hsung, Chem. Rev. 2010, 110, 5064–5106.
- [9] X.-N. Wang, H.-S. Yeom, L.-C. Fang, S. He, Z.-X. Ma, B. L. Kedrowski, R. P. Hsung, Acc. Chem. Res. 2014, 47, 560–578.
- [10] B. Zhou, T.-D. Tan, X.-Q. Zhu, M. Shang, L.-W. Ye, ACS Catal. 2019, 9, 6393–6406.
- [11] Y.-B. Chen, P.-C. Qian, L.-W. Ye, Chem. Soc. Rev. 2020, 49, 8897–8909.
- [12] C. C. Lynch, A. Sripada, C. Wolf, Chem. Soc. Rev. 2020, 49, 8543-8583.
- [13] F.-L. Hong, L.-W. Ye, Acc. Chem. Res. 2020, 53, 2003-2019.
- [14] C. Mahe, K. Cariou, Adv. Synth. Catal. 2020, 362, 4820-4832.
- [15] R. H. Dodd, K. Cariou, Chem. Eur. J. 2018, 24, 2297-2304.
- [16] A. Hentz, P. Retailleau, V. Gandon, K. Cariou, R. H. Dodd, Angew. Chem. Int. Ed. 2014, 126, 8473–8477.
- [17] E. Romero, C. Minard, M. Benchekroun, S. Ventre, P. Retailleau, R. H. Dodd, K. Cariou, *Chem. Eur. J.* 2017, *23*, 12991–12994.
- [18] A. C. A. D'Hollander, E. Romero, K. Vijayakumar, C. L. Houérou, P. Retailleau, R. H. Dodd, B. I. lorga, K. Cariou, Adv. Synth. Catal. 2021, 363, 2903–2908.
- [19] S. Li, Y. Luo, J. Wu, Org. Lett. 2011, 13, 4312–4315.
- [20] K. Namitharan, K. Pitchumani, Org. Lett. 2011, 13, 5728–5731.
- [21] Y. Li, D. Hong, Y. Zhu, P. Lu, Y. Wang, Tetrahedron 2011, 67, 8086–8091.
- [22] V. Mahendran, S. Shanmugam, RSC Adv. 2015, 5, 20003–20010.
- [23] V. Mahendran, S. Shanmugam, RSC Adv. 2015, 5, 92473-92479
- [24] T. Gebretsadik, Q. Yang, J. Wu, J. Tang, Coord. Chem. Rev. 2021, 431, 213666.
- [25] S. Rollas, S. G. Küçükgüzel, Molecules 2007, 12, 1910–1939.

Manuscript received: January 11, 2022

Revised manuscript received: March 2, 2022