

Urban rendezvous along the seashore: Ports as Darwinian field-labs for studying marine evolution in the Anthropocene

Fanny Touchard, Alexis Simon, Nicolas Bierne, Frédérique Viard

▶ To cite this version:

Fanny Touchard, Alexis Simon, Nicolas Bierne, Frédérique Viard. Urban rendezvous along the seashore: Ports as Darwinian field-labs for studying marine evolution in the Anthropocene. Evolutionary Applications, 2022, 10.1111/eva.13443. hal-03716121v1

HAL Id: hal-03716121 https://hal.science/hal-03716121v1

Submitted on 7 Jul 2022 (v1), last revised 3 Aug 2023 (v2)

HAL is a multi-disciplinary open access archive for the deposit and dissemination of scientific research documents, whether they are published or not. The documents may come from teaching and research institutions in France or abroad, or from public or private research centers. L'archive ouverte pluridisciplinaire **HAL**, est destinée au dépôt et à la diffusion de documents scientifiques de niveau recherche, publiés ou non, émanant des établissements d'enseignement et de recherche français ou étrangers, des laboratoires publics ou privés.

Perspective

Urban rendezvous along the seashore: Ports as Darwinian field-labs for studying marine evolution in the Anthropocene

Running head: Ports as Darwinian field-labs

Fanny Touchard^{#1}, Alexis Simon^{#1,2}, Nicolas Bierne^{1*}, Frédérique Viard^{1*}

- ¹ ISEM, Univ Montpellier, EPHE, IRD, Montpellier, France
- ² Department of Evolution and Ecology, University of California, Davis

*contributed equally

*corresponding authors: nicolas.bierne@umontpellier.fr, frederique.viard@umontpellier.fr

Abstract

Humans have built ports on all the coasts of the world, allowing people to travel, exploit the sea, and develop trade. The proliferation of these artificial habitats and the associated maritime traffic are not predicted to fade in the coming decades. Ports share common characteristics: species find themselves in novel singular environments, with particular abiotic properties -e.g., pollutants, shading, protection from wave action- within novel communities in a melting-pot of invasive and native taxa. Here we discuss how this drives evolution, including setting-up of new connectivity hubs and gateways, adaptive responses to exposure to new chemicals or new biotic communities, and hybridization between lineages that would have never come into contact naturally. There are still important knowledge gaps however, such as the lack of experimental tests to distinguish adaptation from acclimation processes, the lack of studies to understand the putative threats of port lineages to natural populations, or to better understand the outcomes and fitness effects of anthropogenic hybridization. We thus call for further research examining "biological portuarization", defined as the repeated evolution of marine species in port-ecosystems under human-altered selective pressures. Furthermore, we argue that ports act as giant mesocosms often isolated from the open sea by seawalls and locks, and so provide replicated life-size evolutionary experiments essential to support predictive evolutionary sciences.

This article has been accepted for publication and undergone full peer review but has not been through the copyediting, typesetting, pagination and proofreading process which may lead to differences between this version and the Version of Record. Please cite this article as doi: 10.1111/eva.13443

Accepted Articl

Keywords: Ocean sprawl, marinas, harbors, adaptation, dispersal, hybridization, biological portuarization

Acknowledgements

F.V. and N.B. are grateful to the Centre for Marine Evolutionary Biology (CeMEB) for their invitation to contribute a talk to their annual workshop, which largely contributed to the opinions presented in this paper. This work also benefited from the ideas developed in the MarEEE and FlashDock projects funded through the French National Research Agency (ANR) under the "Investissements d'Avenir" programme with the reference ANR-16-IDEX-0006 (i-site MUSE). F.T. acknowledges a PhD grant allocated by the same funding. A.S. was supported by the National Institute of General Medical Sciences of the National Institutes of Health (grants NIH R01 GM108779 and R35 GM136290 to Dr Graham Coop). The authors warmly thank Martha Szulkin and Graham Coop for their critical reading and editing of the manuscript. This is publication ISEM XXXX-XXX.

Authors' contributions

F.V. and N.B. developed the first thoughts and structure of the manuscript. F.T. and A.S. jointly wrote the first-draft of the paper, with substantial inputs from F.V. and N.B. All authors revised and edited the final manuscript.

Perspective

Urban rendezvous along the seashore: Ports as Darwinian field-labs for studying marine evolution in the Anthropocene

Running head: Ports as Darwinian field-labs

Fanny Touchard^{#1}, Alexis Simon^{#1,2}, Nicolas Bierne^{1*}, Frédérique Viard^{1*}

- ¹ ISEM, Univ Montpellier, EPHE, IRD, Montpellier, France
- ² Department of Evolution and Ecology, University of California, Davis
- *contributed equally
- *corresponding authors: nicolas.bierne@umontpellier.fr, frederique.viard@umontpellier.fr

Abstract

Humans have built ports on all the coasts of the world, allowing people to travel, exploit the sea, and develop trade. The proliferation of these artificial habitats and the associated maritime traffic are not predicted to fade in the coming decades. Ports share common characteristics: species find themselves in novel singular environments, with particular abiotic properties -e.g., pollutants, shading, protection from wave action- within novel communities in a melting-pot of invasive and native taxa. Here we discuss how this drives evolution, including setting-up of new connectivity hubs and gateways, adaptive responses to exposure to new chemicals or new biotic communities, and hybridization between lineages that would have never come into contact naturally. There are still important knowledge gaps however, such as the lack of experimental tests to distinguish adaptation from acclimation processes, the lack of studies to understand the putative threats of port lineages to natural populations, or to better understand the outcomes and fitness effects of anthropogenic hybridization. We thus call for further research examining "biological portuarization", defined as the repeated evolution of marine species in port-ecosystems under human-altered selective pressures. Furthermore, we argue that ports act as giant mesocosms often isolated from the open sea by seawalls and locks, and so provide replicated life-size evolutionary experiments essential to support predictive evolutionary sciences.

Keywords: Ocean sprawl, marinas, harbors, adaptation, dispersal, hybridization, biological portuarization

1. Introduction

Human-induced environmental changes overlay natural environmental clines and can induce irreversible changes to habitats and ecosystems, either locally (e.g., through the destruction of natural habitats; Gonçalves-Souza, Verburg, & Dobrovolski, 2020) or on a global scale (e.g., by crossing natural biogeographic barriers through human-driven transport of species; Capinha, Essl, Seebens, Moser, & Pereira, 2015). The impacts of urban areas on land have been well studied and have paved the way for the development of a fertile scientific field, named "urban science", mostly targeting cities (e.g., Szulkin, Munshi-South, & Charmantier, 2020; Miles, Carlen, Winchell, & Johnson, 2021). In terrestrial urban evolution, global efforts are underway to understand adaptive responses to human-altered environments by leveraging the repeated experiments offered by cities (Santangelo et al., 2020; Santangelo et al., 2022). However, little is known about the evolutionary effects of urbanization in coastal marine ecosystems (Alter et al., 2021).

While discussion of marine urban sciences is not new (see Bulleri, 2006), research on marine urban sciences is still in its infancy (Todd et al., 2019). It is well-established that the impacts of human activities are numerous at sea (Halpern et al., 2019, Jouffray, Blasiak, Norström, Österblom, Nyström 2020), notably in relation to habitat alterations due to sewage, aquaculture, coastal hardening, shipping activities, or wind farms. Bugnot et al. (2021) estimated that marine built constructions had direct (e.g., destruction of natural habitats) and indirect (e.g., noise or light pollution) impacts on 1.5% of the world's Exclusive Economic Zones, a number that they found comparable to the global extent of urbanized land. The fast and global expansion of human-made structures in the marine environment (i.e., the Ocean Sprawl, as originally coined by Duarte et al. (2013)) have substantial consequences on marine ecosystems (for reviews see Bishop et al., 2017; Firth et al., 2016; Todd et al., 2019). Habitat alterations resulting from marine constructions act as urban stressors that modify the shape, structure, and substrate of the habitat, and exert specific abiotic selective pressures on the resident species (Airoldi et al., 2021; Alter, Tariq, Creed, & Megafu, 2021; Bulleri & Chapman, 2010; Mineur et al., 2012). Consequently, marine urbanization has substantial evolutionary consequences, as recently reviewed by Alter et al. (2021). Despite considerable progress in recent years, more research is needed to understand the role of harbors in shaping contemporary evolution.

The impacts of marine urbanization are most pronounced in coastal areas where artificial constructions are numerous, mostly replacing natural shorelines and fragmenting natural habitats (Aguilera, Tapia, Gallardo, Nunez, & Varas-Belemmi, 2020). This is well-illustrated by the large number of commercial harbors and marinas (hereafter collectively referred to as "ports") present in the coastal regions of many countries. For example, the French metropolitan coastline has 473 maritime ports,

hosting 186,000 berths (Direction des Affaires Maritimes, 2015). Ports are characterized by specific abiotic properties rarely found in natural habitats, or in other types of artificial habitats, and display particular species assemblages (Bulleri & Chapman, 2010; Connell, 2000). They are singular habitats (Box 1), with particular biotic and abiotic environment that resident species (i.e., native and non-indigenous) must cope with, resulting in evolutionary unique responses.

Studying evolutionary processes in ports has advantages. First, the size of ports far exceeds that of experimental laboratory infrastructures. Port containment is often strong, with basins closed by locks, which limits exchanges with the outside open sea. While environmental variables (e.g. temperature, salinity, pollutants) cannot be controlled as in the laboratory, they are buffered over large volumes. Second, port habitats are broadly similar to each other, sharing similar anthropogenic stressors (Table 1). Each port thus provides a replicate experiment. Third, because ports are singular habitats, marine organisms encounter artificial substrates that do not exist in nature and are exposed to new chemicals – or at least at unprecedentedly higher concentrations (McKenzie et al., 2012) – and they encounter new assemblages of species, the so-called biotic environment, often dominated by non-indigenous species (Leclerc et al., 2020). Fourth, the evolutionary processes taking place in ports are occurring over longer times than laboratory experiments but usually shorter than evolution in natural habitats. Finally, ports constitute a dense network. They are linked to each other through shipping activities across diverse spatial scales (regional with leisure boating up to trans-oceanic with commercial shipping trade). As shipping activities are diversified (trade, leisure activities, fishing) and ever increasing, connectivity among these novel habitats also increases. Ports disrupt previously connected natural habitats but, conversely, promote novel connectivity pathways, resulting in movements of species in and out of their natural range (Aguilera et al., 2020; Bishop et al., 2017; Firth et al., 2016; Henry et al., 2018). These movements are well-illustrated by non-indigenous species, for which ports are points of entry and facilitate their spread (Dafforn, 2017; Johnston, Dafforn, Clark, Rius, & Floerl, 2017). Ports are nodes of a human-made network that represents an opportunity for a rendezvous of species, lineages and genotypes that would not have come into contact naturally, resulting in various scenarios of genetic admixture and adaptation (Viard, Riginos, & Bierne, 2020; Geburzi & McCarthy, 2018).

Embracing a population and evolutionary genetics framework, we here examine the singularities of ports and their interplay with evolutionary processes. We aim to complement Alter et al. (2021) who extensively synthesized adaptive responses and changes in genetic diversity of marine organisms in marine urban environments in general. Here we focus on three interlinked drivers of evolutionary changes related to port characteristics. We first discuss how local and global connectivity

reshuffle standing genetic variation within and between ports. We then ask how local adaptation can act in this context and show why it constitutes particularly interesting large-scale experiments. Lastly, we detail important questions when it comes to anthropogenic hybridization in ports and how they also serve as laboratories for evolutionary studies. From this review documenting evolutionary processes occurring in ports, we finally advocate for establishing ports as model systems for studying evolutionary processes in the Anthropocene.

2. Ports are opening new corridors favoring genetic reshuffling

Human-driven spread and long-distance dispersal has been quite well documented in artificial habitats including ports. For example, Coolen et al. (2020) showed that the blue mussel Mytilus edulis has colonized offshore platforms in the North Sea, beyond the maximum dispersal distance of mussel larvae. Similar stepping-stones effects have been proposed for explaining the rapid spread of nonindigenous species along the coast, by migration from ports to ports (Bishop et al., 2017), and to other marine hard infrastructures along the coastline (Airoldi, Turon, Perkol-Finkel, & Rius, 2015). Such effects are expected to be of particular importance for species with weak natural dispersal abilities, like direct-developers or bentho-pelagic species with a short pelagic phase (<1 day), both expected to have natural dispersal distance below 1 km (Shanks, 2009). One such example is the non-native tunicate species Asterocarpa humilis that brood its larvae up to a late stage. The dense network of marinas along the coast of Southern England might explain the rapid spread (within a four-year time frame) of this short disperser via biofouling of adults on leisure boats (Bishop, Wood, Yunnie, & Griffiths, 2015). Ports can facilitate the spread of their resident species, through a stepping-stone process and a mixture of short- and long-distance dispersal driven by shipping activities in those habitats (Fig. 1A-B). Such pathways and processes are expected to have consequences on gene flow, and thus on the distribution of genetic diversity, as shown below.

2.1. Ports constitute nodes of an artificial network that is responsible for migration short-cuts

As well as facilitating short distance dispersal, shipping also promotes long-distance dispersal events that are far exceeding the natural dispersal ability of marine species, as illustrated by the spread of non-indigenous species, with ports forming invasion corridors (Airoldi, Turon, Perkol-Finkel, & Rius, 2015; Bax et al., 2002; Mineur et al., 2012). These long-distance dispersals can occur across biogeographic and oceanographic barriers. For example, Bouchemousse, Bishop, and Viard (2016) reported the absence of any genetic structure between populations of *Ciona robusta* introduced in Chile and located on both sides of a major and well-documented biogeographic breakat 30-33°S along the coast of Chile. The genetic patterns observed in the introduced range of marine non-native species

are often hard to interpret, because of repeated introductions, high propagule pressure and secondary human-driven transports within the introduction range (Viard, David, & Darling, 2016). These processes are ultimately shuffling the genetic diversity over large scales.

Recently, Hudson, Bourne, Seebens, Chapman, and Rius (2022) obtained evidence that the timing and the position at which marine invaders enter the world maritime traffic network can make a difference on the resulting genetic structure and diversity observed nowadays. The Asian sea-squirt *Ciona robusta* has likely been introduced successively out of its range at least three time, and the introduced populations had time to differentiate and to admix secondarily at some places. Conversely, another tunicate species of Australian origin, *Microcosmus squamiger*, likely entered the worldwide traffic network from a port developed later in the history of maritime trade (i.e., a secondary node). For this species, a uniquely sourced genetic cluster invaded ports worldwide, probably spreading by a stepping stone process from port to port.

Regardless of the introduced or native status of the species inhabiting ports, organisms can be transported with no relation to their natural dispersal ability or to hydro-dynamic features. Thus for sessile species inhabiting ports, isolation-by-distance, or isolation-by-currents patterns can be erased. In their study, Lacoursière-Roussel et al. (2012) showed that the number of trips recorded between pairs of marinas better explained the genetic similarity among populations of *B. schlosseri* than did geographic distance. This finding is consistent with the study of Ulman et al. (2019) who examined the non-indigenous species present on the hulls of 600 boats in 25 marinas along the northem Mediterranean coast. They concluded that a large proportion of boats carry non-indigenous species that are often absent in their home port. It is interesting to note that these boats visited on average 7 to 8 ports per year, and some of them sailed from the Eastern Mediterranean to the Westem Mediterranean.

Organisms can be transported on ship hulls at various stages of their life cycle, including microscopic stages, such as post-larval/juvenile stages for invertebrates or gametophytes in seaweeds. This connectivity driver can create a mosaic genetic structure. This is exemplified by the Pacific kelp *Undaria pinnatifida*, which have limited natural dispersal ability but can be easily transported on anchors, ropes, hulls (Fig. 2). In Brittany, where this seaweed is largely distributed, and particularly conspicuous in marinas, a SNP-based study revealed a patchy genetic structure most likely explained by anthropogenic transport in and out of ports (here marinas), inducing low-levels of differentiation either between distant or close locations (Guzinski, Ballenghien, Daguin-Thiébaut, Lévêque, & Viard, 2018). Similar patterns of mosaic genetic structure unrelated to distance, and including long-distance dispersal events related to boating, have been reported for other species with short-lived larvae, such

as the sea squirt *Ciona intestinalis* in its native range in the English Channel (Hudson et al., 2016), the cosmopolitan and cryptogenic tunicate *Botryllus schlosseri* in Canada (Lacoursière-Roussel et al., 2012) or the colonial invasive tunicate *Didemnum vexillum* (Prentice, Vye, Jenkins, Shaw, & Ironside, 2021). We note that exceptions to this observation exist, such as for the spread of the ascidian *Styela plicata* in harbors along the Spanish coasts (Pineda, Lorente, López-Legentil, Palacín, & Turon, 2016). However, altogether, human-mediated pathways lead to connection shortcuts between distant populations, and facilitate the shuffling of genetic diversity and the mixing between genetic lineages of species inhabiting ports.

2.2. Gene flow spillover from ports to natural habitats

Most of the genetic studies comparing populations from natural and port habitats have been carried out on non-indigenous species (but see Fauvelot, Betozzi, Costantini, Airoldi, & Abbiati, 2009, described below), to examine their expansion and risk of spread into natural habitats. These studies have most often documented gene flow between port and natural habitats (Fig. 1C). Spillover effects, which is the seeding of natural habitats by dispersers from populations established in ports, have been for instance shown for the introduced Pacific kelp *U. pinnatifida* (Guzinski et al., 2018). This spillover process is similar to escapees of cultivated marine species from aquaculture farms, leading to deviations from natural dispersal patterns (e.g., goldsinny wrasse fish; Jansson et al., 2017) and population reinforcement at species edge range (e.g., corkwing wrasse; Faust et al., 2021). Similarly, in the case of the Pacific kelp, ports have been shown to promote the establishment of this introduced seaweed in the wild (Guzinski et al., 2018, Epstein & Smale, 2018). Interestingly, spillback events, i.e. the colonization of novel ports by individuals coming from the wild have also been documented in *U*. pinnatifida (Salamon, Lévêque, Ballenghien, & Viard, 2020), suggesting regular bi-directional geneflow between wild and artificial habitats. Likewise, for the ascidian species Microcosmus squamiger, Ordóñez, Pascual, Rius, & Turon (2013) found no differences between populations on natural and artificial substrates, suggesting regular exchanges between the two populations categories.

Ports may influence the genetic diversity of populations in natural habitats because of sustained immigration from port populations to neighboring wild populations. Using a paired replicated sampling design, a microsatellite-based genetic analysis of the limpet *Patella caerulea* showed that populations established in artificial habitats, breakwaters, have a lower genetic diversity than populations established in nearby natural habitats, reefs, while not being genetically differentiated (Fauvelot et al., 2009). Based on these results, the authors suggested that the expanding populations from artificial habitats might lead to a decrease of the overall genetic diversity of the study species at a regional scale. Studies are still too scarce for assessing the true importance and

consequences of the influence of port-to-wild gene flow. However, ports are without doubt opening novel pathways, and they may act as sources for unstable or endangered natural populations or conversely be sinks due to propagule retention in ports. These outcomes are likely dependent on specific properties, such as local population density, reproductive outputs, biofouling abilities, or pelagic larval duration. There is thus a dire need of more studies of species inhabiting the two types of habitats in the same region, to provide a comprehensive understanding of the impact of these novel habitats on the eco-evolutionary dynamics of the biota in natural habitats, notably in terms of spread of advantageous alleles or, conversely, migration load and "genetic pollution" as discussed below.

3. Ports as natural experiments of adaptive evolution in a patchy environment

Ports are singular habitats that can select for particular genotypes (Box 1, Table 1). The network of urbanized islands (i.e., ports) connected by anthropogenic gateways (i.e., maritime traffic), intertwined in a sea of wild habitats (Fig. 1B-C) is the ideal place for convergent evolutionary changes (Alter et al., 2021, Santangelo et al., 2022). We will first examine how adaptation originates and propagates. At the gene level, locally adapted alleles can (i) have multiple independent mutational origins, (ii) be ancestrally shared, or (iii) spread throughout sub-populations via gene flow, or a combination of these three scenarios (Bierne, Gagnaire, & David, 2013; Welch & Jiggins, 2014). We then discuss possible outcomes of local adaptation in ports once they have evolved. Importantly, can such adaptive changes resist gene swamping (i.e., can locally advantageous allele persist in the population)? Or conversely can they be exported into the wild? Or finally, can the coupling between new port adaptation and a non-indigenous genetic lineage favors the establishment and spread of this non-indigenous lineage that otherwise would be trapped in its native range by natural barriers? We address these two issues in turn.

3.1 Parallel adaptation in a patchy environment: mutation, migration, or shared ancestral variation?

A population faced with a new human-induced selective pressure can only adapt if appropriate genetic variation is available. This genetic variation might (i) stem from new mutations, or (ii) already segregate in the population as standing genetic variation, or (iii) come from gene exchange with other populations or species. Understanding the relative importance of these sources of adaptive variation has practical implications for conservation, biological control and infectious disease prevention (Harpak et al., 2021; North, McGaughran, & Jiggins, 2021; Pennings, 2012). We only have a few examples of convergent adaptation to ports but the most compelling example, in killifish (*Fundulus sp.*), illustrates very well that all three sources of genetic variation can be observed in a single study system, and often in combination.

Killifishes are small fish living on the East coast of North America. These fishes provide us with a beautiful example of adaptation to lethal levels of industrial pollutants in ports. To adapt, different populations and species have followed different evolutionary paths but most often targeting the same or similar genes, suggesting strong adaptive constraint or low genetic redundancy. Reid et al. (2016) studied populations of the Atlantic killifish, *Fundulus heteroclitus*. They sequenced 384 whole genomes from four pairs of pollutant-tolerant and pollutant-sensitive populations along the US Atlantic coast (Fig. 3). The general genome-wide pattern confirmed two lineages across a phylogeographic break centered on New Jersey (Duvernell, Lindmeier, Faust, & Whitehead, 2008). They identified candidate genomic regions for pollution resistance with a window-based F_{ST}-outlier approach. Although most candidates were specific to a single tolerant population, the top-ranked outliers were shared among some populations and contained genes of the Aryl-Hydrocarbon Receptor (AHR) pathway involved in the protection from hydrocarbon toxicity. The aryl hydrocarbon receptor interacting protein (AIP) gene showed the highest levels of differentiation among all four pairs of tolerant/sensitive populations. However, a different haplotype has swept in the northern and the southern lineages of the species. These results support repeated adaptation from de novo variants targeting the same genes, as expected for a truly new environment never encountered by other populations of the species before (contrary to, e.g., freshwater in sticklebacks (Jones et al. 2012), wave action and crab predation in Littorina (Johannesson, Butlin, Panova, & Westram, 2017) or coastal habitat in bottlenose dolphins (Louis et al. 2021)), and for a highly constrained trait with little genetic redundancy. However, at a local scale within a lineage, adaptive variants were shared. Lee and Coop (2017) reanalyzed the data by fitting alternative adaptive scenarios. They confirmed independent sweeps in the two lineages at the AIP gene and found support for the three northern populations sharing the same beneficial allele, either via migration or selection on a young standing variant. The latter two scenarios are incredibly difficult to discriminate as they produce very similar footprints (Bierne et al., 2013) and even sophisticated methods, such as the one of Lee and Coop (2019), struggle when populations are highly related. The study of another species, F. grandis, provided a new look on the issue. Oziolor et al. (2019) searched for signatures of selection that co-vary with a pollution gradient in the extremely polluted Houston harbor, well known for its petrochemical industry and dedicated seaport. They again found that genomic regions showing the strongest signatures of selection contain genes of the AHR pathway. A region containing an AHR deletion was surprisingly more similar to *F. heteroclitus* haplotypes than to other F. grandis haplotypes. Using the Lee and Coop method, Oziolor et al. (2019) demonstrated that introgression of the deletion-bearing haplotype was much more likely than a shared ancestral polymorphism. Given that F. heteroclitus does not live in the Gulf of Mexico, introgression was likely mediated by recent human-assisted transport. This is one of the best examples of adaptive introgression mediated by human activities to date.

Although rarely examined, several studies have documented gene flow between natural and port populations (see section 2). Looking for adaptive responses specific to ports thus also requires considering neighboring wild populations and the possible threat that port populations can impose on them. There are three broad possible outcomes:

1) Given that ports are small pockets of urbanized habitats and many marine species have high dispersal potential, gene swamping may prevent local adaptation evolving in ports if selection is not strong enough (Lenormand, 2002), or if genomic architecture (i.e., the genomic location of alleles contributing to the adaptive trait) does not evolve in concert to protect locally adapted gene regions from swamping (Schaal, Haller, & Lotterhos, 2022; Yeaman, 2013; Yeaman, 2015). Although the killifish study suggested adaptation to port could be fast-paced, some other works have failed to confirm evidence for local adaptation. For example, Guzinski et al. (2018) did not find evidence of local adaptation between ports and natural rocky habitats colonized by the brown non-indigenous alga *Undaria pinnatifida* which may be due to high gene flow (see section 2.2; Fig.1C). One alternative explanation to gene swamping is that the density of molecular markers was too low to pinpoint selection targets. To date, only very few studies have used whole genome sequencing to study adaptation to ports.

The open nature of small ports like marinas and fishing ports could favor local gene swamping. While, available evidence suggests limited connectivity between large ports and the local seaside because of the presence of docks and locks in these large ports. Controlling this connectivity could be an unconsidered management option for ports to limit the establishment of locally adapted genotypes or species. Usually ports develop by increasingly enclosing water masses by new docks and locks, especially in the most enclosed part of the port. Deliberate opening up of ports could favor the entrance of seaside waters and propagules of native genotypes or species in ports, which could result in such a swamping of locally adapted port lineages. This evolution-aware transient open-port strategy could be worthy of consideration in port management plans for biodiversity.

2) Once a locally adapted genotype or lineage is established in a port, one may fear gene flow toward surrounding natural populations (uncontrolled flow of detrimentals, locally adapted alleles or genetic incompatibilities into wild populations). Species that manage to colonize ports often make dense luxuriant populations. Therefore, the potential spillover pressure of port-ecosystems toward surrounding populations, as shown for *U. pinnatifida* (Epstein & Smale, 2018; Guzinski et al., 2018; see section 2.2) should be examined. This is of concern because ports are sometimes considered as

putative refuge for species coping with global change and anthropogenic pressure. They are even proposed as a solution for mitigating environmental impacts and contributing to management and protection of marine coastal ecosystems, notably through eco-engineering approaches (Mayer-Pinto et al., 2017). Given adaptive trade-offs are common, it is likely that port adaptations should be costly in the wild. Gene knockdown alleles found in killifish populations of the pollution gradient in Houston harbor are an informative example of this trade-off (Oziolor et al. 2019). We also suspect that, although luxuriant, port populations are nonetheless small pocket populations that might accumulate deleterious mutations faster than wild populations that, although less dense, are broadly and continuously distributed. While there is little experimental and theoretical evidence to confirm or refute the hypothesis that maladaptive gene flow from portuarized to wild populations is a real concern for conservation, there is no doubt that this hypothesis deserves further empirical evidence, and as such is an important direction for future research.

3) Finally, a last threat could be the escape of new portuarized lineages out of the port, where entire genomes instead of some alleles would spread into the wild. This scenario implies that the portuarized population is a differentiated (semi-)isolated lineage. It should thus likely require either long-term evolution, or admixture and (un)coupling with pre-existing semi-isolated lineages introduced in ports by the shipping traffic (see below). If the conditions are met, human-altered evolution in port-ecosystems can result in super lineages (i.e. intrinsically fitter) that can benefit from genetic (heterosis) and demographic (density gradient) boosters favoring escape and spread outside of ports. Despite a lot of evidence of invasive marine species entering through ports and spreading from their entrance point, there is little evidence of the same thing occurring for a lineage (but see a dock mussel ecotype that escaped from the port of Brest to the neighboring estuary in Simon et al. 2020, as detailed in section 4 below). However, we expect forthcoming genome-wide surveys will unmask such hidden invading lineages in the near future.

4. Ports as ideal arenas for the study of anthropogenic hybridization

Maritime traffic associated with ports has opened secondary contact of species across biogeographic boundaries (Fig. 1D; Sardain, Sardain, & Leung, 2019). Admixture—the genetic mixing of differentiated taxa—is considered as one possible way by which introduced species may adapt to their novel environment, i.e., through recombination processes leading to evolutionary novelties (for reviews see, Bock et al., 2015; Rius & Darling, 2014; Rius, Turon, Bernard, Volckaert, & Viard, 2015). Admixture can happen along the genetic gradient of differentiation of the speciation continuum (Roux et al., 2016). The term admixture can be used to describe both intra- and interspecific genetic mixture. The term

hybridization is exclusively used to characterize the process of interbreeding between partially reproductively isolated lineages and leading to admixture. Besides admixture between different populations of a given species, another evolutionary consequence of transports of species by shipping, is anthropogenic hybridization — hybridization driven by human-mediated changes through environment alterations or species displacement (Viard et al., 2020).

We focus in this section on interspecific hybridization, and exclude the discussion of the introduction and admixture of multiple sources of the same species. The role of human disturbance in hybridization has been well studied in plants and numerous works have shown that the contribution of non-indigenous species is non-negligible in the production of hybrids (Anderson & Stebbins, 1954; Abbott, 1992; Guo, 2014; Preston & Pearman, 2015). It is thus expected that the marine realm, and ports more specifically, should set the scene for rampant anthropogenic hybridization. Despite this expectation, the low amount of observed and studied examples represent a paradox. In this section, after considering the potential causes of this paradox and how to overcome it, we discuss the population genetic outcomes of anthropogenic hybridization in ports and how ports can serve as study systems for speciation research.

4.1 Detection and study of anthropogenic hybridization in and around ports.

While anthropogenic hybridization in ports can be thought to be frequent given the recurrent introduction of diverse non-indigenous species, studied examples remain particularly scarce (Le Moan et al., 2021; Popovic, Matias, Bierne, & Riginos, 2020; Simon et al., 2020). It is currently difficult to evaluate if the low number of anthropogenic hybridization examples in ports have a biological basis, or whether it is simply a by-product of a blind spot of research pertaining to the field of marine urban evolution. Two main issues might hinder the detection of anthropogenic hybridization in ports, explained below.

The easiest cases of hybridization to notice are those where two species have easily identifiable morphological traits. However, cryptic species – evolutionary divergent lineages that are indistinguishable based on conspicuous morphological characters – are particularly abundant in the marine environment (Appeltans et al. 2012; Chenuil, Cahill, Délémontey, Du Salliant du Luc, & Fanton, 2019). Therefore, the exclusive use of morphological classification in the search for non-indigenous species in ports might bias our perceived landscape of species in contact. Chenuil et al. (2019) proposed two non-exclusive causes for the amount of marine cryptic species: (i) around half of the cryptic species still require taxonomic revision, and (ii) life-history traits of marine species could explain their propensity to have cryptic species (e.g. large population sizes or high within-species morphological

variation). Overall, as described by Pante et al. (2015), the failure to describe and recognize evolutionary-relevant lineages can create erroneous starting hypotheses on which downstream analyses are based (in their case, connectivity).

Current DNA-based methods used for describing communities and detecting non-indigenous species are not equipped to detect hybridization. Revealing hybridization is a difficult task that requires the use of specific DNA-based methods (Payseur & Rieseberg, 2016; Viard & Comtet, 2016). While metabarcoding studies are important for the discovery of invasions, they suffer from a lack of power to investigate hybridization, which typically requires multilocus analysis (e.g. Simon et al., 2020; Le Moan et al., 2021). Two cases can be considered where hybridization cannot be demonstrated in the data when using a limited number (usually one or two) of barcoding markers: (i) the locus used for barcoding is introgressed from the native species into the non-indigenous species population used as a reference and/or the hybrids; (ii) the locus used is not discriminant enough at the species complex scale. Both examples could easily happen for species still in the gray zone of speciation. For instance, Mytilus trossulus was initially spuriously identified in an eDNA study in an area with natural M. edulis, using a mitochondrial marker. This was due to the fact that the reference samples of M. trossulus in the database come from the Baltic sea, where the M. edulis female mitochondrion has introgressed (Couton, Lévêque, Daguin-Thiébaut, Comtet& Viard, 2022). We nonetheless expect that progress will allow us in the near future to better and more systematically identify cryptic hybridization, with specimen sampling first but also with dedicated eDNA sample analyses as a second step.

Finally, when introductions can be properly identified, determining the hybridization status of non-indigenous species and follow-up detailed studies require the use of genomic or at least multi-marker methods. Le Moan et al. (2021) provided a compelling example of an introgression that could have been missed by only looking at a few markers along the genome. By using a genome wide method (ddRAD sequencing), they uncovered an introgression breakthrough from *Ciona robusta* into *C. intestinalis* in a specific genomic hotspot, which was observed in multiple zones of contact in ports between the two species. This recent introgression was previously missed even with the use of a large ancestry informative SNP panel, due to its very localized position in the genome (Bouchemousse et al., 2016; Le Moan et al., 2021). The analysis of whole genome sequences provided support that this introgression breakthrough is adaptive (Fraïsse et al., 2022).

4.2 Port characteristics provide suitable conditions to study reproductive isolation.

Evolutionary biologists are still far from understanding all the subtle nuts and bolts controlling the outcomes of hybridization, both theoretically and empirically (but see Abbott et al., 2013; Abbott,

Barton & Good, 2016, for reviews on the subject). On par with natural secondary contacts, anthropogenic hybridizations provide "laboratories for evolutionary studies" (Grabenstein & Taylor, 2018; Harrison, 1990; Hewitt, 1988; McFarlane & Pemberton, 2019). Recent secondary contacts in ports provide evolutionary biologists with *in situ* laboratories that are quite different to post-glacial hybrid zones. Contrary to post-glacial contacts, anthropogenic contacts are more recent, with fewer generations of admixture, and in non-equilibrium situations (spreading waves). Additionally, the demography is different, with more asymmetry between the two lineages in contact, and, above all, contacts are often replicated at several places while post-glacial hybrid zones have little replication. Viard et al. (2020) already pinpointed several evolutionary questions related to anthropogenic hybridization in marine environments. We are particularly interested here in how the study of such contacts in ports could advance research in evolutionary biology.

The outcome of anthropogenic hybridization, similarly to natural secondary contacts, is dependent on various factors including reproductive isolation mechanisms in place between the species in contact, the environment where the contact takes place and the demographic context (Abbott et al., 2013; Viard et al., 2020). Factors influencing hybridization that are specific to ports include, for example, changes in reproductive barriers, new environments, variability in propagule pressure (Viard et al., 2016) or enclosed spaces (see section 3).

Anthropogenic displacement potentially brings together geographically distant lineages that might have evolved in complete allopatry. In such cases, given a similar divergence, species are expected to show reduced prezygotic reproductive isolation compared to species evolving in sympatry (Coyne & Orr, 1997; Matute & Cooper, 2021). Conversely, species evolving in parapatry or with a history of recurrent secondary contacts might present increased prezygotic isolation due to reinforcement processes (Servedio & Noor, 2003). While reinforcement has been shown in multiple groups, evidence of this process is still rare among marine taxa (Palumbi, 1994). Incidentally, hybridization is expected to be easier between species naturally separated by biogeographic barriers forced into contact by human-mediated displacement. Geographic barriers are the first reproductive barrier to be broken down by ports and associated anthropogenic activities (Fig. 1D).

Ports can secondarily provide environments disrupting pre- and postzygotic barriers to gene flow. For instance, turbidity caused by eutrophication or increased suspended sediment is known to impact mate choice in aquatic environments. While the consequences have mainly been studied in freshwater fishes (Candolin, Salesto, & Evers, 2007; Seehausen, Alphen, & Witte, 1997; Seehausen, Takimoto, Roy, & Jokela, 2008), marine fishes could be exposed to the same constraints in ports (Järvenpää & Lindström, 2004; Todd et al., 2019). Additionally, chemical cues for sexual recognition,

which exist in marine organisms in diverse phyla (Evans, Garcia-Gonzalez, Almbro, Robinson, & Fitzpatrick, 2012; Hay, 2009), could also be disrupted in port environments due to xenobiotic molecules. Finally, urban environments create new habitats and post-zygotic selection pressures (Alter et al., 2021; Todd et al., 2019), thereby opening selective potentials on hybrids that might display intermediate or transgressive phenotypes (Anderson & Stebbins, 1954; Bell & Travis, 2005; Rieseberg, Archer, & Wayne, 1999; Rieseberg et al., 2007). In other words, natural fitness landscapes that previously restricted gene flow between two species could be modified by urban stressors.

In addition to environmental conditions, demography is influencing the outcome of anthropogenic hybridization. In ports continuously connected to other areas of the planet, the propagule pressure might be substantial and steady (Viardet al., 2016). We thus expect that increased propagule pressure will reduce the founder effect that small introduced populations usually endure. Combined with a general preponderance of non-indigenous species in ports, it is likely that the population size of the non-indigenous species equals or surpasses the native one locally. During invasion, introgression is predicted to occur from the native to the introduced species due to an asymmetric population size in favor of the native in the invasion front wave (Currat, Ruedi, Petit, & Excoffier, 2008). If large populations of non-indigenous species are established in ports, the prediction could shift, with introgression occurring from the non-indigenous species to the native species (Viard et al., 2020), as shown with the introgression of the tunicate *Ciona intestinalis* by its introduced congener *C. robusta* (Le Moan et al., 2021). Estimation of the impact of propagule pressure variation on the outcome of anthropogenic hybridization is lacking, as might be expected due to the complexity of accounting for all the interacting parameters of such scenarios. Advancing our understanding of this issue will require the integration of knowledge in speciation research and invasion science.

In terrestrial urban evolution studies, different cities are efficiently used as repeated experiments of local adaptation (Santangelo et al., 2020; Santangelo et al., 2022). The presence of multiple interconnected ports is also a powerful replicated testing ground, as in the example of dock mussels (Simon et al., 2020). Hybridization was observed in French ports on the Atlantic Ocean and the English Channel, where the introduced Mediterranean *Mytilus galloprovincialis* hybridized with native *M. edulis* (Simon et al., 2020). Dock mussels form homogeneous admixed populations established in different ports of the English Channel and Atlantic Ocean, providing large-scale mesocosm-like replicates for the future outcome of this anthropogenic hybridization. The similarity in admixture suggests the two species got admixed in one location then dispersed to other ports by human-mediated transport. Additionally, as biotic and abiotic environments slightly vary between ports, it could open the possibility to disentangle the different factors important for the maintenance of those

hybrid swarms. For instance, dock mussel populations are confronted with different native genetic backgrounds. One striking pattern emerging from dock mussels is the sharp clines in allele frequencies present at the entry of ports between dock mussels and native mussels, which constitute repeated small-scale hybrid zones. The hybrid zones that can be maintained at the entry of ports are interesting marine case studies for urban evolutionary biology. Two factors could play major roles in the maintenance of the created population structure: (i) in a classic tension zone model where clines are maintained by postzygotic selection on hybrids, the decrease ingene flow at the entry could be enough to trap a hybrid zone (Barton & Hewitt, 1985), and (ii) the environmental difference between ports and the natural habitat could create coupling between local adaptation loci and the rest of the genome (see 4.3 below).

4.3 Diverse outcomes

Outcomes of hybridizations have been described extensively both in natural (e.g. Abbott et al., 2013; Edelman & Mallet, 2021; Moran et al., 2021) and anthropogenic settings (e.g. Grabenstein & Taylor, 2018; McFarlane & Pemberton, 2019; Ottenburghs, 2021). The transient and final result of hybridization between two lineages is strongly dependent on the divergence between them and existing reproductive isolation, and on the demographic context of the secondary contact. The processes of pre- and postzygotic isolation and recombination shape the genomic patterns of ancestry that can be found in hybrid zones (either naturally produced or anthropogenic). As a simplified overview, if hybridization is limited to the production of first generation hybrids (F1), this represents an evolutionary dead end and results in a waste of reproductive outputs for parental lineages. When F1s are fertile, hybridization can lead to scenarios going from a complete mixture of the two parental genomes, more or less homogeneous along the genome, to highly restricted introgression only impacting a small part of the genome (e.g., Le Moan et al., 2021). Just as it is done for natural hybrid zones, genome scale studies are required to understand the architecture of reproductive isolation in port hybrid zones.

Anthropogenic hybridization in ports can lead to the emergence of new portuarized lineages or what could sometimes be called hybrid species (Mallet, 2007; Schumer, Rosenthal, & Andolfatto, 2014). Hybrid speciation can happen either through allopolyploidization or by stable ploidy recombinatorial process (homoploid hybrid speciation; Mallet, 2007). As highlighted in the previous section, new genomic combinations can produce transgressive phenotypes that might be readily suited to the port environment (Mallet, 2007). The case of dock mussels (see 4.2), being a homogeneously admixed lineage stably conserved between different ports, raises the question of its status. While the hybrid character of this portuarized *Mytilus* lineage has been demonstrated, the reproductive

hybridization-derived isolation is still to be determined according to Schumer et al. (2014) criteria, including reproductive isolation between dock mussels and the Meditteranean *M. galloprovincialis* parental lineage.

We postulate that coupling between local adaptation clines and intrinsic isolation clines could be a powerful process limiting the spread of an invasive genomic background outside ports (Box 2). This scenario may be readily happening in dock mussels at the entry of ports. The hybrid swarms formed by dock mussels are reported to have reshuffled reproductive incompatibility loci that are still maintaining the separation with native mussels (Simon et al., 2021). This process might explain the lack of invasion of natural habitats by dock mussels, in contrast with examples of rapid invasion by M. galloprovincialis in areas without much hybridization (Saarman & Pogson, 2015) or without native Mytilus congeners (Branch & Steffani, 2004). Interestingly, dock mussels are known to have escaped the port environment in the instance of the Bay of Brest (Simon et al., 2021). It is difficult at this point to conclude if this outcome is due to the specific environment (e.g. the presence of an estuary close to a port environment), a reduced reproductive isolation with the local M. galloprovincialis inducing weaker coupling, or a phase reversal of the coupling between exogenous and endogenous backgrounds (Bierne, Welch, Loire, Bonhomme, & David, 2011). In this latter case, one might predict that M. galloprovincialis, if it is confirmed to really be intrinsically fitter than other species/lineages (as hypothesized in Bierne, Bonhomme, Boudry, Szulkin, M., & David (2006)), can take advantage of ports as gateways for colonizing new areas that would be unattainable otherwise.

5. Ports as meaningful urban playgrounds for evolution studies

Ports constitute meaningful urban evolutionary playgrounds where anthropogenic pressures and their effects on species lead to what we propose to call and define "biological portuarization" (Box 3). Anthropogenic activities drive evolutionary changes in response to disturbed and changing environments, and this is well-exemplified in ports. In previous sections, we documented a series of evolutionary outcomes linked to port singularities, as summarized in Figure 4. We have shown that the connectivity provided by human activities in ports — both at regional and global scales —, combined with urban stressors, provide fertile ground for evolutionary processes. Indeed, both the reshuffling of genetic diversity and the selection to port environments can be the source of local adaptations. Additionally, anthropogenic hybridization is expected to be an important phenomenon in ports and provide a new avenue for the study of reproductive isolation and the outcome of hybridization. Other evolutionary consequences also start to be documented, such as pathogens transmission and host-pathogen co-evolution, as illustrated by transmissible cancer in *Mytilus* spp., which spread from the Northern to the Southern hemisphere most likely through biofouling on boats (Yonemitsu et al., 2019).

In addition to the intrinsic value of studying evolutionary processes in ports for its fundamental understanding, we also highlighted potential applications for non-indigenous species management and conservation, and putative threat that port populations could impose on wild populations. For instance, we pointed that enhanced controls of the opening between port and seaside waters could promote gene swamping in portuarized populations, and that the coupling between local adaptation clines and intrinsic isolation clines could slow down the spread of invasive species. Altogether, we argue that evolutionary processes in ports can play a major role regarding conservation issues and should be better taken into account in management decisions.

There are considerable opportunities to fill several knowledge gaps. First, to date only a few evolutionary studies have been dedicated to marine urban environments in general (Alter et al., 2021), and ports in particular. Indeed, marine population genetics has long been mainly interested in natural populations, and sampling is generally carried out outside urbanized environments. Consequently, there is an urgent need for increased screening of ports in population genetic studies to uncover shifts in connectivity (section 2), mechanisms sustaining local adaptations (section 3), and/or cases of anthropogenic hybridization (section 4). Second, ports are most often considered as homogenous entities, while they are more likely to be equally environmentally heterogeneous as the urban mosaic itself. This has been readily documented by ecological studies that showed specific communities associated with particular port micro-habitats (e.g. floating pontoons vs. pilings, Leclerc et al., 2020), and should therefore be taken into account in the context of evolutionary hypothesis testing. Experimental set-ups will have to be carefully designed to account for port properties. Third, experimental approaches to describe particular port phenotypes are currently lacking. This is fertile ground for future research. Demonstrating the availability of distinct port phenotypes (or phenotypes pertaining to distinct microhabitats of the port environment, see Cheptou et al., 2020, for a terrestrial example) may indeed be key to test adaptive or acclimation processes, and to better understand the outcomes of anthropogenic hybridization. Fourth, the putative threats due to escapees of portuarized genotypes in natural populations also deserve dedicated studies, including joint investigation of adjacent natural and port habitats, both contributing to an ever changing coastal network.

To conclude, the spatially repeated port singularities make these marine urban habitats perfect arenas for evolutionary studies, including large-scale *in situ* experiments, which can be compared to "giant mesocosms". The use of ports as field-labs for evolutionary studies will be strongly dependent on (i) knowledge of the environmental conditions within and between ports, (ii) the ability to compare these conditions with that pertaining to the native ranges of the species under study and (iii) the need to properly quantify propagule pressure. Large scale and time-detailed ecological

conditions are accessible through remote sensing (temperature, salinity, chlorophyll, etc.; Lecours et al., 2021), but their availability at the scale of ports appears to be limited. Additionally, propagule pressure is a difficult parameter to estimate and relies on surveys, proxies and model estimations (e.g., Drake, Casas Monroy, Koops, & Bailey, 2015). Therefore, interdisciplinary research that integrates port ecology, transport networks and evolution will be necessary to tackle questions we have developed in this paper.

Data Accessibility

No data is linked to this manuscript.

Acknowledgements

F.V. and N.B. are grateful to the Centre for Marine Evolutionary Biology (CeMEB) for their invitation to contribute a talk to their annual workshop, which largely contributed to the opinions presented in this paper. This work also benefited from the ideas developed in the MarEEE and FlashDock projects funded through the French National Research Agency (ANR) under the "Investissements d'Avenir" programme with the reference ANR-16-IDEX-0006 (i-site MUSE). F.T. acknowledges a PhD grant allocated by the same funding. A.S. was supported by the National Institute of General Medical Sciences of the National Institutes of Health (grants NIH R01 GM108779 and R35 GM136290 to Dr Graham Coop). The authors warmly thank Martha Szulkin and Graham Coop for their critical reading and editing of the manuscript. This is publication ISEM ISEM 2022-151.

Authors' contributions

F.V. and N.B. developed the first thoughts and structure of the manuscript. F.T. and A.S. jointly wrote the first-draft of the paper, with substantial inputs from F.V. and N.B. All authors revised and edited the final manuscript.

References

- Abbott, R. J. (1992). Plant invasions, interspecific hybridization and the evolution of new plant taxa. *Trends in Ecology & Evolution*, 7(12), 401–405. https://doi.org/10.1016/0169-5347(92)90020-C
- Abbott, R., Albach, D., Ansell, S., Arntzen, J. W., Baird, S. J. E., Bierne, N., ... Zinner, D. (2013). Hybridization and speciation. *Journal of Evolutionary Biology*, 26(2), 229–246. https://doi.org/10.1111/j.1420-9101.2012.02599.x
- Abbott, R. J., Barton, N. H., & Good, J. M. (2016). Genomics of hybridization and its evolutionary consequences. *Molecular Ecology*, 25, 2499–2517. https://doi.org/10.1111/mec.13685
- Aguilera, M. A., Tapia, J., Gallardo, C., Núñez, P., & Varas-Belemmi, K. (2020). Loss of coastal ecosystem spatial connectivity and services by urbanization: natural-to-urban integration for bay management. *Journal of Environmental Management*, 276, 111297.

- https://doi.org/10.1016/j.jenvman.2020.111297
- Airoldi, L., Beck, M. W., Firth, L. B., Bugnot, A. B., Steinberg, P. D., & Dafforn, K. A. (2021). Emerging solutions to return nature to the urban ocean. *Annual Review of Marine Science*, 13(1), 445–477. https://doi.org/10.1146/annurev-marine-032020-020015
- Airoldi, L., & Bulleri, F. (2011). Anthropogenic Disturbance can determine the magnitude of opportunistic species responses on marine urban infrastructures. *PLoS ONE*, 6(8), e22985. https://doi.org/10.1371/journal.pone.0022985
- Airoldi, L., Turon, X., Perkol-Finkel, S., & Rius, M. (2015). Corridors for aliens but not for natives: Effects of marine urban sprawl at a regional scale. *Diversity and Distributions*, 21(7), 755–768. https://doi.org/10.1111/ddi.12301
- Alter, S. E., Tariq, L., Creed, J. K., & Megafu, E. (2021). Evolutionary responses of marine organisms to urbanized seascapes. *Evolutionary Applications*, 14(1), 210–232. https://doi.org/10.1111/eva.13048
- Anderson, E., & Stebbins, G. L. (1954). Hybridization as an evolutionary stimulus. *Evolution*, 8(4), 378. https://doi.org/10.2307/2405784
- Appeltans, W., Ahyong, Shane T., Anderson, G., Angel, Martin V., Artois, T., Bailly, N., . . . Costello, Mark J. (2012). The magnitude of global marine species diversity. *Current Biology, 22*(23), 2189-2202. doi:http://dx.doi.org/10.1016/j.cub.2012.09.036
- Barton, N. H., & Hewitt, G. M. (1985). Analysis of hybrid zones. *Annual Review of Ecology and Systematics*, 16(1), 113–148. https://doi.org/10.1146/annurev.es.16.110185.000553
- Bax, N., K. Hayes, A. Marshall, D. Parry & R. Thresher (2002). Man-made marinas as sheltered islands for alien marine organisms: establishment and eradication of an alien invasive marine species. In C. R. Veitch & M. N. Clout (Eds.), *Turning the tide: the eradication of invasive species*. (pp. 26-39). IUCN SSC Invasive Species Specialist Group. Gland, Switzerland and Cambridge, UK: IUCN.
- Becker, A., Whitfield, A. K., Cowley, P. D., Järnegren, J., & Naesje, T. F. (2013). Potential effects of artificial light associated with anthropogenic infrastructure on the abundance and foraging behaviour of estuary-associated fishes. *Journal of Applied Ecology*, 50(1), 43–50. https://doi.org/10.1111/1365-2664.12024
- Bell, M., & Travis, M. (2005). Hybridization, transgressive segregation, genetic covariation, and adaptive radiation. *Trends in Ecology & Evolution*, 20(7), 358–361. https://doi.org/10.1016/j.tree.2005.04.021
- Bierne, N., Gagnaire, P.-A., & David, P. (2013). The geography of introgression in a patchy environment and the thorn in the side of ecological speciation. *Current Zoology*, 59(1), 72–86. https://doi.org/10.1093/czoolo/59.1.72
- Bierne, N., Bonhomme, F., Boudry, P., Szulkin, M., & David, P. (2006). Fitness landscapes support the dominance theory of post-zygotic isolation in the mussels *Mytilus edulis* and *M. galloprovincialis*. *Proceedings of the Royal Society B-Biological Sciences*, 273(1591), 1253-1260. doi:10.1098/rspb.2005.3440
- Bierne, N., Welch, J., Loire, E., Bonhomme, F., & David, P. (2011). The coupling hypothesis: Why genome scans may fail to map local adaptation genes. *Molecular Ecology*, 20(10), 2044–2072. https://doi.org/10.1111/j.1365-294X.2011.05080.x
- Bishop, J., Wood, C., Yunnie, A., & Griffiths, C. (2015). Unheralded arrivals: Non-native sessile invertebrates in marinas on the English coast. *Aquatic Invasions*, 10(3), 249–264. https://doi.org/10.3391/ai.2015.10.3.01
- Bishop, M. J., Mayer-Pinto, M., Airoldi, L., Firth, L. B., Morris, R. L., Loke, L. H. L., ... Dafforn, K. A. (2017). Effects of ocean sprawl on ecological connectivity: Impacts and solutions. *Journal of Experimental Marine Biology and Ecology*, 492, 7–30. https://doi.org/10.1016/j.jembe.2017.01.021
- Bock, D. G., Caseys, C., Cousens, R. D., Hahn, M. A., Heredia, S. M., Hübner, S., ... Rieseberg, L. H. (2015). What we still don't know about invasion genetics. Molecular Ecology, 24(9), 2277–2297. https://doi.org/10.1111/mec.13032
- Bouchemousse, S., Bishop, J. D. D., & Viard, F. (2016). Contrasting global genetic patterns in two

- biologically similar, widespread and invasive *Ciona* species (Tunicata, Ascidiacea). *Scientific Reports*, 6(1), 24875. https://doi.org/10.1038/srep24875
- Branch, G. M., & Steffani, C. N. (2004). Can we predict the effects of alien species? A case-history of the invasion of South Africa by *Mytilus galloprovincialis* (Lamarck). *Journal of Experimental Marine Biology and Ecology*, 300(1–2), 189–215. https://doi.org/10.1016/j.jembe.2003.12.007
- Bugnot, A. B., Mayer-Pinto, M., Airoldi, L., Heery, E. C., Johnston, E. L., Critchley, L. P., ... Dafforn, K. A. (2021). Current and projected global extent of marine built structures. *Nature Sustainability*, 4(1), 33–41. https://doi.org/10.1038/s41893-020-00595-1
- Bulleri, F. (2006). Is it time for urban ecology to include the marine realm? *Trends in Ecology & Evolution*, 21(12), 658–659. https://doi.org/10.1016/j.tree.2006.09.004
- Bulleri, F., Abbiati, M., & Airoldi, L. The colonisation of human-made structures by the invasive alga *Codium fragile* ssp. *tomentosoides* in the North Adriatic Sea (NE Mediterranean). *Hydrobiologia* 555, 263–269 (2006). https://doi.org/10.1007/s10750-005-1122-4
- Bulleri, F., & Chapman, M. G. (2010). The introduction of coastal infrastructure as a driver of change in marine environments. *Journal of Applied Ecology*, 47(1), 26–35. https://doi.org/10.1111/j.1365-2664.2009.01751.x
- Candolin, U., Salesto, T., & Evers, M. (2007). Changed environmental conditions weaken sexual selection in sticklebacks. *Journal of Evolutionary Biology*, 20(1), 233–239. https://doi.org/10.1111/j.1420-9101.2006.01207.x
- Capinha, C., Essl, F., Seebens, H., Moser, D., & Pereira, H. M. (2015). The dispersal of alien species redefines biogeography in the Anthropocene. *Science*, 348(6240), 1248–1251. https://doi.org/10.1126/science.aaa8913
- Chenuil, A., Cahill, A. E., Délémontey, N., Du Salliant du Luc, E., & Fanton, H. (2019). Problems and questions posed by cryptic species. A framework to guide future studies. In E. Casetta, J. Marques da Silva, & D. Vecchi (Eds.), From assessing to conserving biodiversity: Conceptual and practical challenges (pp. 77–106). Springer International Publishing. https://doi.org/10.1007/978-3-030-10991-2_4
- Cheptou, P. O., & Lambrecht, S. C. (2020). Sidewalk plants as a model for studying adaptation to urban environments. In M. Szulkin, J. Munshi-South, & A. Charmantier (Eds.), *Urban Evolutionary Biology*. Oxford University Press. https://doi.org/10.1093/oso/9780198836841.003.0008
- Connell, S. D. (2000). Floating pontoons create novel habitats for subtidal epibiota. *Journal of Experimental Marine Biology and Ecology*, 247(2), 183–194. https://doi.org/10.1016/S0022-0981(00)00147-7
- Coolen, J. W. P., Boon, A. R., Crooijmans, R., Pelt, H., Kleissen, F., Gerla, D., ... Luttikhuizen, P. C. (2020). Marine stepping-stones: Connectivity of *Mytilus edulis* populations between offshore energy installations. *Molecular Ecology*, 29(4), 686–703. https://doi.org/10.1111/mec.15364
- Coyne, J. A., & Orr, H. A. (1997). "Patterns of speciation in *Drosophila*" revisited. *Evolution*, 51(1), 295–303. https://doi.org/10.1111/j.1558-5646.1997.tb02412.x
- Couton, M, Lévêque, L., Daguin-Thiébaut, C., Comtet, T., & Viard, F. (2022). Water eDNA metabarcoding is effective in detecting non-native species in marinas, but detection errors still hinder its use for passive monitoring. Biofouling. Accepted.
- Currat, M., Ruedi, M., Petit, R. J., Excoffier, L., & Wolf, J. (2008). The hidden side of invasions: Massive introgression by local genes. *Evolution*, 62(8), 1908-1920. doi:10.1111/j.1558-5646.2008.00413.x
- Dafforn, K. (2017). Eco-engineering and management strategies for marine infrastructure to reduce establishment and dispersal of non-indigenous species. *Management of Biological Invasions*, 8(2), 153–161. https://doi.org/10.3391/mbi.2017.8.2.03
- Dafforn, K. A., Johnston, E. L., & Glasby, T. M. (2009). Shallow moving structures promote marine invader dominance. *Biofouling*, 25(3), 277–287. https://doi.org/10.1080/08927010802710618
- Dafforn, K. A., Glasby, T. M., & Johnston, E. L. (2012). Comparing the invasibility of experimental "reefs" with field observations of natural reefs and artificial structures. *PLoS ONE*, 7(5), e38124. https://doi.org/10.1371/journal.pone.0038124

- Drake, D. A. R., Casas-Monroy, O., Koops, M. A., & Bailey, S. A. (2015). Propagule pressure in the presence of uncertainty: Extending the utility of proxy variables with hierarchical models. *Methods in Ecology and Evolution*, 6(11), 1363–1371. https://doi.org/10.1111/2041-210X.12429
- Duarte, C. M., Pitt, K. A., Lucas, C. H., Purcell, J. E., Uye, S., Robinson, K., ... Condon, R. H. (2013). Is global ocean sprawl a cause of jellyfish blooms? *Frontiers in Ecology and the Environment*, 11(2), 91–97. https://doi.org/10.1890/110246
- Duvernell, D. D., Lindmeier, J. B., Faust, K. E., & Whitehead, A. (2008). Relative influences of historical and contemporary forces shaping the distribution of genetic variation in the Atlantic killifish, *Fundulus heteroclitus. Molecular Ecology*, 17(5), 1344–1360. https://doi.org/10.1111/j.1365-294X.2007.03648.x
- Edelman, N. B., & Mallet, J. (2021). Prevalence and adaptive impact of introgression. *Annual Review of Genetics*, 55, 265–283. https://doi.org/10.1146/annurev-genet-021821-020805
- Epstein, G., & Smale, D. A. (2017). *Undaria pinnatifida*: A case study to highlight challenges in marine invasion ecology and management. *Ecology and Evolution*, 7(20), 8624–8642. https://doi.org/10.1002/ece3.3430
- Epstein, G., & Smale, D. A. (2018). Between-habitat variability in the population dynamics of a global marine invader may drive management uncertainty. *Marine Pollution Bulletin*, 137, 488–500. https://doi.org/10.1016/j.marpolbul.2018.10.055
- Epstein, G., & Smale, D. A. (2018). Environmental and ecological factors influencing the spillover of the non-native kelp, *Undaria pinnatifida*, from marinas into natural rocky reef communities. *Biological Invasions*, 20(4), 1049–1072. https://doi.org/10.1007/s10530-017-1610-2
- Ernande, B., Dieckmann, U., & Heino, M. (2004). Adaptive changes in harvested populations: Plasticity and evolution of age and size at maturation. *Proceedings of the Royal Society of London. Series B: Biological Sciences*, 271(1537), 415–423. https://doi.org/10.1098/rspb.2003.2519
- Evans, J. P., Garcia-Gonzalez, F., Almbro, M., Robinson, O., & Fitzpatrick, J. L. (2012). Assessing the potential for egg chemoattractants to mediate sexual selection in a broadcast spawning marine invertebrate. *Proceedings of the Royal Society of London. Series B: Biological Sciences*, 279(1739), 2855–2861. https://doi.org/10.1098/rspb.2012.0181
- Faust, E., Jansson, E., André, C., Halvorsen, K. T., Dahle, G., Knutsen, H., ... Glover, K. A. (2021). Not that clean: Aquaculture-mediated translocation of cleaner fish has led to hybridization on the northern edge of the species' range. *Evolutionary Applications*, 14(6), 1572–1587. https://doi.org/10.1111/eva.13220
- Fauvelot, C., Bertozzi, F., Costantini, F., Airoldi, L., & Abbiati, M. (2009). Lower genetic diversity in the limpet *Patella caerulea* on urban coastal structures compared to natural rocky habitats. *Marine Biology*, 156(11), 2313–2323. https://doi.org/10.1007/s00227-009-1259-1
- Figueroa, N. N., Brante, A., Viard, F., & Leclerc, J.-C. (2021). Greater functional similarity in mobile compared to sessile assemblages colonizing artificial coastal habitats. *Marine Pollution Bulletin*, 172, 112844. https://doi.org/10.1016/j.marpolbul.2021.112844
- Firth, W. L. B., Knights, A. M., Bridger, D., Evans, A. J., Mieszkowska, N., Moore, P. J., ... Hawkins, R. C. T. & S. J. (2016). Ocean sprawl: Challenges and opportunities for biodiversity management in a changing world. *Oceanography and Marine Biology: An Annual Review,* 54, 193-269. doi:10.1201/9781315368597.
- Floerl, O., Atalah, J., Bugnot, A. B., Chandler, M., Dafforn, K. A., Floerl, L., ... Major, R. (2021). A global model to forecast coastal hardening and mitigate associated socioecological risks. *Nature Sustainability*, 4(12), 1060–1067. https://doi.org/10.1038/s41893-021-00780-w
- Floerl, O., & Inglis, G. J. (2005). Starting the invasion pathway: The interaction between source populations and human transport vectors. *Biological Invasions*, 7(4), 589–606. https://doi.org/10.1007/s10530-004-0952-8
- Forrest, B. M., Brown, S. N., Taylor, M. D., Hurd, C. L., & Hay, C. H. (2000). The role of natural dispersal mechanisms in the spread of *Undaria pinnatifida* (Laminariales, Phaeophyceae). *Phycologia*, 39(6), 547–553. https://doi.org/10.2216/i0031-8884-39-6-547.1

- Fraïsse, C., Le Moan, A., Roux, C., Dubois, G., Daguin-Thiébaut, C., Gagnaire, P.-A., ... Bierne, N. (2022). Introgression between highly divergent sea squirt genomes: An adaptive breakthrough? *Evolutionary Biology*. https://doi.org/10.1101/2022.03.22.485319
- Geburzi, J. C., & McCarthy, M. L. (2018). How do they do it? Understanding the success of marine invasive species. In S. Jungblut, V. Liebich, & M. Bode (Eds.), *YOUMARES 8 Oceans Across Boundaries: Learning from each other* (pp. 109–124). Cham: Springer International Publishing. https://doi.org/10.1007/978-3-319-93284-2_8
- Glasby, T. M., Connell, S. D., Holloway, M. G., & Hewitt, C. L. (2007). Nonindigenous biota on artificial structures: Could habitat creation facilitate biological invasions? *Marine Biology*, 151(3), 887–895. https://doi.org/10.1007/s00227-006-0552-5
- Gonçalves-Souza, D., Verburg, P. H., & Dobrovolski, R. (2020). Habitat loss, extinction predictability and conservation efforts in the terrestrial ecoregions. *Biological Conservation*, 246, 108579. https://doi.org/10.1016/j.biocon.2020.108579
- Grabenstein, K. C., & Taylor, S. A. (2018). Breaking barriers: Causes, consequences, and experimental utility of human-mediated hybridization. *Trends in Ecology & Evolution*, 33(3), 198–212. https://doi.org/10.1016/j.tree.2017.12.008
- Guo, Q. (2014). Plant hybridization: The role of human disturbance and biological invasion. *Diversity* and *Distributions*, 20(11), 1345–1354. https://doi.org/10.1111/ddi.12245
- Guzinski, J., Ballenghien, M., Daguin-Thiébaut, C., Lévêque, L., & Viard, F. (2018). Population genomics of the introduced and cultivated Pacific kelp *Undaria pinnatifida*: Marinas-not farms-drive regional connectivity and establishment in natural rocky reefs. *Evolutionary Applications*, 11(9), 1582–1597. https://doi.org/10.1111/eva.12647
- Halpern, B. S., Frazier, M., Afflerbach, J., Lowndes, J. S., Micheli, F., O'Hara, C., ... Selkoe, K. A. (2019). Recent pace of change in human impact on the world's ocean. *Scientific Reports*, 9(1), 11609. https://doi.org/10.1038/s41598-019-47201-9
- Harpak, A., Garud, N., Rosenberg, N. A., Petrov, D. A., Combs, M., Pennings, P. S., & Munshi-South, J. (2021). Genetic adaptation in New York city rats. *Genome Biology and Evolution*, 13(1), evaa247. https://doi.org/10.1093/gbe/evaa247
- Harrison, R. G. (1990). Hybrid zones: Windows on evolutionary process. *Oxford Surveys in Evolutionary Biology*, 7, 69–128.
- Hay, M. E. (2009). Marine chemical ecology: Chemical signals and cues structure marine populations, communities, and ecosystems. *Annual Review of Marine Science*, 1(1), 193–212. https://doi.org/10.1146/annurev.marine.010908.163708
- Henry, L.-A., Mayorga-Adame, C. G., Fox, A. D., Polton, J. A., Ferris, J. S., McLellan, F., ... Roberts, J. M. (2018). Ocean sprawl facilitates dispersal and connectivity of protected species. *Scientific Reports*, 8(1), 11346. https://doi.org/10.1038/s41598-018-29575-4
- Hewitt, G. M. (1988). Hybrid zones-natural laboratories for evolutionary studies. *Trends in Ecology & Evolution*, 3(7), 158–167. https://doi.org/10.1016/0169-5347(88)90033-X
- Hudson, J., Viard, F., Roby, C., & Rius, M. (2016). Anthropogenic transport of species across native ranges: Unpredictable genetic and evolutionary consequences. *Biology Letters*, 12(10), 20160620. https://doi.org/10.1098/rsbl.2016.0620
- Hudson, J., Johannesson, K., McQuaid, C. D., & Rius, M. (2020). Secondary contacts and genetic admixture shape colonization by an amphiatlantic epibenthic invertebrate. *Evolutionary Applications*, 13(3), 600–612. https://doi.org/10.1111/eva.12893
- Hudson, J., Bourne, S. D., Seebens, H., Chapman, M. A., & Rius, M. (2022). The reconstruction of invasion histories with genomic data in light of differing levels of anthropogenic transport. *Philosophical Transactions of the Royal Society B: Biological Sciences*, 377(1846), 20210023. https://doi.org/10.1098/rstb.2021.0023
- Jansson, E., Quintela, M., Dahle, G., Albretsen, J., Knutsen, H., André, C., ... Glover, K. A. (2017). Genetic analysis of goldsinny wrasse reveals evolutionary insights into population connectivity and potential evidence of inadvertent translocation via aquaculture. *ICES Journal of Marine Science*, 74(8), 2135–2147. https://doi.org/10.1093/icesjms/fsx046

- Järvenpää, M., & Lindström, K. (2004). Water turbidity by algal blooms causes mating system breakdown in a shallow-water fish, the sand goby *Pomatoschistus minutus*. *Proceedings of the Royal Society of London*. *Series B: Biological Sciences*, 271(1555), 2361–2365. https://doi.org/10.1098/rspb.2004.2870
- Johannesson, K., Butlin, R. K., Panova, M., & Westram, A. M. (2017). Mechanisms of adaptive divergence and speciation in *Littorina saxatilis*: Integrating knowledge from ecology and genetics with new data emerging from genomic Studies. In M. Oleksiak & O. Rajora (Eds.), *Population genomics: Marine organisms*: Springer, Cham. https://doi.org/10.1007/13836_2017_6
- Johnston, E. L., Dafforn, K. A., Clark, G. F., Rius, M., & Floerl, O. (2017). How anthropogenic activities affect the establishment and spread of non-indigenous species post-arrival. In S. J. Hawkins, A. J. Evans, A. C. Dale, L. B. Firth, D. J. Hughes, & I. P. Smith (Eds.), *Oceanography and Marine Biology* (1st ed., pp. 389–419). CRC Press. https://doi.org/10.1201/b21944-6
- Jones, F. C., Grabherr, M. G., Chan, Y. F., Russell, P., Mauceli, E., Johnson, J., . . . Kingsley, D. M. (2012). The genomic basis of adaptive evolution in threespine sticklebacks. *Nature*, 484(7392), 55-61. doi:10.1038/nature10944
- Jouffray, J.-B., Blasiak, R., Norström, A. V., Österblom, H., & Nyström, M. (2020). The blue acceleration: The trajectory of human expansion into the Ocean. *One Earth*, 2(1), 43-54. doi:https://doi.org/10.1016/j.oneear.2019.12.016
- Kawecki, T. J., Lenski, R. E., Ebert, D., Hollis, B., Olivieri, I., & Whitlock, M. C. (2012). Experimental evolution. *Trends in Ecology & Evolution*, 27(10), 547–560. https://doi.org/10.1016/j.tree.2012.06.001
- Lacoursière-Roussel, A., Bock, D. G., Cristescu, M. E., Guichard, F., Girard, P., Legendre, P., & McKindsey, C. W. (2012). Disentangling invasion processes in a dynamic shipping-boating network. *Molecular Ecology*, 21(17), 4227–4241. https://doi.org/10.1111/j.1365-294X.2012.05702.x
- Larson, G., & Fuller, D. Q. (2014). The evolution of animal domestication. *Annual Review of Ecology, Evolution, and Systematics*, 45(1), 115–136. https://doi.org/10.1146/annurev-ecolsys-110512-135813
- Le Moan, A., Roby, C., Fraïsse, C., Daguin-Thiébaut, C., Bierne, N., & Viard, F. (2021). An introgression breakthrough left by an anthropogenic contact between two ascidians. *Molecular Ecology*, 30(24), 6718-6732. https://doi.org/10.1111/mec.16189
- Leclerc, J., Viard, F., González Sepúlveda, E., Díaz, C., Neira Hinojosa, J., Pérez Araneda, K., ... Brante, A. (2020). Habitat type drives the distribution of non-indigenous species in fouling communities regardless of associated maritime traffic. *Diversity and Distributions*, 26(1), 62–75. https://doi.org/10.1111/ddi.12997
- Lecours, V., Disney, M., He, K., Pettorelli, N., Rowcliffe, J.M., Sankey, T. and Scales, K. (2021), Remote sensing and the UN Ocean Decade: high expectations, big opportunities. *Remote Sensing in Ecology and Conservation*. https://doi.org/10.1002/rse2.241
- Lee, K. M., & Coop, G. (2017). Distinguishing among modes of convergent adaptation using population genomic data. *Genetics*, 207(4), 1591–1619. https://doi.org/10.1534/genetics.117.300417
- Lee, K. M., & Coop, G. (2019). Population genomics perspectives on convergent adaptation. *Philosophical Transactions of the Royal Society B: Biological Sciences*, 374(1777), 20180236. https://doi.org/10.1098/rstb.2018.0236
- Lenormand, T. (2002). Gene flow and the limits to natural selection. *Trends in Ecology & Evolution*, 17(4), 183–189. https://doi.org/10.1016/S0169-5347(02)02497-7
- Louis, M., Galimberti, M., Archer, F., Berrow, S., Brownlow, A., Fallon, R., . . . Gaggiotti Oscar, E. (2021). Selection on ancestral genetic variation fuels repeated ecotype formation in bottlenose dolphins. *Science Advances*, 7(44), eabg1245. https://doi.org/10.1126/sciadv.abg1245
- Mallet, J. (2007). Hybrid speciation. *Nature*, 446(7133), 279–283. https://doi.org/10.1038/nature05706
- Matute, D. R., & Cooper, B. S. (2021). Comparative studies on speciation: 30 years since Coyne and Orr. *Evolution*, 75(4), 764–778. https://doi.org/10.1111/evo.14181

- Mayer-Pinto, M., Johnston, E. L., Bugnot, A. B., Glasby, T. M., Airoldi, L., Mitchell, A., & Dafforn, K. A. (2017). Building 'blue': An eco-engineering framework for foreshore developments. *Journal of Environmental Management*, 189, 109–114. https://doi.org/10.1016/j.jenvman.2016.12.039
- McFarlane, S. E., & Pemberton, J. M. (2019). Detecting the true extent of introgression during anthropogenic hybridization. *Trends in Ecology & Evolution*, 34(4), 315–326. https://doi.org/10.1016/j.tree.2018.12.013
- McKenzie, L. A., Brooks, R. C., & Johnston, E. L. (2012). A widespread contaminant enhances invasion success of a marine invader: Common contaminant increases invader success. *Journal of Applied Ecology*, 49(4), 767–773. https://doi.org/10.1111/j.1365-2664.2012.02158.x
- Miles, L. S., Carlen, E. J., Winchell, K. M., & Johnson, M. T. J. (2021). Urban evolution comes into its own: Emerging themes and future directions of a burgeoning field. *Evolutionary Applications*, 14(1), 3–11. https://doi.org/10.1111/eva.13165
- Mineur, F., Cook, E. J., Minchin, D., Bohn, K., MacLeod, A., & Maggs, C. A. (2012). Changing coasts: marine aliens and artificial structures. In R. N. Gibson, R. J. A. Atkinson, J. D. M. Gordon, & R. N. Hughes (Eds.), *Oceanography and Marine Biology: An Annual Review*, Vol 50 (Vol. 50, pp. 189-233).
- Moran, B. M., Payne, C., Langdon, Q., Powell, D. L., Brandvain, Y., & Schumer, M. (2021). The genomic consequences of hybridization. *ELife*, 10, e69016. https://doi.org/10.7554/eLife.69016
- North, H. L., McGaughran, A., & Jiggins, C. D. (2021). Insights into invasive species from whole-genome resequencing. *Molecular Ecology*, *30*(23), 6289-6308. https://doi.org/10.1111/mec.15999
- Ordóñez, V., Pascual, M., Rius, M., & Turon, X. (2013). Mixed but not admixed: A spatial analysis of genetic variation of an invasive ascidian on natural and artificial substrates. *Marine Biology*, 160(7), 1645–1660. https://doi.org/10.1007/s00227-013-2217-5
- Ottenburghs, J. (2021). The genic view of hybridization in the Anthropocene. *Evolutionary Applications*, eva. 13223. https://doi.org/10.1111/eva.13223
- Oziolor, E. M., Reid, N. M., Yair, S., Lee, K. M., VerPloeg, S. G., Bruns, P. C., ... Matson, C. W. (2019). Adaptive introgression enables evolutionary rescue from extreme environmental pollution. *Science*, 364(6439), 455–457. https://doi.org/10.1126/science.aav4155
- Palumbi, S. R. (1994). Genetic divergence, reproductive isolation, and marine speciation. *Annual Review of Ecology and Systematics*, 25(1), 547–572. https://doi.org/10.1146/annurev.es.25.110194.002555
- Pante, E., Puillandre, N., Viricel, A., Arnaud-Haond, S., Aurelle, D., Castelin, M., ... Samadi, S. (2015), Species are hypotheses: avoid connectivity assessments based on pillars of sand. *Molecular Ecology*, 24: 525-544. https://doi.org/10.1111/mec.13048
- Payseur, B. A., & Rieseberg, L. H. (2016). A genomic perspective on hybridization and speciation. *Molecular Ecology*, 25(11), 2337–2360. https://doi.org/10.1111/mec.13557
- Pennings, P. S. (2012). Standing genetic variation and the evolution of drug resistance in HIV. *PLoS Computational Biology*, 8(6), e1002527. https://doi.org/10.1371/journal.pcbi.1002527
- Pineda, M. C., Turon, X., Pérez-Portela, R., & López-Legentil, S. (2016). Stable populations in unstable habitats: Temporal genetic structure of the introduced ascidian *Styela plicata* in North Carolina. *Marine Biology*, 163(3), 59. https://doi.org/10.1007/s00227-016-2829-7
- Pineda, M.-C., Lorente, B., López-Legentil, S., Palacín, C., & Turon, X. (2016). Stochasticity in space, persistence in time: Genetic heterogeneity in harbour populations of the introduced ascidian *Styela plicata*. *PeerJ*, 4, e2158. https://doi.org/10.7717/peerj.2158
- Piola, R. F., & Johnston, E. L. (2007). Pollution reduces native diversity and increases invader dominance in marine hard-substrate communities: Pollution affects native diversity and invader dominance. *Diversity and Distributions*, 14(2), 329–342. https://doi.org/10.1111/j.1472-4642.2007.00430.x
- Popovic, I., Matias, A. M. A., Bierne, N., & Riginos, C. (2020). Twin introductions by independent invader mussel lineages are both associated with recent admixture with a native congener in Australia. *Evolutionary Applications*, 13(3), 515–532. https://doi.org/10.1111/eva.12857
- Prentice, M. B., Vye, S. R., Jenkins, S. R., Shaw, P. W., & Ironside, J. E. (2021). Genetic diversity and relatedness in aquaculture and marina populations of the invasive tunicate *Didemnum vexillum*

- in the British Isles. *Biological Invasions*, 23(12), 3613–3624. https://doi.org/10.1007/s10530-021-02615-3
- Preston, C. D., & Pearman, D. A. (2015). Plant hybrids in the wild: Evidence from biological recording. Biological Journal of the Linnean Society, 115(3), 555–572. https://doi.org/10.1111/bij.12577
- Reid, N. M., Proestou, D. A., Clark, B. W., Warren, W. C., Colbourne, J. K., Shaw, J. R., . . . Whitehead, A. (2016). The genomic landscape of rapid repeated evolutionary adaptation to toxic pollution in wild fish. *Science*, *354*(6317), 1305-1308. doi:10.1126/science.aah4993
- Rieseberg, L. H., Archer, M. A., & Wayne, R. K. (1999). Transgressive segregation, adaptation and speciation. *Heredity*, 83(4), 363–372. https://doi.org/10.1038/sj.hdy.6886170
- Rieseberg, L. H., Kim, S.-C., Randell, R. A., Whitney, K. D., Gross, B. L., Lexer, C., & Clay, K. (2007). Hybridization and the colonization of novel habitats by annual sunflowers. *Genetica*, 129(2), 149–165. https://doi.org/10.1007/s10709-006-9011-y
- Rius, M, Branch, G., Griffiths, C., & Turon, X. (2010). Larval settlement behaviour in six gregarious ascidians in relation to adult distribution. *Marine Ecology Progress Series*, 418, 151–163. https://doi.org/10.3354/meps08810
- Rius, M., & Darling, J. A. (2014). How important is intraspecific genetic admixture to the success of colonising populations? *Trends in Ecology & Evolution*, 29(4), 233–242. https://doi.org/10.1016/j.tree.2014.02.003
- Rius, M., Turon, X., Bernardi, G., Volckaert, F. A. M., & Viard, F. (2015). Marine invasion genetics: From spatio-temporal patterns to evolutionary outcomes. *Biological Invasions*, 17(3), 869–885. https://doi.org/10.1007/s10530-014-0792-0
- Rivero, N. K., Dafforn, K. A., Coleman, M. A., & Johnston, E. L. (2013). Environmental and ecological changes associated with a marina. *Biofouling*, 29(7), 803–815. https://doi.org/10.1080/08927014.2013.805751
- Roux, C., Fraïsse, C., Romiguier, J., Anciaux, Y., Galtier, N., & Bierne, N. (2016). Shedding light on the grey zone of speciation along a continuum of genomic divergence. *PLOS Biology*, 14(12), e2000234. https://doi.org/10.1371/journal.pbio.2000234
- Ruiz, G. M., & Hewitt, C. L. (2002). Toward understanding patterns of coastal marine invasions: A prospectus. In E. Leppäkoski, S. Gollasch, & S. Olenin (Eds.), *Invasive Aquatic Species of Europe. Distribution, Impacts and Management* (pp. 529–547). Dordrecht: Springer Netherlands. https://doi.org/10.1007/978-94-015-9956-6_53
- Saarman, N. P., & Pogson, G. H. (2015). Introgression between invasive and native blue mussels (genus *Mytilus*) in the central California hybrid zone. *Molecular Ecology*, 24(18), 4723–4738. https://doi.org/10.1111/mec.13340
- Salamon, M., Lévêque, L., Ballenghien, M., & Viard, F. (2020). Spill-back events followed by self-sustainment explain the fast colonization of a newly built marina by a notorious invasive seaweed. *Biological Invasions*, 22(4), 1411–1429. https://doi.org/10.1007/s10530-019-02193-5
- Saleh, D., Milazzo, J., Adreit, H., Fournier, E., & Tharreau, D. (2014). South-East Asia is the center of origin, diversity and dispersion of the rice blast fungus, *Magnaporthe oryzae*. *New Phytologist*, 201(4), 1440–1456. https://doi.org/10.1111/nph.12627
- Santangelo J. S., Miles, L. S., Breitbart, S. T., Murray-Stoker, D., Rivkin, L. R., Johnson, M. T. J. and Ness, R. W. (2020). Urban environments as a framework to study parallel evolution. In M. Szulkin, J. Munshi-South, & A. Charmantier (Eds.), *Urban Evolutionary Biology*. Oxford University Press. DOI: 10.1093/oso/9780198836841.003.0003
- Santangelo, J. S., Ness, R. W., Cohan, B., Fitzpatrick, C. R., Innes, S. G., Koch, S., ... Johnson, M. T. J. (2022). Global urban environmental change drives adaptation in white clover. *Science*, 375(6586), 1275–1281. https://doi.org/10.1126/science.abk0989
- Sardain, A., Sardain, E., & Leung, B. (2019). Global forecasts of shipping traffic and biological invasions to 2050. *Nature Sustainability*, 2(4), 274–282. https://doi.org/10.1038/s41893-019-0245-y
- Schumer, M., Rosenthal, G. G., & Andolfatto, P. (2014). How common is homoploid hybrid speciation? *Evolution*, 68(6), 1553–1560. https://doi.org/10.1111/evo.12399

- Seehausen, O., Alphen, J. J. M. van, & Witte, F. (1997). Cichlid fish diversity threatened by eutrophication that curbs sexual selection. *Science*, 277(5333), 1808–1811. https://doi.org/10.1126/science.277.5333.1808
- Seehausen, O., Takimoto, G., Roy, D., & Jokela, J. (2008). Speciation reversal and biodiversity dynamics with hybridization in changing environments. *Molecular Ecology*, 17(1), 30–44. https://doi.org/10.1111/j.1365-294X.2007.03529.x
- Servedio, M. R., & Noor, M. A. F. (2003). The role of reinforcement in speciation: Theory and data. Annual Review of Ecology, Evolution, and Systematics, 34(1), 339–364. https://doi.org/10.1146/annurev.ecolsys.34.011802.132412
- Schaal, S. M., Haller, B. C., & Lotterhos, K. E. (2022). Inversion invasions: when the genetic basis of local adaptation is concentrated within inversions in the face of gene flow. *Philosophical Transactions of the Royal Society B: Biological Sciences*, 377(1856), 20210200. doi:doi:10.1098/rstb.2021.0200
- Shanks, A. L. (2009). Pelagic larval duration and dispersal distance revisited. *The Biological Bulletin*, 216(3), 373–385. https://doi.org/10.1086/BBLv216n3p373
- Simon, A., Arbiol, C., Nielsen, E. E., Couteau, J., Sussarellu, R., Burgeot, T., ... Bierne, N. (2020). Replicated anthropogenic hybridisations reveal parallel patterns of admixture in marine mussels. *Evolutionary Applications*, 13(3), 575–599. https://doi.org/10.1111/eva.12879
- Simon, A., Fraïsse, C., El Ayari, T., Liautard-Haag, C., Strelkov, P., Welch, J. J., & Bierne, N. (2021). How do species barriers decay? Concordance and local introgression in mosaic hybrid zones of mussels. *Journal of Evolutionary Biology*, 34(1), 208–223. https://doi.org/10.1111/jeb.13709
- South, P. M., Floerl, O., Forrest, B. M., & Thomsen, M. S. (2017). A review of three decades of research on the invasive kelp *Undaria pinnatifida* in Australasia: An assessment of its success, impacts and status as one of the world's worst invaders. *Marine Environmental Research*, 131, 243–257. https://doi.org/10.1016/j.marenvres.2017.09.015
- Szulkin, M., Munshi-South, J., & Charmantier, A. (Eds.). (2020). *Urban Evolutionary Biology* (1st ed.). Oxford University Press. https://doi.org/10.1093/oso/9780198836841.001.0001
- Tait, L., Inglis, G., & Seaward, K. (2018). Enhancing passive sampling tools for detecting marine bioinvasions. *Marine Pollution Bulletin*, 128, 41–50. https://doi.org/10.1016/j.marpolbul.2018.01.015
- Todd, P. A., Heery, E. C., Loke, L. H. L., Thurstan, R. H., Kotze, D. J., & Swan, C. (2019). Towards an urban marine ecology: Characterizing the drivers, patterns and processes of marine ecosystems in coastal cities. *Oikos*, 128(9), 1215–1242. https://doi.org/10.1111/oik.05946
- Ulman, A., Ferrario, J., Forcada, A., Seebens, H., Arvanitidis, C., Occhipinti-Ambrogi, A., & Marchini, A. (2019). Alien species spreading via biofouling on recreational vessels in the Mediterranean Sea. *Journal of Applied Ecology*, 56(12), 2620–2629. https://doi.org/10.1111/1365-2664.13502
- Viard, F., & Comtet, T. (2015). 18. Applications of DNA-based methods for the study of biological invasions. In J. Canning-Clode (Ed.), *Biological invasions in changing ecosystems* (pp. 411–435). De Gruyter Open. https://doi.org/10.1515/9783110438666-025
- Viard, F., David, P., & Darling, J. A. (2016). Marine invasions enter the genomic era: Three lessons from the past, and the way forward. *Current Zoology*, 62(6), 629–642. https://doi.org/10.1093/cz/zow053
- Viard, F., Riginos, C., & Bierne, N. (2020). Anthropogenic hybridization at sea: Three evolutionary questions relevant to invasive species management. *Philosophical Transactions of the Royal Society B: Biological Sciences*, 375(1806), 20190547. https://doi.org/10.1098/rstb.2019.0547
- Wale, M. A., Simpson, S. D., & Radford, A. N. (2013). Size-dependent physiological responses of shore crabs to single and repeated playback of ship noise. *Biology Letters*, 9(2), 20121194. https://doi.org/10.1098/rsbl.2012.1194
- Welch, J. J., & Jiggins, C. D. (2014). Standing and flowing: The complex origins of adaptive variation. *Molecular Ecology*, 23(16), 3935–3937. https://doi.org/10.1111/mec.12859
- Yeaman, S. (2013). Genomic rearrangements and the evolution of clusters of locally adaptive loci.

 *Proceedings of the National Academy of Sciences, 110(19), E1743–E1751.

https://doi.org/10.1073/pnas.1219381110

Yeaman, S. (2015). Local Adaptation by Alleles of Small Effect. *The American Naturalist*, 186(S1), S74–S89. https://doi.org/10.1086/682405

Yonemitsu, M. A., Giersch, R. M., Polo-Prieto, M., Hammel, M., Simon, A., Cremonte, F., ... Metzger, M. J. (2019). A single clonal lineage of transmissible cancer identified in two marine mussel species in South America and Europe. *ELife*, 8, e47788. https://doi.org/10.7554/eLife.47788

Box 1. Ports are a singular habitat for marine species

Ports are not uniform as they vary, for instance, in time since construction, size, level of containment (e.g., some being opened to the sea and other enclosed by gates) as well as by the types of moored vessels and associated activities (e.g., fishing vs. leisure boats). However, they share common properties (Dafforn, 2017; Firth et al., 2016; Johnston et al., 2017; Todd et al., 2019), which are not found in natural habitats or other marine built infrastructures such as wind farms (e.g., little or no wave protection) or aquaculture sites (e.g., one dominant cultivated species).









Ports are notably characterized by the accumulation of contaminants (e.g., plastics, pollutants) and specific physical properties (e.g., protection from storms and waves, shading under floating pontoons etc.). They are also often unstable environments (e.g., due to maintenance of the infrastructure). These abiotic features constitute a set of stressors (Table 1) favoring species that can cope with disturbed environment or tolerant to contaminants (Airoldi et al., 2021; Airoldi & Bulleri, 2011; Figueroa, Brante, Viard, & Leclerc, 2021; McKenzie, Brooks, & Johnston, 2012; Rivero, Dafforn, Coleman, & Johnston, 2013). At the landscape level, these hard structures are mostly built-up on and replacing soft sediment habitats, thus contributing to composing a mosaic of distinct habitats. Thus, although ports can have locally unique features, they share properties defining a particular type of habitat, characterized by particular species assemblages and forming corridors and networks.

Photo credit: Bottom left Ph. Saget – Other pictures: F. Viard

Box 2. Ports and the (un)coupling hypothesis

The coupling hypothesis postulates that genetic barriers between pre-existing semi-isolated lineages can sometimes couple with new environmental heterogeneities (Abbott et al., 2013; Bieme et al., 2011). Under this hypothesis, the distribution of lineages according to the environmental landscape can be new although the genetic barriers that maintain genetic divergence between lineages are old. Under this model, genotype-environment associations are better explained by pre-existing intrinsic reproductive barriers that became trapped by an ecotone, just like it could easily be trapped by local dispersal barriers or density troughs (Barton & Hewitt, 1985; Bierne et al., 2011).

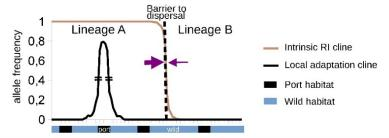
We can hypothesize that port entries might act as environmental and/or dispersal barriers capable of trapping pre-existing reproductive barriers (Fig. step 3). In contrast with their preponderant role in the influx of alien species, ports could also act as retention basins allowing to slow the spread of an invasive background if endogenous barrier loci can stay coupled with exogenous barriers at the entry of the port. This hypothesis will require the acquisition of evidence of both environmental data, and examples of anthropogenic hybridizations trapped in ports (Simon et al., 2020). We hope future studies of anthropogenic hybridization in ports will be vigilant to not neglect the coupling hypothesis when detecting genotype-environment associations at the entry of ports. Indeed, local adaptation to port environments might explain the position of genetic clines but endogenous barrier loci might be the main factor that maintains them.

Conversely, however, ports can also promote the spread of introduced semi-isolated lineages if connectivity, environmental heterogeneity and population densities favor new associations between local adaptation genes and intrinsic barriers. Once a semi-isolated lineage has managed to colonize a port, the concomitant roles of high propagule pressure, low population density of the local lineage in the port, and local selection, can result in the escape of such lineage from the port environment. As a result, a recombinant genotype that associates the fittest lineage with wild-adapted alleles reaches a sufficient frequency to initiate a new wave of advance in the natural environment (Fig. step 4).

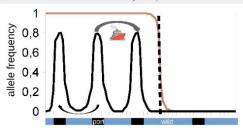
Figure Box 2.

Figure Box 2

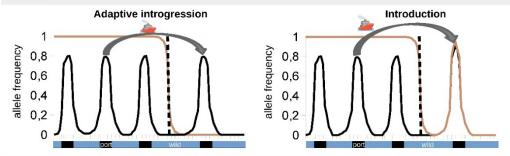
1- Two lineages are subdivided by an intrinsic barrier to gene flow trapped at a barrier to dispersal. Lineage A can be fitter than lineage B but such a bi-stable cline is nonetheless trapped by the dispersal barrier. A new mutation locally adapted to the port habitat establishes in a first port in a lineage A background.



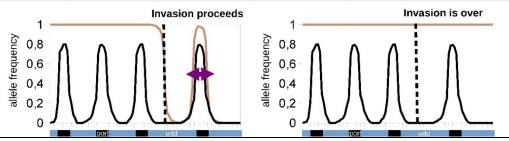
2- The mutation that provides local adaptation to ports spread either through wild populations (thanks to migration-selection balance that creates low frequency port alleles in wild populations) or helped by anthropogenic dispersal (maritime traffic that connects ports).



3- Anthropogenic dispersal introduces port-adapted alleles (adaptive introgression, left panel) or port-adapted lineage A genotypes (introduction, right panel) in a port of the B lineage range. Introduction is favored despite bi-stability thanks to i) propagule pressure, ii) low density of lineage B in ports, and iii) local selection



4- If lineage A is fitter than lineage B and the connectivity between port and wild populations is high enough, recombination produces wild adapted lineage A genotypes at sufficiently high frequency in and around the port for lineage A to escape the port and invade lineage B distribution range



Box 3. "Biological portuarization": life-sized evolutionary experiments for the marine environment

We here define "biological portuarization" as the evolution of marine species in port-ecosystems under human-altered selective pressures, by analogy with the urbanization process on land that creates novel selective pressures for resident species (Szulkin et al., 2020), with domestication in agroecosystems (Larson & Fuller, 2014), or with pestification (Saleh, Milazzo, Adreit, Fournier, & Tharreau, 2014), the co-evolution of pathogens in relation to selection of crop or animal lineages during domestication. Portuarization is a word that does not yet exist in English but does exist in French ("portuarisation") and means "to give a port characteristic to". We believe it is useful to introduce new terminology to describe each type of human-induced evolution in order to better delineate it, study it, and communicate about it, if, as we suspect, it proves to be a threat to biodiversity. The study of biological portuarization is a stimulating way to investigate fast evolutionary responses to human-altered environments, in particular facing increasing coastal hardening associated with boating and shipping (Floerl et al., 2021).

Experimental evolution provides a precious lens on evolutionary processes, but this only applies for short life cycle organisms, in a simplistic environment, and during very short adaptive pulses (Kawecki et al., 2012). Alternatively, the study of domestication is also a fruitful area of investigation, providing evolutionary experiments that unfold over longer periods (Larson & Fuller, 2014). For similar reasons, urban evolution has recently become a fertile area of research, providing replicates of adaptation to urbanized environments (Szulkin et al., 2020; Santangelo et al., 2022). Fisheries-induced evolution, that typically results in smaller fishes with a younger age at maturity due to size-selected catches by fishing gears (Ernande, Dieckmann, & Heino, 2004), is also a nice example of human-induced evolution providing useful information and allowing to calibrate evolutionary models. However marine evolutionary sciences have to date little followed this idea of identifying and investigating life-size experiments derived from human activities. Ports provide such life-sized-experiments to better examine on-going evolutionary processes, and thus better calibrate theoretical models and fine-tune our projections. We argue that ports are (understudied) Darwinian arenas that provide replicates of life-sized evolutionary experiments.

Ports can be compared to "giant mesocosms" where species develop, survive and reproduce in novel and singular environments, within uniquely new species assemblages with invasive and native taxa coexisting. Humans have built ports on all the coasts of the world, allowing people to travel and to develop trade. Since the second half of the 20th century, maritime traffic has strongly intensified and ports have become larger and more numerous. These are trends that are not expected to fade (Bugnot et al., 2021; Jouffray et al., 2020; Sardain et al., 2019), whilst also providing replicated evolutionary playgrounds across the world (Santangelo et al., 2020). We are advocating for the development of research dedicated to examining biological portuarization.

Table 1. Examples of abiotic stressors in ports, and of their biological effects

Abiotic stressor	Effects	References (examples)
Novel habitat (pontoons,	Epibiotic assemblages different from adjacent	Connell, 2000; Bax et al., 2002;
pilings) made of artificial	natural hard substrates (such as stones, rocky reefs);	Rius, Branch, Griffiths, & Turon,
substrates (e.g., steel,	shading effects facilitating settlement of	2010; Tait, Inglis, & Seaward,
concrete) and with	invertebrate species, such as ascidians, showing	2018
particular shape and size	preference for downward surfaces	
Chemical pollutants (e.g.,	Selection for resistance to pollutants; e.g., tolerance	McKenzie et al., 2012; Piola &
heavy metals, organic	to copper enhancing recruitment of the bryozoan	Johnston, 2007; Floerl & Inglis,
pollutants, polycyclic	Watersipora subtorquata; decrease of native	2005; Tait et al., 2018 and
aromatic hydrocarbons)	species diversity, and dominance by non-indigenous	references therein
	species tolerant to antifouling paints	
Artificial light at night	Modification of fish assemblages with night lighting,	Becker, Whitfield, Cowley,
(ALAN)	with an increase of large predatory fish	Järnegren, & Naesje, 2013
Noise pollution	Change in behavior and physiology of invertebrates	Wale, Simpson, & Radford,
	(e.g. increase oxygen consumption) sensitive to	2013
	harbors ambient-noise	
Frequent disturbances due	High turn-over of the community (sessile species);	Airoldi & Bulleri, 2011; Figueroa
to infrastructure	Massive die-off followed by rapid (re)colonization	et al., 2021; Pineda, Turon,
maintenance	by opportunistic and short-lived sessile species	Pérez-Portela, & López-
		Legentil, 2016; Rivero et al.,
		2013; Ruiz & Hewitt, 2002
Reduced wave actions and	Reduce currents and flow, favorable to wave-action	Bishop et al., 2017 and
tidal-currents (physical	intolerant species; e.g., higher abundance of the	references therein; Bulleri,
barriers such as seawalls,	seaweed Codium fragile on the sheltered side of	Abbiati, & Airoldi, 2006; Rivero
breakwater, jetties)	breakwalls; increased abundance of invertebrates	et al., 2013
	with short-lived larvae possibly due to larval	
	retention	
Ships in abundance	Favor introduction and establishment of non-	Bax et al. 2002; Bishop et al.,
2	indigenous species; stowaway pathways for	2017; Dafforn, Glasby, &
	transporting resident port species	Johnston, 2012; Dafforn,
		Johnston, & Glasby, 2009;
		Glasby, Connell, Holloway, &
		Hewitt, 2007
,		
(
7		

Figure Legends

Figure 1. Anthropogenic translocations open new pathways and connect habitats at different scales.

A, B, C represent processes happening at a regional scale. A) Artificial and offshore structures can act as stepping stones and become springboards for organisms to disperse and colonize other locations. B) Natural dispersal (in green) depends on the species dispersal abilities and is mostly done between close locations. Thus, the further two populations are from each other, the more differentiated they will be. Meanwhile, shipping (in red) sustains both short and long distance translocations. Dispersal by human action breaks the isolation by distance patterns and can bring down the genetic structure of populations or make it more complex. C) Shipping can be responsible for spillovers from ports to wild populations as well as help organisms colonize locations where they are not yet established. D) Transoceanic shipping translocate organisms on a global scale, potentially bringing into contact geographically distant lineages; some of them might have evolved in complete allopatry.

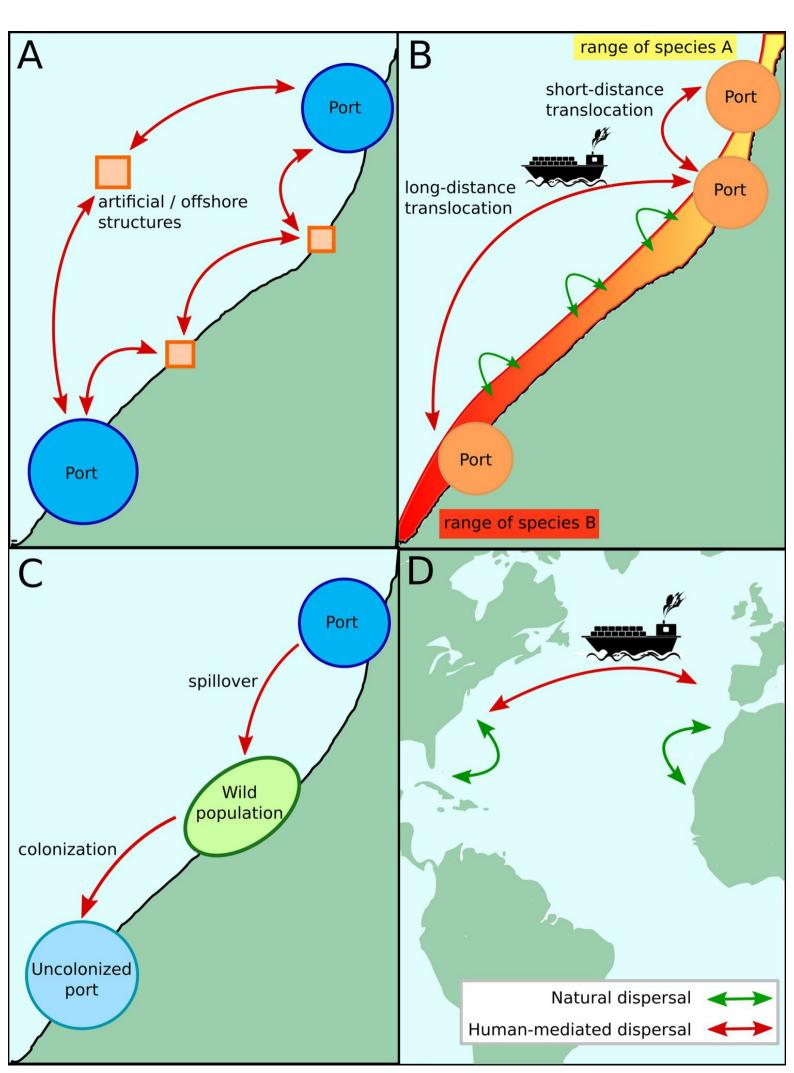
Figure 2. Illustration of the biofouling pathways for spreading the Pacific kelp *Undaria pinnatifida* from port to port. This seaweed native to Asia has been introduced in New Zealand and Europe during the 1970s-1980s. It is a short-lived species, with a life cycle alternating macroscopic diploid sporophytes (left and central picture) and microscopic haploid gametophytes (right picture) that can both be found attached to boat hulls, anchoring systems or ropes. While natural dispersal by spores or gametes occurs at very short distance (<10-100m; Forrest, Brown, Taylor, Hurd, & Hay (2000)), it can be easily spread over long distance (>100km) through shipping trade and leisure boating, as evidenced by both field and genetic studies (Epstein & Smale, 2017; Guzinski et al., 2018; South, Floerl, Forrest, & Thomsen, 2017). Ports, and associated shipping and boating, provide major expansion pathways, and are responsible for long-distance dispersal events of this introduced seaweed.

Figure 3. Adaptation in a patchy environment. In this schematic scenario, two lineages of one species (species 1) are separated by a barrier to gene flow. In each location, one population is found in a port habitat (filled circle), another one in a wild habitat (empty circle). Two independent convergent mutations (μ 1 and μ 2) related to adaptation to the port environment appear in one population of each lineage (adaptation by *de novo* mutations). These mutations then propagate to close populations found in the same port habitat by gene flow through wild populations (thanks to migration-selection balance that maintains a low frequency of port-adapted alleles in wild populations, aka transporter hypothesis) or helped by maritime traffic. This latter anthropogenic pathway may introduce individuals with the mutation in an area where a second species (species 2) is found in port habitats. Introgression from the introduced species to the second species occurs, as this mutation is advantageous in the port environment. This process is called adaptive introgression. On the right of the figure, the upper tree

shows the genetic relationships at neutral markers between the different populations involved, while the second tree is obtained with the selected locus.

Figure 4. Biological portuarization and its evolutionary outcomes.

Ports are singular habitats due to their particular abiotic and biotic properties, at local and global (seascape) level. They are the port-of-entry of non-native lineages and species and the nodes of a vast and dense network. Evolutionary outcomes already documented are diverse, including genetic diversity shuffling, rapid adaptation, putative risks associated with gene flow in natural habitats, admixture and hybridization among others.

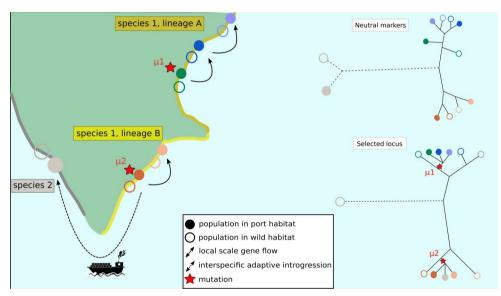


EVA_13443_Figure_1.jpg





EVA_13443_Figure_2.jpg



EVA_13443_Figure 3.jpg

Node (local) level

Abiotic stressors

Examples:

- Pollutants
- Noise/ALAN
- Artificial substrates

Introduction hotspots

Examples:

- Novel assemblages
- Secondary contacts

Species characteristics

Examples:

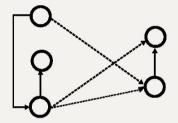
- Large population size
- Fouling ability
- Rapid turn over

Seascape level

Network of replicated habitats (nodes)

- Shared selective pressure
- Patchy landscape
- Enhanced connectivity (shipping)
- Long (human-driven) dispersal routes

Coast-Region 1 Coast-Region 2



Outcomes

- Genetic diversity shuffling
- Mosaic genetic structure unrelated to natural dispersal
- Rapid parallel adaptation
- Migration load on natural populations
- Admixed lineages
- Adaptive introgression

EVA_13443_Figure_4.jpg