



Insights on the Electrocatalytic Seawater Splitting at Heterogeneous Nickel-Cobalt Based Electrocatalysts Engineered from Oxidative Aniline Polymerization and Calcination

Perla Hajjar, Marie-Agnès Lacour, Nathalie Masquelez, Julien Cambedouzou, Sophie Tingry, David Cornu, Yaovi Holade

► To cite this version:

Perla Hajjar, Marie-Agnès Lacour, Nathalie Masquelez, Julien Cambedouzou, Sophie Tingry, et al.. Insights on the Electrocatalytic Seawater Splitting at Heterogeneous Nickel-Cobalt Based Electrocatalysts Engineered from Oxidative Aniline Polymerization and Calcination. *Molecules*, 2021, 26 (19), pp.5926. <10.3390/molecules26195926>. <hal-03709822>

HAL Id: hal-03709822

<https://hal.science/hal-03709822v1>

Submitted on 30 Jun 2022

HAL is a multi-disciplinary open access archive for the deposit and dissemination of scientific research documents, whether they are published or not. The documents may come from teaching and research institutions in France or abroad, or from public or private research centers.

L'archive ouverte pluridisciplinaire **HAL**, est destinée au dépôt et à la diffusion de documents scientifiques de niveau recherche, publiés ou non, émanant des établissements d'enseignement et de recherche français ou étrangers, des laboratoires publics ou privés.



HAL Authorization

Article

Insights on the Electrocatalytic Seawater Splitting at Heterogeneous Nickel-Cobalt Based Electrocatalysts Engineered from Oxidative Aniline Polymerization and Calcination

Perla Hajjar ¹, Marie-Agnès Lacour ² , Nathalie Masquelez ¹, Julien Cambedouzou ¹ , Sophie Tingry ¹, David Cornu ¹ and Yaovi Holade ^{1,*} 

¹ Institut Européen des Membranes, IEM, UMR 5635, University Montpellier, ENSCM, CNRS, 34090 Montpellier, France; perla.hajjar@enscm.fr (P.H.); nathalie.masquelez@umontpellier.fr (N.M.); julien.cambedouzou@enscm.fr (J.C.); sophie.tingry@umontpellier.fr (S.T.); david.cornu@enscm.fr (D.C.)
² ChemLab, ENSCM, 34296 Montpellier, France; marie-agnes.lacour@enscm.fr
 * Correspondence: yaovi.holade@umontpellier.fr; Tel.: +33-467-14-92-94



Citation: Hajjar, P.; Lacour, M.-A.; Masquelez, N.; Cambedouzou, J.; Tingry, S.; Cornu, D.; Holade, Y. Insights on the Electrocatalytic Seawater Splitting at Heterogeneous Nickel-Cobalt Based Electrocatalysts Engineered from Oxidative Aniline Polymerization and Calcination. *Molecules* **2021**, *26*, 5926. <https://doi.org/10.3390/molecules26195926>

Academic Editor: Mark Symes

Received: 27 August 2021

Accepted: 27 September 2021

Published: 30 September 2021

Publisher's Note: MDPI stays neutral with regard to jurisdictional claims in published maps and institutional affiliations.



Copyright: © 2021 by the authors. Licensee MDPI, Basel, Switzerland. This article is an open access article distributed under the terms and conditions of the Creative Commons Attribution (CC BY) license (<https://creativecommons.org/licenses/by/4.0/>).

Abstract: Given the limited access to freshwater compared to seawater, a growing interest surrounds the direct seawater electrolysis to produce hydrogen. However, we currently lack efficient electrocatalysts to selectively perform the oxygen evolution reaction (OER) over the oxidation of the chloride ions that are the main components of seawater. In this contribution, we report an engineering strategy to synthesize heterogeneous electrocatalysts by the simultaneous formation of separate chalcogenides of nickel (NiS_x , $x = 0, 2/3, 8/9$, and $4/3$) and cobalt (CoS_x , $x = 0$ and $8/9$) onto a carbon-nitrogen-sulfur nanostructured network. Specifically, the oxidative aniline polymerization in the presence of metallic cations was combined with the calcination to regulate the separate formation of various self-supported phases in order to target the multifunctional applicability as both hydrogen evolution reaction (HER) and OER in a simulated alkaline seawater. The OER's metric current densities of 10 and 100 mA cm^{-2} were achieved at the bimetallic for only 1.60 and 1.63 V_{RHE} , respectively. This high-performance was maintained in the electrolysis with a starting voltage of 1.6 V and satisfactory stability at 100 mA over 17 h. Our findings validate a high selectivity for OER of ~100%, which outperforms the previously reported data of 87–95%.

Keywords: polyaniline; electrocatalysis; hydrogen evolution reaction; oxygen evolution reaction; seawater splitting

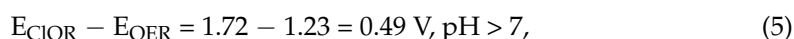
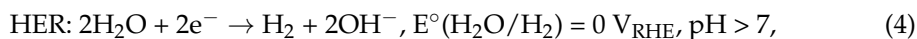
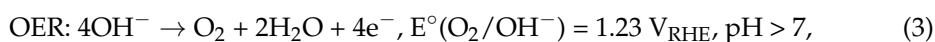
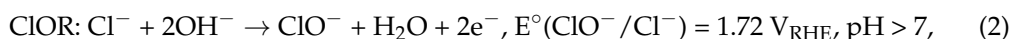
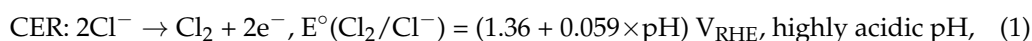
1. Introduction

The transition from a fossil fuel-based society to less energy-intensive processes with low environmental impact motivates pressing actions at several scales [1]. Among the various possibilities, H_2 is a cornerstone for the energy transition. It acts as an energy carrier in fuel cells, a reagent of Haber-Bosch process for the production of ammonia (needed in the nitrogen fertilizer industry), and a fuel in metallurgy among others. The main production pathways (95%) by methane reforming and coal gasification not only generate CO_2 pollution (which is no longer a decarbonized pathway) but also require high operating temperatures (and thus a significant energy input) [1–3]. Moreover, the resulting H_2 must be cleaned of carbon impurities before use, which adds complexity and costs. Electrochemical converters can not only synthesize H_2 of high purity without CO_2 by using renewable electricity (hydroelectricity, wind, solar . . .) but also use it to produce electricity via reversible fuel cells and electrolyzers ($2\text{H}_2\text{O} = 2\text{H}_2 + \text{O}_2$) [4,5]. Significant advances have demonstrated that different electrocatalytic materials can enable water electrolysis in acidic or alkaline media closely at its thermoneutral cell voltage of 1.45 V [6,7]. However, a crucial societal question surrounds the race towards green H_2 and the acceptance of

the hydrogen economy: What water should be used to produce H_2 ? While the use of “pure water” is trivial for obtaining high-performance at a noble metal-free (Ni, Co, Fe, etc.) electrocatalysts [8–16], there is a growing concern about the water supply for H_2 electrolyzers [3,17–20]. It is argued that the access to this resource is already problematic and thus requiring large quantities of freshwater might become a concern if the water electrolysis technology is deployed more widely in the hot and arid regions that have very limited access to freshwater but significant access to seawater [19–21]. Indeed, the freshwater is only 1% of the planet’s water and all remaining 99% or ca. 1.4 billion km^3 is composed of seawater [18,22].

The emerging solution is to directly fuel the electrolyzers with seawater to avoid additional purification and energy requirements. However, this is challenging given the pretty complex nature of the seawater. Indeed, the dissolved ions can poison, react to, or accelerate the degradation of the electrolyzer components (membrane, catalysts, etc.) by the formation of soluble species at both cathode and anode [21–23]. NaCl being the main constituent (average content of 35 g per L), the roadmap is to test the possible electrocatalysts using seawater-based electrolyte, which consists of running the experiments in the absence and presence of NaCl (0 to 3 M) [23–34], similar to studies in corrosion science [35]. Vos et al. [28] have examined the likely competition between the oxygen evolution reaction (OER) and the chlorine evolution reaction at the anode (CER, Equation (1)), which is known as the chloride ions oxidation (CIOR, Equation (2)). They found that a heterogeneous electrocatalyst MnO_x/IrO_x reduces the CER selectivity from 86% to less than 7%. Given the toxicity of Cl_2 gas with corrosive properties (even though it is one of the key industrial chemicals) and the oxidative ability of the mixture “NaCl + NaClO”, the electrolysis of seawater for H_2 should favor OER (Equation (3)) instead of CER or CIOR (O_2 can be vented without any caution). Recent results show that the alkaline medium (the most envisaged media [36,37]) produces the best selectivity at Ni-based electrocatalysts (200 $mA\ cm^{-2}$ and 1.6 V for 100 h) [23,25–27,38]. Amikam et al. [39] found that CIOR in NaCl-saturated solutions is inhibited at $[NaOH] \geq 2.5\ M$. This is particularly interesting for real electrolysis conditions where NaCl may accumulate in the electrolyte if seawater is continuously fed to the system and H_2O is converted to H_2 and O_2 [31,32]. Less research is dedicated to that while the continuous neutral seawater electrolysis can also likely trigger the chloride ions accumulating progressively to accelerate the corrosion processes and/or to favor undesirable chloride oxidation (CIOR) to chlorine/hypochlorite [31]. However, it is expected to operate under more realistic conditions in order to suppress the “valley of death” between the fundamental and applied research in electrolysis [40].

While, thermodynamically, the Pourbaix diagrams show that OER is favored over CIOR (Equation (4)) [21,27], it is kinetically much slower because of the four-electron transferred process that generates many reaction intermediates and activation energy barriers (two-electron for CIOR with likely one intermediate). Therefore, without an efficient design, there could be an inversion of the selectivity from a given potential. Moreover, the engineering of the anode electrocatalyst is often different from that of the cathode [29], which complicates the electrolyzer assembly. Therefore, the use of a multifunctional material at both cathode (HER) and anode (OER) is greatly desired to simplify the design of new generation electrolyzers and possibly contribute to their cost reduction.



The goal of the present study is to examine the potentiality of heterogeneous nickel-cobalt based electrocatalysts engineered from the oxidative aniline polymerization and calcination for dual OER and HER in alkaline media in the presence of sufficient NaCl to mimic the seawater electrolysis (herein, 1 M instead of the typical case of 0.5 M). The chemical polymerization in the presence of Ni^{2+} and Co^{2+} plus calcination at 900 °C under N_2 has enabled to develop self-supported nickel and cobalt chalcogenides onto a carbon-nitrogen-sulfur nanostructured network. This procedure differs from conventional procedures where the metal nanoparticles are initially prepared before the use of carbon black to lower the metal content and do not allow an optimal operation.

2. Experimental Methods

2.1. Materials and Chemicals

Sodium chloride (NaCl , $\geq 99.5\%$ (AT) ACS, Sigma Aldrich, St. Louis, MO, USA), nickel (II) nitrate hexahydrate ($\text{Ni}(\text{NO}_3)_2 \cdot 6\text{H}_2\text{O}$, 99%, Acros Organics, Geel, Belgium), cobalt (II) nitrate hexahydrate ($\text{Co}(\text{NO}_3)_2 \cdot 6\text{H}_2\text{O}$, ACS, 98.0–102.0%, Alfa Aesar, Haverhill, MA, USA), aniline (ANI, 100%, Alfa Aesar), hydrochloric acid (HCl , 37%, VWR, Radnor, PA, USA), ammonium persulfate ($(\text{NH}_4)_2\text{S}_2\text{O}_8$, APS, 98%, Merck, Kenilworth, NJ, USA), isopropanol (iPrOH , 99.5%, Sigma Aldrich), sodium thiosulphate pentahydrate ($\text{Na}_2\text{S}_2\text{O}_3 \cdot 5\text{H}_2\text{O}$, 99%, VWR), Nafion[®] suspension (5 wt%, Sigma Aldrich), and sodium hydroxide (NaOH , 99.4%, Fisher Scientific, Hampton, NH, USA) were used as-received. Gas diffusion electrode as carbon paper (AvCarb MGL370, 370 μm thickness) was obtained from Fuel Cell Earth LL (Stoneham, MA, USA). Pt/Vulcan (20 wt %, 2–3 nm) was purchased from Premetek Co., Cherry Hill, NJ, USA. Ultrapure water (18.2 M Ω cm at 20 °C) was produced from a Milli-Q Millipore (Burlington, MA, USA) source.

2.2. Synthesis of Heterogeneous Electrocatalysts

We have utilized the oxidative aniline polymerization method by modifying our early process [41–43]. A solution S1 of 100 mL composed of 0.5 M HCl and 0.4 M ANI was prepared and kept at a controlled temperature of 5 °C. Another solution S2 of 100 mL consisting of 0.5 M HCl , 0.2 M APS, and 0.181 M of metal precursor (either $\text{Ni}(\text{NO}_3)_2 \cdot 6\text{H}_2\text{O}$ or $\text{Co}(\text{NO}_3)_2 \cdot 6\text{H}_2\text{O}$) was prepared. Under vigorous stirring, S2 was added to S1 at 0.3 L h^{-1} by using a two-syringe infusion pump (KD Scientific, Holliston, MA, USA). The reaction operated for 13 h followed by the solvent removal using a rotavap. The solid polymer product was dried in an oven at 80 °C overnight. The raw materials obtained after this step were referred to as PANI-Ni and PANI-Co. Three other materials were obtained by mixing the initial ones at the ratio PANI-Ni:PANI-Co of 3:1, 1:1, and 1:3 based on the atomic ratio of Ni:Co. These raw materials underwent a thermal treatment under N_2 in a tubular furnace at 300 °C h^{-1} up to the dwell (50 °C, 1 h) and slowed down to 120 °C h^{-1} toward 900 °C for 6 h. This produces five electrocatalysts based on atomic ratio Ni:Co of 1:0, 3:1, 1:1, 1:3, and 0:1 (it also works in mass because Ni and Co have practically the same atomic weight).

2.3. Physicochemical Characterization of the Synthesized Electrocatalysts

X-ray diffraction patterns were obtained on a PANalytical Xpert-PRO diffractometer [40 kV, 20 mA, $\lambda(\text{Cu}_{K\alpha 1, \alpha 2}) = 1.541 \text{ \AA}$, Bragg-Brentano mode, $2\theta = 10^\circ$ to 80°]. Thermal behaviors by thermogravimetric analysis (TGA) and differential scanning calorimetry (DSC) were done on SDT Q600 TA Instruments from room temperature to 950 °C (5 °C min^{-1} , N_2 flow of 100 mL min^{-1}). Analysis by scanning electron microscopy (SEM) was performed by using a Hitachi S-4800 FEG microscope and energy-dispersive X-ray spectroscopy (EDX) was carried out by using ZEISS EVOHD 15 microscope.

2.4. Electrochemical and Electrocatalytic Analysis

A gas diffusion electrode also referred to as carbon paper electrode AvCarb MGL370 (370 μm thickness) was used as support of the prepared electrocatalysts for electrochemical testing at room temperature ($25 \pm 2^\circ\text{C}$). While 0.6 M NaCl (equivalent to 3.5 wt %

NaCl) appears as characteristic of seawater, various concentrations are routinely tested to stimulate NaCl-poor (0 to 0.1 M [28]), normal (0.5–0.6 M [27,30]), or NaCl-rich (1 to 2.5 M [31,32,37,39,44]) environment during flow electrolysis where H₂O is consumed to produce H₂ and O₂. Indeed, during continuous seawater electrolysis, chloride ions may accumulate progressively to reach 5.3 M NaCl and accelerate the corrosion and/or favors undesirable chloride oxidation (ClOR) to chlorine/hypochlorite [31]. The present work focuses on one of the most severe conditions of NaCl, that is, 1 M (58 g per L). Therefore, the electrolyte was either 1 M NaOH or 1 M NaOH + 1 M NaCl. The half-cell measurements were performed in a conventional three-electrode setup using a glassy carbon plate of large surface area as the counter electrode and Ag/AgCl/KCl (3 M) as the reference electrode. For calibration of the recorded potentials versus reversible hydrogen electrode (RHE), the conversion was made using $E(\text{V vs. RHE}) = E(\text{V vs. Ag/AgCl/KCl (3 M)}) + 1.02$ (calibrating curve obtained in H₂-saturated electrolyte). The working electrode consisted of a piece of carbon paper electrode cut in 1 cm high by 0.5 cm wide (with sufficient space on top for the electrical wiring with gold) that was cleaned with iPrOH under shaking and dried in an oven. It was followed by the deposition of 10 µL of the prepared catalytic ink by ultrasonic mixing of 260 µL water, 100 µL iPrOH, 40 µL Nafion® suspension, and 8 mg of catalyst. This step results in a loading of 400 µg_{catalyst} cm^{−2}. The metal content being ca. 30 wt %, the final loading is 120 µg_{metal} cm^{−2} (the used area was $2 \times (1 \times 0.5) = 1 \text{ cm}^2$, not taking into account the three-dimensional structure of the carbon paper electrode). For the commercial Pt/Vulcan at Pt content of 20 wt%, the loading is 80 µg_{metal} cm^{−2}. For full-cell experiments in a single compartment cell, the electrode was 2 cm high and 2 cm wide (leaving behind a used area of $2 \times (2 \times 2) = 8 \text{ cm}^2$, not taking into account the three-dimensional structure of the carbon paper electrode). Subsequently, a volume of 80 µL was drop-casted onto each face to reach the same loading as half-cell experiments. The potentiostat was the AUTOLAB PGSTAT 204 (Metrohm, Netherlands). All the reported potentials were corrected by the ohmic (iR) drop where the cell resistance of 1.1–1.7 Ω was determined by the potentiostatic electrochemical impedance spectroscopy (EIS) performed at an overpotential of about 100 mV relative to the onset potential (10 mV amplitude, 100 kHz–100 mHz frequency range, 10 points per decade). The durability/stability tests were performed at 100 mA in electrolysis cell mode.

2.5. Quantification of Oxidized Chloride Species by Zero Current Potentiometry

After the bulk electrolysis of 1 M NaOH + 1 M NaCl (40 mL), 10 mL HCl (37%), and 620 mg KI were added to chemically generate Cl₂ ($\text{Cl}^- + \text{ClO}^- + 2\text{H}^+ \rightarrow \text{Cl}_2 + \text{H}_2\text{O}$) that will further produce I₂ by the quantitative redox reaction $2\text{I}^- + \text{Cl}_2 \rightarrow \text{I}_2 + 2\text{Cl}^-$. Immediately after, 20 mL of the mixture was taken and titrated by a solution of 1 mM of sodium thiosulphate ($2\text{S}_2\text{O}_3^{2-} + \text{I}_2 \rightarrow 2\text{I}^- + \text{S}_4\text{O}_6^{2-}$) using the electroanalytical method of zero current potentiometry to better determine the equivalence point (see Section 3.4 for more details).

3. Results and Discussion

3.1. Methodology for the Engineering of the Heterogeneous Electrocatalysts

The engineering strategy adopted in this work was to enable the simultaneous formation of individual chalcogenides of nickel and cobalt onto a carbon-nitrogen-sulfur nanostructured network by directly using the chemical precursors instead of employing sulfur powder as a reactant. Indeed, we hypothesize that this heterogeneous structure will be beneficial for targeting simultaneously HER and OER by inhibiting any electrochemical processes associated to the presence of NaCl. This simplified design principle could potentially contribute to the cost reduction of new generation seawater electrolyzers where the anode electrocatalyst is not different from that of the cathode. The implemented methodology is sketched in Figure 1a. The separate oxidative aniline (precursor of C and N) polymerization in HCl solution in the presence of either Ni(NO₃)₂ or Co(NO₃)₂ (precursors of Ni, Co, and N) and triggered by ammonium persulfate (precursor of N and S) was followed by the

solvent removal (rotovap) to produce the polymerized materials of PANI-Ni and PANI-Co. Then, in order to study the effect of the composition, both raw materials were mixed to build up five compositions according to the ratio PANI-Ni:PANI-Co of 1:0, 3:1, 1:1, 1:3, and 0:1 based on atomic ratio of Ni:Co after calcination. We have chosen here to not introduce both precursors of nickel and cobalt simultaneously, as our preliminary results [41] have shown that this could result in the formation of single phase of nickel-cobalt. This single phase would cancel the targeted benefit of having the chalcogenides of nickel and cobalt separately within the same electrocatalyst.




Figure 1. (a) Sketch of the engineered approach to produce heterogeneous and self-supported electrocatalysts; (b) TGA-DSC profiles the starting materials before any thermal treatment.

Aiming to choose the best temperature for the thermal treatment of both constituents (preliminary data with only Ni in [42]), we conducted TGA-DSC analysis to guide the selection under N₂. The thermal behavior is displayed in Figure 1b. The evaporation of the adsorbed water molecules or those trapped between the polymer chains occurs below 150 °C [45–48]. According to the literature, the elimination of the residual doping agent plus the decomposition of smaller fragments of polyaniline happen up to 350 °C, while the main chains of polymer are degraded above 350 °C [47,48] or even 400 °C in the presence of a metallic cation [42]. Here, the extension of these phenomena up to nearly 700 °C is essentially due to the nature of the used gas, that is, N₂ instead of air where the entire carbon structure of the polyaniline would have been mineralized from ca. 500°. The above ranges of temperature under N₂ regulate the rearrangement of the different atoms into bonds of carbon-carbon and carbon-heteroatom. After having conducted several control experiments and building on our preliminary study with PANI-Ni (no significant change of the material characteristics and performance towards HER and OER in KOH electrolyte for treatment at 900–1000 °C) [42], 900 °C was chosen for the calcination presented herein. Finally, the metal content of about 30 wt % is in agreement with the theoretical expectation by considering the mineralization yield of our protocol. It is known that during the calcination, the rearrangement of the different atoms from the starting materials produces the bonds such as carbon-carbon (C-C, C=C, C-H) and carbon-nitrogen (pyridinic-N, pyrrolic-N, and graphitic-N) within a porous-like structure that contribute to the performance by the electrical conductivity, the electrocatalytic kinetics and the high number of active sites [42,49–54]. Our previous and extensive study (SEM, EDX, TGA-DSC, XPS, BET, XRD, etc.) of polyaniline vs. polyaniline-nickel materials [42] revealed that the thermal treatment produces different types of carbon structures that collectively contribute to the electrocatalysis.

two behaviors. For a higher content of Ni (3:1), well-defined nanoparticles can be observed while for 1:1 and 1:3, the elements were self-assembled into a nanostructured network. This morphology might expose more active sites to the electrocatalytic reactions and reduce the charge transfer resistance associated to the electron transfer processes. Combined to the previous XRD analysis, this set of microscopy data confirm that the designed methodology allows synthesizing different types of materials that could enable to target different electrocatalytic performance.




Figure 3. SEM images (at different magnifications) of the as-fabricated electrocatalysts for PANI-Ni:PANI-Co ratios of 1:0 (a1,a2), 3:1 (b1,b2), 1:1 (c1,c2), 1:3 (d1,d2), and 0:1 (e1,e2) based on atomic ratio of Ni:Co after calcination.

To provide quantitative information, we further characterized the materials by coupling SEM to EDX. We were particularly interested by the distribution of the different elements of Ni, Co, C, N, S, and O within the materials. We firstly analyzed single metal materials 1:0 (100% Ni, Figure 4a) and 0:1 (100% Co, Figure 4b) to establish a correlation between EDX mapping and the initial characterization by XRD. The first observation that O signal does not overlap with that of Ni or Co fully rules out any substantial formation of oxide, hydroxide, or oxyhydroxide phases. Furthermore, the absence of any peak of Co for the 1:0 sample confirms that the XRD peak at $2\theta = 29.6^\circ$ (Figure 2) is not a contamination by the cobalt during the synthesis. The mapping of Figure 4a between Ni and S suggests that those elements are together, which is also true for Figure 4b between Co and S. The overall atomic ratios ($\text{Ni/S} = 1.6$ and $\text{Co/S} = 2$) suggest that the amount of a single metallic phase is more important for 0:1 than 1:0. However, this method cannot differentiate the metals (Ni, Co) from the chalcogenides NiS_x ($x = 2/3, 8/9$ and $4/3$) and CoS_x ($x = 8/9$) as revealed by XRD.

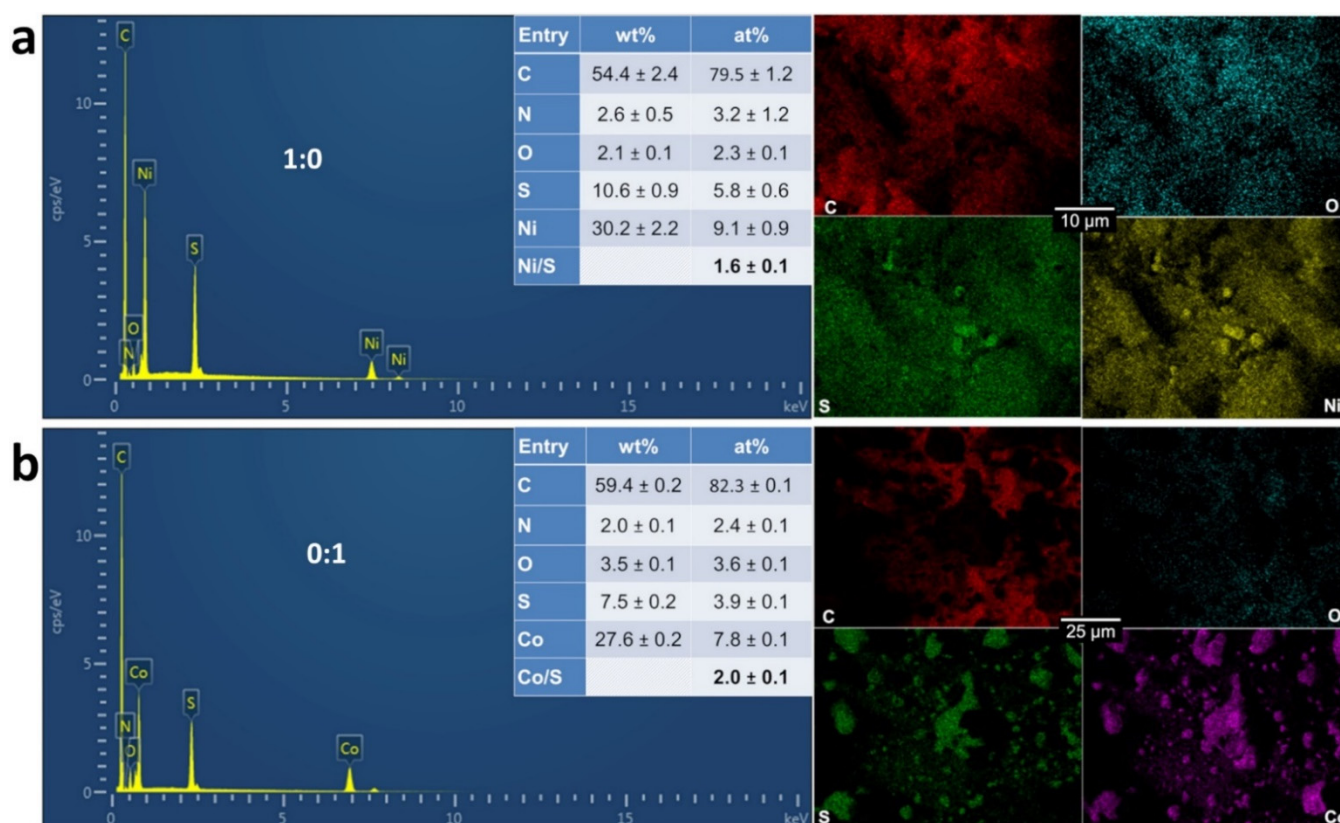


Figure 4. EDX spectra and the corresponding EDX maps of the as-synthesized monometallic electrocatalysts for PANI-Ni:PANI-Co ratios of: 1:0 (a), and 0:1 (b) based on atomic ratio of Ni:Co after calcination.

SEM-EDX results of Figure 5a–c confirm that both Ni and Co are present within the same material as previously observed by EDX. Additionally, we did not observe any significant amount of oxygen nor a correlation between O signal and those of the metals. The mapping images for the samples 3:1 and 1:1 (Figure 5a,b) demonstrate that, in the same block of material, nickel and cobalt are not at the same position. This is exactly what we were targeting in order to maximize the multifunctional character by having different phases in the same electrocatalytic material. This is in agreement with the previous characterization by XRD of distinct phases of NiS_x ($x = 0, 2/3, 8/9$ and $4/3$) and CoS_x ($x = 0$ and $8/9$). The quantified atomic ratio of Ni/Co is close to the theoretical targets of 3, 1, and 3 for 3:1, 1:1, and 1:3. Furthermore, the EDX mapping for N element in Figures S1–S5 do not highlight any significant overlapping between N and Ni or Co. This would mean that a metal-nitrogen structure was not clearly obtained. However, the calcination likely triggers the formation of carbon-nitrogen bonds (pyridinic-N, pyrrolic-N, and graphitic-N) [42] and the metal-support interaction could cooperatively amplify the electrocatalytic properties. Taken together, these results demonstrate that we succeeded in engineering a strategy to enable the simultaneous formation of individual chalcogenides of nickel (NiS_x , $x = 0, 2/3, 8/9$, and $4/3$) and cobalt (CoS_x : $x = 0$ and $x = 8/9$) onto a carbon-nitrogen-sulfur nanostructured network by a direct use of chemical precursors instead of employing sulfur powder as a reactant. Dou et al. [56] observed that the nitrogen doping of Co_9S_8 /graphene leads to high electrocatalytic performance towards OER in alkaline media by tuning the electronic properties of Co_9S_8 and the support. Therefore, herein, the presence of neighboring species of NiS_x ($x = 0, 2/3, 8/9$, and $4/3$) is expected to produce more cooperative actions to decrease the overpotential during both OER and HER. To investigate such a hypothesis, we aimed in the next section to probe the electrocatalytic performance of this new heterogeneous material.

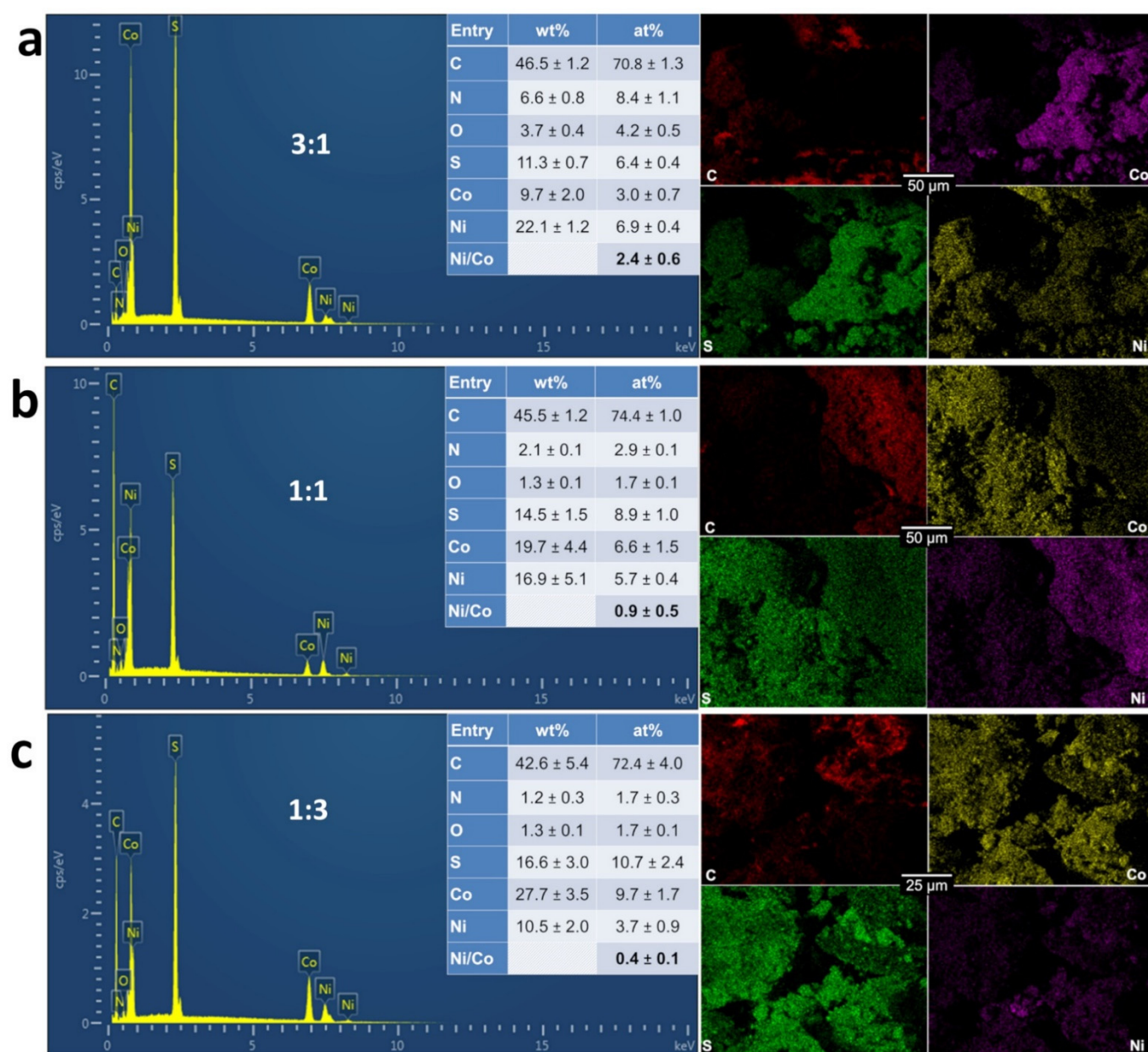


Figure 5. EDX spectra and the corresponding EDX maps of the as-synthesized bimetallic electrocatalysts for PANI-Ni:PANI-Co ratios of: 3:1 (a), 1:1 (b), and 1:3 (c) based on atomic ratio of Ni:Co after calcination.

3.3. Electrocatalytic Performance in Half-Cell

The electrocatalytic performance towards both HER and OER was first accessed in half-cell configuration (three-electrode setup). Figure 6a–c shows the obtained linear sweep voltammetry (LSV) curves recorded at 5 mV s^{-1} in terms of polarization curves (Figure 6a,c) and Tafel plots (Figure 6b,d). The general observation is that NaCl does not decrease the efficiency of the electrocatalysts, rather, we can observe an amplification. This finding is in agreement with earlier reports by other groups [23,26,27,37,39,44]. Park et al. [29] observed that at Ni-doped FeOOH materials, OER performance decreases significantly by examining 1.0 M KOH and 1.0 M KOH + 0.5 M NaCl electrolytic solutions. Assuming the absence of ClOR interference, this is counter intuitive because the solution 1.0 M KOH + 0.5 M NaCl should have a better ionic conductivity to better drive the electrocatalysis. Yu et al. [44] studied the performance of S-(Ni,Fe)OOH catalyst in 1 M KOH + 1 M NaCl and found that it is not so different from that in 1 M KOH + 0.5 M NaCl, confirming that 1 M NaCl can be

a relevant condition to anticipate a potential increase of the NaCl concentration during the electrolysis [31,32].

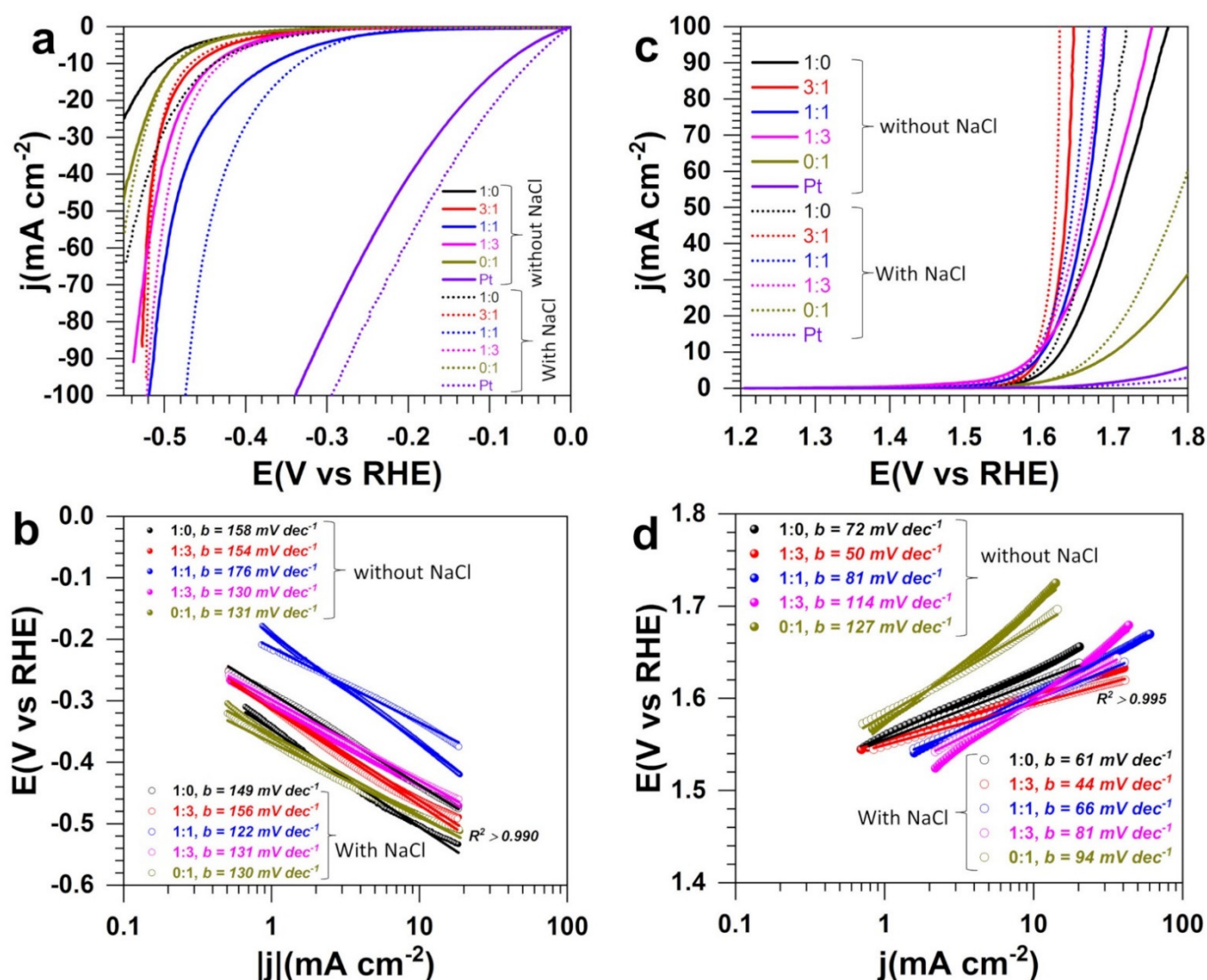


Figure 6. Three-electrode experiments: Polarization curves at room temperature using the as-fabricated electrocatalysts (both at anode and cathode) for PANI-Ni:PANI-Co ratios of 1:0, 3:1, 1:1, 1:3, and 0:1 based on atomic ratio of Ni:Co after calcination. (a) HER at 0.005 V s^{-1} in 1 M NaOH in the absence (solid) and presence (dotted) of 1 M NaCl. (b) Tafel plots for HER. (c) OER at 0.005 V s^{-1} in 1 M NaOH in the absence (solid) and presence (dotted) of 1 M NaCl. (d) Tafel plots for OER. Pt refers to commercial electrocatalyst Pt/Vulcan. The support (blank) was a carbon paper electrode of 2 cm high and 2 cm wide—i.e., 8 cm^2 for both external surfaces.

The extracted quantitative data are reported in Table 1. For HER in 1 M NaOH + 1 M NaCl, the potential required to reach the metric current density of $j = -10 \text{ mA cm}^{-2}$ is -0.440 , -0.466 , -0.335 , -0.430 , and -0.488 V vs. RHE for 1:0, 3:1, 1:1, 1:3, and 0:1, respectively (-0.3 V vs. RHE at commercial Pt/Vulcan). The same trend is observed for the Tafel slopes of 149, 156, 122, 131, and 130 mV dec^{-1} (93 mV dec^{-1} at commercial Pt/Vulcan, Figure S6a), which is significantly lower compared to 1 M NaOH alone. These Tafel slopes that account for the reaction mechanism suggest that HER is limited by the adsorption step of the water molecules ($2\text{H}_2\text{O} + 2\text{e}^- \rightarrow \text{H}_2 + 2\text{OH}^-$), known as the Volmer step as mechanistically explained by Equations (6)–(8) [36,57,58]. Hence the heterogeneous structure promotes the adsorption and the electron transfer.

$$\text{Volmer step: } \text{H}_2\text{O} + * + \text{e}^- \rightarrow \text{H}^* + \text{OH}^-, b = \frac{2.3RT}{\alpha F} = 118.2 \text{ mV dec}^{-1} \text{ at } 25^\circ\text{C}, \quad (6)$$

$$\text{Heyrovsky step: } \text{H}_2\text{O} + \text{H}^* + \text{e}^- \rightarrow \text{H}_2 + \text{OH}^-, b = \frac{2.3RT}{(1 + \alpha)F} = 39.4 \text{ mV dec}^{-1} \text{ at } 25^\circ\text{C}, \quad (7)$$

$$\text{Tafel step: } \text{H}^* + \text{H}^* \rightarrow \text{H}_2 + 2*, b = \frac{2.3RT}{2F} = 29.5 \text{ mV dec}^{-1} \text{ at } 25^\circ\text{C}, \quad (8)$$

where b is the Tafel slope (mV dec^{-1}), α is the symmetry coefficient (typically, $\alpha = 0.5$), F is the Faraday constant (96485 C mol^{-1}), R is the ideal gas constant ($8.314 \text{ J K}^{-1} \text{ mol}^{-1}$), and T is the absolute temperature ($273.15 + ^\circ\text{C}$), H^* is hydrogen adsorbed on the active site of electrode surface and $*$ represents the active site of catalysts.

Table 1. Required potential to reach $|j| = 10 \text{ mA cm}^{-2}$ during HER and OER for PANI-Ni:PANI-Co ratios of 1:0, 3:1, 1:1, 1:3, and 0:1 based on atomic ratio of Ni:Co after calcination.

Process	Composition	1:0	3:1	1:1	1:3	0:1
HER	1 M NaOH:E (V vs. RHE)	−0.503	−0.468	−0.369	−0.440	−0.487
	1 M NaOH + 1 M NaCl:E (V vs. RHE)	−0.440	−0.466	−0.335	−0.430	−0.488
	ΔE (mV)	63	2	34	10	1
OER	1 M NaOH:E (V vs. RHE)	1.630	1.604	1.606	1.602	1.701
	1 M NaOH + 1 M NaCl:E (V vs. RHE)	1.617	1.595	1.598	1.597	1.678
	ΔE (mV)	13	9	8	5	23

The composition at equal quantity of Ni and Co gives the best performance while the compositions 3:1 and 1:3 tend towards the same overpotential at $j = -100 \text{ mA cm}^{-2}$. The performance obtained here is lower than the overpotential of 165 mV achieved at 10 mA cm^{-2} for HER in seawater at integrated hierarchical sandwich-like NiCoN|NixP|NiCoN electrocatalysts [59], keeping in mind that these categories of open-pore foam-type electrodes of three-dimensional materials may lead to an overestimation of the HER performance indicators [60]. The enhancement of the electrocatalytic properties for the bimetallic electrodes results from the cooperative action of both chalcogenides of nickel (NiS_x , $x = 0, 2/3, 8/9$, and $4/3$) and cobalt (CoS_x : $x = 0$ and $x = 8/9$) and the metal-support interaction that facilitate the adsorption of water molecules and the electron transfer as Equation (6) was found to be the limiting step of the HER mechanism. Moreover, the open morphology of the bimetallic materials might expose more active sites to the electrocatalytic reactions and contribute to the observed high activity.

Table S1 (Supplementary Materials) gathers the comparative performance of recently reported relevant electrocatalysts for OER in alkaline simulated seawater electrolyte. From Figure 6c and Table 1 of OER, the achieved performance of 1.6 V vs. RHE with the bimetallic electrocatalysts is competitive to reported systems where the metric current density of $j = 10 \text{ mA cm}^{-2}$ is obtained in the potential range of 1.5–1.7 V vs. RHE [23,26,27,29,30,37,61,62]. The positive impact of NaCl on the performance is confirmed by a reduced Tafel slope of 44–81 mV dec^{-1} , which is significantly lower than the commercial Pt/Vulcan (196 mV dec^{-1} , Figure S6b). Our idea of combining both metals of Ni and Co to engineer a heterogeneous material as confirmed by XRD and SEM-EDX analysis is finally a great strategy, because it can be observed in Figure 6 that the bimetallic system outperforms the single metal-based electrodes—particularly when a high current density is demanded. The enhancement of OER performance is related to the improvement of the ionic conductivity of the solution, the co-existence of both chalcogenides of nickel (NiS_x , $x = 0, 2/3, 8/9$, and $4/3$) and cobalt (CoS_x : $x = 0$ and $x = 8/9$), the metal-support interaction and the open morphology of the bimetallic materials that exposes more active sites to facilitate the adsorption of hydroxyl anions and the electron transfer ($4\text{OH}^- \rightarrow \text{O}_2 + 2\text{H}_2\text{O} + 4\text{e}^-$). Based on the thermodynamic prediction of Equations (2) and (3) with $E^\circ(\text{ClO}^-/\text{Cl}^-) = 1.72 \text{ V}_{\text{RHE}}$, and $E^\circ(\text{O}_2/\text{OH}^-) = 1.23 \text{ V}_{\text{RHE}}$ (even though this does not necessarily reflect the reality because all the involved species are not present in the beginning of the experiments [57]), the onset

potential below 1.5 V_{RHE} suggests that only OER is occurring. However, it is possible that at a higher current density, ClOR could compete and reduce the OER's faradaic efficiency. Therefore, an electroanalytical investigation is required to clarify that. It is the aim of the next set of experiments.

3.4. Electrocatalytic Performance in Electrolysis Cell and Electroanalytical Quantification

We finally tested the synthesized materials in a single electrolysis cell in the absence and presence of a relevant amount of NaCl (as alkaline seawater [23–30,37]). Figure 7a shows the polarization curves recorded at the quasi-steady state scan rate of 0.005 V s^{−1}. Table S2 resumes the comparative performance of recently reported relevant electrocatalysts for the overall water splitting in an alkaline simulated seawater electrolyte where the metal loading is significantly high (1–16 mg cm^{−2} [25,29,32,44,62] vs. 0.4 mg cm^{−2} herein) in order to maintain satisfactory performance. Herein, the electrolysis starts at a cell voltage of about 1.6 V, which is 0.15 V more positive than the thermoneutral point of 1.45 V at 25 °C (never 1.23 V) that takes into account the entropy change during the water splitting [6,63,64]. The data of interest are gathered in Table 2. Except the material 1:1 where the performance at higher current decreases slightly, the general trend is up, and confirms the previous studies [23,61]. Given the half-cell performance of the material 1:1 for HER, a much lower cell voltage was expected for the whole seawater splitting. Such a discrepancy leading sometimes to an inversion of the trends between the half-cell (typically on small size electrode, herein 1 cm²) and the whole cell (5–25 cm², herein 8 cm²) is recurring in the literature [40,65]. There is a call in the research community to operate under more realistic conditions—e.g., employing gas diffusion electrode (GDE)—such as those employed herein as support (instead of glassy carbon of <1 cm²) before claiming any superior electrocatalysts to avoid any large gap in real electrolyzers [40]. Here, while the electrocatalyst synthesis and the catalytic ink preparation did not change between the two sets of experiments, the possible explanation is the change of the electrode–electrolyte interface induced by the scaling of the geometric surface area. This often leads to a drastic modification of the environment of the active sites. The 3:1 composition has the best performance in polarization curves was selected (with the monometallic materials) for durability tests and quantitative analysis of the reaction selectivity.

Table 2. Quantitative data from the electrolysis at different electrocatalysts (both at anode and cathode) for PANI-Ni:PANI-Co ratios of 1:0, 3:1, 1:1, 1:3, and 0:1 based on atomic ratio of Ni:Co after calcination. Required voltage to reach 80 mA (equivalent to 10 mA cm^{−2}).

Composition	1:0	3:1	1:1	1:3	0:1	Pt/Vulcan
1 M NaOH:U (V)	2.12	1.94	2.03	2.08	2.17	1.98
1 M NaOH + 1 M NaCl:U (V)	2.05	1.93	2.03	2.04	2.15	1.88
ΔU (mV)	70	10	0	40	20	10

Figure 7b shows the chronopotentiometry curves recorded at 100 mA where the bimetallic maintains a cell voltage below 2 V after 17 h of reaction. After the bulk electrolysis, we implemented an electroanalytical method of zero current potentiometry to better determine the equivalence point (as detailed in Section 2.5). Equivalent methods are reported with a simple titration or UV–vis spectrometry [24,27,37,39]. Figure 7c shows the typical behavior where the equivalence point corresponds to the maximum of dE/dV. The observed phenomenon (potential-volume) does not result from electrochemical reactions at the electrode–electrolyte interface, but from a redox reaction in solution leading to a modification of the chemical composition of the solution, hence the change of the Nernst potential. This approach is specific to titrations involving fast systems as herein since the potential at zero current is well-defined.

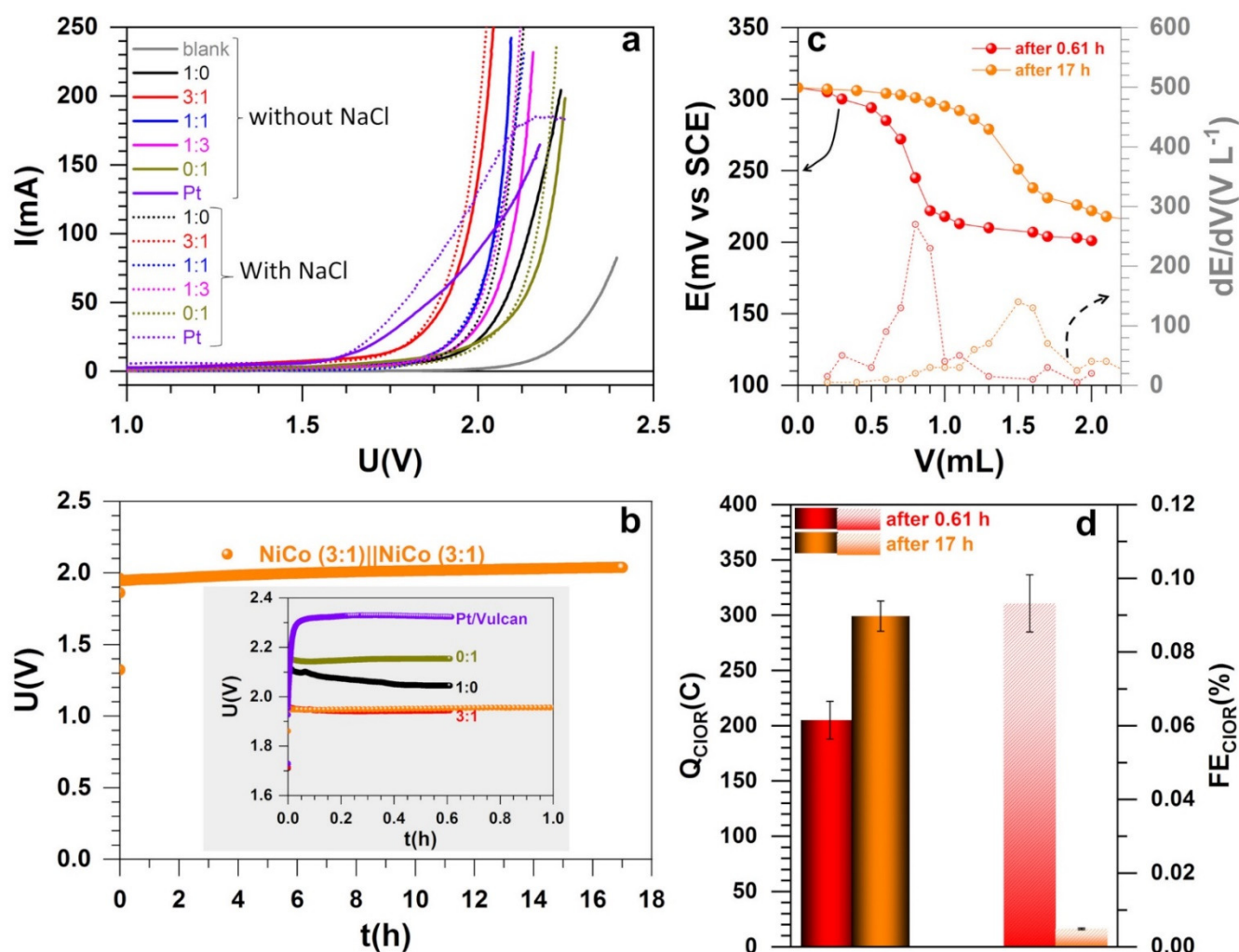
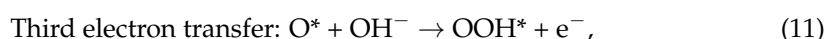
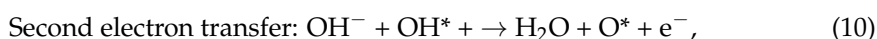
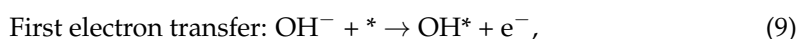


Figure 7. Two-electrode experiments: Water splitting realized at room temperature using the as-fabricated electrocatalysts (both at anode and cathode) through the ratio PANI-Ni:PANI-Co of 1:0, 3:1, 1:1, 1:3, and 0:1 based on atomic ratio of Ni:Co after calcination. (a) Polarization curves recorded at 0.005 V s^{-1} in 1 M NaOH in the absence (solid) and presence (dotted) of 1 M NaCl. (b) Chronopotentiometry curve recorded at 100 mA using the electrocatalyst corresponding to PANI-Ni:PANI-Co of 3:1. (c) Two-electrode potentiometry at zero current for the iodide titration (20 mL: electrolysis solution + HCl + KI) by thiosulphate (1 mM). (d) Quantified oxidized chloride species by the potentiometry assays in terms of charge (left y-axis) and faradaic efficiency (right y-axis). Pt/Vulcan refers to commercial electrocatalyst. The support (blank) was a carbon paper electrode of 2 cm high and 2 cm wide—i.e., 8 cm^2 for both external surface.

The number of moles of the thiosulphate for the three samples of 1:0, 3:1, and 1:0 after 0.61 h (2200 s) is $0.85 \pm 0.07 \text{ mmol}$. For the sample 3:1, after 17 h of reaction, $1.24 \pm 0.05 \text{ mmol}$ was obtained, which is significantly lower if one hypothesizes a linear increase according to Equation (2). Hence, for the three samples of 1:0, 3:1, and 1:0, after 0.61 h (2200 s), the electrical charge associated to one mole of electron during ClOR is $Q_{\text{ClOR}} = 205 \pm 17 \text{ mC}$ after considering the stoichiometry of the involved reactions as well as the electrolysis and titration conditions. For 17 h of electrolysis, the charge associated to ClOR is $Q_{\text{ClOR}} = 299 \pm 13 \text{ mC}$. According to the second law of Faraday, for one mole of electron ($Q = I \times \Delta t$), the total electrical charge is $Q_{\text{tot}} = 220 \text{ C}$ (0.61 h), and 6121.4 C (17 h). Hence the faradaic efficiency associated to ClOR is $\text{FE}_{\text{ClOR}} = Q_{\text{ClOR}}/Q_{\text{tot}} = 0.09 \pm 0.01\%$ after 0.61 h and nearly zero (0.0049 ± 0.0002) after 17 h, as shown in Figure 7d. In other words, there is no significant formation of chemical species from the oxidation of chloride ions. It means that the selectivity towards OER is 100% by considering the two possible pathways expressed by Equations (2) and (3). The present faradaic efficiency outperforms

the reported data of 87% [24], 95% [27], and 94% [37] among the most relevant quantified systems.

The possible mechanism for OER at the metal chalcogenides in this alkaline media is thus described by the four elementary steps below (Equations (9)–(12)) [10,36,66]. The first step has a Tafel slope of 118 mV dec^{−1} at 25 °C while the other ones have a Tafel slope of 40 mV dec^{−1} at 25 °C if one considers a symmetry coefficient of $\alpha = 0.5$. Given the experimental finding of Figure 6d and Figure S6b, the limiting step is the hydroxyl anions adsorption on the active site (*). The reduced Tafel slope for the bimetallic materials 3:1 means that this electrocatalyst provides the optimal synergy for the fast adsorption of OH[−] on the catalytic surface and the electron transfer.



4. Conclusions

In summary, we report novel electrocatalysts for the comparative study of water electrolysis in a simulated alkaline seawater electrolyte. A two-step method combining the oxidative aniline polymerization and the calcination at 900 °C under N₂ was implemented to obtain heterogeneous materials. The physical characterization (SEM, EDX, and XRD) shows that this strategy enables the formation of individual chalcogenides of nickel (NiS_x, $x = 0, 2/3, 8/9$, and $4/3$) and cobalt (CoS_x, $x = 0$ and $8/9$) onto a carbon-nitrogen-sulfur nanostructured network. Half-cell electrocatalytic measurements for HER and OER show that the presence of NaCl has no impact negative on the kinetics. The potential required to achieve the metric current densities of $j = 10$, and 100 mA cm^{-2} for OER in the simulated alkaline seawater at the bimetallic electrode is 1.60, and 1.63 V vs. RHE, respectively. This high performance was maintained when the electrode materials were tested in a single compartment electrolysis experiments. The electrolysis starts at a cell voltage of 1.6 V, close to the theoretical expectation of 1.45 V at 25 °C. Stability tests at 100 mA have substantiated the good stability of the bimetallic with only 50 mV voltage change after 17 h. Quantitative analysis revealed that the faradaic efficiency associated to the oxidation of chloride ions is less than 0.1%, that is, nearly 100% efficiency towards OER. The present faradaic efficiency outperforms the data of 87–95% from the literature. The origin of the boosted electrocatalytic performance and selectivity results from the cooperative action of both chalcogenides of nickel (NiS_x, $x = 0, 2/3, 8/9$, and $4/3$) and cobalt (CoS_x: $x = 0$ and $x = 8/9$), the metal-support interaction and the open morphology of the bimetallic materials that exposes more active sites to facilitate the reactants adsorption and the electron transfer. The results obtained herein contribute towards the engineering of novel and Pt-, Ru-, and Ir-free electrocatalysts for the seawater electrolysis to produce H₂.

Supplementary Materials: The following are available online, Figure S1: EDX maps of the as-synthesized monometallic electrocatalysts for PANI-Ni:PANI-Co ratio of 1:0 based on atomic ratio of Ni:Co after calcination, Figure S2: EDX maps of the as-synthesized monometallic electrocatalysts for PANI-Ni:PANI-Co ratio of 0:1 based on atomic ratio of Ni:Co after calcination, Figure S3: EDX maps of the as-synthesized bimetallic electrocatalysts for PANI-Ni:PANI-Co ratio of 3:1 based on atomic ratio of Ni:Co after calcination, Figure S4: EDX maps of the as-synthesized bimetallic electrocatalysts for PANI-Ni:PANI-Co ratio of 1:1 based on atomic ratio of Ni:Co after calcination, Figure S5: EDX maps of the as-synthesized bimetallic electrocatalysts for PANI-Ni:PANI-Co ratio of 1:3 based on atomic ratio of Ni:Co after calcination, Figure S6: Tafel plots of HER OER from LSV at 0.005 V s^{-1} in 1 M NaOH + 1 M NaCl at the commercial electrocatalyst Pt/Vulcan; Table S1: Comparative performance of recently reported relevant electrocatalysts for OER in alkaline simulated seawater electrolyte; Table S2: Comparative performance of recently reported relevant electrocatalysts for the overall water splitting in an alkaline simulated seawater electrolyte.

Author Contributions: Conceptualization, Y.H.; Formal analysis, P.H., M.-A.L., N.M., J.C., S.T. and Y.H.; Investigation, M.-A.L., P.H., J.C. and Y.H.; Methodology, M.-A.L., N.M., J.C., D.C., S.T. and Y.H.; Project administration, Y.H.; Resources, J. C, S.T., D.C. and Y.H.; Supervision, Y.H.; Validation, J.C., S.T., D.C. and Y.H.; Writing—original draft, Y.H.; Writing—review and editing, P.H., M.-A.L., J.C., S.T. and D.C. All authors have read and agreed to the published version of the manuscript.

Funding: This work was partially funded by the CNRS Energy unit through the project PEPS21-CALEX4H2. The APC was funded by *Molecules* MDPI.

Institutional Review Board Statement: Not applicable.

Informed Consent Statement: Not applicable.

Data Availability Statement: Not applicable.

Acknowledgments: We thank Didier Cot and Bertrand Rebiere from IEM Montpellier for assistance during SEM and EDX measurements.

Conflicts of Interest: The authors declare no conflict of interest.

Sample Availability: Not applicable.

References

- Hacker, V.; Mitsushima, S. *Fuel Cells and Hydrogen: From Fundamentals to Applied Research*; Elsevier: Amsterdam, The Netherlands, 2018.
- Zou, X.; Zhang, Y. Noble metal-free hydrogen evolution catalysts for water splitting. *Chem. Soc. Rev.* **2015**, *44*, 5148–5180. [\[CrossRef\]](#)
- Bossel, U. Does a hydrogen economy make sense? *Proc. IEEE* **2006**, *94*, 1826–1837. [\[CrossRef\]](#)
- Klingenhof, M.; Hauke, P.; Brückner, S.; Dresch, S.; Wolf, E.; Nong, H.N.; Spöri, C.; Merzdorf, T.; Bernsmeier, D.; Teschner, D.; et al. Modular design of highly active unitized reversible fuel cell electrocatalysts. *ACS Energy Lett.* **2020**, *6*, 177–183. [\[CrossRef\]](#)
- Dresch, S.; Luo, F.; Schmack, R.; Kühl, S.; Gliech, M.; Strasser, P. An efficient bifunctional two-component catalyst for oxygen reduction and oxygen evolution in reversible fuel cells, electrolyzers and rechargeable air electrodes. *Energy Environ. Sci.* **2016**, *9*, 2020–2024. [\[CrossRef\]](#)
- Mamaca, N.; Mayousse, E.; Arrii-Clacens, S.; Napporn, T.; Servat, K.; Guillet, N.; Kokoh, K. Electrochemical activity of ruthenium and iridium based catalysts for oxygen evolution reaction. *Appl. Catal. B Environ.* **2012**, *111–112*, 376–380. [\[CrossRef\]](#)
- Roger, I.; Shipman, M.A.; Symes, M. Earth-abundant catalysts for electrochemical and photoelectrochemical water splitting. *Nat. Rev. Chem.* **2017**, *1*, 3. [\[CrossRef\]](#)
- Ali, A.; Shen, P.K. Recent progress in graphene-based nanostructured electrocatalysts for overall water splitting. *Electrochem. Energy Rev.* **2020**, *3*, 370–394. [\[CrossRef\]](#)
- Yu, C.; Xu, F.; Luo, L.; Abbo, H.S.; Titinchi, S.J.; Shen, P.K.; Tsiakaras, P.; Yin, S. Bimetallic Ni-Co phosphide nanosheets self-supported on nickel foam as high-performance electrocatalyst for hydrogen evolution reaction. *Electrochim. Acta* **2019**, *317*, 191–198. [\[CrossRef\]](#)
- Yu, C.; Lu, J.; Luo, L.; Xu, F.; Shen, P.K.; Tsiakaras, P.; Yin, S. Bifunctional catalysts for overall water splitting: CoNi oxyhydroxide nanosheets electrodeposited on titanium sheets. *Electrochim. Acta* **2019**, *301*, 449–457. [\[CrossRef\]](#)
- Koshikawa, H.; Murase, H.; Hayashi, T.; Nakajima, K.; Mashiko, H.; Shiraishi, S.; Tsuji, Y. Single nanometer-sized NiFe-layered double hydroxides as anode catalyst in anion exchange membrane water electrolysis cell with energy conversion efficiency of 74.7% at 1.0 A cm⁻². *ACS Catal.* **2020**, *10*, 1886–1893. [\[CrossRef\]](#)
- Yao, J.; Bai, L.; Ma, X.; Zhang, M.; Li, L.; Zhou, G.; Gao, H. Bimetal networked nanosheets CoNi₃-xS₂ as an efficient electrocatalyst for hydrogen evolution. *ChemCatChem* **2020**, *12*, 609–614. [\[CrossRef\]](#)
- Li, J.; Chu, D.; Dong, H.; Baker, D.R.; Jiang, R. Boosted oxygen evolution reactivity by igniting double exchange interaction in spinel oxides. *J. Am. Chem. Soc.* **2019**, *142*, 50–54. [\[CrossRef\]](#) [\[PubMed\]](#)
- Suryawanshi, M.P.; Ghorpade, U.V.; Shin, S.W.; Suryawanshi, U.P.; Jo, E.; Kim, J.H. Hierarchically coupled Ni:FeOOH nanosheets on 3D N-doped graphite foam as self-supported electrocatalysts for efficient and durable water oxidation. *ACS Catal.* **2019**, *9*, 5025–5034. [\[CrossRef\]](#)
- Gorlin, M.; Chernev, P.; Paciok, P.; Tai, C.-W.; De Araujo, J.F.; Reier, T.; Heggen, M.; Dunin-Borkowski, R.; Strasser, P.; Dau, H. Formation of unexpectedly active Ni–Fe oxygen evolution electrocatalysts by physically mixing Ni and Fe oxyhydroxides. *Chem. Commun.* **2018**, *55*, 818–821. [\[CrossRef\]](#) [\[PubMed\]](#)
- Nsanzimana, J.M.V.; Peng, Y.; Xu, Y.Y.; Thia, L.; Wang, C.; Xia, B.Y.; Wang, X. An efficient and earth-abundant oxygen-evolving electrocatalyst based on amorphous metal borides. *Adv. Energy Mater.* **2017**, *8*, 1701475. [\[CrossRef\]](#)
- Webber, M. The water intensity of the transitional hydrogen economy. *Environ. Res. Lett.* **2007**, *2*, 034007. [\[CrossRef\]](#)
- Beswick, R.R.; Oliveira, A.M.; Yan, Y. Does the green hydrogen economy have a water problem? *ACS Energy Lett.* **2021**, *6*, 3167–3169. [\[CrossRef\]](#)

19. Khan, M.A.; Al-Attas, T.; Roy, S.; Rahman, M.M.; Ghaffour, N.; Thangadurai, V.; Larter, S.; Hu, J.; Ajayan, P.M.; Kibria, G. Seawater electrolysis for hydrogen production: A solution looking for a problem? *Energy Environ. Sci.* **2021**, *14*, 4831–4839. [\[CrossRef\]](#)
20. Hausmann, J.N.; Schlögl, R.; Menezes, P.W.; Driess, M. Is direct seawater splitting economically meaningful? *Energy Environ. Sci.* **2021**, *14*, 3679–3685. [\[CrossRef\]](#)
21. Dresp, S.; Dionigi, F.; Klingenhof, M.; Strasser, P. Direct electrolytic splitting of seawater: Opportunities and challenges. *ACS Energy Lett.* **2019**, *4*, 933–942. [\[CrossRef\]](#)
22. Greenlee, L.F.; Lawler, D.F.; Freeman, B.D.; Marrot, B.; Moulin, P. Reverse osmosis desalination: Water sources, technology, and today's challenges. *Water Res.* **2009**, *43*, 2317–2348. [\[CrossRef\]](#)
23. Dresp, S.; Dionigi, F.; Loos, S.; De Araujo, J.F.; Spoeri, C.; Gliech, M.; Dau, H.; Strasser, P. Direct electrolytic splitting of seawater: Activity, selectivity, degradation, and recovery studied from the molecular catalyst structure to the electrolyzer cell level. *Adv. Energy Mater.* **2018**, *8*, 1800338. [\[CrossRef\]](#)
24. Abe, H.; Murakami, A.; Tsunekawa, S.; Okada, T.; Wakabayashi, T.; Yoshida, M.; Nakayama, M. Selective catalyst for oxygen evolution in neutral brine electrolysis: An oxygen-deficient manganese oxide film. *ACS Catal.* **2021**, *11*, 6390–6397. [\[CrossRef\]](#)
25. Dresp, S.; Thanh, T.N.; Klingenhof, M.; Bruckner, S.; Hauke, P.; Strasser, P. Efficient direct seawater electrolyzers using selective alkaline NiFe-LDH as OER catalyst in asymmetric electrolyte feeds. *Energy Environ. Sci.* **2020**, *13*, 1725–1729. [\[CrossRef\]](#)
26. Dresp, S.; Dionigi, F.; Klingenhof, M.; Merzdorf, T.; Schmies, H.; Drnec, J.; Poulain, A.; Strasser, P. Molecular understanding of the impact of saline contaminants and alkaline pH on NiFe layered double hydroxide oxygen evolution catalysts. *ACS Catal.* **2021**, *11*, 6800–6809. [\[CrossRef\]](#)
27. Dionigi, F.; Reier, T.; Pawolek, Z.; Gliech, M.; Strasser, P. Design criteria, operating conditions, and nickel-iron hydroxide catalyst materials for selective seawater electrolysis. *ChemSusChem* **2016**, *9*, 962–972. [\[CrossRef\]](#) [\[PubMed\]](#)
28. Vos, J.G.; Wezendonk, T.A.; Jeremiasse, A.W.; Koper, M.T.M. MnOx/IrOx as selective oxygen evolution electrocatalyst in acidic chloride solution. *J. Am. Chem. Soc.* **2018**, *140*, 10270–10281. [\[CrossRef\]](#) [\[PubMed\]](#)
29. Park, Y.S.; Lee, J.; Jang, M.J.; Yang, J.; Jeong, J.; Park, J.; Kim, Y.; Seo, M.H.; Chen, Z.; Choi, S.M. High-performance anion exchange membrane alkaline seawater electrolysis. *J. Mater. Chem. A* **2021**, *9*, 9586–9592. [\[CrossRef\]](#)
30. Gupta, S.; Forster, M.; Yadav, A.; Cowan, A.J.; Patel, N.; Patel, M. Highly efficient and selective metal oxy-boride electrocatalysts for oxygen evolution from alkali and saline solutions. *ACS Appl. Energy Mater.* **2020**, *3*, 7619–7628. [\[CrossRef\]](#)
31. Li, P.; Wang, S.; Samo, I.A.; Zhang, X.; Wang, Z.; Wang, C.; Li, Y.; Du, Y.; Zhong, Y.; Cheng, C.; et al. Common-ion effect triggered highly sustained seawater electrolysis with additional NaCl production. *Research* **2020**, *2020*, 2872141. [\[CrossRef\]](#)
32. Kuang, Y.; Kenney, M.J.; Meng, Y.; Hung, W.-H.; Liu, Y.; Huang, J.E.; Prasanna, R.; Li, P.; Li, Y.; Wang, L.; et al. Solar-driven, highly sustained splitting of seawater into hydrogen and oxygen fuels. *Proc. Natl. Acad. Sci. USA* **2019**, *116*, 6624–6629. [\[CrossRef\]](#)
33. Song, H.J.; Yoon, H.; Ju, B.; Lee, D.-Y.; Kim, D.-W. Electrocatalytic selective oxygen evolution of carbon-coated Na₂Co_{1-x}Fe_xP₂O₇ nanoparticles for alkaline seawater electrolysis. *ACS Catal.* **2019**, *10*, 702–709. [\[CrossRef\]](#)
34. Liu, G.; Xu, Y.; Yang, T.; Jiang, L. Recent advances in electrocatalysts for seawater splitting. *Nano Mater. Sci.* **2020**. [\[CrossRef\]](#)
35. Roberge, P.R. *Corrosion Engineering: Principles and Practice*, 1st ed.; The McGraw-Hill Companies, Inc.: New York, NY, USA, 2008.
36. Stamenkovic, V.R.; Strmcnik, D.; Lopes, P.; Markovic, V.R. Energy and fuels from electrochemical interfaces. *Nat. Mater.* **2016**, *16*, 57–69. [\[CrossRef\]](#) [\[PubMed\]](#)
37. Lu, J.; Li, C.; Wang, H.; Ji, S.; Wang, X.; Wang, R. How to get to best oxygen evolution behavior from the electrolysis practice of the seawater. *Int. J. Hydrogen Energy* **2021**, *46*, 12936–12943. [\[CrossRef\]](#)
38. Dresp, S.; Strasser, P. 5-Electro-catalysts for oxygen electrodes in seawater electrolyzers (OER) and reversible electrolyzers (OER/ORR). In *Metal Oxide-Based Nanostructured Electrocatalysts for Fuel Cells, Electrolyzers, and Metal-Air Batteries*; Napporn, T.W., Holade, Y., Eds.; Elsevier: Amsterdam, The Netherlands, 2021; pp. 83–103.
39. Amikam, G.; Nativ, P.; Gendel, Y. Chlorine-free alkaline seawater electrolysis for hydrogen production. *Int. J. Hydrogen Energy* **2018**, *43*, 6504–6514. [\[CrossRef\]](#)
40. Siegmund, D.; Metz, S.; Peinecke, V.; Warner, T.E.; Cremers, C.; Grevé, A.; Smolinka, T.; Segets, D.; Apfel, U.-P. Crossing the valley of death: From fundamental to applied research in electrolysis. *JACS Au* **2021**, *1*, 527–535. [\[CrossRef\]](#)
41. Djara, R.; Masquelez, N.; Lacour, M.-A.; Merzouki, A.; Cambedouzou, J.; Cornu, D.; Tingry, S.; Holade, Y. Self-supported electrocatalysts derived from nickel-cobalt modified polyaniline polymer for H₂-evolution and O₂-evolution reactions. *ChemCatChem* **2020**, *12*, 5789–5796. [\[CrossRef\]](#)
42. Djara, R.; Holade, Y.; Merzouki, A.; Lacour, M.-A.; Masquelez, N.; Flaud, V.; Cot, D.; Rebiere, B.; Van Der Lee, A.; Cambedouzou, J.; et al. Nanostructured carbon-nitrogen-sulfur-nickel networks derived from polyaniline as bifunctional catalysts for water splitting. *Front. Chem.* **2020**, *8*, 385. [\[CrossRef\]](#)
43. Djara, R.; Lacour, M.-A.; Merzouki, A.; Cambedouzou, J.; Cornu, D.; Tingry, S.; Holade, Y. Iridium and ruthenium modified polyaniline polymer leads to nanostructured electrocatalysts with high performance regarding water splitting. *Polymers* **2021**, *13*, 190. [\[CrossRef\]](#) [\[PubMed\]](#)
44. Yu, L.; Wu, L.; McElhenny, B.; Song, S.; Luo, D.; Zhang, F.; Yu, Y.; Chen, S.; Ren, Z. Ultrafast room-temperature synthesis of porous S-doped Ni/Fe (oxy)hydroxide electrodes for oxygen evolution catalysis in seawater splitting. *Energy Environ. Sci.* **2020**, *13*, 3439–3446. [\[CrossRef\]](#)
45. Lubentsov, B.; Timofeeva, O.; Khidekel, M. Conducting polymer interaction with gaseous substances II. PANI-H₂O, PANI-NH₃. *Synth. Met.* **1991**, *45*, 235–240. [\[CrossRef\]](#)

46. Gomes, E.C.; Oliveira, M.A.S. Chemical polymerization of aniline in hydrochloric acid (HCl) and formic acid (HCOOH) media. Differences between the two synthesized polyanilines. *Am. J. Polym. Sci.* **2012**, *2*, 5–13. [\[CrossRef\]](#)
47. Wang, X.; Liu, D.; Deng, J.; Duan, X.; Guo, J.; Liu, P. Improving cyclic stability of polyaniline by thermal crosslinking as electrode material for supercapacitors. *RSC Adv.* **2015**, *5*, 78545–78552. [\[CrossRef\]](#)
48. Shah, A.-U.A.; Kamran, M.; Bilal, S.; Ullah, R. Cost effective chemical oxidative synthesis of soluble and electroactive polyaniline salt and its application as anticorrosive agent for steel. *Materials* **2019**, *12*, 1527. [\[CrossRef\]](#)
49. Quílez-Bermejo, J.; Morallón, E.; Cazorla-Amorós, D. Polyaniline-derived N-doped ordered mesoporous carbon thin films: Efficient catalysts towards oxygen reduction reaction. *Polymers* **2020**, *12*, 2382. [\[CrossRef\]](#)
50. Xiao, F.; Chen, Z.; Wu, H.; Wang, Y.; Cao, E.; Lu, X.; Wu, Y.; Ren, Z. Phytic acid-guided ultra-thin N, P co-doped carbon coated carbon nanotubes for efficient all-pH electrocatalytic hydrogen evolution. *Nanoscale* **2019**, *11*, 23027–23034. [\[CrossRef\]](#)
51. Xiong, Y.; Wang, Y.; Jiang, H.; Yuan, S. MWCNT decorated rich N-doped porous carbon with tunable porosity for CO₂ capture. *Molecules* **2021**, *26*, 3451. [\[CrossRef\]](#)
52. Mahmood, A.; Xie, N.; Zhao, B.; Zhong, L.; Zhang, Y.; Niu, L. Optimizing surface N-doping of Fe-N-C catalysts derived from Fe/melamine-decorated polyaniline for oxygen reduction electrocatalysis. *Adv. Mater. Interfaces* **2021**, *8*, 2100197. [\[CrossRef\]](#)
53. Dong, Y.; Zhou, M.; Tu, W.; Zhu, E.; Chen, Y.; Zhao, Y.; Liao, S.; Huang, Y.; Chen, Q.; Li, Y. Hollow Loofah-like N, O-Co-doped carbon tube for electrocatalysis of oxygen reduction. *Adv. Funct. Mater.* **2019**, *29*, 1900015. [\[CrossRef\]](#)
54. Xiang, X.; Li, X.; Huang, Z.; Gao, T.; Yuan, H.; Xiao, D. Sphere-and-flake-structured Cu, N Co-doped carbon catalyst designed by a template-free method for robust oxygen reduction reaction. *ChemElectroChem* **2019**, *6*, 1078–1087. [\[CrossRef\]](#)
55. Wagner, R.S.; Ellis, W.C. Vapor-liquid-solid mechanism of single crystal growth. *Appl. Phys. Lett.* **1964**, *4*, 89–90. [\[CrossRef\]](#)
56. Dou, S.; Tao, L.; Huo, J.; Wang, S.; Dai, L. Etched and doped Co₉S₈/graphene hybrid for oxygen electrocatalysis. *Energy Environ. Sci.* **2016**, *9*, 1320–1326. [\[CrossRef\]](#)
57. Li, D.; Batchelor-McAuley, C.; Compton, R.G. Some thoughts about reporting the electrocatalytic performance of nanomaterials. *Appl. Mater. Today* **2020**, *18*, 100404. [\[CrossRef\]](#)
58. Bard, A.J.; Faulkner, L.R. *Electrochemical Methods: Fundamentals and Applications*, 2nd ed.; John Wiley and Sons, Inc.: Hoboken, NJ, USA, 2001; p. 850.
59. Yu, L.; Wu, L.; Song, S.; McElhenny, B.; Zhang, F.; Chen, S.; Ren, Z. Hydrogen generation from seawater electrolysis over a sandwich-like NiCoN/NiCoN/NiCoN microsheet array catalyst. *ACS Energy Lett.* **2020**, *5*, 2681–2689. [\[CrossRef\]](#)
60. Zheng, W.; Liu, M.; Lee, L.Y.S. Best Practices in using foam-type electrodes for electrocatalytic performance benchmark. *ACS Energy Lett.* **2020**, *5*, 3260–3264. [\[CrossRef\]](#)
61. Jadhav, A.R.; Kumar, A.; Lee, J.; Yang, T.; Na, S.; Lee, J.; Luo, Y.; Liu, X.; Hwang, Y.; Liu, Y.; et al. Stable complete seawater electrolysis by using interfacial chloride ion blocking layer on catalyst surface. *J. Mater. Chem. A* **2020**, *8*, 24501–24514. [\[CrossRef\]](#)
62. Yu, L.; Zhu, Q.; Song, S.; McElhenny, B.; Wang, D.; Wu, C.; Qin, Z.; Bao, J.; Yu, Y.; Chen, S.; et al. Non-noble metal-nitride based electrocatalysts for high-performance alkaline seawater electrolysis. *Nat. Commun.* **2019**, *10*, 5106. [\[CrossRef\]](#)
63. Millet, P.; Mbemba, N.; Grigoriev, S.; Fateev, V.; Aukauloo, A.; Etiévant, C. Electrochemical performances of PEM water electrolysis cells and perspectives. *Int. J. Hydrogen Energy* **2011**, *36*, 4134–4142. [\[CrossRef\]](#)
64. Nguyen, M.T.D.; Ranjbari, A.; Catala, L.; Brisset, F.; Millet, P.; Aukauloo, A. Implementing molecular catalysts for hydrogen production in proton exchange membrane water electrolyzers. *Coord. Chem. Rev.* **2012**, *256*, 2435–2444. [\[CrossRef\]](#)
65. Xu, D.; Stevens, M.B.; Cosby, M.; Oener, S.Z.; Smith, A.M.; Enman, L.J.; Ayers, K.E.; Capuano, C.B.; Renner, J.; Danilovic, N.; et al. Earth-abundant oxygen electrocatalysts for alkaline anion-exchange-membrane water electrolysis: Effects of catalyst conductivity and comparison with performance in three-electrode cells. *ACS Catal.* **2018**, *9*, 7–15. [\[CrossRef\]](#)
66. Fan, K.; Zou, H.; Lu, Y.; Chen, H.; Li, F.; Liu, J.; Sun, L.; Tong, L.; Toney, M.F.; Sui, M.; et al. Direct observation of structural evolution of metal chalcogenide in electrocatalytic water oxidation. *ACS Nano* **2018**, *12*, 12369–12379. [\[CrossRef\]](#) [\[PubMed\]](#)