

# Categorization of vocal and nonvocal stimuli in Guinea baboons (Papio papio)

Fatima-ezzahra Ennaji, Pascal Belin, Joël Fagot

# ► To cite this version:

Fatima-ezzahra Ennaji, Pascal Belin, Joël Fagot. Categorization of vocal and nonvocal stimuli in Guinea baboons (Papio papio). American Journal of Primatology, In press, 10.1002/ajp.23387 . hal-03661496

# HAL Id: hal-03661496 https://hal.science/hal-03661496

Submitted on 6 May 2022

**HAL** is a multi-disciplinary open access archive for the deposit and dissemination of scientific research documents, whether they are published or not. The documents may come from teaching and research institutions in France or abroad, or from public or private research centers. L'archive ouverte pluridisciplinaire **HAL**, est destinée au dépôt et à la diffusion de documents scientifiques de niveau recherche, publiés ou non, émanant des établissements d'enseignement et de recherche français ou étrangers, des laboratoires publics ou privés.

1	Categorization of vocal and non-vocal stimuli in Guinea baboons (Papio papio)
2	
3	Fatima-Ezzahra Ennaji <sup>1,2</sup> , Joël Fagot <sup>2,3</sup> and Pascal Belin <sup>1,3</sup>
4	<sup>1</sup> La Timone Neuroscience Institute, CNRS and Aix-Marseille University, Marseille, France
5	<sup>2</sup> Laboratory of Cognitive Psychology, CNRS and Aix-Marseille University, Marseille, France
6	<sup>3</sup> Station de Primatologie-Celphedia, CNRS UAR846, 13790 Rousset, France
7	
8	
9	Corresponding author
10	Joël Fagot, Laboratoire de Psychologie Cognitive, CNRS UMR 7290 / Aix-Marseille
11	Université 3 Place Victor Hugo, Bât. 9, Case D, 13331 Marseille cedex 1.
12	E-mail : joel.fagot@univ-amu.fr
13	
14	
15	
16	
17	
18	
19	
20	
21	
22	
23	
24	
25	
26	
27	

#### 28 Abstract

Categorization of vocal sounds apart from other sounds is one of the key abilities in human 29 voice processing, but whether this ability is present in other animals, particularly non-human 30 31 primates, remains unclear. In the present study, 25 socially-housed Guinea baboons (Papio papio) were tested on a vocal/non-vocal categorization task using Go/Nogo paradigm 32 implemented on freely accessible automated learning devices. Three individuals from the 33 34 group successfully learned to sort Grunt vocalizations from non-vocal sounds, and they generalized to new stimuli from the two categories, indicating that some baboons have the 35 ability to develop open-ended categories in the auditory domain. Contrary to our hypothesis 36 37 based on the human literature, these monkeys learned the non-vocal category faster than the Grunt category. Moreover, they failed to generalize their classification to new classes of 38 conspecific vocalizations (Wahoo, bark, Yak, and copulation calls), and they categorized 39 human vocalizations in the non-vocal category, suggesting that they had failed to represent 40 the task as a vocal vs non vocal categorization problem. Thus, our results do not confirm the 41 42 existence of a separate perceptual category for conspecific vocalizations in baboons. Interestingly, the three successful baboons are the youngest of the group, with less training in 43 visual tasks, which supports previous reports of age and learning history as crucial factors in 44 45 auditory laboratory experiments.

Key words: categorization, voice perception, conspecific vocalizations, non-human primate,behavior.

- 48
- 49
- 50
- 51
- 52

#### 53 Introduction

Vocal perception is a key component of primate communication. Because primates use 54 vocalizations in their social environment and during social interactions, it is crucial that they 55 56 accurately analyze and process the available vocal information. As proposed by a neurocognitive model of human voice perception (Belin et al., 2004), a basic building block 57 of vocal perception is the ability to differentiate conspecific vocalizations (CVs) from other 58 59 stimuli, i.e., the recognition that a given sound is emitted by the vocal tract of another individual of the same species. Additional neural processes then interact to extract different 60 types of information contained in CVs, such as age, sex, identity, and affective state. 61 62 Preexisting cognitive abilities and neural mechanisms involved in differentiating vocal and non-vocal sounds as well as extracting relevant information in CVs have likely emerged in all 63 primates, as we can extract various information even when speech is not available (e.g., 64 identity: Latinus & Belin, 2011; gender: Mullennix et al., 1995), like non-human primates do 65 while processing CVs. Thus, a crucial question arises about voice processing, does it involve 66 67 specialized mechanisms not used for other non-vocal sounds from the environment and are these mechanisms similar in both human and non-human primates? 68

Several neuroimaging studies revealed evidence for cortical mechanisms were activated by 69 70 vocal stimuli more than by other non-vocal stimuli. In humans, neural correlates of voice perception were found along the superior bank of the Superior Temporal Sulcus (STS) located 71 in the auditory cortex (Belin et al., 2000, 2002). Other cortical areas were also reported to be 72 highly sensitive to vocalizations in non-human primates such as in macaque monkeys in the 73 anterior temporal lobe (Bodin et al., 2021; Petkov et al., 2008). These findings suggest the 74 75 existence of voice selective areas actively involved in processing and extracting information carried by CVs. 76

This neural sensitivity to CVs is revealed in humans by a behavioral advantage for 77 categorizing or detecting voice stimuli, in comparison to other non-vocal sounds. For 78 instance, Agus, Suied, Thorpe and Pressnitzer (2011) found that the processing of vocal 79 stimuli was faster and more accurate in a Go/Nogo recognition task, compared to a range of 80 musical sounds. Likewise, vocal stimuli are detected fastest (as fast as 4 ms) compared to 81 instrument sounds (Agus et al., 2011; Suied et al., 2014). In one electrophysiological study, 82 83 Levy, Granot, Bentin (2001) reported a voice-specific response linked with greater processing specificity for human voices compared with musical instruments at around 320ms after onset. 84 The above studies, and others, altogether suggest that voice stimuli are processed differently 85 86 from other acoustic stimuli (Charest et al., 2009; Levy et al., 2001).

To further investigate the behavioral mechanisms of voice processing and their evolution, we asked whether non-human primates would show evidence of a separate perceptual representation for CVs, as indicated by their ability to be trained to categorize CVs apart from non-vocal sounds. To our knowledge, there is no behavioral evidence that monkeys possess this ability. This study attempts to fill this gap and investigate a core function of voice processing: categorization of CVs and non-vocal sounds.

Here, we chose the Guinea baboon (Papio papio) as a study model. Our choice of the Guinea 93 baboons is supported by the recent demonstration that their vocal productions system shares 94 95 anatomical (e.g., tongue anatomy) and functional traits (e.g., production of vowel-like sound; Boë et al., 2017) with that of humans, and that these animals also exhibit some of the key 96 cognitive components of vocal processing. Indeed, several playback studies demonstrated 97 their capacity to extract valuable information in their CVs. Engh, Hoffmeier, Cheney and 98 99 Seyfarth (2006) for instance reported that female baboons responded more to the playback of a dominant female's threat-grunt in case of recent threatening than when the same female had 100 recently groomed them, suggesting that these baboons have interpreted the threat-grunts based 101

on prior social interactions, and more importantly took into account the signaler's identity 102 when processing these vocalizations (Engh et al., 2006). Similarly, the response to the 103 playback of reconciliatory grunts is stronger in baboons when the receiver had a recent 104 105 agonistic interaction with the emitter, in comparison to controls, suggesting that they are capable of distinguishing different identities based on their grunts and remembering their 106 107 recent aggressive interactions (Owren et al., 1997). Together, these findings make the Guinea baboon an interesting model for the study of voice perception emergence, and a perfect 108 109 subject in a study on vocal and non-vocal categorization.

110 In the present study, we trained 25 Guinea baboons to discriminate vocal from non-vocal 111 sounds in a Go/Nogo task. First, we presented a set of baboon's vocalizations (Grunts) and non-vocal auditory stimuli. We then assessed post-training performance in generalization 112 trials using novel exemplars of the two categories. Second, we presented a larger vocal 113 category using four new classes of baboon's vocalizations previously described in this species 114 (Kemp et al., 2018): barks, yaks, wahoo, and copulation calls and new exemplars of non-115 116 vocal auditory stimuli. We predicted that the baboons would succeed in the first categorization task and would generalize to novel auditory stimuli. Considering the ecological 117 118 relevance of the grunts, we expected that the baboons would express faster learning and 119 greater categorization performance for the vocal than for the non-vocal category. We also predicted that the baboons would accurately categorize the four new classes of CVs in the 120 vocal category, similar to the grunt vocalization. We further inspected their performance in 121 case of human voices from both sexes at different ages (e.g., female laughter, male adult cry, 122 infant cry). Finally, we examined baboon's performance when white noise is added to the 123 124 vocal and non-vocal stimuli. This second experiment aimed to establish psychometric functions for both categories, depending on the amount of noise added to the vocal and non-125 126 vocal stimuli. With a similar procedure, Heimbauer, Beran and Owren (2021) reported that a

female language-trained chimpanzee had similar performance pattern to that of human participants in a speech identification task, using noise-vocoded words (i.e., these stimuli were made from noise bands modeled on the frequency and amplitude of natural speech). They suggested that this chimpanzee might have used comparable strategies to identify speech words and relied on the same cues as humans (Heimbauer et al., 2021). If voice stimuli have a special status in our study on baboons, then we expect that baboons will perform better in noise for the vocal than for the non-vocal category.

# 134 Methods and results

# 135 Experiment 1

Experiment 1 aimed to test the ability of baboons to categorize CVs apart from non-vocal sounds using the Go/Nogo task. It further investigated how baboons generalized their performance when novel stimuli were introduced in the task. The first part of the experiment focused on one type of CVs: the grunt. The second part explored a larger set of CVs from the baboons' vocal repertoire. And the third part examined categorization performance in case of human voices.

### 142 Material and methods

#### 143 Subjects

The subjects were 25 Guinea baboons (*Papio papio*) between 3 and 24 years old. They were housed in two social groups in the CNRS (Centre national de la recherche scientifique) primate center CNRS, UAR846, Rousset, France. The first group comprised two adult males and three adult females and the second of six males and thirteen females. Both groups were housed in an outdoor enclosure connected to indoor housing used primarily at night and during feeding hours. Baboons were fed daily at 5pm (fruits, vegetables, and monkey chows), and water was provided ad libitum within each enclosure. Subjects were a year older duringthe second and third parts of experiment 1.

## 152 Ethics statement

This research was carried out in accordance with European Union and French ethical
standards and received approval from the French Ministère de l'Education Nationale et de la
Recherche (approval no. APAFIS-2717-2015111708173794-V3).

156

# 157 Data availability statement

The data that support the findings of this study are openly available in Open Science Framework
depository at http://doi.org/10.17605/OSF.IO/DZEF4

160

#### 161 Apparatus

The study was conducted using a total of 14 operant conditioning test systems, called 162 automated learning devices for monkeys (ALDM) which have been described in detail in 163 (Fagot & Paleressompoulle, 2009). Each test system comprised a touch screen for stimulus 164 presentation, a food dispenser for reward delivery, two speakers for auditory stimulus 165 delivery, and a RFID equipment for an automatic identification of the animals once they enter 166 a test system. The larger group of baboons had free access to 10 ALDM test systems installed 167 168 within two trailers connected to the enclosure where the baboons live. The smaller group had access to 4 ALDM test systems, installed within another trailer connected to the baboons' 169 170 enclosure.

171 Each time a baboon enters an ALDM test system, they are automatically identified by the172 RFID microchips implanted in its arms. The computer then gets information on that subject

173 from a server device controlling all the ALDM test systems, to resume the task where the 174 subject left its previous trial even if on another system. This procedure allows free-self testing 175 on a 24h schedule, with no need to capture the subject for testing.

## 176 General procedure

The auditory task was based on a Go/Nogo response rule, with vocal sounds (Go) requiring a response, and non-vocal sounds (Nogo) requiring no response; both Go, and Nogo correct responses were rewarded. The Go response consisted of touching the screen where a black square was presented at its center as press button. When a non-vocal stimulus was played, baboons had to avoid touching the black square on the screen to be rewarded (Nogo response).

Automatic identification of the subject triggered the trial. At the beginning of the trial, the 183 computer played a Go (vocal) or Nogo (non-vocal) auditory stimulus and simultaneously 184 displayed a black square which remained on the screen during a maximum of two seconds. 185 During that delay, the subject had to touch the square in case of Go trials or had to refrain 186 touching it otherwise. All correct (Go or Nogo) responses were rewarded by a few grains of 187 dry wheat within the ALDM system. Incorrect Go or Nogo responses (e.g., touching the 188 screen in Nogo trial or not touching it in Go trials) were followed by a 3 second time-out 189 indicated by a green screen. A minimum inter-trial interval of 3 seconds was applied between 190 two consecutive trials, but that delay could be much longer as the subject could stop and 191 resume testing at will. 192

193 The general timeline of the Go/Nogo task is illustrated in Figure 1.




Figure 1: Illustration of the general timeline of the auditory Go/Nogo task.

194

195

## 196 Experiment 1.1

# 197 Auditory stimuli

Auditory stimuli were from two categories: a vocal and non-vocal category. The vocal one consisted of baboon vocalizations recorded previously from the same social group. The vocalizations chosen from their vocal repertoire in Experiment 1.1 are the "grunts," as they are the most common affiliative vocalizations, also known to be used by all age-sex groups, usually to elicit interactions (Kemp et al., 2018). The non-vocal category consisted in various natural (e.g., water ripple, flowing stream) and environmental sounds (e.g., police noise, bells, etc.). There were 95 stimuli in total, 50 stimuli for the non-vocal category and 45 stimuli for the vocal one (due to smaller set of grunt recordings). Stimuli (22050Hz, mono) were manually cut to a duration of 500ms and played at 65dB. White noise at an amplitude of 20% was added to all stimuli to mask differences in intrinsic noise level.

## 209 Training and test procedure

Experiment 1.1 involved six phases which will be referred to below as P1 to P6. They are 210 211 described in Table 1. The rationale of our procedure was to introduce novel stimuli in each phase, to assess if, and when in training, an immediate transfer of performance occurred at the 212 very first presentation of the novel stimuli. If the subjects failed to demonstrate above chance 213 performance at the first presentation of the novel stimuli, then they were continuously 214 exposed to these stimuli and previously used stimuli, until they reached learning criterion, at 215 which stage the next phase was introduced for an additional test of generalization. This 216 procedure continued from phase 1 to 6, at which point we stopped the experiment. 217

In all phases, trials were organized in blocks of 80 trials (P1, P2 and P3), 60 trials (P5) and 100 trials (P4 and P6) with each block containing an equal number of Go and Nogo trials. Within each phase, trial blocks were repeated in a randomized order until the subject achieved 80% correct or more for both categories. Also, a correction procedure was implemented to assist baboons during this training: in case of error, the same trial was repeated up to 3 times consecutively to give the baboon a chance to respond correctly to the stimulus, before presenting the next trial of the block.

Phase P1 consisted of presenting one single vocalization (grunt) and one non-vocal sound.
Phase P2 followed the same procedure as P1 but with three vocalizations (grunts) and three non-vocal sounds, including those already used in P1 (i.e., 2 additional stimuli per category).
As described in Table 1, a progressive expansion of the stimulus set size followed in the next

- four phases (P3, P4, P5 and P6) to reach a total of 50 stimuli in the non-vocal category and 45
- stimuli in the vocal one.

	Vo	Vocal		vocal
Phases	Baseline	Novel	Baseline	Novel
P1	1	-	1	_
P2	1	2	1	2
P3	3	2	3	2
P4	5	5	5	5
P5	10	15	10	20
P6	25	20	30	20
Total	45	5	50	)

#### Number of Stimuli

231

Table 1: The table represents the generalization procedure in experiment 1.1. It shows theincreasing number of novel stimuli (vocal and non-vocal) across phases (P1 to P6).

# 234 **Results**

We recorded a total of 300958 trials for the 25 baboons (corrected trials from the correction procedure not included). Twenty baboons failed to learn the task and never reached the learning criterion in P1, their performance is reported in supplemental materials available at http://doi.org/10.17605/OSF.IO/DZEF4/. Two baboons (Mako and Lomé) reached criterion in P2 and P3 respectively, and three baboons (Muse, Mali and Nekke) finished the entire experiment and reached the criterion in all phases (P1 to P6). Table 2 summarizes the learning performance of these five individuals.

Subjects	Age (years)	Sex	Phases	Number of Blocks	Number of trials	Mean score Go	Mean score Nogo
Lomé	5	М	P1	377	30160	65.6	75
			P2	72	5760	66.6	58.5
			P3	86	6880	54.08	68.6
Mako	4	М	P1	416	33280	75.2	77.7
			P2	129	10320	70.7	66.3
Mali	4	М	P1	60	4800	73	88.8
			P2	16	1280	75	81.3
			P3	43	3440	77.4	70.4
			P4	206	20600	72.7	76.2
			P5	23	1380	62	72
			P6	24	2400	73	76
Muse	4	F	P1	6	480	78	70
			P2	2	160	77	79
			P3	1	80	85	82
			P4	28	2800	80	74
			P5	29	1740	80	69
			P6	39	3900	74	78
Nekke	3	F	P1	2	160	81	85
			P2	26	2080	74	84.6
			P3	122	9760	77.6	80.4
			P4	8	800	79	81
			P5	30	1800	78	73
			P6	15	1500	80	80

Table 2: Total number of trials and blocks in each phase for the 5 baboons, and mean score ofGo and Nogo trials obtained from the last 200 trials.

# 245 Learning process

246 For each successful individual (Nekke, Muse and Mali) we performed a one-way ANOVA

with trial phase (P1, P2, P3, P4, P5, P6) as factor using the number of blocks required to reach

criterion as an independent variable. For Nekke, there was a significant difference in block 248 repetitions between phases, F (5,197) = 30.55, p < 0.001. Post hoc comparisons using the 249 Tukey test revealed that the number of blocks required to reach criterion was greater in P3 250 than in P1 (p = 0.03) and all remaining phases (all ps < 0.001). There were by contrast no 251 reliable difference between P1, P2, P3, P4 and P6. For Muse, there was also a significant 252 difference in block repetitions between phases, F (5,99) = 5.13, p <0.001. Post hoc 253 comparisons using the Tukey test revealed that more blocks were needed in P6 compared to 254 255 P1 (p < 0.001), but we found no reliable difference between P1 and P5 (p = 0.08), P1 and P4 (p = 0.1) and P2 and P6 (p = 0.08). Finally, for Mali, there was a significant difference in 256 block repetitions between phases, F (5,366) =61.72, p < 0.001. Post hoc comparisons using the 257 Tukey test revealed that the number of block repetition was greater in P4 than in the other 5 258 phases (all ps < 0.001), and there was no reliable difference between the other phases. 259

#### 260 Generalization of categorization

During experiment 1.1, stimuli from both vocal and non-vocal categories were added progressively at each new phase of the experiment. To test whether subject readily generalized the categories they had formed during the previous phases to novel stimuli, we examined scores obtained at the first presentation of each novel stimulus and compared those scores to chance level (see Table 3).

266

		Go				Nogo			All trials
	P4*	P5	P6	Subtotal	P4*	P5	P6	Subtotal	Total
	(n=5)	(n=15)	(n=20)	(n=40)	(n=5)	(n=20)	(n=20)	(n=45)	(N=85)
Nekke	4 (0.8)	8 (0.53)	9 (0.45)	21 (0.52)	5 (1)	17 (0.85)	16 (0.8)	38 (0.84)	59 (0.69)

Muse	2(0.4)	12(0.8)	<b>16</b> (0.8)	30 (0.75)	4(0.8)	12 (0.6)	<b>16</b> (0.8)	32(0.71)	62(0.72)

 Mali
 3 (0.6)
 8 (0.53)
 15 (0.75)
 26 (0.65)
 5 (1)
 18 (0.9)
 15 (0.75)
 38 (0.84)
 64 (0.75)

**Table 3.** Performance at the first presentation of novel stimuli. This table reports the total number of correct responses, and their corresponding proportions, obtained at the first presentation of novel Go and Nogo stimuli in phases P4, P5 and P6. Reliable above chance performance is indicated in bold and are inferred from binomial two tailed tests (p<.05) which were computed considering the total number of novel auditory stimuli introduced in each phase and category. \* Indicate the conditions for which statistical tests were not performed

due to a too small sample size.

274 Results show that all three baboons had an above chance performance in P6, in response to 275 the presentation of novel stimuli in the non-vocal category. Two baboons (Mali and Muse) achieved an above chance performance in P6 in the vocal category and the remaining baboon 276 (Nekke) remained below chance in the same condition. These data on generalization suggest 277 that both Muse and Mali were able to correctly categorize novel stimuli from the two 278 categories in P6, suggesting that they had developed open-ended representations of these 279 categories. Results were less clear-cut for Nekke, as this subject showed an above chance 280 category performance when the two categories are confounded, but a successful 281 282 generalization only in the non-vocal category.

# 283 Learning speed difference between the vocal and non-vocal categories

The data presented in Table 3 suggest that the non-vocal category was learned earlier than the vocal category: the generalization of the non-vocal category (Nogo) occurred as soon as P5 for Nekke and Mali. On the other hand, generalization occurred only at P6 for Muse and Mali in the vocal category (Go).

To explore the possibility that the subjects learned one category before the other one, we 288 compared independently for the three individuals the number of block repetitions required to 289 achieve 80% correct in the vocal and non-vocal categories (see Table 4). For each category, it 290 was considered that the subjects reach the learning criterion if (1) it was above 80% correct in 291 the considered category and (2) it was not significantly below chance, as inferred by a two-292 tailed binomial test, in the alternative category. This second criterion was introduced to avoid 293 a consideration of high scores in one category that may reflect purely motor (Go or Nogo) 294 295 biases, considering that such biases must be associated to an above chance performance in one category (e.g., 100% in the Go trials in case of a Go response bias) and a below chance 296 performance in the alternative category (i.e., 0% correct in that case). 297

298

	Category	P1	P2	Р3	P4	Р5	P6	Total
	Vocal	2	26	9	8	3	9	57
Nekke	(Go)							
	Non-vocal	1	1	2	1	1	3	9
	(Nogo)							
	Vocal	16	1	13	2	6	4	42
Mali	(Go)	-						
	Non-vocal	3	3	2	5	2	1	16
	(Nogo)	-	-	_	-	_	-	
	Vocal	1	2	1	2	1	3	10
Muse	(Go)	-	-	-	-	-	U	10
	Non-vocal	2	2	1	3	2	3	13
	(Nogo)	-	-	1	5	-	5	10

Table 4. Number of block repetitions from P1 to P6 required to reach criterion (see main text)
in the considered category. Bold character indicates when a reliable difference was obtained

between the two categories, as inferred by a binomial two-tailed test (p<.05). In that case, bold characters refer to the most difficult category to learn.

Results show that the vocal category (Go) required more block repetitions than the non-vocal category (Nogo) in three phases (P2, P3 and P4) for Nekke and in two phases (P1 and P3) for Mali. For Muse, and for all the phases, the number of blocks required to reach criterion in the vocal and non-vocal categories were not statistically different suggesting that these categories were acquired at the same speed. However, for the two baboons Mali and Nekke, more blocks were required when considering the totality of the six phases, suggesting that they have learned the non-vocal category at a faster pace than the vocal one.

#### 310 Sensitivity and bias

To measure each of the three individuals 's sensitivity and examine any potential bias in their 311 responses, we calculated d' (sensitivity) based on the signal detection theory (Macmillan & 312 Creelman, 1990). Considering all trials from P6 for each subject, the "hit", "miss", "false 313 alarm", and "correct rejection" rates are determined for the vocal (Go) and non-vocal trials 314 (Nogo) and reported in Table 4. "Hit" corresponds to a correct Go response when a vocal 315 category was played, "miss" is when the subject gave a Nogo response to a vocal stimulus, 316 "false alarm" corresponds to the case where the baboon gives a Go response to a non-vocal 317 category and finally, "correct rejection" is obtained from the correct Nogo response to non-318 vocal stimuli. d' is then determined for each individual, and for each category: d' = z(H) -319 320 z(F), where z(H) and z(F) are the z -transforms of "hit" and "false alarm" rates for vocal category, and d' = z(CR) - z(M) where z(CR) and z(M) are the z -transforms of "correct 321 rejection" and "miss" rates for the non-vocal category. 322

		Vocal category			Non-vocal category			
		(Go)			(Nogo)			
	Hit rate	False alarm rate		Miss rate	Correct rejection			
Subjects	<b>(H</b> )	( <b>FA</b> )	ď	( <b>M</b> )	rate (CR)	ď		
Nekke	0.73	0.21	1.42	0.26	0.78	1.42		
Muse	0.71	0.29	1.08	0.29	0.70	1.08		
Mali	0.70	0.25	1.17	0.30	0.74	1.17		

326

327

Table 5. Sensitivity and response biases. This table reports the "hit", "miss", "false alarm"
and "correct rejection" rates for each of the three individuals, as well as the d'.

# 330 Interim discussion 1

The results presented above suggest that this auditory task was extremely difficult to learn for the baboons. Regardless of the high number of trials achieved by most of the baboons, only 3 successful animals from a pool of 25 were able to meet the accuracy criterion and finish all six phases of the experiment.

As predicted, the three successful subjects could demonstrate an open-ended form of categorical procedure, allowing to correctly categorize novel stimuli at their first presentation. Further inspection of the learning performance suggests that contrary to our predictions, the non-vocal category was learned faster and better than the vocal category, suggesting a nonvocal advantage in the categorization task. These results will be discussed in greater detailsbelow.

# 341 Experiment 1.2

After approximately 18 months, we reran Experiment 1.1 as an initial step. The same 342 procedure, apparatus and paradigm were used, with one minor modification in the paradigm: 343 we added a fixation cross on the screen where subjects had to touch to initiate the trials, and 344 345 new reward delivery systems (with less noise) were installed. Generalization to novel classes of baboon's vocalizations (Barks, Yaks, Wahoo, and Copulation calls) and novel exemplars of 346 non-vocal stimuli (electronic, music, natural sounds etc.) was tested after retraining. We 347 predicted that the baboons would generalize to novel classes and exemplars from both 348 categories. 349

# 350 Auditory stimuli

351 In the vocal category, we presented four classes of baboon's vocalization. The stimuli were 352 previously recorded from the same groups as the grunt recordings of Experiment 1.1. The four vocalizations chosen from their repertoire include the barks, yaks, wahoos and copulation 353 calls. Barks are vocalizations produced by both males and females at different age categories. 354 355 They were recorded in two contexts: prior to feeding and in the presence of sheep in the surroundings. The yaks are mostly produced by infants, often coupled with a scream in case 356 357 of a threat or distress. The wahoos are vocalizations typically produced by adult males in response to other wahoos of other individuals. Finally, copulation calls are produced by 358 females (adults, sub-adults and even juvenile) towards the end of copulation (Kemp et al., 359 360 2018). In the non-vocal category, we presented a set of new various musical, environmental, natural, and electronic sounds. Stimuli from both categories (22050 Hz, mono) were manually 361 cut to 500ms duration, then white noise at an amplitude of 20% was added to all stimuli to 362

363 mask differences in intrinsic noise level. Stimuli were played at a sound pressure level of364 approximately 75dB(C).

# 365 **Procedure**

The individuals who were successfully retrained in the six phases (P1 to P6) of Experiment 366 1.1 were tested in Experiment 1.2. Here we used the same Go/Nogo task and general 367 procedure as described above. However, the baboons were presented with one single test 368 369 block of 1240 trials, corresponding to 1000 baseline trials (i.e., ten repetitions of the same 50 grunt trials and 50 non-vocal trials of P6 in Experiment 1.1) and 240 new trials including 120 370 non-vocal and 120 vocal trials where we presented 30 different stimuli of each of the four 371 vocalizations' classes. All new trials were presented once randomly within the 1240 trial 372 block. 373

# 374 **Results**

Three of the 25 baboons completed training after approximately two weeks. They were Muse, Mali and Nekke, i.e., the same successful individuals as in Experiment 1.1 performed 18 months earlier. Three baboons (Lomé, Mako and Lips) reached P2, and the remaining baboons did not even reach accuracy criterion in P1.

# 379 Generalization of the categorization

Table 6 reports the scores obtained at the first presentation of each novel stimulus. Results show that the three subjects generalized the non-vocal category when presented with new non-vocal stimuli. However, they did not generalize the new classes of CVs presented in the vocal category. Moreover, the "yak" was categorized as a non-vocal sound by the three subjects, as well as the "bark" by Mali and Nekke.

385

		Novel classe	es of CVs			Novel non-vocal sounds	
	Bark	Copulation	Wahoo	Yak	Total		Total
Subjects	n=30	call n=30	n=30	n=30	n=120	n=120	N= 240
Muse	12 (0.4)	16 (0.53)	12 (0.4)	7 (0.23)	47 (0.39)	78 (0.65)	125 (0.52)
Mali	9 (0.3)	19 (0.63)	16 (0.53)	9 (0.3)	53 (0.44)	79 (0.65)	131 (0.54)
Nekke	8 (0.26)	16 (0.53)	10 (0.3)	8 (0.26)	42 (0.35)	79 (0.65)	121 (0.5)

388

**Table 6.** Performance at the first presentation of novel stimuli. This table reports the total number of correct responses, and their corresponding proportions in brackets, obtained at the first presentation of novel vocal and non-vocal stimuli. Reliable above chance performance is indicated in bold and are inferred from binomial two tailed tests (p<.05) which were computed considering the total number of novel auditory stimuli introduced in each category.

# 394 Sensitivity and bias

Table 7 reports the d' (sensitivity) for the three subjects, considering only trials with novel stimuli for the vocal (n=120) and non-vocal category (n=120). Results show that the three baboons were less accurate in this experiment, as d' values are roughly close to 0.

398

Vocal category	Non-vocal category
(Go)	(Nogo)

386

387

Subjects	Hit rate ( <b>H</b> )	False alarm rate (FA)	ď	Miss rate (M)	Correct rejection rate (CR)	ď	
Nekke	0.35	0.34	0.02	0.65	0.65	0.02	-
Muse	0.39	0.35	0.11	0.60	0.65	0.11	-
Mali	0.43	0.34	0.24	0.56	0.65	0.24	-

Table 7. Sensitivity and response biases. This table reports the "hit", "miss", "false alarm"
and "correct rejection" rates for the novel stimuli for each of the three individuals, as well as
the d'.

# 402 Interim discussion 2

The result show that only the three individuals that succeeded in Experiment 1.1 were able to 403 perform again the categorization task, confirming the reliability of the findings. The results of 404 the generalization tests indicate that the barks and yaks were categorized as non-vocal, 405 whereas the copulation calls, and wahoos had better scores. The three baboons did not 406 407 generalize to novel classes of CVs but generalized to novel exemplars of non-vocal sounds. Potential factors such as acoustic similarities between the new classes of vocalizations and the 408 grunt vocalization, and their emotional valence might explain the differences obtained among 409 410 the four vocal categories.

#### 411 Experiment 1.3

412 The aim of this experiment was to test the baboon on the same categorization task using

413 human voices in the vocal category, and novel exemplars of non-vocal sounds in the non-

414 vocal category. We expected that the baboons would categorize human voices in the vocal

415 category and would generalize accurately to new exemplars of non-vocal stimuli.

## 416 Auditory stimuli

The vocal category comprised recordings from the Montreal affective voices of human voices from females and males at different ages, no specific contexts were used to classify these stimuli (e.g., female scream, enfant laughter, adult male laughter, (Belin et al., 2008). The non-vocal category was a set of new exemplars of non-vocal sounds (e.g., natural, electronic). Stimuli from both categories (22050 Hz, mono) were manually cut to 500ms duration, and played at 75dB. White noise at an amplitude of 20% was added to all stimuli to mask differences in intrinsic noise level.

# 424 **Procedure**

425 The same successful individuals were tested after finishing Experiment 1.2. Experiment 1.3

followed the same rules as the previous one. The baboons were presented with one single

427 block of 1240 trials, corresponding to 1000 baseline trials (same as in Experiment 1.2) and

428 240 new trials: 120 non-vocal and 120 human vocal trials. All trials were presented randomly429 within the test block.

#### 430 **Results**

# 431 Generalization of the categorization

432 Table 8 reports the scores obtained at the first presentation of each novel stimulus. None of

the subjects had an above change generalization performance for the vocal category. By

434 contrast, Muse and Mali were above chance for the novel non-vocal sounds.

435

#### 436

Subjects	Human voices	New non-vocal sounds	Total
	n=120	n=120	N=240
Muse	39 (0.32)	86 (0.71)	125 (0.52)

Mali	43 (0.35)	72 (0.6)	115 (0.47)
Nekke	61 (0.5)	70 (0.58)	131 (0.54)

437

**Table 8.** Performance at the first presentation of novel stimuli. This table reports the total

anumber of correct responses and their corresponding proportions obtained at the first

440 presentation of novel vocal and non-vocal stimuli. Reliable above chance performance is

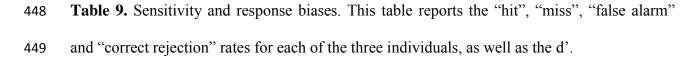
indicated in bold and are inferred from binomial two tailed tests (p < .05) which were

442 computed considering the total number of novel auditory stimuli introduced in each category.

# 443 Sensitivity and bias

We calculated d' (sensitivity) for the three subjects considering trials with novel stimuli (n=120) for the vocal category and (n=120) for the non-vocal one. Results show that again, the three baboons were less accurate in this experiment (d 'close to 0). Moreover, Mali had a negative d' suggesting that this baboon responded below chance level.

		Vocal category		1	Non-vocal category	
		(Go)			(Nogo)	
	Hite rate	False alarm rate		Miss rate	Correct rejection	
Subjects	<b>(H</b> )	( <b>FA</b> )	ď	( <b>M</b> )	rate (CR)	ď
Nekke	0.5	0.41	0.23	0.49	0.58	0.23
Muse	0.32	0.28	0.12	0.67	0.71	0.12
Mali	0.35	0.4	-0.13	0.65	0.6	-0.13



450 Interim discussion 3

451 Contrary to our predictions, the results reveal that human voices were not categorized as vocal452 sounds. Two individuals even categorized them as non-vocal sounds. The non-vocal sounds in

453 the other hand, were accurately categorized, similar to the previous experiments. Also, d' 454 results suggest that the individuals gave Nogo responses more often whenever they were 455 uncertain about the presented stimuli. This hypothesis will be discussed below.

## 456 Experiment 2

The aim of this experiment was to test the three successful baboons on their ability to
discriminate vocal and non-vocal sounds under different levels of added noise to each
category and examine whether one of the two categories would be more (or less) affected by

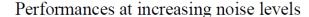
the noise.

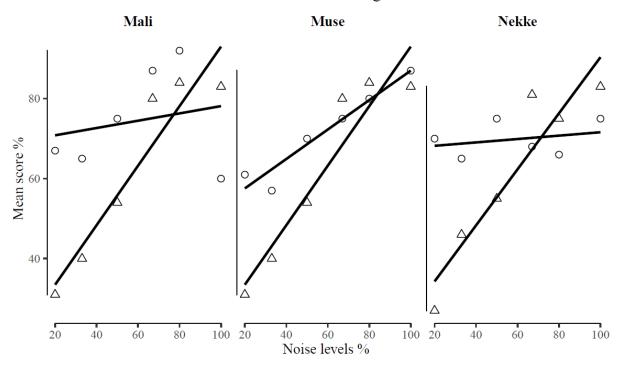
#### 461 **Procedure**

Experiment 2 used the same Go/Nogo task and general procedure, as described above. We 462 used stimuli from Experiment 1.1, with grunt vocalizations for the vocal category and non-463 vocal sounds for the non-vocal one. We added increasing levels of white noise to the stimuli, 464 ranging from 20% to 100% (complete noise) in 6 levels (20%, 33%, 50%, 66%, 80% and 465 466 100%). The baboons were presented with one single block of 2000 trials, corresponding to 1000 trials for each vocal and non-vocal condition, which were randomized and presented 467 once and without the correction procedure. Baboons had to follow the same Go/Nogo 468 469 response rule as for previous experiments regardless of the noise level.

#### 470 **Results**

Figure 2 illustrates the variations of performance with noise level, for the vocal and non-vocal categories. It shows a similar pattern for all three subjects, with a performance decrease that especially affected the vocal category (Go) as noise levels increased, whereas performances in the non-vocal category (Nogo) remained rather high regardless of noise levels.





475

Figure 2. Percentage of Nogo response for the three baboons in the vocal (triangle) and nonvocal (circle) categories, depending on noise level (20%, 33%, 50%, 67%, 80%, 100%). Note
that the Nogo responses corresponded to correct responses for the non-vocal (Nogo) trials, but
to an error response for the vocal (Go) trials.

480 To examine the effect of noise level (20%, 33%, 50%, 67%, 80%, 100%) and condition

481 (vocal, non-vocal) on performance, we performed a two-way ANOVA on the mean scores for

482 each subject. For Nekke, results showed a significant main effect of condition (vocal, non-

483 vocal), F (1,2011) = 7.16, p = 0.007, a significant main effect of noise levels, F (5,2011) =

484 13.05, p < 0.001, and a significant interaction between noise levels and condition, F (5,2011) =

485 17.39, p < 0.001. Post hoc Tukey tests revealed a significant difference between the vocal and

- 486 non-vocal conditions at 100% (p < 0.001), 80% (p < 0.001), and at 67% noise level (p < 0.001).
- 487 For Muse, results showed a significant main effect of condition, F (1,2003) = 4.52, p = 0.03, a
- 488 significant main effect of noise levels, F(5,2003) = 5.25, p < 0.001, and a significant
- interaction between noise levels and condition F (5,2003) = 25.92, p < 0.001. Post hoc Tukey

26

- 490 tests revealed significant differences between the vocal and non-vocal conditions at noise
- 491 levels 100% (*p* <0.001), 80% (*p* <0.001), 67% (*p* <0.001), and 20% (*p* <0.001).

Finally, for Mali, results showed a significant main effect of condition, F (1,1992) = 17.82, p<0.001, a significant main effect of noise levels, F (5,1992) = 7.2, p <0.001, and a significant interaction between noise levels and condition, F (5,1992) = 23.52, p <0.001. Post hoc Tukey test revealed a significant difference between the vocal and non-vocal conditions at noise levels 100% (p <0.001), 80% (p <0.001), 67% (p <0.001), and 50% (p = 0.004).

#### 497 Interim discussion 4

498 A similar pattern was observed for the three baboons. As noise levels increased, more Nogo responses associated to the non-vocal category were performed. Within the first noise levels 499 and until 50%, the baboons performed the categorization task accurately, suggesting that they 500 were still able to respond based on the already learned task following the same rules. 501 502 However, as noise levels continued to increase, the baboons considered all auditory stimuli as non-vocal, because of the absence of enough vocal information that allows them to 503 differentiate the two categories. In line with the findings of Experiment 1.3, baboons gave a 504 Nogo response when the auditory stimuli were perceived as different from the original grunts, 505 due to the addition of noise to these grunts. We predicted that one of the two categories would 506 be affected by the added noise, according to the three baboon's performance, categorization of 507 the vocal stimuli was more affected than the non-vocal stimuli. This result is in accordance 508 509 with the idea that the vocal category (here restricted to grunts) is a more narrow – less inclusive - category than the non-vocal one. The addition of a large amount of noise (i.e., 510 >50%) to the grunt stimuli prevents an accurate classification of these stimuli in the vocal 511 (i.e., grunt) category, leading to a larger amount of non-vocal (i.e., Nogo response) responses. 512

513

## 514 **Discussion**

The aim of the present study is to investigate the ability of baboons to categorize vocal and non-vocal stimuli. Two social groups of free-ranging baboons were tested in a computerized task, using a Go/Nogo paradigm. Throughout all experiments (see methods and results), three individuals out of the 25 baboons tested were able to perform the tasks. We will discuss the results in detail below.

# 520 Category learning and categorical performance:

In Experiment 1, we expected that the baboons would learn to categorize grunt vocalizations 521 522 and non-vocal sounds and generalize to novel stimuli from both categories. Three baboons (Mali, Muse, and Nekke) succeeded all six phases of generalization in Experiment 1.1, two 523 others succeeded the initial phases (Mako and Lomé reached P2 and P3 respectively), and the 524 525 remaining 20 baboons did not achieve criterion to pass P1. They were not lacking the 526 motivation to perform the task as reflected in the important number of trials performed. Inspection of Table 2 shows that the three baboons learned the task at a different pace. Nekke 527 was for instance remarkably fast to learn at P1 (only two blocks), while Muse required a little 528 bit more block (n=6) and Mali much more (n=60). Moreover, these subjects expressed no 529 consistent trend in the number of blocks required to reach criterion when they were exposed 530 to an increasing number of auditory stimuli during the six training phases. For instance, Mali 531 and Nekke required a numerically greater number of training blocks in P1 than in P6 (Mali: 532 P1=60, P6=24; Nekke: P1=2, P6=15), but the opposite pattern was found in Muse (P1=6, 533 P6=39). We note however that two subjects indicated a sharp increase in the number of blocs 534 required to reach criterion in either P3 (Muse: 122 blocks) or P4 (Mali: 206 blocks). 535

Learning new categories in both humans and other animals generally proceeds from an initialform of rote learning to a more flexible open-ended form of categorization allowing

generalization to novel stimuli (Herrnstein, 1990). We assume that the peaks reported above 538 in P3 (Muse) and P4 (Mali) correspond to the period when the strategy relying on rote 539 learning became inefficient to solve the task with a too large number of stimuli per class 540 (n=10 in P3 and n=20 in P4), calling for the development of more advanced (open-ended) 541 categorical representations of the two classes. Open-ended categorization is demonstrated 542 when the categorical responses generalize at the first presentation of novel exemplars of the 543 544 classes. Table 3 confirms that Mali and Muse reached this level of performance later in P6. The results were less clear-cut for Nekke. This subject demonstrated an above chance 545 generalization performance for the non-vocal category only (P5 and P6), suggesting that 546 547 Nekke achieved a narrower form of categorization compared to Muse and Mali. Altogether, our results suggest that 3 out of 25 baboons learned to categorize grunts and non-vocal 548 sounds, and two generalized to novel stimuli from both categories. 549

# 550 Do baboons demonstrate a vocal advantage?

We predicted that the baboons would learn faster and more efficiently the vocal category (e.g., grunts) as these calls have more ecological relevance than the non-vocal sounds. Contrary to our expectations, Table 4 shows that the non-vocal category was acquired earlier during training than the vocal one for Nekke and Muse and required less training blocks to reach training criterion in P2, P3 and P4, and in P1 and P3 for Nekke and Mali, respectively (Table 4). These results are at odd with studies on humans that shows that participants can more easily categorize stimuli from the vocal category.

For instance, in Bigand, Delbé, Gérard and Tillmann (2011), human participants were asked to classify stimuli in three main categories: Human voice, musical and environmental sounds at increasing durations. They found that voices were the most easily recognizable, hence higher accuracy for voices than for the two other classes (Bigand et al., 2011). Similarly, Suied, Agus, Thorpe, Mesgarani and Pressnitzer (2014) asked human listeners to indicate

whether a sound was part of the voice category or the distractor category in a yes/no 563 564 recognition task. They were able to detect voice stimuli from the other sound categories at very brief durations of 4ms. In the other hand, instruments were recognized at duration 565 566 starting at 8ms (Suied et al., 2014). The advantage for the non-vocal category obtained in baboons could be explained by the nature of our two categories of stimuli. In Experiment 1.1, 567 568 the vocal category remained a narrow category limited to grunt vocalizations, while the non-569 vocal category was much more heterogeneous (composed of environmental, natural, and 570 electronic sounds). This asymmetry between the two categories could have favored a faster opening of the non-vocal category during training, in comparison to the vocal one. This 571 572 hypothesis was examined in Experiment 1.2 and discussed next.

#### 573 Categorization of new auditory stimuli: Novel CVs' classes and human voices

574 Before experiment 1.2, we exposed again our baboons to P1 to P6 as a preliminary phase after 18 months break. This replication confirmed the reliability of our findings, as the same three 575 576 individuals succeeded once again, while the remaining individuals failed again. Presentation 577 of new classes of conspecific vocalizations (Wahoo, bark, yak, and copulation call) and new 578 non vocal sounds in Experiment 1.2 confirmed that the non-vocal category was the only openended category allowing generalization to new stimuli (see Table 6). The lack of 579 580 generalization to novel vocal sounds suggests that these baboons have developed in Experiment 1.1 a strategy involving two categories, the grunts and only the grunts on the one 581 hand, and the other sounds on the other hand, and then kept this strategy when they were 582 presented with novel vocal stimuli in Experiment 1.2. In other words, they solved the tasks by 583 touching the screen (Go-response) in case of grunts and not touching the screen (Nogo) in 584 case of "non-grunt." This strategy was further confirmed in Experiment 1.3 where we 585 presented human voices in the vocal category and added new non-vocal sounds in the non-586 vocal one. Consistent with Experiments 1.1 and 1.2, none of the baboons categorized human 587

voices as vocal sounds and Muse and Mali categorized reliably human voices in the non-vocalcategory (Table 8).

590 Results of Experiment 2 further support the conclusion that the baboons relied on a strategy 591 distinguishing the grunts from the non-grunt stimuli. This experiment revealed a similar pattern in our three baboons: their performance in the non-vocal category did not considerably 592 vary as noise levels increased, but their performance in the vocal category decreased to 593 594 chance level (as early as 50% of noise) or below when the noise level increased (Figure 2). These results suggest that the vocal category did not resist the added white noise. When 595 baboons could not process enough features to detect the grunt vocalizations, because of the 596 597 white noise, they categorized them as "non-grunt" and gave a Nogo response, in accordance with grunt vs non-grunt categorization strategy. 598

## 599 Age and past-experience factors

600 We note that Nekke, Muse and Mali are the youngest subjects of our group (3-years old for Nekke, 4 for Muse and Mali), suggesting a possible effect of age in our study. In support of 601 this idea, 2 other young baboons were successful in the first phases of Experiment 1.1, Lomé 602 (5 years old) passed criterion from P1 to P3 but did not achieve criterion to P4, and Mako (4 603 years old) passed criterion from P1 to P2 (see Table 2). Similar results were reported in other 604 605 studies involving monkeys. For instance, Amato & Colombo (1986) could only successfully train 4 out of 8 Tufted capuchin monkeys (Cebus apella) in an auditory matching-to-sample 606 607 task. These four monkeys were aged between 4 and 6 years old, whereas three of the remaining monkeys were considerably older (14, 21 and 22 years old). They suggested that 608 age might be a factor in auditory experiments. This age effect could lie in perception. In 609 610 humans, the younger individuals have a better auditory acuity than older individuals, who suffer from audiometric loss indicated by thresholds elevation (Humes & Roberts, 1990) and 611 general slowing in auditory processing (Alain et al., 2012). Although not tested, these effects 612

of age can also derive from variation in training. Thus, D'Amato & Colombo (1986) proposed 613 614 that past exposure to visual tasks can also affect training performance in auditory tasks. In their study, they reported that the first experimental training had been with acoustic stimuli for 615 616 the successful monkeys, in sharp contrast with the less successful monkeys who had previous exposures to visual stimuli. Accordingly, the group of baboons tested in the present study had 617 significant training with complex tasks in the visual modality. Thus, it is perhaps not 618 619 surprising that the youngest baboons that had less visual training in the past were the successful ones. Overall, our results suggest also that the amount of previous experience with 620 visual/auditory modalities, and age might be crucial in auditory tasks. 621

# 622 General conclusion

We aimed to test the ability of Guinea baboons to discriminate vocal from non-vocal sounds, 623 which is a core ability of vocal processing. Several playback studies have shown that Guinea 624 baboons and other non-human primate's species can process and extract different information 625 626 conveyed in their conspecific vocalizations (e.g., identity: Engh et al., 2006; Miller & Wren 627 Thomas, 2012; Rendall et al., 1998; Snowdon & Cleveland, 1980, familiarity and kinship: Cheney & Seyfarth, 1999; Pfefferle et al., 2013, 2016), presence and nature of predators: 628 Cheney & Seyfarth, 1980; Fischer et al., 1995, 2001, 2002; Kirchhof & Hammerschmidt, 629 630 2006). Until now, there is to our knowledge no behavioral evidence that they can differentiate CVs from other sounds (natural, environmental, heterospecific vocalizations etc.). In the 631 current study, three young baboons learned to categorize grunts vocalization and non-vocal 632 sounds. The current data suggest that subjects learned to categorize grunt and "non-grunt" 633 sounds but failed to represent the task as a vocal vs non-vocal categorization problem. 634 635 Because they did not generalize to other classes of baboon's vocalizations and categorized human voices as non-vocal sounds, we are unable to draw any definitive conclusion on their 636 ability to process voice cue as such, and the evolution of this ability. By contrast, the accurate 637

classification of novel vocal and non-vocal stimuli in Experiment 1.1 clearly demonstratesthat the baboons have the ability to develop open-ended categories in the auditory domain.

In a different perspective, the fact that only three baboons could learn to categorize auditory 640 641 stimuli confirms that addressing questions on auditory processing in non-human primates is very challenging in laboratories. Similar difficulties were already encountered in past studies 642 from other research groups. For instance, D'Amato & Colombo (1986) tested 8 capuchin 643 644 monkeys (*Cebus apella*) in a matching-to-sample task and found that the few (n=4) successful monkeys were the youngest ones, and those who had only been trained with acoustic stimuli. 645 646 In another study, Stepien & Cordeau (1960) trained vervet monkeys (Cercopithecus aethiops, 647 n=7) to discriminate two auditory stimuli (pure tones), and reported that the monkeys learned the task but only after using a simplified version of the task with more positively reinforced 648 trials. They also reported that all the monkeys were experimentally naïve. Nonetheless, the 649 training was particularly difficult and lasted longer than the visual version of the same task 650 (Stepien & Cordeau, 1960). Similarly, Kojima (1985) tested two Japanese monkeys on a 651 652 Go/Nogo delayed matching to sample, and reported that the acquisition of auditory matching was more difficult, and performances were more fragile compared to the visual version of the 653 task (Kojima, 1985). Therefore, our findings do not depart from the literature in this respect. 654 655 The source of such difficulties remains unclear at this point, but evidence suggest that it has a multifactorial origin: the performance of the individual seems to depend on the 656 appropriateness of the training and test protocol, the age of the subjects, and their past 657 experience with visual and auditory discrimination problems. 658

# 659 Acknowledgements

660 This work was supported by the European Research Council (ERC) under the European661 Union's Horizon 2020 research and innovation program to Pascal Belin. This research was

662 conducted at Station de Primatologie-Celphedia, CNRS UAR846, Rousset, France. The663 authors thank its staff for technical support.

664

#### 665 **References**

Agus, T. R., Suied, C., Thorpe, S. J., Pressnitzer, D., Agus, T. R., Thorpe, S. J., & Pressnitzer,

667 D. (2011). *Characteristics of human voice processing*. *May 2010*, 509–512.

Alain, C., McDonald, K., & Van Roon, P. (2012). Effects of age and background noise on

669 processing a mistuned harmonic in an otherwise periodic complex sound. *Hearing* 

670 *Research*, 283(1–2), 126–135. https://doi.org/10.1016/j.heares.2011.10.007

- Amato, M. R. D., & Colombo, M. (1986). Auditory matching-to-sample in monkeys (Cebus *apella* ). 13(4), 375–382.
- Belin, P., Fecteau, S., & Bédard, C. (2004). Thinking the voice: Neural correlates of voice

674 perception. *Trends in Cognitive Sciences*, 8(3), 129–135.

- 675 https://doi.org/10.1016/j.tics.2004.01.008
- Belin, P., Fillion-Bilodeau, S., & Gosselin, F. (2008). The Montreal Affective Voices: A

validated set of nonverbal affect bursts for research on auditory affective processing.

678 Behavior Research Methods, 40(2), 531–539. https://doi.org/10.3758/BRM.40.2.531

- Belin, P., Zatorre, R. J., & Ahad, P. (2002). Human temporal-lobe response to vocal sounds.
   *Cognitive Brain Research*, *13*(1), 17–26. https://doi.org/10.1016/S0926-6410(01)00084 2
- Belin, P., Zatorre, R. J., lafaille, P., Ahad, P., & Pike, B. (2000). Voice-selective areas in

human auditory cortex. *Nature*, *403*, 309–312.

684	Bigand, E., Delbé, C., Gérard, Y., & Tillmann, B. (2011). Categorization of extremely brief
685	auditory stimuli: Domain-specific or domain-general processes? PLoS ONE, 6(10).
686	https://doi.org/10.1371/journal.pone.0027024

- Bodin, C., Trapeau, R., Nazarian, B., Sein, J., Degiovanni, X., Baurberg, J., Rapha, E.,
- 688 Renaud, L., Giordano, B. L., & Belin, P. (2021). Functionally homologous
- 689 representation of vocalizations in the auditory cortex of humans and macaques. *Current*
- 690 *Biology*, 1–6. https://doi.org/10.1016/j.cub.2021.08.043
- Boë, L.-J., Berthommier, F., Legou, T., Captier, G., Kemp, C., Sawallis, T. R., Becker, Y.,
- Rey, A., & Fagot, J. (2017). Evidence of a Vocalic Proto-System in the Baboon (Papio
- papio) Suggests Pre-Hominin Speech Precursors. *Plos One*, *12*(1), e0169321.
- 694 https://doi.org/10.1371/journal.pone.0169321
- 695 Charest, I., Pernet, C. R., Rousselet, G. A., Quiñones, I., Latinus, M., Fillion-Bilodeau, S.,
- 696 Chartrand, J. P., & Belin, P. (2009). Electrophysiological evidence for an early
- 697 processing of human voices. *BMC Neuroscience*, *10*, 127. https://doi.org/10.1186/1471698 2202-10-127
- Cheney, D. L., & Seyfarth, R. M. (1980). Vocal recognition in free-ranging vervet monkeys. *Animal Behaviour*, 28(2), 362–367. https://doi.org/10.1016/S0003-3472(80)80044-3
- Cheney, Dorothy L, & Seyfarth, R. M. (1999). *Recognition of other individuals ' social relationships by female baboons*. 67–75.
- T03 Engh, A. L., Hoffmeier, R. R., Cheney, D. L., & Seyfarth, R. M. (2006). Who, me? Can
- baboons infer the target of vocalizations? *Animal Behaviour*, *71*(2), 381–387.
- 705 https://doi.org/10.1016/j.anbehav.2005.05.009
- Fagot, J., & Paleressompoulle, D. (2009). Automatic testing of cognitive performance in

- baboons maintained in social groups. *Behavior Research Methods*, 41(2), 396–404.
- 708 https://doi.org/10.3758/BRM.41.2.396
- 709 Fischer, J., Hammerschmidt, K., Cheney, D. L., & Seyfarth, R. M. (2002). Acoustic features
- of male baboon loud calls: Influences of context, age, and individuality. *The Journal of*
- *the Acoustical Society of America*, *111*(3), 1465–1474.
- 712 https://doi.org/10.1121/1.1433807
- 713 Fischer, J., Hammerschmidt, K., & Todt, D. (1995). Factors Affecting Acoustic Variation in
- Barbary- macaque (Macaca sylvanus) Disturbance Calls. *Ethology*, *101*(1), 51–66.
- 715 https://doi.org/10.1111/j.1439-0310.1995.tb00345.x
- Fischer, J., Metz, M., Cheney, D. L., & Seyfarth, R. M. (2001). Baboon responses to graded
- bark variants. *Animal Behaviour*, 61(5), 925–931.
- 718 https://doi.org/10.1006/anbe.2000.1687
- 719 Heimbauer, L. A., Beran, M. J., & Owren, M. J. (2021). A chimpanzee recognizes varied
- acoustical versions of sine-wave and noise-vocoded speech. *Animal Cognition*, 24(4),
- 721 843–854. https://doi.org/10.1007/s10071-021-01478-4
- Herrnstein, R. J. (1990). Levels of stimulus control: A functional approach. Cognition, 37(1–
- 723 2), 133–166. https://doi.org/10.1016/0010-0277(90)90021-B
- Humes, L. E., & Roberts, L. (1990). Speech-recognition difficulties of the hearing-impaired
- elderly: The contributions of audibility. *Journal of Speech and Hearing Research*, 33(4),
- 726 726–735. https://doi.org/10.1044/jshr.3304.726
- 727 Kemp, C., Rey, A., Legou, T., Boë, L.-J., Berthommier, F., Becker, Y., & Fagot, J. (2018).
- Vocal repertoire of captive Guinea baboons (Papio papio). In Origins of Human
- 729 *Language: Continuities and Discontinuities with Nonhuman Primates.*

- 730 https://doi.org/10.3726/b12405
- 731 Kirchhof, J., & Hammerschmidt, K. (2006). Functionally referential alarm calls in tamarins
- 732 (Saguinus fuscicollis and Saguinus mystax) Evidence from playback experiments.
- 733 *Ethology*, *112*(4), 346–354. https://doi.org/10.1111/j.1439-0310.2006.01165.x
- Kojima, S. (1985). Auditory short-term memory in the japanese monkey. *International*
- 735 *Journal of Neuroscience*, 25(3–4), 255–262.
- 736 https://doi.org/10.3109/00207458508985378
- T37 Latinus, M., & Belin, P. (2011). Human voice perception. *Current Biology*, 21(4), 1–3.
- 738 https://doi.org/10.1016/j.cub.2010.12.033
- 739 Levy, D. A., Granot, R., & Bentin, S. (2001). Processing specificity for human voice stimuli:
- Electrophysiological evidence. *NeuroReport*, *12*(12), 2653–2657.
- 741 https://doi.org/10.1097/00001756-200108280-00013
- 742 Macmillan, N. A., & Creelman, C. D. (1990). Response Bias: Characteristics of Detection
- 743 Theory, Threshold Theory, and "Nonparametric" Indexes. *Psychological Bulletin*,
- 744 *107*(3), 401–413. https://doi.org/10.1037/0033-2909.107.3.401
- 745 Miller, C. T., & Wren Thomas, A. (2012). Individual recognition during bouts of antiphonal
- calling in common marmosets. *Journal of Comparative Physiology A: Neuroethology*,
- 747 Sensory, Neural, and Behavioral Physiology, 198(5), 337–346.
- 748 https://doi.org/10.1007/s00359-012-0712-7
- 749 Mullennix, J. W., Johnson, K. A., Topcu-Durgun, M., & Farnsworth, L. M. (1995). The
- Perceptual Representation of voice gender. *Acoustic Society of America*, 98(6), 23–57.
- 751 https://doi.org/10.1007/978-3-030-14832-4\_2
- 752 Owren, M. J., Seyfarth, R. M., & Cheney, D. L. (1997). The acoustic features of vowel-like

- 753 grunt calls in chacma baboons (Papio cyncephalus ursinus): Implications for production
- processes and functions . *The Journal of the Acoustical Society of America*, *101*(5),

755 2951–2963. https://doi.org/10.1121/1.418523

- Petkov, C. I., Kayser, C., Steudel, T., Whittingstall, K., Augath, M., & Logothetis, N. K.
- 757 (2008). A voice region in the monkey brain. *Nature Neuroscience*, *11*(3), 367–374.
  758 https://doi.org/10.1038/nn2043
- 759 Pfefferle, D., Hammerschmidt, K., Mundry, R., Ruiz-Lambides, A. V., Fischer, J., & Widdig,
- A. (2016). Does the structure of female Rhesus Macaque coo calls reflect relatedness
- 761 and/or familiarity? *PLoS ONE*, *11*(8), 1–16.
- 762 https://doi.org/10.1371/journal.pone.0161133
- 763 Pfefferle, D., Ruiz-Lambides, A. V., & Widdig, A. (2013). Female rhesus macaques
- discriminate unfamiliar paternal sisters in playback experiments: Support for acoustic
- 765 phenotype matching. *Proceedings of the Royal Society B: Biological Sciences*,
- 766 281(1774). https://doi.org/10.1098/rspb.2013.1628
- 767 Rendall, D., Owren, M. J., & Rodman, P. S. (1998). The role of vocal tract filtering in
- identity cueing in rhesus monkey (Macaca mulatta) vocalizations. *The Journal of the*
- 769 *Acoustical Society of America*, *103*(1), 602–614. https://doi.org/10.1121/1.421104
- 770 Snowdon, C. T., & Cleveland, J. (1980). Individual recognition of contact calls by pygmy
- 771 marmosets. *Animal Behaviour*, 28(3), 717–727. https://doi.org/10.1016/S0003-
- 772 3472(80)80131-X
- Stepien, L. S., & Cordeau, J. P. (1960). Memory in Monkeys for Compound Stimuli. *The American Journal of Psychology*, *73*(3), 388. https://doi.org/10.2307/1420176
- Suied, C., Agus, T. R., Thorpe, S. J., Mesgarani, N., & Pressnitzer, D. (2014). Auditory gist:

776	Recognition of very short sounds from timbre cues. The Journal of the Acoustical
777	Society of America, 135(3), 1380-1391. https://doi.org/10.1121/1.4863659
778	
779	
780	
781	