

Effect of acidic components (SO42- and WO3) on the surface acidity, redox ability and NH3-SCR activity of new CeO2-TiO2 nanoporous aerogel catalysts: A comparative study

Jihene Arfaoui, Abdelhamid Ghorbel, Carolina Petitto, Gérard Delahay

▶ To cite this version:

Jihene Arfaoui, Abdelhamid Ghorbel, Carolina Petitto, Gérard Delahay. Effect of acidic components (SO42- and WO3) on the surface acidity, redox ability and NH3-SCR activity of new CeO2-TiO2 nanoporous aerogel catalysts: A comparative study. Inorganic Chemistry Communications, 2022, 140, pp.109494. 10.1016/j.inoche.2022.109494. hal-03648994

HAL Id: hal-03648994 https://hal.science/hal-03648994

Submitted on 22 Apr 2022

HAL is a multi-disciplinary open access archive for the deposit and dissemination of scientific research documents, whether they are published or not. The documents may come from teaching and research institutions in France or abroad, or from public or private research centers.

L'archive ouverte pluridisciplinaire **HAL**, est destinée au dépôt et à la diffusion de documents scientifiques de niveau recherche, publiés ou non, émanant des établissements d'enseignement et de recherche français ou étrangers, des laboratoires publics ou privés.

Effect of acidic components (SO₄²⁻ and WO₃) on the surface acidity, redox ability and NH₃-SCR activity of new CeO₂-TiO₂ nanoporous aerogel catalysts: A comparative study

Jihene Arfaoui^{*a}, Abdelhamid Ghorbel^a, Carolina Petitto^b, Gerard Delahay^b ^aUniversité Tunis El Manar, Laboratoire de Chimie des Matériaux et Catalyse, Département de Chimie, Faculté des Sciences de Tunis, Campus Universitaire Farhat Hached d'El Manar, 2092, Tunis, Tunisia.

^bICGM, Univ Montpellier, ENSCM (MACS), CNRS, Montpellier, France * Corresponding author: E-mail address: <u>jihene.arfaoui@fst.utm.tn</u>; <u>jihenar@yahoo.fr</u> Tel: +216 23020273, Fax: +216 71 875 008

Abstract

Selective catalytic reduction (SCR) of nitrogen oxide (NO) by ammonia (NH₃) was studied in this work over new sulfate (SO₄²⁻) or tungsta (WO₃) modified CeO₂-TiO₂ aerogel catalysts. The catalytic systems were elaborated via sol gel method then characterized by: XRD, N₂-Physisorption at 77 K, DRUV-vis, NH₃-TPD and H₂-TPR. It was revealed that the nature of acidic components influences differently the texture, surface oxygen concentration, acidity, reducibility and NH₃-SCR activity of new Ce-based catalysts. Hence, the incorporation of sulfate modifies the nature of Ce species, improves their dispersion through the Ce-SO₄²⁻ interactions and, particularly, generates new strong acid sites which display superior catalytic performance at high temperature NO reduction (NO conversion into N₂ > 90 % between 450 and 500 °C over CeO₂-TiO₂-SO₄²⁻ catalyst). However, the addition of tungsta affects slightly the surface acidity of CeO₂-TiO₂ catalyst but it induces the creation of more reactive surface oxygen and new redox sites at its surface (mainly due to the existence of W-Ce interactions) leading to highly active WO₃-CeO₂-TiO₂ system for the low temperature NH₃-SCR reaction with above 90 % NO conversion into N₂ between 320 and 400 °C.

Key words: NO Emissions control, Modified CeO₂-TiO₂ aerogel catalysts, Acidic components, Surface acidity, Redox ability, NH₃-SCR activity.

I. Introduction

Diesel engines are considered as one of the largest contributors to the environmental pollution and climate change caused by exhaust emissions containing hydrocarbons (HC), particulate matter (PM) carbon monoxide (CO) and nitrogen oxides (NOx). NOx (x = 1 and 2) are constituted by 85-95 % of NO which is an odorless and colorless gas and that is gradually converted, in atmospheric air, into NO₂ (a reddish brown gas with pungent odor and a level of toxicity five times greater than that of NO) [1]. These toxic compounds react chemically with other pollutants to form tropospheric ozone (the primary component of photochemical smog) and contribute to the formation of acid rain, haze, greenhouse gas... [1-4]. In addition, NOx species are harmful to the human body, causing eye and throat irritation, chest tightness, nausea, headache, lung infections and respiratory allergies like bronchitis and pneumonia [2,5].

In recent years, strict legislations and policies have been imposed worldwide for the purpose of reducing NOx emissions from vehicles. In Euro V, NOx emission is limited to <180 mg/km and 60 mg/km for diesel-driven engines and petrol-driven engines, respectively. These values are 55 % lower in Euro VI [2,6]. Besides, in China, the limits of NOx from light-duty vehicles are fixed at 60 mg/km and 35 mg/km (GB 18352.6-2016) for 2020 and 2023 years, respectively [7]. Consequently, the NOx removal from flue gases has become an ever more urgent task for environmental protection.

The NOx control technologies can be classified into three groups: combustion, pre combustion, and post combustion. In pre combustion process, the formation of NOx is inhibited by the selection of a low nitrogen fuel. Also, combustion is mainly used to reduce the NOx emissions by varying the combustion conditions. Nevertheless, using the post combustion methods, the NOx existing in the flue gas exhaust are converted into essentially nitrogen (N₂) and other harmless products via physical and chemical transformations which are produced in the denitrification devices installation [8]. Compared with pre-combustion and combustion methods (which help to remove less than 50 % NOx), the post-combustion technologies are more attractive due to its higher NOx elimination (> 80 %) [2].

Among several available post-combustion technologies, including selective catalytic reduction (SCR), selective non catalytic reduction (SNCR), electrochemical reduction, catalytic decomposition, non-thermal plasma (NTP), wet scrubbing, adsorption and electron beam [2,8,10] SCR of NOx with NH₃, is currently the most popular approach for flue gases denitrification (DeNOx) from stationary and mobile sources [10,11]; it is based on the reaction between NOx and NH₃ to produce N₂ and H₂O using a suitable catalyst. V₂O₃-WO₃/TiO₂ system is the most widely used NH₃-SCR catalyst to abate NOx from power plants. It was introduced also on diesel vehicles as the first generation of SCR catalyst [12, 13]. Nevertheless, this system still has some intrinsic drawbacks such as: the narrow and high working temperature window (300-400 °C), low N₂ selectivity at high-temperature and toxicity of vanadium [14, 15]. Accordingly, many research works have been realized to develop vanadium-free catalysts that can be applied to diesel vehicles [4].

It is recognized that the presence of actives acidic and redox sites on the catalyst surface is a key factor for the design of SCR catalysts with a high NOx removal efficiency [16-19]. Recently, a lot of attention have been devoted to CeO₂-TiO₂ systems as great candidate to substitute the commercial VO_x-TiO₂ catalysts due to their environmentally friendly and excellent SCR performance. A detailed review about the investigations of CeO₂-TiO₂ catalysts in the NH₃-SCR reaction was recently reported by Zheng et al. [16]. The studies demonstrated that CeO₂-TiO₂ catalysts, prepared via different methods (Impregnation, co-precipitation, homogenous precipitation, spontaneous deposition, sol gel (xerogel form), co-precipitation associated with microwave, supercritical water and dry ball milling in the

presence of an organic ligand), have been proved to be very active in the reduction of NO by NH₃ due to the unique oxygen storage capacity (OSC) of cerium, its excellent redox ability and acid base properties [16,20, 21]. In this framework, Gao et al. [22,23] reported that CeO₂-TiO₂ xerogel catalyst, elaborated via sol-gel method, exhibits much better NH₃-SCR performance than the same catalysts prepared by impregnation and co-precipitation methods, owing to its high surface area, better redox ability, strong interaction between CeO₂ and TiO₂ and well dispersed CeO₂ species. On the other hand, many literature reports have proved that adding acidic components (sulfuric acid [24], phosphoric acid [25]; oxides of: W [26], Mo [27] or Nb [28]) into Ce based catalysts enhances its acidic functions and thereby improves significantly its NO-NO-SCR activity. Yu et al. [29], investigated a series of sulfated catalysts (CuSO₄/TiO₂, Fe₂(SO₄)₃/TiO₂, MnSO₄/TiO₂, Ce(SO₄)₂/TiO₂ and CoSO₄/TiO₂) in the NH₃-SCR reaction and demonstrated that the amount of acid sites was the main factor which affects the catalytic activity of metal sulfate catalysts. Furthermore, in our previous work [26], we showed that WO₃-CeO₂-TiO₂ exhibits higher SCR activity than WO₃-TiO₂ and CeO₂-TiO₂ aerogel catalysts due to the synergetic effect between W and Ce which influences the acidity and reducibility of catalyst. Li et al. [30] reported that a novel CeO₂/TiO₂-MoO₃ catalyst exhibits100% NO conversion at 200-350 °C. The authors indicated that doping of Mo produces more Brønsted acid and Lewis acid sites, increases the specific surface area and redox ability of catalyst and, consequently, enhances its NH₃-SCR activity. A series of CeO₂-Nb₂O₅/TiO₂ SCR catalysts were investigated by Jiang et al. [28]. Their results revealed that the addition of Nb improves the dispersion of CeO_2 , increases the amount of Ce^{3+} and chemisorbed oxygen species on the catalyst surface, which enhances the catalytic activity of CeTi material. The authors attributed the superior SCR activity of CeNbTi to its high redox ability, the enhanced adsorption capacity of NH₃ species and the synergistic action between Ce, Nb and Ti species.

Although CeO₂-TiO₂ catalysts have been extensively studied and demonstrated a high catalytic performance in the NH₃-SCR reaction, the investigation of the aerogel form of CeO₂-TiO₂ in this reaction is still rare and only a few paper deal with this subject. Therefore, in this study we report for the first time a comparative investigation about the effect of acidic components (SO₄²⁻ or WO₃) on the physicochemical properties and NH₃-SCR activity of Ce based aerogel catalysts (CeO₂-TiO₂-SO₄²⁻ and WO₃-CeO₂-TiO₂). These materials were elaborated via sol gel procedure followed by supercritical drying. This method presents several advantages including a simple and low cost technology, low process-temperatures and flexible control of the structure and size of final products using many operating parameters [31]. In addition, it can give aerogel mixed oxides with interesting properties, such as: high purity, nanometer size and developed mesoporous texture..., which make them useful for many applications, especially for catalysis [20, 26, 32].

2. Material and methods

2. 1. Synthesis of Ce based nanoporous aerogel catalysts

The powder aerogels (TiO₂, CeO₂-TiO₂, CeO₂-TiO₂-SO₄²⁻ and WO₃-CeO₂-TiO₂) were prepared via the one step sol gel protocol, then dried under the supercritical drying conditions of solvent (ethanol). The detailed method adopted for the elaboration of samples was described in previous works [20,26]. Ammonium metatungstate our hydrate $((NH_4)_6H_2W_{12}O_{24}XH_2O)$, Sigma Aldrich, > 99.9%) and cerium nitrate $(Ce(NO_3)_3.6H_2O)$, Aldrich) were used as W and Ce precursors, respectively. Theoretical loading of WO₃ or CeO₂ were fixed at 10 % wt. For the sulfated catalyst, an appropriate volume of H₂SO₄ solution (Scarlau, 95-97%) giving a molar ratio S/Ti = 0.2 was used. All the aerogel mixed oxides were calcined at 500 °C for 3 h under O_2 flow (30 mL.min⁻¹).

2. 2. Characterization of Ce based nanoporous aerogel catalysts

The structure and crystallites size of aerogels (powder) were determined by X Ray Diffraction (XRD) analysis using a Brüker AXS D8 diffractometer. The XRD patterns were registered, between 2 and 80 ° with CuK α radiation ($\lambda = 1.5406$ Å). The main reflexion of TiO₂ anatase phase (~2 θ = 25 °, hkl: 101), was used to determine the crystallites size (D) of solids based on the Scherrer formula (D = 0.89 ($\lambda /\beta \cos\theta$)) [33] where λ is the wavelength of XR radiation, β is the corrected peak width at half-maximum intensity (FWHM in radians), and θ is the 101 reflection position.

The textural properties of solids were examined by the N_2 physisorption at 77 K. N_2 adsorption-desorption isotherms, specific surface area (S_{BET}), total pore volume (V_{PT}), pore size distribution and pore size diameter (Φ pore) were determined by means of a Micromeritics ASAP 2020 apparatus. The powder was outgassed in a vacuum during 6 h at 200 °C prior to N_2 adsorption. The residual pressure reached during the degassing step was 10^{-5} Torr.

The UV-vis analyses were carried out on a PerkinElmer spectrophotometer type lambda 45 equipped with an integrating sphere type RSA-PE-20. The UV-vis spectra were recorded at room temperature in the 200-900 nm range.

The NH₃ temperature-programmed desorption (NH₃-TPD) experiments were performed using an AUTOCHEM 2920 (Micromeritics) equipped with a TCD detector. For the analysis, 0.05 g of each sample was pretreated in air flow (30 mL min⁻¹) at 500 °C (ramp 10 °C min⁻¹) for 30 min, then cooled to 100 °C in the same stream and subsequently exposed to NH₃ (5 vol% NH₃ in He, flow rate = 30 mL min⁻¹) for 45 min. The physisorbed NH₃ was removed by flushing the catalyst with He (30 mL min⁻¹) for 2 h. Finally, the NH₃-TPD curves were recorded by heating the samples in He (30 mL min⁻¹) at a heating rate of 10 °C min⁻¹ from 100 to 600 °C.

The H₂ temperature-programmed reduction (H₂-TPR) analyses were done in an AUTOCHEM 2910 (Micromeritics) over 0.05 g of sample. The H₂ consumption was measured by a thermal conductivity detector. First, the sample was pretreated at 500 °C with 5 vol % O₂ in He (30 mL min⁻¹) for 30 min (ramp 10 °C min⁻¹). After being cooled down to 50 °C in the same atmosphere, the sample was flushed with He (30 mL min⁻¹), then exposed to a flow containing 5 vol % H₂ in Ar (30 mL min⁻¹) and heated from 50 to 800 (or 900 °C) at a heating rate of 10 °C min⁻¹.

2. 3. Catalytic activity measurement

The selective Catalytic Reduction (SCR) tests were carried out in a fixed-bed quartz flow reactor, operating at atmospheric pressure. Before measurements, the catalyst (0.05 g) was activated in situ at 200 °C for 30 min under O_2 /He (20/80, v/v) flow then cooled to 100 °C. Afterward, the NO conversion curves were recorded between 100 and 500 °C with the heating rate of 6 °C min⁻¹. The reaction conditions are: 400 ppm NO, 400 ppm NH₃, 8 % O_2 in He and 100 mL min⁻¹ total flow rate yielding a gas hourly space velocity (GHSV) of 120,000 h⁻¹. During the SCR test, the reactants and products gases were continuously analyzed by an online Pfeiffer Omnistar quadruple mass gas spectrometer equipped with Channeltron and Faraday detectors (0-200 amu).

3. Results and discussion

3. 1. Physico-chemical properties of Ce based nanoporous aerogel catalysts

The XRD patterns of powder aerogels and average crystallites size of TiO₂ carrier are given in Fig. 1 and Table 1, respectively. The peaks, detected at $2\theta \approx 25.3^{\circ}$ (hkl:101); $36.9^{\circ}(103)$; 37.8° (004); 38.6° (112); 48.2° (200); 53.9° (105); 55.2° (211); 62.7° (204); 69.0°

(116); 70.4° (220) and 75.2° (215) [ICSD 01-083-2243], in the diffractograms of all the solids are consistent with the characteristic reflections of TiO₂ anatase phase. There are no peaks related to rutile or brookite phases revealing the synthesis of TiO₂ carrier with a high purity of anatase form. Generally, the catalytic activity of SCR catalysts with anatase TiO₂ as carrier was superior to that with rutile or brookite TiO₂ as catalytic support [12, 17]. On the other hand, no typical peaks of tungsten oxide or metal sulfates were observed in the obtained XRD diffraction patterns indicating that tungsten and sulfates species are highly dispersed at TiO₂ surface. This is in agreement with the results already obtained for numerous WO₃ containing catalysts [26,34] such a: xerogel WO₃-CeO₂-TiO₂ [35]and supported metal sulfates on Ce-TiO_x SCR catalysts [36]. In the case of unsulfated catalysts, the new peaks of low intensity, located at 20 \approx 28.5° (hkl: 111) and 32.9° (200), are attributed to a low amount of the crystalline form of cubic ceria (CeO₂) [ICSD 00-034-0394]. These peaks are absent in the diffractogram of CeO₂-TiO₂-SO₄²⁻ catalyst indicating the highly dispersed state of cerium species at the surface of sulfated catalyst. This is mainly due to the existence of strong interactions between Ce and SO₄²⁻.

From the values listed in table 1, it can be concluded that all the powder aerogels are constituted by-nano-sized particles with a size in the range of ~ 8-11 nm. It could be also mentioned that, contrarily to sulfate groups, the presence of W species inhibits the crystallites growth of anatase TiO₂, since a visible increase of TiO₂ grain is noted for the sulfated sample only. Shan et al. [37] indicated that the Ce species inhibited also the growth of anatase TiO₂ crystallite in the case of CeO₂-TiO₂ catalyst, prepared via an optimized homogeneous precipitation method.

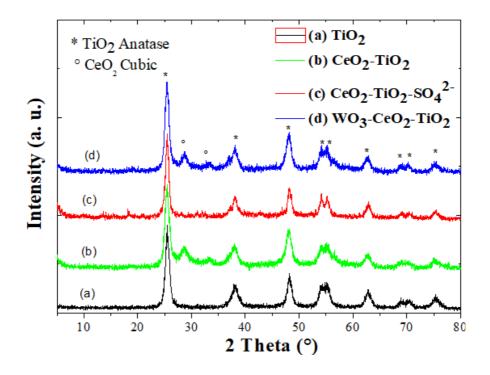


Figure 1. Structure of Ce based nanoporous aerogel catalysts.

Table 1. Crystalline phases and TiO_2 crystallites size of Ce based nanoporous aerogel catalysts.

Sample	XRD phases	FWHM (°)	TiO ₂ crystallites size D (nm)
TiO ₂	Anatase	0.892	8.6
CeO ₂ -TiO ₂	Anatase + Ceria	0.884	8.6
TiO ₂ -CeO ₂ -SO ₄ ²⁻	Anatase	0.689	11.1
WO ₃ -CeO ₂ -TiO ₂	Anatase + Ceria	0.931	8.2

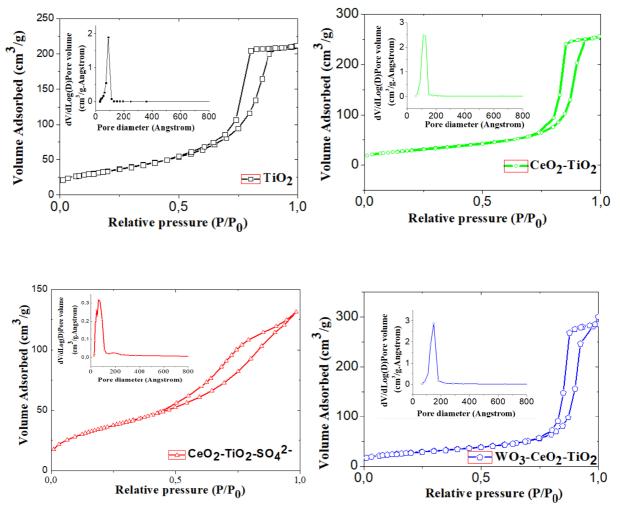


Figure 2. N₂-Isotherms and corresponding pore size distribution curves of Ce based nanoporous aerogel catalysts.

N₂ adsorption-desorption isotherm and corresponding pore size distribution curve of each sample are depicted in Figure 2. As it can be seen, an isotherm belonging to type IV, is obtained for all the aerogels and is indicative, according to the IUPAC classification, of their mesoporous texture [38]. Pure TiO₂ and CeO₂-TiO₂ exhibit a H2 type of hysteresis loops demonstrating the presence of ink-bottle pores in their texture [39]. However, cylindrical mesoporous channels exist in the texture of WO₃-CeO₂-TiO₂ system that is characterized by a H1 type of hysteresis loop [40]. For the sulfated catalyst (CeO₂-TiO₂-SO₄²⁻), the obtained hysteresis loop mostly resembles to H3 type related to mesoporous solids with a broad distribution of the pores size [29,41,42].

As indicated in Table 2, the high values of the specific surface area ($S_{BET} > 99 \text{ m}^2/\text{g}$) and total pore volume ($V_{PT} > 0.21 \text{ cm}^3/\text{g}$) obtained in all cases demonstrate that all the investigated catalysts develop a good mesoporous texture which is beneficial for their NO-SCR activity. Nevertheless, it should be mentioned that the slight decrease of the S_{BET} observed in the case of CeO₂-TiO₂ and WO₃-CeO₂-TiO₂ catalysts can be related to the blockage of some pores of TiO₂ by Ce and/or W species [20]. Conversely, the high S_{BET} retained for the sulphated catalyst can be explained by the high dispersion of cerium species at the catalyst surface due to their interactions with sulfate groups. This is consistent with the obtained XRD results.

Sample	BET surface	Total pore	Average Pore	
	area (m²/g)	volume (cm ³ /g)	diameter ($\Phi_{\text{pore}}, \text{\AA}$)	
TiO ₂	122	0.33	79	
CeO ₂ -TiO ₂	106	0.40	117	
TiO_2 -CeO ₂ -SO ₄ ²⁻	128	0.21	62	
WO ₃ -CeO ₂ -TiO ₂	99	0.46	145	

 Table 2. Textural properties of Ce based nanoporous aerogels catalysts.

Fig. 3 shows the UV-vis spectra of powder aerogels. It is clearly seen that all the solids display the characteristics bands of TiO₂ anatase phase located in the 200-400 nm range and attributed to $O^{2-} \rightarrow Ti^{4+}$ charge transfer transitions [20,43]. Additional bands appeared above 350 nm in the UV spectra of CeO₂-TiO₂ and WO₃-CeO₂-TiO₂ catalysts and could be ascribed, based on the literature reports, to cerium and tungsten species; Ce⁴⁺ (280-400 nm [20, 26]) and W⁶⁺ polymeric octahedral species (300-375 nm [26, 34, 44]). Remarkable, the shape of the UV-vis curve of CeO-TiO₂ is strongly changed after sulfate incorporation. In fact, we note the disappearance of bands related to Ce⁴⁺ species (in the 280-400 nm range [26, 34, 45, 46]), which implies that sulfate groups obviously affect the nature of cerium species (perhaps oxidation state, dispersion and/ or coordination). This suggests, in perfect agreement with our

previous work [20] and in line with the XRD results, the existence of strong interactions between Ce species and sulfate groups which, most probably, contribute to stabilize cerium at its Ce³⁺ form (characterized by $O^{2-}\rightarrow Ce^{3+}$ absorption bands in the range of 220-250 nm) [20, 26, 47]. Similar observations demonstrating the modification of the nature of Mn species after sulfate addition have been previously stated for Mn based aerogel catalysts [47].

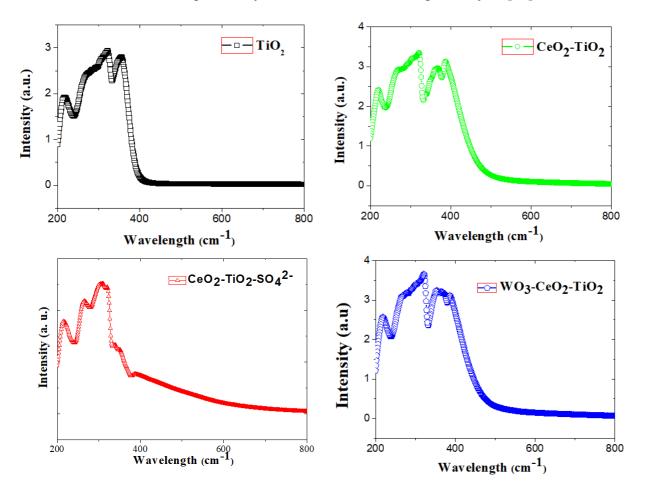


Figure 3. UV-vis spectra of Ce based nanoporous aerogel catalysts.

The NH₃ adsorption on the acidic sites of catalyst is known to be a crucial step for NO-SCR reaction, especially over catalytic systems used under high temperature (> 300 °C, [48,49]). NH₃-TPD experiments were performed in order to explore the surface acidity of aerogel catalysts and the results are illustrated in Fig. 4. As observed, all the samples display a broad NH₃ desorption signal from 100 to 400 °C which could be assigned to ammonia

desorbed from week and medium acid sites [50]. The shape and intensity of this signal changes as function of the nature of active element added to TiO_2 suggesting the existence of strong and diverse interactions between titania support and supported species (Ce, W, SO_4^{2-}) which affect differently the number and strength of acid sites [44,47]. Remarkably a new high temperature NH₃ desorption peak centered at around 515 °C is detected in the NH₃-TPD profile of sulphated sample only and is ascribed, according to our previous studies [20,41,47] to new strong acid sites generated by sulfate groups. Based on the above results, it can be concluded that adding WO₃ or SO_4^{2-} influences differently the surface acidity of CeO₂-TiO₂ catalyst and higher total acidity is obtained by adding sulfate groups.

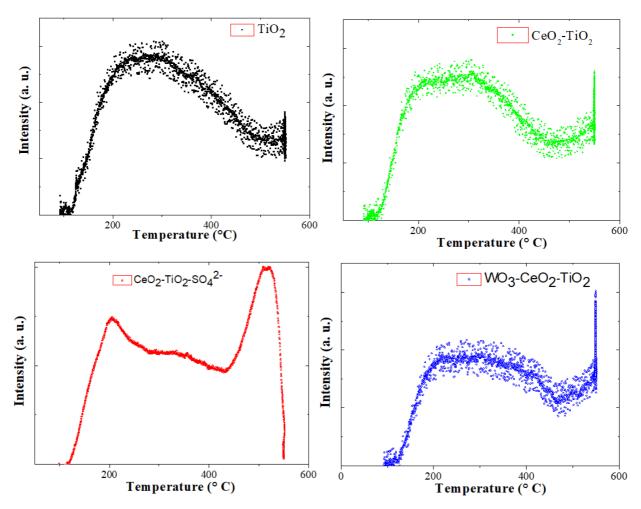


Figure 4. NH₃-TPD curves of Ce based nanoporous aerogel catalysts.

The redox ability of catalyst plays a key role in the NH₃-SCR reaction [51]. It was reported that the redox properties have a significant influence on the NH₃-SCR performance

of CeO₂-TiO₂ catalysts. Usually, a suitable redox property facilitates the activation of NOx and NH₃ at low temperature and thus increases the low temperature catalytic activity of CeO₂-TiO₂ catalyst. Moreover, it is widely accepted that the adsorption and activation of oxygen and NOx occur at Ce^{4+/}Ce³⁺ redox sites [16]. The reducibility of CeO₂-TiO₂ and the effects of adding sulfate and tungsta on the redox behaviour of this aerogel catalyst were examined by means of H₂-TPR technique. The recorded H₂-TPR curves are presented in Fig. 5. As shown, the incorporation of cerium contributes to the creation of redox sites at TiO₂ surface since the CeO₂-TiO₂ sample displays H₂ consumption peaks in the 400 and 600 °C temperature range which can be attributed, according to literature reports, to the reduction of surface oxygen of stoichiometric ceria (Ce⁴⁺-O-Ce⁴⁺) and cerium species (Ce⁴⁺ to Ce³⁺) [26,52]. The addition of acidic components (WO₃ or SO₄²⁻) influences in a different way the nature of redox sites and reducibility of CeO₂-TiO₂ catalyst. Therefore, the WO₃-CeO₂-TiO₂ system demonstrates a broad first peak in the 300-500 °C temperature range corresponding to the reduction of surface oxygen of CeO₂ [26] and a second peak maximized at 570 °C attributed to the reduction of cerium species from Ce^{4+} to Ce^{3+} [20,26,52]. The intensities and areas of these peaks are higher compared to these obtained for CeO₂-TiO₂ solid revealing the presence of higher quantities of surface oxygen and Ce redox sites at the WO₃-CeO₂-TiO₂ surface [26]. This is probably due to the existence of Ce-W interactions which enhance the redox ability of WCeTi catalyst. Noting also that WO₃-CeO₂-TiO₂ solid displays a third peak at 860 °C which is ascribed to the reduction of tungsten species [26,44]. The H₂-TPR profile of sulfated catalyst is different from these registered for the other samples; it shows a new high intensive and asymmetrical peak beginning at around 450 °C and centered at ~ 650 °C which is ascribed to the reduction of sulfate groups [20,26,47]. For this sample, the reduction of surface oxygen of CeO_2 and cerium species seems to be overlapped by the former peak.

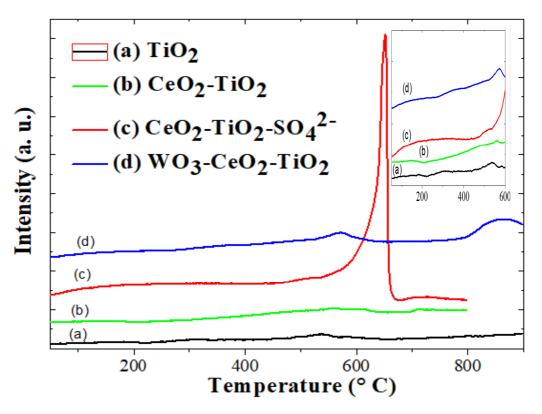


Figure 5. H₂-TPR curves of Ce based nanoporous aerogel catalysts.

It was recognized that the SCR activity is governed by the reducibility of catalyst at low temperatures and by its acidity at high temperatures [53]. The NH₃-SCR activity of Ce based aerogel catalysts was evaluated and the results, in term of NO conversion as function of reaction temperature, are illustrated in Fig 6A. Total conversion and oxidation conversion of NH₃ are also presented (Fig. 6B). As shown in Fig. 6A, the NO conversions are strongly dependent on the nature of active elements and reaction temperature. Therefore, the TiO₂ carrier is inactive at low temperatures (< 300 °C) and exhibits moderate reactivity at higher temperatures with a maximum of 50 % NO conversion into N₂ at 500 °C. The SCR activity is significantly enhanced at low temperatures after adding 10 wt. % CeO₂. This increase in NO conversion is essentially attributed to the reactivity of cerium redox sites created at TiO₂ surface as demonstrated by the H₂-TPR analysis. Noticeably, over this CeO₂-TiO₂ aerogel catalyst, the NO conversion increases from 10 % (at 205 °C) to 90 % (at 330 °C) and remains above 90 % in the 330 - 400 °C interval. This high catalytic activity can be mainly correlated with the presence of actives surface oxygen and redox sites generated by the presence of cerium species at the CeO₂-TiO₂ surface, as demonstrated by the H₂ -TPR technique. The SCR activity of WO₃-CeO₂-TiO₂ system is higher than that of CeO₂-TiO₂ in the whole temperature range. Hence, the NO conversion increases over the catalyst containing 10 % WO₃ from 10 % (at 197 °C) to 90 % (at 320 °C) and remains above 90 % between 320 and 430 °C. The superior catalytic performance of this sample if compared to that prepared without tungsta can be principally correlated, according to the H₂-TPR results, with the presence of more reactive surface oxygen and redox sites due to the existence of $W \leftrightarrow Ce$ interactions as previously explained [26]. It should be mentioned that the decrease of the NO conversion at high temperature (particularly for T > 400 °C) over CeO₂-TiO₂ and WO₃-CeO₂-TiO₂ catalysts is due the secondary reaction of NH₃ oxidation [41]. In fact, figure 6B clearly shows that for these two samples, NH3 conversion reaches 100 % at 375 °C and remains at this value up to 500 °C. This means that from around 330 °C, more ammonia is consumed than NO. Therefore, NH₃ conversion due to direct oxidation by O₂ was also reported in Fig. 6B. This conversion was inferred from the difference between the total NH₃ conversion and the NH₃ conversion involved in NO reduction. This side reaction starts around 320-330 °C for CeO₂-TiO₂ and WO₃-CeO₂-TiO₂ catalysts and becomes important above 400 °C.

The addition of sulfate groups into CeO_2 -TiO₂ had a different effect than that observed with tungsten species. It induces a visible decrease of the NO conversion at low temperature (< 300 °C) but it increases significantly this conversion into N₂ at high temperatures (> 300 °C). Hence, the sulfated sample was found inactive until 300 °C after which the NO conversion increases with the increase of the reaction temperature up to 500 °C. Above 90 % NO conversions are reached over this sample in the 450-500 °C temperature range. For this catalyst, contrarily to CeO₂-TiO₂ and WO₃-CeO₂-TiO₂ solids, we observe a quite similar conversion of NO and NH₃ (Fig. 6B) since direct NH₃ oxidation by O₂ is insignificant. Based on this result, it can be confirmed, in line with the UV-vis results, that the presence of sulfate groups modifies the nature of cerium species suppressing the actives ones for the low temperature NH_3 -SCR reaction. By contrast, it induces, as shown by NH_3 -TPD analysis, the formation of highly active acid sites for the high temperature NO reduction (> 450 °C).

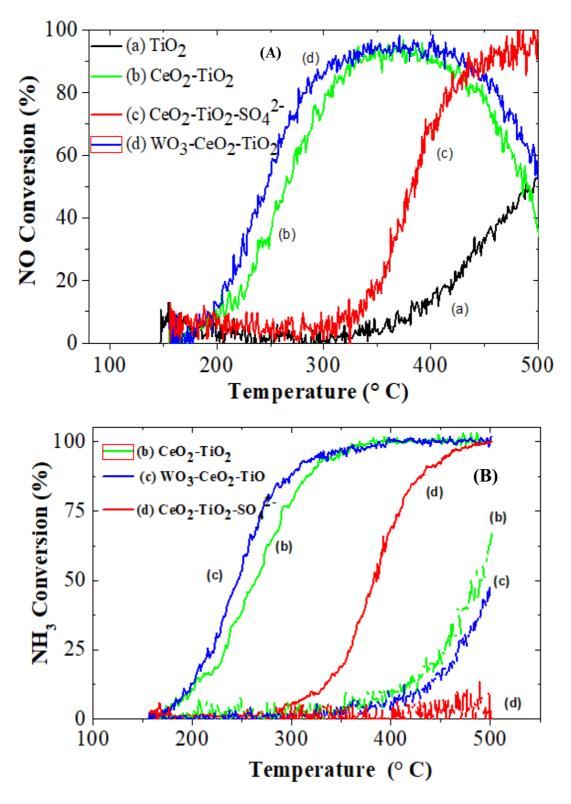


Figure 6. NH₃-SCR performances of Ce based nanoporous aerogel catalysts: (A) NO conversion, (B) Total conversion (—) and Oxidation conversion (…) of NH₃. Reaction conditions: [NO] = [NH₃] = 0.04 %; [O₂] = 8.00 %; He as balance; (GHSV) = 120 000 h⁻¹.

Conclusion

A comparative investigation about the effect of acidic components (SO_4^{22} and WO_3) on the physico-chemical properties and NH₃-SCR activity of CeO₂-TiO₂ aerogel catalysts was reported for the first time in this study. The results revealed that the addition of sulfate groups obviously decreases the NO conversion at low temperature (< 300 °C), by changing the nature of Ce species, but it induces the formation of strong acid sites which were found highly active for the NO reduction into N₂ at high temperature (> 450 °C). The incorporation of WO₃ affects slightly the surface acidity of solid and contributes to the creation of more reactive surface oxygen and redox sites leading to more active catalyst at low temperature NH₃-SCR (< 400 °C). The CeO₂-TiO₂-SO₄² aerogel system exhibits, thanks to the high reactivity of acid sites generated by sulfate groups, the best SCR activity at high temperature. However, superior SCR performance was obtained at lower temperature (< 400 °C) over the WO₃-CeO₂-TiO₂ system due to the good reactivity of its redox sites and high concentration of surface oxygen.

Declarations:

Ethics approval and consent to participate: Not applicable
Consent for publication: Not applicable
Availability of data and materials: Not applicable
Competing interests: There are no conflicts of interest to declare
Funding: Not applicable

Authors contributions: Jihene Arfaoui: Conceptualization, Methodology, Validation, Formal analysis, Investigation, Writing – original draft, writing-original draft preparation, Writing – review & editing, Supervision, Project administration, Funding acquisition, Resources. Abdelhamid Ghorbel: Methodology, Validation, Resources, Writing – review & editing, Project administration, Funding acquisition. Carolina Petitto: Methodology, Formal analysis, Investigation. Gerard Delahay: Methodology, Validation, Resources, Writing – review & editing, Funding acquisition. All authors have read and agreed to the published version of the manuscript.

Acknowledgements

We gratefully acknowledge Thomas Cacciaguerra for XRD analysis. FrancoTunisian Cooperation (French Institute of Tunisia, SSHN grant) and Laboratory of Chemistry of Materials and Catalysis (LCMC) of Tunisia are gratefully acknowledged for the financial support.

References

[1] I. A. Resitoglu, K. Altinisik, A. Keskin, The pollutant emissions from diesel-engine vehicles and exhaust aftertreatment systems. Clean Techn Environ Policy 17 (2015) 15-27
[2] F. Gholami, M. Tomas, Z. Gholami, M. Vakili, Technologies for the nitrogen oxides reduction from flue gas: A review. Sci Total Environ 714 (2020) 136712

[3] C. Liu, J. W. Shi, C. Gao, C. Niu, Manganese oxide-based catalysts for low-temperature selective catalytic reduction of NOx with NH₃: A review. Appl Catal A: Gen 522 (2016) 54-69

[4] W. Shan, Y. Geng, Y. Zhang, Z. Lian, H. He, A CeO₂/ZrO₂-TiO₂ Catalyst for the Selective Catalytic Reduction of NOx with NH₃. Catalysts 8 (2018) 592 [5] F. Gao, X. Tang, H. Yi, S. Zhao, L. Chen, J. Li, Y. Shi, X. Meng, A Review on Selective Catalytic Reduction of NOx by NH₃ over Mn-Based Catalysts at Low Temperatures: Catalysts, Mechanisms, Kinetics and DFT Calculations. Catalysts 7 (2017) 199

[6] B. Giechaskiel, R. Suarez-Bertoa, T. Lähde, M. Clairotte, M. Carriero, P. Bonnel, M. Maggiore, Evaluation of NOx emissions of a retrofitted euro 5 passenger car for the horizon prize "engine retrofit". Environ Res 166 (2018) 298–309

[7] L. Han, S Cai, M. Gao, J. Y. Hasegawa, P. Wang, J. Zhang, L. Shi, D. Zhang, Selective Catalytic Reduction of NO_x with NH₃ by Using Novel Catalysts: State of the Art and Future Prospects. Chem Rev. 119 (2019) 10916-10976

[8] C. Chen, Y. Cao, S. Liu, J. Chen, W. Jia, Review on the latest developments in modified vanadium titanium based SCR catalysts. Chinese J. Catal. 39 (2018) 1347-1365

[9] H. Wang, B. Huang, C. Yu, M. Lu, H. Huang, Y. Zhou, Research progress, challenges and perspectives on the sulfur and water resistance of catalysts for low temperature selective catalytic reduction of NOx by NH₃. Appl. Catal. A Gen: 588 (2019) 217207

[10] P. Granger, V. I. Parvulescu, Catalytic NOx abatement systems for mobile sources: From three-way to lean burn after-treatment technologies. Chem. Rev. 111 (2011) 3155-3207

[11] Y. Peng, J. H. Li, X. Huang, X. Li, W. K. Su, X. Sun, D. Z. Wang, J Hao Deactivation mechanism of potassium on the V_2O_5/CeO_2 catalysts for SCR reaction: acidity, reducibility and adsorbed-NOx. Environ. Sci. Technol. 48 (2014) 4515–4520

[12] G. Busca, L. Lietti, G. Ramis, F. Berti Chemical and mechanistic aspects of the selective catalytic reduction of NOx by ammonia over oxide catalysts: A review. Appl Catal B 18 (1998) 1-36

[13] L. Pang, C. Fan, L. Shao, J. Yi, X. Cai, J. Wang, M. Kang, T. Li, Effect of V₂O₅/WO₃
TiO₂ catalyst preparation method on NOx removal from diesel exhaust, Chinese J. Catal. 35
(2014) 2020–2028

[14] W. Shan, F. Liu, H. He, X. Shi, C. Zhang, A superior Ce-W-Ti mixed oxide catalyst for the selective catalytic reduction of NO_x with NH₃, Appl. Catal. B: Environ. 115-116 (2012) 100-106.

[15] Z. Song, _P. Ning, Q. Zhang, <u>H</u>. Li, <u>J.</u> Zhang, Y. Wang, X. Liu, Z. Huang, Activity and hydrothermal stability of CeO_2 – ZrO_2 – WO_3 for the selective catalytic reduction of NO_x with NH₃. J. Environ. Sci. 42 (2016)168-177.

[16] Y. Zeng, K. G. Haw, Y. Wang, S. Zhang, Z. Wang, Q. Zhong, S. Kawi, Recent Progress of CeO₂-TiO₂ Based Catalysts for Selective Catalytic Reduction of NO_x by NH₃. ChemCatalChem (2020) http://dx.doi.org/10.1002/cctc.202001307

[17] P. Forzatti, Present status and perspectives in de-NOx SCR catalysis. Appl. Catal. A Gen: 222 (2001)221-236

[18] T. Grzybek, Layered clays as SCR deNOx catalysts. Catal. Today, 119 (2007) 125-132

[19] W. Shan, Y. Yu, Y. Zhang, G. He, Y. Peng, J. Li, H. He, Theory and practice of metal oxide catalyst design for the selective catalytic reduction of NOx with NH₃. Catal. Today (2020) https://doi.org/10.1016/j.cattod.2020.05.015.

[20] J. Arfaoui, A. Ghorbel, C. Petitto, G. Delahay, Novel V_2O_5 -CeO₂-TiO₂-SO₄²⁻ nanostructured aerogel catalyst for the low temperature selective catalytic reduction of NO by NH₃ in excess O₂. Appl Catal B: Environ 224 (2018) 264-275

[21] W. Shan, F. Liu, Y. Yu, H. He, The use of ceria for the selective catalytic reduction of NOx with NH₃. Chin J Catal 35 (2014) 1251–1259

[22] X. Gao, Y. Jiang, Y. Zhong, Z. Y. Luo, K. F. Cen, The activity and characterization of CeO₂/TiO₂ catalysts prepared by sol gel method for selective catalytic reduction of NO with NH₃, J. Hazard. Mater. 2010, 174, 734-739.

[23] X. Gao, Y. Jiang, Y. C. Fu, Y. Zhong, Z. Y. Luo, K. F. Cen, Preparation and characterization of CeO_2/TiO_2 catalysts for selective catalytic reduction of NO with NH_3 , Catal. Commun. 2010, 11, 465-469

[24] H. Chang, L. Ma, S. Yang, J. Li, L. Chen, W. Wang, J. Hao, Comparison of preparation methods for ceria catalyst and the effect of surface and bulk sulfates on its activity toward NH₃-SCR. J Hazard Mater 262 (2013) 782-788

[25] F. Li, Y. Zhang, D. Xiao, D. Wang, X. Pan, X. Yang, Hydrothermal method prepared Ce-P-O catalyst for the selective catalytic reduction of NO with NH₃ in a broad temperature range. ChemCatChem 2 (2010) 1416-1419.

[26] J. Arfaoui, A. Ghorbel, C. Petitto, G. Delahay, New CeO₂-TiO₂, WO₃-TiO₂ and WO₃-CeO₂-TiO₂ mesoporous aerogel catalysts for the low temperature selective catalytic reduction of NO by NH₃. J. Porous. Mater. (2021) https://doi.org/10.1007/s10934-021-01102-3

[27] Y. Jiang, Z. Xing, X. Wang, S. Huang, Q. Liu, J. Yang, MoO₃ modified CeO₂/TiO₂ catalyst prepared by a single step sol-gel method for selective catalytic reduction of NO with NH₃, J Ind Eng Chem 29 (2015) 43-47

[28] Y. Jiang, C. Bao, S. Liu, G. Liang, M. Lu, C. Lai, W. Shi, S. Ma, Enhanced Activity of Nb-modified CeO₂/TiO₂ Catalyst for the Selective Catalytic Reduction of NO with NH₃. Aerosol Air Qual Res 18 (2018) 2121-2130

[29] Y. Yu, J. Zhang, C. Chen, M. Ma, C. He, J. Miao, H. Li, J. Chen, Selective catalytic reduction of NO with NH₃ over TiO₂ supported metal sulfate catalysts prepared via a sol-gel protocol. New J Chem 44 (2020) 13598-13605

[30] L. Li, W. Tan, X. Wei, Z. Fan, A. Liu, K. Guo, K. Ma, S. Yu, C. Ge, C. Tang, L. Dong, Mo doping as an effective strategy to boost low temperature NH₃-SCR performance of CeO₂/TiO₂ catalysts. Catal Comm 114 (2018) 10-14 [31] H. Jensen, A. Soloviev, Z. Li, E. G. Søgaard, XPS and FTIR investigation of the surface properties of different prepared titania nano-powders, Appl. Surf. Sci. 246 (2005)239-249.

[32] H. Maleki, Recent Advances in Aerogels for Environmental Remediation Applications, Chem. Eng. J. 300 (2016) 98-118.

[33] K. Cheng, J. Liu, T. Zhang, J. Li, Z. Zhao, Y. Wei, G. Jiang, A Duan Effect of Ce doping of TiO₂ support on NH₃-SCR activity over V₂O₅–WO₃/CeO₂–TiO₂ catalyst. J Environ Sci 26 (2014) 2106-2113.

[34] J. Arfaoui, A. Ghorbel, C. Petitto, G. Delahay, Promotional effect of ceria on the catalytic behaviour of V_2O_5 -WO₃-TiO₂ aerogel solids for the DeNOx process. J. Solid. State Chem. 300: (2021) 122261

[35] L. Chen, D. Weng, Z. Si, X. Wu, Synergistic effect between ceria and tungsten oxide on WO₃-CeO₂-TiO₂ catalysts for NH₃-SCR reaction. Prog Nat Sci 22 (2012) 265-272.

[36] X. Du, X. Wang, Y. Chen, X. Gao, L. Zhan, Supported metal sulfates on Ce-TiO_x SCR as catalysts for NH₃-SCR of NO: High resistances to SO₂ and potassium. J. Ind. Eng. Chem. 36 (2016) 271-278

[37] W. Shan, F. Liu, H. He, X. Shi, C. Zhang, An environmentally-benign CeO_2 -TiO₂ catalyst for the selective catalytic reduction of NOx with NH₃ in simulated diesel exhaust. Catal Today 184 (2012) 160–165

[38] M. Thommes, K. Kaneko, A. V. Neimark, J. P. Olivier, F. Rodriguez-Reinoso, J. Rouquerol, K. S. W. Sing, Physisorption of gases, with special reference to the evaluation of surface area and pore size distribution (IUPAC Technical Report). Pure Appl Chem 87 (2015) 1051–1069

[39] G. Imran, R. Maheswari, Mn-incorporated SBA-1 cubic mesoporous silicates: Synthesis and characterization. Mater Chem Phys 161(2015) 237-242

[40] M. A. López-Mendoza, R. Nava, C. Peza-Ledesma, B. Millán-Malo, R. Huirache-Acuña,
P. Skewes, E. M. Rivera-Muñoz, Characterization and catalytic performance of Co-Mo-W sulfide catalysts supported on SBA-15 and SBA-16 mechanically mixed. Catal Today 271 (2016) 114-126

[41] Arfaoui J, Ghorbel A, Petitto C, Delahay G, A new V_2O_5 -MoO₃-TiO₂-SO₄²⁻ nanostructured aerogel catalyst for Diesel DeNOx technology. New J. Chem. 44, (2020) 16119-16134.

[42] H. Chen, Y. Xia, H. Huang, Y. Gan, X. Tao, C. Liang, J. Luo, R. Fang, J. Zhang, W. Zhang, X. Liu, Highly dispersed surface active species of Mn/Ce/TiW catalysts for high performance at low temperature NH₃-SCR. Chem. Eng. J. 330 (2017) 1195–1202.

[43] M. A. Larrubia, G. Busca, An ultraviolet-visible-near infrared study of the electronic structure of oxide supported vanadia tungsta and vanadia molybdena. Mater Chem Phys 72 (2001) 337–436.

[44] J. Arfaoui, A. Ghorbel, C. Petitto, G. Delahay, New MoO₃-CeO₂-ZrO₂ and WO₃-CeO₂-ZrO₂ nanostructured mesoporous aerogel catalysts for the NH₃-SCR of NO from diesel engine exhaust. J. Ind. Eng. Chem. 95 (2021) 182-189

[45] W. J. Roth, B. Gil, W. Makowski, A. Sławek, A. Korzeniowska, J. Grzybek, M. Siwek,
P. Michorczyk, Framework-substituted cerium MCM-22 zeolite and its interlayer expanded derivative MWW-IEZ, Catal Sci Technol (2016) http://dx.doi.org/10. 1039/c5cy02074c
[46] Y. Shao, L. Wang, J. Zhang, M. Anpo, Synthesis of hydrothermally stable and longrange ordered Ce-MCM-48 and Fe-MCM-48 materials. J Phys Chem B 109 (2005) 20835–20841
[47] J Arfaoui, A Ghorbel, C Petitto, G Delahay New Mn-TiO₂ aerogel catalysts for the low temperature Selective Catalytic Reduction of NOx. J. Sol-Gel Sci. Technol. 97 (2021) 302–310

[48] J. Du, X. Shi, Y. Shan, G. Xu, Y. Sun, Y. Wang, Y. Yu, W. Shan, H. He, Effects of SO_2 on Cu-SSZ-39 catalyst for the selective catalytic reduction of NO_x with NH_3 . Catal Sci Technol 10 (2020) 1256-1263

[49] X. Huang, Z. Liu, D. Wang, Y. Peng, J. Li, The effect of additives and intermediates on vanadia-based catalyst for multi-pollutant control. Catal Sci Technol 10 (2020) 323- 326

[50] Z. Song, Y. Xing, T. Zhang, J. Zhao, J. Wang, Y. Mao, B. Zhao, X. Zhang, M. Zhao, Z. Ma, Effectively promoted catalytic activity by adjusting calcination temperature of Ce-Fe-Ox catalyst for NH₃-SCR. Appl Organometal Chem e5446 (2019) https://doi.org/10.1002/aoc. 5446

[51] Y. Ke, W. Huang, S. Li, Y. Liao, J. Li, Z. Qu, N. Yan, Surface acidity enhancement of CeO₂ catalysts via modification with a heteropoly acid for the selective catalytic reduction of NO with ammonia. Catal Sci Technol 9 (2019) 5774-5785

[52] C. Gannoun, R. Delaigle, P. Eloy, D. P. Debecker, A. Ghorbel, E. M. Gaigneaux, Effect of support on V_2O_5 catalytic activity in chlorobenzene oxidation. Appl Catal A 1-6 (2012) 447–448

[53] L. Lietti, J. L. Alemany, P. Forzatti, G. Busca, G. Ramis, E. Giamello and F. Bregani, Reactivity of V_2O_5 – WO_3 /TiO₂ catalysts in the selective catalytic reduction of nitric oxide by ammonia, Catal. Today, 1996, 29, 143–148