

Transition from simple to complex contagion in collective decision-making

Nikolaj Horsevad, David Mateo, Robert Kooij, Alain Barrat, Roland

Bouffanais

► To cite this version:

Nikolaj Horsevad, David Mateo, Robert Kooij, Alain Barrat, Roland Bouffanais. Transition from simple to complex contagion in collective decision-making. Nature Communications, 2022, 13 (1), pp.1442. 10.1038/s41467-022-28958-6. hal-03612211

HAL Id: hal-03612211 https://hal.science/hal-03612211

Submitted on 17 Mar 2022

HAL is a multi-disciplinary open access archive for the deposit and dissemination of scientific research documents, whether they are published or not. The documents may come from teaching and research institutions in France or abroad, or from public or private research centers. L'archive ouverte pluridisciplinaire **HAL**, est destinée au dépôt et à la diffusion de documents scientifiques de niveau recherche, publiés ou non, émanant des établissements d'enseignement et de recherche français ou étrangers, des laboratoires publics ou privés.

Transition from simple to complex contagion in collective decision-making

Nikolaj Horsevad^{1,*}, David Mateo², Robert E. Kooij^{3,4}, Alain Barrat^{5,6}, and Roland
 Bouffanais^{1,†}

- 5 ¹University of Ottawa, Ottawa, Canada
- ⁶ ²Kido Dynamics, Lausanne, Switzerland
- 7 ³Delft University of Technology, Delft, The Netherlands
- ⁸ ⁴The Netherlands Organization for Applied Scientific Research (TNO), The Hague, The Netherlands
- ⁹ ⁵Aix Marseille Univ, Université de Toulon, CNRS, CPT, Turing Center for Living Systems, Marseille, France
- ¹⁰ ⁶Tokyo Tech World Research Hub Initiative (WRHI), Tokyo Institute of Technology, Tokyo, Japan
- ¹¹ *nikolajhorsevad@gmail.com
- ¹² [†]roland.bouffanais@uottawa.ca

ABSTRACT

How does the spread of behavior affect consensus-based collective decision-making among animals, humans or swarming robots? In prior research, such propagation of behavior on social networks has been found to exhibit a transition from simple contagion—i.e., based on pairwise interactions—to a complex one—i.e., involving social influence and reinforcement. However, this rich phenomenology appears so far limited to threshold-based decision-making processes with binary options. Here, we show theoretically, and experimentally with a multi-robot system, that such a transition from simple

¹⁴ to complex contagion can also bed observed in an archetypal model of distributed decision-making devoid of any thresholds or nonlinearities. Specifically, we uncover two key results: (i) the nature of the contagion—simple or complex—is tightly related to the intrinsic pace of the behavior that is spreading, and (ii) the network topology strongly influences the effectiveness of the behavioral transmission in ways that are reminiscent of threshold-based models. These results offer new directions for the empirical exploration of behavioral contagions in groups, and have significant ramifications for the design of cooperative and networked robot systems.

15 Introduction

¹⁶ Complex systems, be them natural or artificial, operate on the basis of a particular connectivity between ¹⁷ constituting elements, which orchestrates the execution of specific dynamical processes. Such a high-level ¹⁸ abstraction encompasses wildly different systems giving rise to a range of emergent behaviors, such as fish ¹⁹ schooling¹⁻³, social opinion formation⁴, disease spreading⁵, cascading failures in power grids^{6,7}, target ²⁰ tracking by swarm robotic systems^{8,9}, etc. Such collective dynamics have been found to be crucially ²¹ dependent on the underlying network topology^{2,3,5,10–15}, which conditions the efficient transmission of ²² behavioral change.

The propagation of state changes within a social system—or an engineered networked one—has been acknowledged to be akin to a contagion process, which can be either 'simple' or 'complex'^{13, 16–19}. With a simple contagion, the behavior propagates through a single exposure or interaction. On the other hand, if social reinforcement is required—following Centola and Macy's definition¹³: "if its transmission requires an individual to have contact with two or more sources of activation"—the contagion is said to be complex. Numerous models of behavioral propagation in networked systems (including social ones) have been

considered over the years. Threshold models have been the predominant modeling framework used to 29 characterize a wide range of complex contagion processes, such as the adoption of technological innova-30 tions⁴ or preventative health measures²⁰, and the spread of misinformation on social media^{19, $\overline{21}$} (Note that 31 complex-like contagions are also observed with stochastic models of epidemic-like processes 2^{22-25}). The 32 growing interest in threshold models can be traced to their mathematical simplicity, their paradigmatic 33 nature and their success in modeling the spread of behaviors in various social settings^{4, 13, 16, 26}. These 34 deterministic models assume that agents can be in two states (inert or activated), and that a particular agent 35 becomes activated if a fraction of its neighbors (in the network sense) larger than a given threshold are 36 themselves activated^{17,27}. These threshold models fit perfectly Centola & Macy's original definition of a 37 complex contagion, whereby a transition from simple to complex contagion takes place when increasing 38 the threshold beyond a value corresponding to having more than one activated neighbor^{13, 16, 17}. However, 39 the key concept of activation may not be as straightforward when considering models lacking a threshold, 40 which can become an issue when trying to use the existing definition of a complex contagion. 41

Here, we show theoretically and experimentally that such a transition from simple to complex contagion, as originally identified in threshold-based models, can also be exhibited by another general class of collective decision-making processes; specifically, a class of models based on consensus and devoid of any thresholds or nonlinearities. Using a new way of characterizing complex contagions, we uncover their existence in consensus-based dynamics. Specifically, we shed a new light on some fundamental mechanisms underpinning networked systems, which may support the study of a vast range of collective behaviors in both the animal and social worlds.

Unsurprisingly, the network topology plays a pivotal role in this study^{2,3,10–13,15,16}. It is known that it 49 strongly affects both spreading types in threshold models, albeit in fundamentally different ways. While 50 simple contagions are enhanced by short network distances⁵, complex ones are amplified by high levels of 51 clustering^{4,5,14,16}. Within the framework of threshold models, the behavior or state being transmitted is 52 of a binary nature: 'active' or 'inactive'. This simplification clearly facilitates the tracking of behavioral 53 cascades from a source (or multiple sources) to the entire system (or parts of the system). This feature 54 serves well the purpose of studying collective decision-making processes involving two options, such as 55 voting, adoption of innovations, binary opinion dynamics^{4,20}. However, numerous collective decisions are 56 more complex and involve a continuum of options rather than just a binary set²⁸⁻³⁰. A full understanding 57 of the influence of network metrics on consensus-based decision-making involving behavioral propagation 58 and/or external perturbations to the consensus is lacking. Such knowledge would help gain insight into the 59 disturbed collective dynamics of social and animal groups, e.g., when responding to a predator's attack or 60 to misleading information on social networks. 61

Biologists have indeed recently acknowledged the profound similarities between human and animal 62 social behaviors. For instance, Sosna et al. recently reported a study on the "fear response" of a school 63 of fish collectively making fast decisions under risky conditions³. They found that the properties of 64 the network (their "social connectivity") are the primary factors responsible for the high collective 65 responsiveness of the school in terms of number of behavioral cascades and their sizes. Furthermore, 66 Firth¹⁸ has made the case that complex contagions might be key to explaining some specific collective 67 animal dynamics, especially those with socially transmittable behaviors. In the case of direct behavioral 68 transmission in mobile animal groups—schooling fish, flocking birds, swarming insects^{31–34}—a full 69 understanding of the nature of the propagation is still lacking^{2,3}. The markedly fast spread of behaviors 70 within animal groups—such as waves of response, evasive maneuvers in schools of fish^{2,3,11,35}, and 71 collective turns in flocks of starlings³⁶—has been a source of inquiry for a long time³⁵. Recent large-72 scale empirical evidence with fish and birds have revealed the intricate patterns of interaction among 73 individuals^{2, 3, 36–39}, which underpin the behavioral cascades throughout the group. A key element to these 74

⁷⁵ inter-agent interactions is alignment—metric or topological—that introduces a consensus component to ⁷⁶ the collective decision-making process. Unlike binary threshold-based models, such orientation-consensus-⁷⁷ based ones do not lend themselves well to the tracking of behavioral cascades given the non-binary ⁷⁸ nature of the state-variable. Moreover, as with all ethological results, even if it is possible to modify the ⁷⁹ interaction among agents in some ways³, it is virtually impossible to fully control all aspects of it.

However, biologists have started using robotic agents in place of animals to be able to measure and quantify some features of interest^{40,41}. Hence, by following a similar approach with a multi-robot system, one could compare the effectiveness of the social transmission of information when changing the local interaction rule, i.e. when changing the topology of the interaction network.

Here, we specifically consider a collective decision-making process reminiscent of a group escape 84 response. Using the leader-follower consensus (LFC) dynamics-a particular instance of the general 85 control-theoretic framework of the Taylor model^{30,42,43}—we are able to study the behavioral contagion 86 within a group of networked agents driven by a single leader acting as a stimulus of tunable frequency 11, 12. 87 With this linear-time invariant (LTI) dynamics, by varying the network topology—specifically the cluster-88 ing coefficient, average shortest path and Kirchhoff index—we observe that slow-paced (resp. fast-paced) 89 stimuli propagate in ways reminiscent of a simple (resp. complex) contagion. Furthermore, we uncover a 90 transition from simple to complex contagion when varying the pace of the stimulus—i.e, its frequency. 91 This transition is made apparent by measuring the effectiveness of the behavioral propagation—quantified 92 here by means of the concept of collective frequency response¹²—when varying the topological features 93 of the interaction networks (e.g., clustering coefficient, average shortest path, etc.). In addition, using a 94 robotic experimental test-bed comprising 10 networked agents performing an angular heading consensus 95 similar to those observed in collective turns of flocking starlings³⁹, we unambiguously confirm that the 96 behavioral propagation has the features of a complex contagion when driven by fast-paced stimuli. 97 These results have far-reaching implications for several reasons. First, they extend the concept of 98 transition from simple to complex contagion—heretofore limited to binary threshold-based models^{16,17}— 99 to the continuous class of consensus-based models. It is worth highlighting that the original linear threshold 100 model (LTM) with binary options has been extended to a continuous threshold model (CTM) of cascade 101 dynamics, which involves nonlinearities and a threshold⁴⁴. However, no evidence of a transition from 102

simple to complex contagion has been reported for the CTM. Second, these results reveal that the nature of the contagion—simple or complex—is directly related to the type of behavior spreading, and more specifically to the pace of its intrinsic dynamics—e.g., slow external perturbations vs. collective startle response. Lastly, the insights gained from this study could offer new directions for biologists and social scientists to explore and experiment with animal and human groups respectively. They could also be harnessed to improve the design and robustness of engineered networked systems (e.g. Internet of Things, sensor networks, swarm robotics).

Results

Polarization speed in threshold models

Complex contagions have been originally uncovered and studied using the archetypal LTM^{13, 16, 17, 27}, where nodes become active when the fraction of their active neighbors crosses a certain threshold θ . Specifically, the LTM dictates that for any agent *i*, the binary state-variable $s_i(t)$ is updated according to

$$s_i(t+1) = \begin{cases} 1 & \text{if } \langle s_j(t) \rangle_{j \sim i} > \theta, \\ 0 & \text{otherwise,} \end{cases}$$
(1)

3/21

where $\langle \cdot \rangle_{j \sim i}$ is the average over all neighbors of *i* (Methods). Significant attention has been dedicated to 112 understanding the interplay between θ and network topology for global cascades to occur (i.e. yielding 113 an activation of 99% of nodes)¹³. It has been repeatedly reported that complex contagions spread "faster 114 and further"^{16,20} on highly clustered networks, as compared to simple contagions^{13,16,45}. It is worth 115 stressing that the investigation of this important statement remains limited to the long-term dynamics of 116 global cascades⁴⁶. On the other hand, the early dynamics of contagion affecting a smaller fraction of 117 nodes—say cascades of 30% activated nodes, which is still macroscopic—has been relatively overlooked. 118 There has been no attempt to relate the actual speed of contagion with the transition from simple to 119 complex contagion for incomplete-i.e., non-global-cascades. This speed of contagion, also known 120 as diffusion speed, is the number of infected nodes per unit time and is increasingly recognized as an 121 important indicator of the contagion dynamics^{11,46–49} 122

A useful metric to analyze this is given by the so-called polarization speed v = (P(t) - P(0))/t at 123 instant t, where P(t) measures the polarization of the system (Methods). This quantity gives an indication 124 of the speed at which a random activator node and its neighbors can activate a given fraction of nodes 125 (here 30%; Methods and Supplementary Fig. S1 for other fractions)^{11,17,22,27}. Here, we consider this 126 polarization speed, which is identical to the average speed of diffusion considered in Ref.⁴⁶ and is also 127 somehow related to the concepts of spreading speed, half prevalence time, or time until half the network is 128 infected^{48,50,51}, and we study how it relates to some network descriptors used for the study of the spread 129 of misinformation in temporal network epidemiology⁵². 130

Following in the footsteps of Centola & Macy, we use their version of the LTM¹⁶ to study the transition 131 from simple to complex contagion. Simple contagions are observed in LTMs with low thresholds θ , which 132 lead to an increased spreading rate on networks with smaller values of the average shortest path $\ell^{5,45}$. 133 As θ increases, the contagion becomes complex and for the spreading process to endure, the network 134 must possess a sufficiently high value of the clustering coefficient $C^{13,17}$. Here, we consider the classical 135 small-world Watts–Strogatz (WS) networks⁵, which are constructed on the basis of a single free parameter, 136 namely the rewiring probability p. By varying p, we can effectively tune C, ℓ , or the Kirchhoff index 137 R_g of the network (Methods). The Kirchhoff index $R_g = N \sum_{i=2}^{N} \lambda_i^{-1}$, is a distance metric based on the eigenvalues $0 = \lambda_1 < \lambda_2 < \cdots < \lambda_N$ of the Laplacian matrix⁵⁹ (Methods). 138 139

The variations of the polarization speed v with θ are reported in Fig. 1. At low threshold, the 140 polarization speed increases when ℓ decreases (and C decreases as well), which is characteristic of simple 141 contagions (Fig. 1(a)). At higher θ values, this trend is inverted and we retrieve the well-known complex 142 contagion phenomenology in which v increases with C (and also with ℓ). These trends can also be 143 appreciated by observing the particular network topology corresponding to the purple curve (high C, ℓ and 144 R_{q}) in Fig. 1(a). It goes from producing the worst performing simple contagion (out of the 4 topologies 145 considered here) at low θ , to generating the best performing complex contagion at higher threshold values. 146 As expected, the transition region corresponds to intermediate values of the threshold such that the ordering 147 of the different networks does not reveal an unambiguous simple or complex contagion. It is worth noting 148 that highly clustered networks can sustain a complex contagion at higher thresholds compared to the more 149 rewired networks, which lack ample clustering to sustain spreading¹³. 150

To analyze this transition, we calculate the Spearman's correlation coefficient r_s between the polarization speed v and each network metric $\chi \in \{C, \ell, R_g\}$, for each threshold value θ (Methods and Supplementary Fig. S2). There is a marked transition from $r_s \approx -1$ for $\theta < 0.1$, to $r_s \approx +1$ when $\theta > 0.28$ (Fig. 1b). These thresholds mark the cutoff of purely simple and complex contagion—used to draw the shaded regions in Fig. 1a—with the transition region in between experiencing a more complex interplay of the network parameters and the resulting polarization speed. Note that the correlation between the three network parameters and the polarization speed are extremely similar, owing to the well-known fact that the WS network model has only one free parameter (the rewiring probability p; see Ref.⁵). These results are in good agreement with other observations of this transition^{5, 16, 17, 45}, thereby suggesting that v, characteristic of the early contagion dynamics, is both an adequate and effective indicator of the nature—simple or complex—of the behavioral propagation.

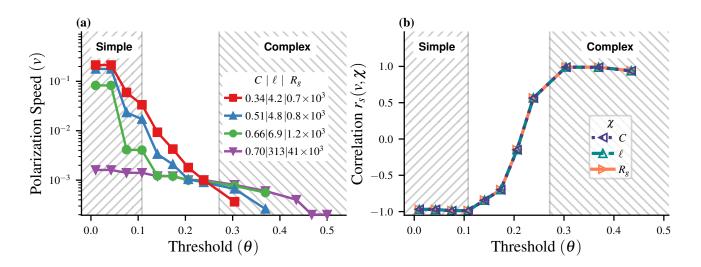


Figure 1. Linear threshold model on WS networks of N = 10,000 nodes, with fixed average degree $\langle k \rangle = 16$ and uniform threshold θ . Initially a single randomly selected seed node and its neighbors are activated. (a) Average polarization speed v when the cascade size is 30% active nodes on the network, with lines stopping prematurely if the fraction is never reached, shown for a representative set of network metrics (Supplementary Fig. S1 for other cascade sizes). The WS rewiring probability p is used to generate network samples having specific values of $\chi \in \{C, \ell, R_g\}$. (b) Spearman's correlation coefficients r_s between the polarization speed v and each network property $\chi \in \{C, \ell, R_g\}$.

162 Transition from simple to complex contagion in consensus models

In the previous section, we showed that with the classical LTM, the transition from simple to complex 163 contagion can be analyzed and understood from a new angle—the speed of contagion—using v as an 164 indicator of such speed. The question now is whether such a transition can be observed with other 165 collective decision-making processes that do not involve binary state-variables with cascades of changes, 166 nor nonlinear mechanisms /thresholds. Specifically, we consider the canonical linear time-invariant 167 Taylor model^{30,42,43}, which has been widely used to characterize a vast breadth of collective behav-168 $iors^{1,11,37,38,53,54}$ and decision making^{30,55}. In the Taylor model, the agents (nodes) seek to reach a 169 consensus by performing some average of their own state along with those of their neighbors in the 170 network sense. However, flocking birds and schooling fish in the wild seldom reach a complete consensus 171 given their incessant collective maneuvering: the convergence to a stationary state clearly does not apply 172 to their dynamics. This is even more true when these animal groups are dealing with predator attacks 173 or other external perturbations. Indeed, accumulating empirical evidence shows that swift behavioral 174 propagation is the true hallmark of collective behavior, rather than high consensus or polarization³⁷. It can 175 therefore be said that although consensus is at the root of their collective actions, these systems effectively 176 tend to operate away from $consensus^{11, 12}$. 177

Considering the particular Taylor model corresponding to the LFC dynamics, one can drive the system away from consensus by imposing a given dynamics to the "leader" (also known as "stubborn", "zealot",

"informed" agent in some contexts³⁰). The leader's behavior then propagates to the neighboring agents, and further to the entire system, thereby determining the emergent collective response. From the control-theoretic perspective, this leader introduces a time-varying input signal into the system. However, this behavioral propagation intricately depends on the network topology, as well as on the leader-follower consensus dynamics considered. Here, we consider *N* agents with state-variable $x_i(t)$ seeking to follow the arbitrary trajectory $x_0(t) = u(t) = \sin \omega t$ of the leader agent i = 0, by means of the following linear distributed consensus:

$$\frac{dx_i}{dt} = \sum_{j=1}^{N} w_{ij} x_j(t) + w_{i0} u(t),$$
(2)

where w_{ij} is a weight related to the interaction between agents *i* and *j* (Methods). The collective frequency response of the system, $H^2(\omega)$ (Eq. (7) in Methods), can be interpreted as the number of agents that are able to respond or follow the leader's behavior, as a function of its frequency $\omega^{11,56}$.

The LFC dynamics at low frequency ($\omega \rightarrow 0$) has been comprehensively studied. For instance, it is well known that the collective response increases as ℓ decreases^{14,43,57}. This phenomenology is analogous to that of a simple contagion (cf. the increase of the polarization speed v as ℓ decreases for the LTM at low threshold θ , Fig. 1(a)). Given the transition from a simple to a complex contagion when increasing θ in the LTM, one is naturally led to consider the possible existence of a transition in the LFC when increasing the frequency ω of the leader's dynamics.

To investigate if the LFC indeed exhibits such a transition, we follow the same approach as for the LTM. 187 We analyze the collective response on networked systems having 240 nodes with a fixed average degree 188 of $\langle k \rangle = 16$. Using the same family of small-world WS networks⁵ (Methods), we are able to compute 189 analytically $H^2(\omega)$ (Fig. 2(a)) for the same values of the clustering C as the ones previously used for the 190 LTM (Fig. 1). It is worth adding that similar results are obtained with a family of scale-free networks 191 (Supplementary Fig. S4). Unsurprisingly, at low frequency ($\omega \leq 10^{-2}$) we observe a phenomenology 192 consistent with a simple contagion, namely H^2 increases as ℓ decreases. Upon increasing ω , this trend is 193 reversed and H^2 grows with C in ways that are reminiscent of a complex contagion. However, to ascertain 194 that this phenomenology is indeed a transition from a simple to a complex contagion, one has to verify 195 that the simple contagion at low frequency is driven by ℓ or R_g , while the complex one at high frequency 196 is controlled by C. To this aim, we calculate the Spearman's correlation coefficient r_s between H^2 and 197 $\chi \in \{C, \ell, R_g\}$ (Fig. 2(b)). For these three network metrics, r_s exhibits a clear sigmoidal trend from -1 at 198 low frequency to +1 at high frequency. This trend echoes the one observed with the LTM when varying 199 θ (Fig. 1(b)), with a transition region in the middle. Let us note that the important element here is the 200 presence of a transition regardless of the actual values of the upper (resp. lower) bound of the simple (resp. 201 complex) contagion region. Although beyond the scope of this study, a thorough analysis of the profound 202 nature of this transition-e.g., cross-over, phase transition-might help in systematically defining the 203 extent of this transition region. 204

However, we are still unable to conclude that C is fully responsible for the observed trend at high 205 frequency with the LFC, although this fact is well known for the LTM at high θ . To reach this conclusion, 206 we have to address a well-known structural constraint with the WS networks, namely the fact that they are 207 constructed by means of a single parameter—the rewiring probability $p^{5,58,58}$. This is clearly visible in 208 the insert of Fig. 2(b), where C monotonically increases with R_g and ℓ (see Supplementary Fig. S9). To 209 overcome this issue, we include additional WS networks-with different values of the average degree-and 210 select a subsample of these networks having uncorrelated network metrics (Methods and insert of Fig. 2(c)). 211 Given this extended network sampling, we need to account for the effects of degree variations^{12,59,60}, 212

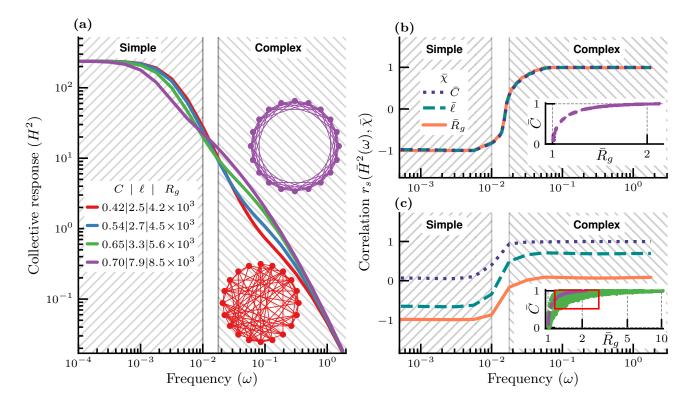


Figure 2. Leader-follower consensus model on WS networks of N = 240 nodes. The collective response is averaged over all nodes as leader. (a) Collective response H^2 , for a subset of the networks with average degree $\langle k \rangle = 16$; (b-c) Spearman's correlation coefficient r_s between the collective response \bar{H}^2 and normalized network metrics $\bar{\chi} \in \{\bar{C}, \bar{\ell}, \bar{R}_g\}$. (b) Networks with average degree $\langle k \rangle = 16$. (c) Networks with degrees $\langle k \rangle \in \{4, 6, \dots, 32\}$, limited to a range of uncorrelated network parameters. Note that the inserts show the distribution of the normalized clustering coefficients \bar{C} and Kirchhoff indexes \bar{R}_g used to compute r_s (Supplementary Figs. S5–S6). The purple points in the inserts are for networks with $\langle k \rangle = 16$, while those in green in panel (c) are for other values of $\langle k \rangle$. The red box in the insert of panel (c) highlights the dots corresponding to the subsample of networks used to generate the Spearman's correlation coefficient in panel (c), with $r_s(\bar{C}, \bar{R}_g) \approx 0.03$ (Supplementary Fig. S3 for other possible subsampling of networks).

and as such we impose a normalization procedure (overbar notation) for all quantities of interest: \bar{H}^2 , \bar{C} , $\bar{\ell}$ and \bar{R}_g (Methods). Using this methodology, we obtain the following key result: at low frequency, \bar{H}^2 is highly (negatively) correlated with \bar{R}_g and practically uncorrelated with \bar{C} , while the opposite is true at high frequency. This unambiguously confirms our hypothesis that the consensus-based behavioral propagation at low (resp. high) frequency is of the simple (resp. complex) contagion type.

It is worth emphasizing that the only commonality between the LTM and the LFC is that both constitute a collective decision-making protocol exhibiting a transition from simple to complex contagion. Although there are obvious similarities between the phenomenology of this transition in both cases—as illustrated by the behaviour respectively of the polarization speed (Fig. 1) and of the collective response (Fig. 2), we do not seek here to establish any formal equivalence between their respective control parameters (θ for the LTM and ω for the LFC).

²²⁴ Complex contagion with networked robots governed by nonlinear heading consensus

The theoretical result described above, concerning the canonical LFC, is compelling in several ways. First, 225 it reveals the existence of a transition from simple to complex contagion in the absence of threshold-based 226 mechanisms. This transition in the behaviour of consensus-based decision-making processes occurs 227 when varying the inherent pace of the behavior that is propagated through the system. Second, it has 228 significant ramifications for the understanding of some collective behaviors subjected to external fast-pace 229 perturbations, e.g., following a predator's attack leading to collective evasive maneuvers by schools of 230 fish or flocks of birds. As recently stressed by Firth¹⁸, the profound nature of these socially transmittable 231 behaviors has yet to be fully understood. Firth makes clear that the concept of complex contagion has 232 been relatively overlooked by biologists, although it might help explain a vast breadth of collective animal 233 behaviors¹⁸. In addition, there has been emerging evidence of complex contagion in some schooling 234 behaviors of golden shiners exhibiting highly clustered interaction networks². As already mentioned, 235 dealing with wild animal groups is not only challenging from the practical standpoint, but it also restricts 236 the ability to analyze the influence of the deeply-ingrained nature of the interaction among agents. 237

The use of robotic systems-in lieu of biological ones-has been considered to overcome some of 238 these challenges and to offer a new toolkit to deepen our understanding of collective animal behaviors^{40,41}. 239 Although simulations offer unique ways to systematically analyze algorithms of collective dynamics, they 240 inevitably reduce the fidelity of the model to achieve computational tractability. Indeed, the simulation-241 reality gap in robotics is known to be exacerbated with multi-robot systems⁶¹. For instance, simulations 242 can fail to adequately capture: (1) the complex physical interactions among agents, (2) the inherent 243 variability among units forming the group, and (3) the fine details of real-world settings in which the 244 agents are embedded. As a matter of fact, achieving high-fidelity simulations often requires the input or 245 feedback from physical experiments. 246

Data gathered *in robotico*, with a highly controllable and controlled environment, enable a rapid inves-247 tigation of a number of hypotheses about collective behaviors. In turn, the outcome of such investigations 248 can serve biologists to identify new directions to explore, test and validate with empirical data. Following 249 this strategy, we use a networked robotic system to assess various socially transmittable behaviors when 250 changing the topology of the interaction network in the presence of a collective decision-making with a 251 nonlinear component. It is worth stressing that the results obtained with the LFC (Fig. 2) are for a linear 252 system dynamics, yet they reveal a surprisingly complex phenomenology. Nonetheless, some collective 253 decision-making processes among moving animals are based on a consensus associated with the direction 254 of travel, and are inherently nonlinear. Such nonlinear interactions among conspecifics have recently been 255 shown to be responsible for sudden directional switches in groups of pigeons⁶². 256

²⁵⁷ Therefore, we carried out a series of experiments on nonlinear leader-follower heading consensus with

a collective of ground robots where each one aligns its direction of travel with that of their neighbors in 258 the network sense (Methods). As a consequence, changing the structure of the interaction network—and 259 in particular its properties such as $\chi \in \{C, \ell, R_g\}$ — modifies the nature of the neighborhoods involved in 260 the nonlinear heading consensus. This type of collective decision-making-closely related to Vicsek's 261 canonical model of collective motion⁶³—bears some resemblance with the Taylor model analyzed previ-262 ously. However, a physical embodiment of such a complex system involves significant deviations from 263 the ideal scenario corresponding to the theoretical calculations obtained for the LFC. For instance, while 264 the dynamics of the robots are ultimately governed by physical processes that are continuous in time, the 265 units sense each other's state using asynchronous, discrete communications with stochastic delays and 266 communications dropouts¹². 267

The networked robotic system comprises 10 robots (1 leader and 9 followers, Methods) equipped with 268 a "swarm-enabling" unit—providing on-board data-processing, computing and distributed communication 269 capabilities-that allows the system to perform a collection of decentralized cooperative control strate-270 gies⁶⁴. The leader continuously rotates at a fixed frequency ω in the range 0.03 Hz < ω < 0.3 Hz. Each 271 robot, including the leader, periodically transmits its heading information to its direct neighbors as per the 272 specific network topology considered. Three distinct topologies ("Random", "Ring" and "Caveman" as 273 shown at the bottom of Fig. 3) are selected on the basis that they have the same average degree $\langle k \rangle = 4$, 274 yet notably different clustering coefficients C (Methods). 275

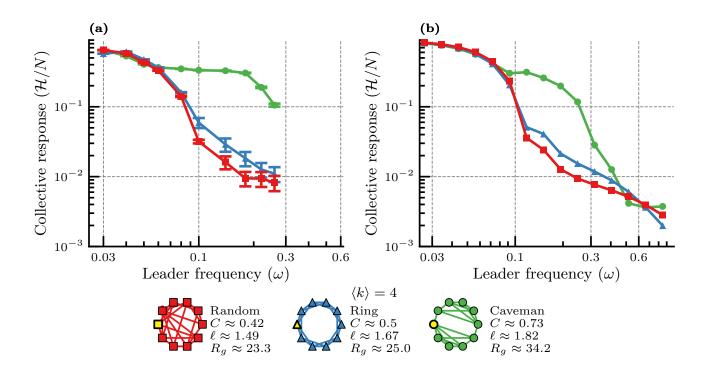


Figure 3. Experimental analysis with a leader-follower networked robotic system networked by means of three topologies: "Random", "Ring" and "Caveman" with $\langle k \rangle = 4$ and 9 + 1 agents (Methods). The graphs represent the network topologies used in the series of experiments, with the selected leader node depicted in yellow: (a) Experimental results of angular consensus dynamics (mean value and associated standard deviation; Methods), (b) simulation results of the nonlinear angular consensus dynamics.

It is worth highlighting that this experimental setup and methodology are identical to the one reported

in Ref.¹², except for the fact that different network topologies are considered here. According to the 277 analysis of the LFC, the collective response of this networked robotic system is expected to go down when 278 increasing the frequency ω of the leader agent. This appears clearly in Fig. 3(a) for all three networks 279 considered. The decrease in the collective response is essentially the same at low frequency ($\omega \le 0.06$ Hz) 280 for all cases. Above that frequency however, we observe a strong difference between all 3 topologies in 281 the range 0.06 Hz $\leq \omega \leq$ 0.2 Hz. This intermediate range of frequencies shows a rich collective behavior 282 since the dynamics of the leader is rather "fast" thereby preventing any form of heading consensus to be 283 achieved. This places us in a regime similar to that of animal groups dealing with fast-pace perturbations. 284 Beyond 0.2 Hz, the highest collective response, achieved with the "Caveman" network, experiences a 285 sharper decline, which we suspect would go down to the same low level as for the "Random" and "Ring" 286 networks at higher frequencies. Unfortunately, increasing the frequency above 0.3 Hz is not possible in 287 practice due to a limit in the achievable rotation frequency of the leader. 288

To compensate for this experimental limitation, we perform simulations of the leader-follower non-289 linear heading consensus dynamics with 9 + 1 agents by integrating the system of Eqs. (15) (Fig. 3(b)). 290 Unsurprisingly, these simulations show higher levels of collective response at low frequency, compared to 291 the experimental ones, as they correspond to an idealized communication between agents. In addition, 292 the frequency at which the differences between the different networks become apparent is higher in the 293 simulation case with respect to the experimental one. Finally, we can reach higher frequency in the 294 simulations than in the experiments, and the results do show the expected merging of the three collective 295 responses at the highest frequency values (that were not reached in Fig. 3(a)). 296

Following the analytical results with the LFC (Fig. 4), we are able to further analyze the robotic 297 experiments. The complex contagion induced by the leader unit to the 9 followers is clearly visible in the 298 intermediate frequency range 0.06 Hz $\leq \omega \leq$ 0.2 Hz. The results are indeed in excellent agreement with 299 the complex contagion phenomenology studied previously in much larger networks ("complex" hatched 300 region of Fig. 4(a)). When the robotic units are interconnected by means of the most clustered network 301 ("Caveman"), the behavioral spread is the most effective and the collective response the highest. On 302 the other hand, when decreasing the clustering between robotic units—from "Caveman" to "Ring" and 303 ultimately to "Random"-the effectiveness of the spread of the leader's behavior is reduced, and so is the 304 ensuing collective response at the group level. 305

We note on the other hand that, given that the experiment is limited to 10 robotic units with an average degree $\langle k \rangle = 4$, the diameters and Kirchhoff indices for all 3 networks are small. Therefore, the simple contagion process at low frequency ($\omega \le 0.06$ Hz) is simply too rapid and no meaningful distinction between the considered topologies can be observed experimentally (Fig. 3(a)).

310 Discussion

In summary, we have shown theoretically and experimentally that complex contagions are more general and prevalent than originally thought, and that transitions from simple to complex contagion are not limited to threshold-based models. Instead, our results suggest that such a transition might be a general feature in some classes of collective decision-making processes.

Network science has been instrumental in uncovering the existence of complex contagions by Centola Macy^{13, 16} in the social sciences. Since these seminal works, complex contagions have been observed in other spreading dynamics over complex networks, including epidemic-like stochastic models^{22–25}. However, and as already mentioned, the study of the transition from simple to complex contagion has still been limited to the original LTM used by Centola & Macy, as well as social network experiments with binary options in decision-making. Hence, our discovery of this very transition within a fully linear decision-making protocol devoid of any thresholds greatly expands the relevance of this phenomenon to a vast breadth of collective decision-making processes beyond the social sciences, and including collective animal behavior and collective robotics.

At this point, it is critical to realize that ascertaining the exact nature of a contagion—simple or 324 complex-remains challenging. Because of that, some scientists still cautiously use the term "complex 325 contagion" or even refer to it obliquely: e.g., "complex contagion flavor"⁶⁵. Even with the full details of: 326 (1) a given collective dynamics—e.g, linear threshold dynamics for a given value of θ , or a leader-follower 327 consensus dynamics for a given value of ω —as well as (2) the interaction network topology among 328 agents, one is lacking a definite way of characterizing the behavioral contagion. This work offers a key 329 conceptual advance in overcoming this challenge. Indeed, the network-based classification proposes to 330 vary the topology with the goal of either increasing or reducing both the clustering coefficient C and 331 the Kirchhoff index R_g . In the event that the effectiveness of the behavioral propagation is found to be 332 positively correlated with C and uncorrelated with R_g , then the contagion is complex. Conversely, if a 333 behavioral propagation is negatively correlated with R_g and uncorrelated with C, then it can be classified as 334 a simple contagion (Fig. 2(c)). It is therefore worth stressing that this complex networks characterization 335 of simple/complex contagions is agnostic to the actual details of the collective decision-making process. 336 In all cases investigated here, the simple or complex nature of a behavioral propagation is determined by 337 the value of a control parameter of the dynamical process taking place at the node level: e.g., the threshold 338 θ for the LTM and the inherent pace of the behavior ω for the LFC. The proposed characterization allows 339 us to identify the intervals of the control parameter associated with simple or complex contagions, with a 340 transition region in between (Figs. 1 & 2). 341

Despite the apparent relative simplicity of this complex networks characterization of contagions, one 342 should not underestimate the associated practical challenges for scientists studying a specific collective 343 decision-making dynamics among humans, within animal groups, or with networked robots. Varying 344 the network topology might not always be achievable as previously stressed in the case of flocks of 345 birds or schools of fish. This approach was central to Centola's study of humans involved in an online 346 social experiment, in which the topology of the social network was controlled and manipulated²⁰. This 347 groundbreaking experiment has been made possible thanks to the emergence of online social networks and 348 the related technology. Clearly, such an approach could not be considered and implemented with animal 349 groups. However, as our networked robotic experiment shows, the use of artificial agents mimicking 350 animal behaviors offers a new toolkit to analyze and gain insight into collective animal behavior. With this 351 approach, one can carry out the proposed complex networks characterization and ascertain the nature— 352 simple or complex—of the behavioral propagation. Last but not least, one can also modify the triggering 353 behavior—in our experiment the stimulus associated with the frequency of the leader—to possibly uncover 354 a transition from simple to complex contagion. Such an approach opens new doors toward understanding 355 the mechanisms underpinning such collective behaviors. 356

Given how ubiquitous collective decision-making is in human societies, animal groups and networked 357 multi-agent systems, these new results will have profound ramifications for our understanding of numerous 358 phenomena in these fields. The importance of these results goes beyond the class of consensus-based proto-359 cols considered here, although studying a second-order leader-follower consensus⁶⁶ with an underdamped 360 dynamics seems like a natural extension to this work given its acknowledged relevance to collective 361 information transfer in flocks of birds^{36,37}. The novelty of these results effectively has implications for a 362 vast breadth of collective decision-making protocols involving a continuum of options to choose from. 363 Firth¹⁸ recently speculated the importance of complex contagions in animal social networks and behavioral 364 contagions. Interestingly, Rosenthal et al.² had the intuition that complex contagions occur in schools of 365 golden shiners owing to the high levels of clustering exhibited by their network of interaction. This led 366

them to consider a (fractional) threshold-based model-generating complex contagions-to characterize 367 behavioral cascades in this particular schooling setting². While Rosenthal et al. limited their work to 368 threshold-based models to analyze this phenomenon, our results would allow their study to be expanded 369 upon, as the decision-making process in golden shiners is clearly based on a continuum of options. From 370 the same research group and with the same animal groups, Sosna et al. provided additional empirical 371 evidence about the importance of the topology of the interaction network on collective responsiveness³. 372 They also speculate that the fish might actively control their interactions to achieve a higher collective 373 responsiveness³. Our results offer a theoretical backing to this idea, and it might provide biologists with 374 new directions to explore and experiment. 375 Besides shedding a new light on our understanding of collective behaviors, these results have also clear 376

³⁷⁶ Besides shedding a new light on our understanding of conective behaviors, mese results have also clear
 ³⁷⁷ implications for the design of man-made networked systems: e.g., Internet of Things, multi-robot systems,
 ³⁷⁸ dynamic sensor networks. Finally, we hope the present analysis of these rich phenomena of transition
 ³⁷⁹ from simple to complex contagion will be extended to more complex networks, including heterogeneous,
 ³⁸⁰ temporal and/or multi-layer networks.

381 Methods

382 Linear threshold model

The LTM is a binary-option model of collective decision-making widely used in the study of complex contagion^{13, 16}. As described in Refs.^{16, 17, 27}, it consists of a connected network of *N* nodes, with each node *i* characterized by a state-variable with two possible discrete values $s_i(t) \in \{0, 1\}$ —inactive or active—and a fixed threshold value $\theta_i \in [0, 1]$. At t = 0, all nodes start in the inactive state except for a random seed node *l* and its neighbors, denoted by $\{j | j \sim l\}$, whose state is set to active. Whenever the fraction of an agent's neighbors that are in the active state is larger than or equal to the agent's threshold θ_i , that node will switch to the active state, i.e. $s_i(t+1) = 1$ when $\langle s_{j\sim i}(t) \rangle \ge \theta_i$. The LTM dynamics on a given network can be characterized by the average polarization or activity, defined as $P(t) = \langle s_i(t) \rangle_{\{i=1,...,N\}}$, and the associated polarization speed^{11,46}

$$v(t) = \frac{P(t) - P(0)}{t},$$
(3)

which effectively is the average propagation speed until instant t.

Note that when P(t) = 1, all nodes are in the active state and a global cascade has taken place. 384 Particular emphasis has been put on characterizing which network topologies lead to global cascades for 385 certain values of $\theta_i^{13,16,17}$, and the realisation that complex contagions spread faster on networks with 386 high levels of clustering^{16,20,45}. However, numerous empirical observations attest that behavioral cascades 387 are rarely global: evasive maneuvers in schooling golden shiners involve $10 \sim 30\%$ of the individuals² 388 and the adoption of new health behavior in an online social network experiment only reached $30 \sim 60\%$ of 389 participants²⁰. Since complex contagions exhibit faster spreading in their early stage of propagation^{20,45} 390 that in their late near-global stage, we focus here on the early dynamics of the cascade and therefore 391 consider the polarization speed $v(t_f)$ for which 30% of the nodes are activated, i.e. for the smallest time t_f 392 where $P(t_f) > 0.3$ (Supplementary Fig. S1 for other cascade sizes). 393

To study the transition from simple to complex contagion with the LTM, we consider fairly large networks of $N = 10^4$ nodes, with identical thresholds $\theta_i = \theta \forall i$, in order to ensure that the active state propagates for long enough at low values of θ . We let the active state propagate from a randomly selected seed node and its neighbors until the system reaches equilibrium where $P(t_{end} + 1) = P(t_{end})$. In our analysis we only consider networks where $P(t_{end})$ is at least as large as the desired cascade size, and we omit from our analysis the simulations where the active state failed to propagate.

400 Leader-follower consensus model

The leader-follower consensus model (LFC)^{11, 12, 42}—a particular version of the Taylor model³⁰— is commonly used by the control community to study opinion dynamics and formation control. Here, N identical agents perform a distributed consensus protocol on their state-variable $x_i(t)$, and one particular agent i = 0—the leader—follows an arbitrary trajectory $x_0(t) = u(t)$ instead. The dynamics of this linear system is governed by the following set of first-order ODEs:

$$\frac{dx_i}{dt} = \sum_{j=1}^{N} w_{ij} x_j(t) + w_{i0} u(t),$$
(4)

where $w_{ij} = \omega_0 (a_{ij}/k_i - \delta_{ij})$ is the inter-agent consensus protocol weight for the interaction between agents *i* and *j*. The natural response frequency ω_0 is assumed to be the same for all agents. The degree of agent *i* is given by $k_i = \sum_{j=0}^{N} a_{ij}$, and the adjacency matrix entry is $a_{ij} = 1$ if agent *i* is connected to *j* and 0 otherwise—classically δ_{ij} is the Kronecker delta. The solution to Eq. (4) in the frequency domain can be expressed in matrix form as¹²

$$\mathbf{X}(\boldsymbol{\omega}) = (j\boldsymbol{\omega}\mathbf{I} - \mathbf{W}_F)^{-1}\mathbf{W}_L \boldsymbol{u}(\boldsymbol{\omega}), \tag{5}$$

with **I** the appropriately sized identity matrix, $\mathbf{W}_F = (w_{ij})_{N \times N} = \boldsymbol{\omega}_0 \mathbf{L}_G$ where \mathbf{L}_G is the grounded Laplacian matrix⁴² and $\mathbf{W}_L = (w_{i0})_{\{i=1,...,N\}}$ is the consensus protocol between the *N* followers and the leader i = 0. The frequency response of the multi-agent system measures the ability of the agents to follow the leader's trajectory, u(t), and can be expressed in the frequency domain as the transfer function along the $j\boldsymbol{\omega}$ axis in the *s*-plane^{12,67}

$$\mathbf{H}(\boldsymbol{\omega}) = \left(\frac{\delta \mathbf{X}}{\delta u}\right)(\boldsymbol{\omega}) = (j\boldsymbol{\omega}\mathbf{I} - \mathbf{W}_F)^{-1}\mathbf{W}_L,\tag{6}$$

with the entries of the vector $\mathbf{H} = (h_i)_{\{i=1,\dots,N\}}$ corresponding to the individual agent's frequency response. It is clear from Eq. (6) that the response function has a nontrivial dependency on the topology of the agents' connectivity through the adjacency matrix, and therefore the entries of \mathbf{W}_F and \mathbf{W}_L . We define the collective frequency response of the system as¹²

$$H^{2}(\boldsymbol{\omega}) = \mathbf{H}^{\dagger}(\boldsymbol{\omega})\mathbf{H}(\boldsymbol{\omega}) = \boldsymbol{\sigma}^{2}(\boldsymbol{\omega}), \tag{7}$$

with † being the adjoint matrix operator and σ being the singular value of the system with a single leader—classically used in the analysis of multiple-input and multiple-output (MIMO) systems. When all agents in the system perfectly follow the leader's behavior the response reaches its maximum value, $H^2 = N$. Thus the quantity H^2/N can be interpreted as the fraction of agents in the system following the leader. It is worth stressing that since H^2 is not constant under leader selection, the results we present in this paper are obtained by averaging over all possible leader placements in the network.

To study the transition from simple to complex contagion in the LFC, we consider networks of N + 1 = 240 agents. This is significantly smaller than for the LTM, but the LFC shows a much higher sensitivity to variations in the network metrics, which yields a range of H^2 large enough to perform our analysis, even with relatively small network sizes.

411 Networks and metrics

⁴¹² To study the influence of the network topology on the behavioral propagation in the LTM and the LFC, we ⁴¹³ use the small-world Watts–Strogatz (WS) network model⁵. These networks enable us to vary key network metrics by changing a single parameter, namely the rewiring probability⁵ p. To quantify the generated network topologies, we use the following metrics: the clustering coefficient C, the average shortest path ℓ and the Kirchhoff Index R_g defined below. We use an average degree $\langle k \rangle = 16$ for Fig. 1 and Fig. 2(a–b)

to ensure high levels of C before rewiring⁶⁰ and a large range in ℓ and R_g .

418 Clustering coefficient

To measure the level of community structure, and thus the potential for reinforcement of the behavior that is propagating, we use the average of the local clustering coefficient as defined in Ref.⁵, and we simply

 $_{421}$ refer to it as "clustering coefficient" or *C* throughout the paper.

422 Average shortest path

The shortest path between a given pair of nodes is the minimum number of hops needed to connect the two. The average shortest path is the average between all pairs of nodes. It is well known that for WS networks, decreasing the distance between nodes both increases the effectiveness of simple contagion^{5, 16} and the time it takes to reach consensus¹⁴.

427 Kirchhoff index

The Kirchhoff index R_g —also known as the resistance distance—is a distance metric obtained by replacing every connection with a 1 Ω resistor and averaging the resistance between all node pairs⁵⁹, thus considering all paths on thep network. Further, R_g is directly related to the eigenvalues $0 = \lambda_1 < \lambda_2 < \cdots < \lambda_N$ of the Laplacian matrix⁵⁹ and can be expressed as

$$R_g = N \sum_{i=2}^{N} \frac{1}{\lambda_i}.$$
(8)

The cohesion of the follower states—under a white noise disturbance—can be measured by the H_{∞} -norm of the dynamics of Eq. (4)—which is $H^2(\omega = 0)$ —and it has been proven that maximizing the cohesion is done by minimizing the Kirchhoff index $R_g^{42,43}$.

431 Correlations

We consider the Spearman's rank correlation r_s to investigate the impact of network metrics on a given collective behavior. We use the rank correlation due to the expected nonlinear relationship between the performance of the collective behavior and network metrics for both the LTM and LFC^{12, 14} (Supplementary Figs. S2, S5 & S6 for point distributions). The Spearman's correlation is defined by

$$r_s = \frac{\operatorname{cov}(\operatorname{rg}_X, \operatorname{rg}_Y)}{\operatorname{std}(\operatorname{rg}_X)\operatorname{std}(\operatorname{rg}_Y)},\tag{9}$$

432 W

with rg_X being the rank of the metric, cov(X) and std(X) the covariance and standard deviation respectively.

Given the fact that the WS networks are generated by varying one single free parameter (the rewiring probability p), the associated network metrics are inevitably correlated. As a consequence, we are unable to distinguish the individual effects of each network metric for a given average degrees $\langle k \rangle$ (insert of Fig. 2(b)). To overcome this, we generate networks of different average degrees $k \in \{4, 6, ..., 32\}$, and consider a sampled set of these networks for which C and R_g vary independently of each other (insert of Fig. 2(c)). However, as shown in Refs.^{11, 12}, the collective frequency response H^2 is notably influenced by the degree distribution, and so are the network metrics considered $\chi \in \{C, \ell, R_g\}^{14, 59, 60}$. To account for that degree dependency, we normalize all quantities involved, with the normalized quantity denoted by an

overbar. First, the normalized collective frequency response is given by

$$\bar{H}^2(\boldsymbol{\omega}, k, p) = \frac{H^2(\boldsymbol{\omega}, k, p)}{H^2(\boldsymbol{\omega}, k, p_{\text{max}})},\tag{10}$$

in which $p_{\max}(\omega, k)$ is the rewiring probability that yields the largest $H^2(\omega, k, p)$. Note that $\overline{H}^2(\omega) \leq 1$. Second, the normalized clustering coefficient is defined as

$$\bar{C}(k,p) = \frac{C(k,p)}{C(k,p=0)},$$
(11)

such that for any k the most clustered networks, obtained for p = 0, have $\bar{C} = 1$ (Supplementary Fig. S5) Third, since the distance metrics also change with $\langle k \rangle^{14,59}$, we introduce the following normalized distance metrics

$$\bar{\ell}(k,p) = \frac{\ell(k,p)}{\ell(k,p=1)},$$
(12)

$$\bar{R}_{g}(k,p) = \frac{R_{g}(k,p)}{R_{g}(k,p=1)},$$
(13)

which are based on the smallest distances, obtained with p = 1.

From all the networks generated with different *p* and $\langle k \rangle$, we construct a sample that almost fully decorrelates the clustering coefficient and the Kirchhoff index: i.e., such that $r_s(\bar{C}, \bar{R_g}) \approx 0$ (insert of Fig. 2(c), and Supplementary Fig. S3 for other subsamples of networks).

437 Nonlinear heading consensus experiments

To empirically measure the collective response-with differently paced leaders-we use the same experi-438 mental multi-robot setup as Ref.¹² with N = 10 robotic units (called 'eBots') communicating by means of 439 their so-called "swarm enabling unit"⁶⁴. These ground differential-drive robots are collectively moving 440 about a two-dimensional domain (Supplementary Fig. S10). The motion of the units is the superposition of 441 a translational motion and a rotational one. In this setup, the leader agent undergoes a constant rotational 442 motion such that its heading $\alpha_L(t)$ is governed by $\frac{d\alpha_L(t)}{dt} = \omega$, with ω denoting the frequency of the leader. 443 Its 'leader' status comes from the fact that its behavior does not depend on the follower agents. Note that 444 the agents have no way of distinguishing the leader from any other agent in the system. 445

The robot's heading is the only state-variable driven by the robot's controller regardless of the speed. Specifically, the $N_F = 9$ follower eBots seek to align their heading $\alpha_i(t)$ with that of their neighbors $\alpha_{j\sim i}(t)$. The nonlinear heading consensus algorithm determines a target heading $\overline{\alpha}$ for each unit according to

$$\overline{\alpha}_{i} = \langle \alpha \rangle_{j \sim i} = \arctan\left(\frac{\sum_{j \sim i} \sin \alpha_{j}}{\sum_{j \sim i} \cos \alpha_{j}}\right),\tag{14}$$

where $j \sim i$ denotes the set of topological neighbors of *i* in the network sense, and $\langle \cdot \rangle$ is an angular average. The nonlinear heading consensus (14) is identical to the one considered in Vicsek's model⁶³ except for the fact that we use a static topological neighborhood while a metric one was originally considered in Ref.⁶³. Each follower unit updates its target heading $\overline{\alpha}_i$ asynchronously every $\Delta T = 0.1$ s. The nonlinear heading consensus algorithm used in the experiments is a discrete-time equivalent of

$$\frac{d\alpha_i}{dt} = \omega_0 \left(\langle \alpha \rangle_{j \sim i} - \alpha_i \right), \tag{15}$$

15/<mark>21</mark>

with $\omega_0 \Delta T \gg 1$ and for times $t \gg \Delta T$. Here, ω_0 is the natural frequency of angular rotation of the eBots. The information of each neighbor's state is also updated with the same sampling rate, but not necessarily concurrently with each other or with the update of Eq. (14).

The robots are interconnected according to three fixed network topologies with $\langle k \rangle = 4$ due to size limitations of the network N = 10, namely: the connected caveman network⁵⁸ (for maximal clustering coefficient), a *k*-regular random network (for low values of *C*), and the 1D ring lattice (WS networks with p = 0 offering an intermediate level of *C*). These three fixed network topologies provide a wide range of values for the clustering coefficient as shown in Fig. 3.

Each run of the experiment starts at t = 0 with all eBots aligned with the leader: i.e., $\alpha_i(0) = \alpha_L(0) = 0 \forall i$. Each run lasts for a duration of T = 10 minutes to make sure the leader performs a meaningful number of rotations for all frequencies considered. The capacity of the N_F followers to maintain their heading aligned with that of the leader is measured by the empirical collective response¹²

$$\mathcal{H} = \sum_{i=1}^{N_F} \frac{1}{T} \int_0^T \cos(\alpha_i(t) - \alpha_L(t)) dt, \tag{16}$$

⁴⁵⁴ which is averaged over three repeated runs, for each angular speed of the leader considered.

455 **References**

- Swain, D. T., Couzin, I. D. & Leonard, N. E. Coordinated speed oscillations in schooling killifish enrich social communication. J. Nonlinear Sci. 25, 1077–1109, DOI: http://doi.org/10.1007/ s00332-015-9263-8 (2015).
- **2.** Rosenthal, S. B., Twomey, C. R., Hartnett, A. T., Wu, H. S. & Couzin, I. D. Revealing the hidden networks of interaction in mobile animal groups allows prediction of complex behavioral contagion.
 Proc. Natl. Acad. Sci. **112**, 4690–4695, DOI: http://doi.org/10.1073/pnas.1420068112 (2015).
- **3.** Sosna, M. M. G. <u>et al.</u> Individual and collective encoding of risk in animal groups. Proc. Natl. Acad. Sci. **116**, 20556–20561, DOI: <u>http://doi.org/10.1073/pnas.1905585116</u> (2019).
- **4**64 **4.** Centola, D. <u>How Behavior Spreads: The Science of Complex Contagions</u> (Princeton University Press, 2018).
- 466 5. Watts, D. J. & Strogatz, S. H. Collective dynamics of 'small-world' networks. <u>Nature</u> 393, 440–442,
 467 DOI: http://doi.org/10.1038/30918 (1998).
- **6.** Kinney, R., Crucitti, P., Albert, R. & Latora, V. Modeling cascading failures in the North American power grid. <u>The Eur. Phys. J. B</u> 46, 101–107, DOI: <u>http://doi.org/10.1140/epjb/e2005-00237-9</u> (2005).
- **7.** Koç, Y., Warnier, M., Van Mieghem, P., Kooij, R. E. & Brazier, F. M. The impact of the topology on cascading failures in a power grid model. <u>Phys. A</u> 402, 169–179, DOI: http://doi.org/10.1016/j.physa. 2014.01.056 (2014).
- **8.** Ren, W. & Beard, R. W. <u>Distributed Consensus in Multi-Vehicle Cooperative Control</u>, vol. 27 (Springer, 2008).
- **9.** Kwa. L., J. L. & Bouffanais. R. H. Kit, Optimal 476 target search swarm strategy for dynamic and tracking. In 477 Proceedings of the 19th International Conference on Autonomous Agents and MultiAgent Systems, 478
- 479 672–680, DOI: http://doi.org/http://ifaamas.org/Proceedings/aamas2020/pdfs/p672.pdf (Richland, SC,
- 480 2020).

- **10.** Barrat, A., Barthelemy, M. & Vespignani, A. <u>Dynamical Processes on Complex Networks</u> (Cambridge University Press, Leiden, 2008).
- 11. Mateo, D., Kuan, Y. K. & Bouffanais, R. Effect of correlations in swarms on collective response.
 Sci. Reports 7, 10388, DOI: http://doi.org/10.1038/s41598-017-09830-w (2017).
- Mateo, D., Horsevad, N., Hassani, V., Chamanbaz, M. & Bouffanais, R. Optimal network topology
 for responsive collective behavior. <u>Sci. Adv.</u> 5, eaau0999, DOI: <u>http://doi.org/10.1126/sciadv.aau0999</u>
 (2019).
- 13. Centola, D. & Macy, M. W. Complex contagions and the weakness of long ties. <u>Am. J. Sociol.</u> 113, 702–734, DOI: http://doi.org/10.1086/521848 (2007).
- 14. Olfati-Saber, R. small-world Ultrafast consensus in networks. In 490 Proceedings of the 2005, American Control Conference, 2371-2378, DOI: http://doi.org/10. 491 1109/acc.2005.1470321 (2005). 492
- 15. Santos, F. C. & Pacheco, J. M. Scale-free networks provide a unifying framework for the emergence of
 cooperation. Phys. Rev. Lett. 95, 098104, DOI: http://doi.org/10.1103/physrevlett.95.098104 (2005).
- 16. Centola, D., Eguíluz, V. M. & Macy, M. W. Cascade dynamics of complex propagation. <u>Phys. A: Stat. Mech. its Appl.</u> 374, 449–456, DOI: http://doi.org/10.1016/j.physa.2006.06.018
 (2007).
- 498 17. Watts, D. J. A simple model of global cascades on random networks. <u>Proc. Natl. Acad. Sci.</u> 99, 5766–5771, DOI: http://doi.org/10.1073/pnas.082090499 (2002).
- **18.** Firth, J. A. Considering complexity Animal social networks and behavioural contagions.
 Trends Ecol. & Evol. **35**, 100–104, DOI: http://doi.org/10.1016/j.tree.2019.10.009 (2020).
- 19. Romero, D. M., Meeder, B. & Kleinberg, J. Differences in the mechanics of information diffusion across topics: idioms, political hashtags, and complex contagion on twitter. In
 Proceedings of the 20th international conference on World wide web, 695–704, DOI: http://doi.org/
 10.1145/1963405.1963503 (2011).
- 20. Centola, D. The spread of behavior in an online social network experiment. <u>Science</u> 329, 1194–1197,
 DOI: http://doi.org/10.1126/science.1185231 (2010).
- Törnberg, P. Echo chambers and viral misinformation: Modeling fake news as complex contagion.
 PLOS one 13, e0203958, DOI: http://doi.org/10.1371/journal.pone.0203958 (2018).
- 22. Karsai, M., Iñiguez, G., Kaski, K. & Kertész, J. Complex contagion process in spreading of online
 innovation. J. The Royal Soc. Interface 11, 20140694, DOI: http://doi.org/10.1098/rsif.2014.0694
 (2014).
- 23. Dodds, P. S. & Watts, D. J. Universal behavior in a generalized model of contagion. <u>Phys. Rev. Lett.</u>
 92, 218701, DOI: http://doi.org/10.1103/physrevlett.92.218701 (2004).
- ⁵¹⁵ 24. Böttcher, L., Luković, M., Nagler, J., Havlin, S. & Herrmann, H. J. Failure and recovery in dynamical networks. Sci. Reports 7, 41729, DOI: http://doi.org/10.1038/srep41729 (2017).
- 25. Böttcher, L., Nagler, J. & Herrmann, H. J. Critical behaviors in contagion dynamics. <u>Phys. Rev. Lett.</u>
 118, 088301, DOI: http://doi.org/10.1103/physrevlett.118.088301 (2017).
- 26. Andreoni, J., Nikiforakis, N. & Siegenthaler, S. Predicting social tipping and norm change in controlled experiments. <u>Proc. Natl. Acad. Sci.</u> 118, DOI: http://doi.org/10.1073/pnas.2014893118
 (2021).

- ⁵²² **27.** Granovetter, M. Threshold models of collective behavior. <u>Am. J. Sociol.</u> **83**, 1420–1443, DOI: http://doi.org/10.1086/226707 (1978).
- Friedkin, N. E., Proskurnikov, A. V., Tempo, R. & Parsegov, S. E. Network science on belief system dynamics under logic constraints. <u>Science</u> 354, 321–326, DOI: http://doi.org/10.1126/science.aag2624 (2016).
- Tian, Y. et al. Social power evolution in influence networks with stubborn individuals.
 <u>IEEE Transactions on Autom. Control.</u> nil, 1–1, DOI: http://doi.org/10.1109/tac.2021.3052485
 (2021).
- **30.** Proskurnikov, A. V. & Tempo, R. A tutorial on modeling and analysis of dynamic social networks. part i. Annu. Rev. Control. **43**, 65–79, DOI: http://doi.org/10.1016/j.arcontrol.2017.03.002 (2017).
- 31. Handegard, N. O. et al. The dynamics of coordinated group hunting and collective information transfer among schooling prey. Curr. Biol. 22, 1213–1217, DOI: http://doi.org/10.1016/j.cub.2012.04.050
 (2012).
- ⁵³⁵ **32.** Couzin, I. D., Krause, J. <u>et al.</u> Self-organization and collective behavior in vertebrates. Adv. Study Behav. **32**, 10–1016 (2003).
- ⁵³⁷ **33.** Krause, J. & Ruxton, G. D. Living in Groups (Oxford University Press, 2002).
- 34. Kastberger, G., Schmelzer, E. & Kranner, I. Social waves in giant honeybees repel hornets. <u>PLoS ONE</u>
 3, e3141, DOI: http://doi.org/10.1371/journal.pone.0003141 (2008).
- ⁵⁴⁰ **35.** Radakov, D. V. Schooling in the Ecology of Fish (J. Wiley, 1973).
- **36.** Attanasi, A. <u>et al.</u> Information transfer and behavioural inertia in starling flocks. <u>Nat. Phys.</u> **10**, 691–696, DOI: http://doi.org/10.1038/nphys3035 (2014).
- 37. Cavagna, A., Giardina, I. & Grigera, T. S. The physics of flocking: Correlation as a compass from
 experiments to theory. <u>Phys. Reports</u> 728, 1–62, DOI: http://doi.org/10.1016/j.physrep.2017.11.003
 (2018).
- 38. Attanasi, A. <u>et al.</u> Collective behaviour without collective order in wild swarms of midges.
 PLOS Comput. Biol. 10, e1003697, DOI: http://doi.org/10.1371/journal.pcbi.1003697 (2014).
- 39. Cavagna, A. et al. Flocking and turning: a new model for self-organized collective motion.
 J. Stat. Phys. 158, 601–627, DOI: http://doi.org/10.1007/s10955-014-1119-3 (2014).
- 40. Li, L. <u>et al.</u> Vortex phase matching as a strategy for schooling in robots and in fish. <u>Nat. Commun.</u>
 11, 5408, DOI: http://doi.org/10.1038/s41467-020-19086-0 (2020).
- 41. Li, L., Ravi, S., Xie, G. & Couzin, I. D. Using a robotic platform to study the influence of relative tailbeat phase on the energetic costs of side-by-side swimming in fish.
 Proc. Royal Soc. A: Math. Phys. Eng. Sci. 477, rspa.2020.0810, DOI: http://doi.org/10.1098/rspa. 2020.0810 (2021).
- 42. Pirani, M., Shahrivar, E. M. & Sundaram, S. Coherence and convergence rate in networked dynamical
 systems. In 2015 54th IEEE Conference on Decision and Control (CDC), 968–973, DOI: http://doi.
 org/10.1109/cdc.2015.7401998 (2015).
- 43. Baumann, F., Sokolov, I. M. & Tyloo, M. A laplacian approach to stubborn agents and their role in opinion formation on influence networks. <u>Phys. A: Stat. Mech. its Appl.</u> 557, 124869, DOI: http://doi.org/10.1016/j.physa.2020.124869 (2020).

- 44. Zhong, Y. D. & Leonard, N. E. A continuous threshold model of cascade dynamics. In
 2019 IEEE 58th Conference on Decision and Control (CDC), 1704–1709, DOI: http://doi.org/10.
 1109/cdc40024.2019.9029844 (2019).
- 45. O'Sullivan, D. J. P., O'Keeffe, G. J., Fennell, P. G. & Gleeson, J. P. Mathematical modeling of complex contagion on clustered networks. <u>Front. Phys.</u> 3, 71, DOI: http://doi.org/10.3389/fphy.2015.00071 (2015).
- 46. Peng, H., Nematzadeh, A., Romero, D. M. & Ferrara, E. Network modularity controls the speed of information diffusion. <u>Phys. Rev. E</u> 102, 052316, DOI: <u>http://doi.org/10.1103/physreve.102.052316</u>
 (2020).
- 47. Barthelemy, M., Barrat, A., Pastor-Satorras, R. & Vespignani, A. Dynamical patterns of epidemic outbreaks in complex heterogeneous networks. J. Theor. Biol. 235, 275–288, DOI: http://doi.org/https://doi.org/10.1016/j.jtbi.2005.01.011 (2005).
- 48. Karsai, M. et al. Small but slow world: How network topology and burstiness slow down spreading.
 Phys. Rev. E 83, 025102, DOI: http://doi.org/10.1103/physreve.83.025102 (2011).
- 49. Delvenne, J., Lambiotte, R. & Rocha, L. E. C. Diffusion on networked systems is a question of time
 or structure. Nat. Commun. 6, 7366, DOI: http://doi.org/10.1038/ncomms8366 (2015).
- 578 50. Starnini, M., Machens, A., Cattuto, C., Barrat, A. & Pastor-Satorras, R. Immunization strategies
 579 for epidemic processes in time-varying contact networks. J. Theor. Biol. 337, 89–100, DOI: http://doi.org/https://doi.org/10.1016/j.jtbi.2013.07.004 (2013).
- **51.** Lawyer, G. Understanding the influence of all nodes in a network. <u>Sci. Reports</u> **5**, 8665, DOI: http://doi.org/10.1038/srep08665 (2015).
- 583 52. Holme, P. & Rocha, L. E. C. Impact of misinformation in temporal network epidemiology. <u>Netw. Sci.</u>
 7, 52–69, DOI: http://doi.org/10.1017/nws.2018.28 (2019).
- 53. Young, G. F., Scardovi, L., Cavagna, A., Giardina, I. & Leonard, N. E. Starling flock networks
 manage uncertainty in consensus at low cost. <u>PLOS Comput. Biol.</u> 9, e1002894, DOI: http://doi.org/
 10.1371/journal.pcbi.1002894 (2013).
- 54. Vicsek, T. & Zafeiris, A. Collective motion. <u>Phys. Reports</u> 517, 71–140, DOI: http://doi.org/10.1016/
 j.physrep.2012.03.004 (2012).
- 590 55. Amelkin, V., Bullo, F. & Singh, A. K. Polar opinion dynamics in social networks.
 591 <u>IEEE Transactions on Autom. Control.</u> 62, 5650–5665, DOI: http://doi.org/10.1109/TAC.2017.
 592 2694341 (2017).
- 593 **56.** Mastroeni, L., Vellucci, P. & Naldi, M. Agent-based models for opinion formation: a bibliographic 594 survey. IEEE Access **7**, 58836–58848, DOI: http://doi.org/10.1109/access.2019.2913787 (2019).
- 595 **57.** Olfati-Saber, R., Fax, J. A. & Murray, R. M. Consensus and cooperation in networked multi-agent 596 systems. Proc. IEEE **95**, 215–233, DOI: http://doi.org/10.1109/jproc.2006.887293 (2007).
- 58. Watts, D. J. Networks, dynamics, and the small-world phenomenon. <u>Am. J. Sociol.</u> 105, 493–527, DOI: http://doi.org/10.1086/210318 (1999).
- 599 59. Ellens, W., Spieksma, F., Van Mieghem, P., Jamakovic, A. & Kooij, R. E. Effective graph resistance.
 Linear Algebr. its Appl. 435, 2491–2506, DOI: http://doi.org/10.1016/j.laa.2011.02.024 (2011).

- 601 60. Kooij, R. E., Horsevad, N. S. & Bouffanais, R. Tuning the clustering coefficient of generalized circulant networks. Phys. A: Stat. Mech. its Appl. 578, 126088, DOI: http://doi.org/https://doi.org/10.
 603 1016/j.physa.2021.126088 (2021).
- 604 **61.** Dorigo, M., Theraulaz, G. & Trianni, V. Swarm robotics: Past, present, and future. Proc. IEEE **109**, 1152–1165, DOI: http://doi.org/10.1109/jproc.2021.3072740 (2021).
- 606 62. Chen, D. et al. Coordinating directional switches in pigeon flocks: the role of nonlinear interactions.
 Royal Soc. Open Sci. 8, nil, DOI: http://doi.org/10.1098/rsos.210649 (2021).
- 608 63. Vicsek, T., Czirók, A., Ben-Jacob, E., Cohen, I. & Shochet, O. Novel type of phase transition in a
 system of self-driven particles. <u>Phys. Rev. Lett.</u> 75, 1226, DOI: http://doi.org/10.1103/PhysRevLett.
 75.1226 (1995).
- 611 **64.** Chamanbaz, M. et al. Swarm-enabling technology for multi-robot systems. Front. Robotics AI **4**, 12, 612 DOI: http://doi.org/10.3389/frobt.2017.00012 (2017).
- 613 65. Iacopini, I., Petri, G., Barrat, A. & Latora, V. Simplicial models of social contagion. <u>Nat. Commun.</u>
 10, 2485, DOI: http://doi.org/10.1038/s41467-019-10431-6 (2019).
- 615 66. Punzo, G., Young, G. F., Macdonald, M. & Leonard, N. E. Using network dynamical influence to
 616 drive consensus. Sci. Reports 6, 26318, DOI: http://doi.org/10.1038/srep26318 (2016).
- 617 67. Ogata, K. Modern Control Engineering (Prentice Hall, 2010).

Acknowledgements (not compulsory)

This work is partially supported by the National Research Foundation (NRF) under its National Cybersecurity R&D Programme (Award No. NRF2014NCR-NCR001-040). The authors also acknowledge the support from the SUTD-MIT International Design Center under the Grant #IDG31900101. A.B. is partially supported by the Agence Nationale de la Recherche (ANR) project DATAREDUX (ANR-19-CE46-0008).

Author contributions statement

N.H., D.M. and R.B. designed the study and the experiment. N.H. and D.M. developed the analytical and
numerical tools. D.M. and R.B. conceived the experiments. N.H. conducted the numerical calculations
and simulations. A.B., R.E.K, D.M., R.B and N.H. analyzed the data and results. N.H. conducted the
experiments. All authors wrote and reviewed the manuscript.

628 Competing interests

629 The authors declare no competing interests

Data availability

All data needed to evaluate the conclusions in the paper are present in the paper and/or the Supplementary

⁶³² Information. Additional data related to this paper may be requested from the authors.

Code availability

All codes developed for this study are available at https://github.com/Horsevad/Simple_to_

635 complex_contagion_in_collective_decision-making

Supplementary Information

637 Supplementary Information accompanies this paper.