

Dispersal syndromes can link intraspecific trait variability and meta-ecosystem functioning

Allan Raffard, Elvire Bestion, Julien Cote, Bart Haegeman, Nicolas

Schtickzelle, Staffan Jacob

► To cite this version:

Allan Raffard, Elvire Bestion, Julien Cote, Bart Haegeman, Nicolas Schtickzelle, et al.. Dispersal syndromes can link intraspecific trait variability and meta-ecosystem functioning. Trends in Ecology & Evolution, In press, 37 (4), pp.322-331. 10.1016/j.tree.2021.12.001 . hal-03603063

HAL Id: hal-03603063 https://hal.science/hal-03603063

Submitted on 9 Mar 2022

HAL is a multi-disciplinary open access archive for the deposit and dissemination of scientific research documents, whether they are published or not. The documents may come from teaching and research institutions in France or abroad, or from public or private research centers. L'archive ouverte pluridisciplinaire **HAL**, est destinée au dépôt et à la diffusion de documents scientifiques de niveau recherche, publiés ou non, émanant des établissements d'enseignement et de recherche français ou étrangers, des laboratoires publics ou privés.

1	Dispersal syndromes can link intraspecific trait variability and meta-ecosystem functioning			
2				
3	Allan Raffard ^{1*} , Elvire Bestion ² , Julien Cote ³ , Bart Haegeman ² , Nicolas Schtickzelle ¹ &			
4	Staffan Jacob ²			
5				
6	¹ Université catholique de Louvain, Earth and Life Institute, Biodiversity Research Centre, Louvain-			
7	la-Neuve, Belgium			
8	² Station d'Écologie Théorique et Expérimentale du CNRS à Moulis, Moulis, France.			
9	³ CNRS, UPS, IRD, Laboratoire Évolution et Diversité Biologique, UAR 5174, 31062, Cedex 9			
10	Toulouse, France			
11				
12	*allan.raffard@uclouvain.be			
13	Trends in Ecology and Evolution, 2022, Vol. 37, No. 4, pages 322-331, DOI:			
14	https://doi.org/10.1016/j.tree.2021.12.001			
15	This manuscript version is made available under the CC-BY-NC-ND 4.0 license			
16	https://creativecommons.org/licenses/by-nc-nd/4.0/			

18 Highlights

19 Dispersal is a key process for the dynamics and functioning of meta-communities and meta-20 ecosystems. Meta-ecosystem theory however does not fully integrate the possible effects of 21 dispersal, largely assuming random diffusion of organisms and nutrients, contrasting with 22 rising empirical evidence for intraspecific variability in dispersal strategies.

Dispersal is often associated with a suite of phenotypic traits, forming dispersal syndromes.
Since phenotypic variability is now acknowledged as a key factor mediating ecosystem
dynamics, we argue that dispersal syndromes can link trait-based ecology and metaecosystem functioning together.

We highlight that the dispersal of individuals can be associated with functional effect traits
and can therefore alter trophic and nutrient-mediated interactions in ecosystems. We illustrate
how the association between dispersal tendency and functional traits can modify the spatial
heterogeneity of ecosystems.

31

32 Abstract

33 Dispersal mediates the flows of organisms in meta-communities and subsequently energy and material flows in meta-ecosystems. Individuals within species often vary in dispersal 34 tendency depending on their phenotypic traits (i.e., dispersal syndromes), but the implications 35 36 of dispersal syndromes for meta-ecosystems have been rarely studied. Using empirical 37 examples on vertebrates, arthropods and microbes, we highlight that key functional traits can be linked to dispersal. We argue that this coupling between dispersal and functional traits can 38 39 have consequences for meta-ecosystem functioning, mediating flows of functional traits and thus the spatial heterogeneity of ecosystem functions. As dispersal syndromes may be 40 41 genetically determined, the spatial heterogeneity of functional traits may be further carried-42 over across generations and link meta-ecosystem functioning to evolutionary dynamics.

- 43 Keywords: Dispersal syndrome, phenotypic variability, animal movement, ecosystem
- 44 functioning.

46 Role of dispersal in meta-communities and meta-ecosystems

47 The rise of trait-based ecology (see Glossary) has emphasised the importance of individual trait variability for community structure and ecosystem functioning [1,2]. Key frameworks 48 49 have been elaborated to forecast ecosystem functioning from individual traits, such as the metabolic theory of ecology and ecological stoichiometry [3,4]. Functional traits (particularly 50 51 functional effect traits, sensu [2]) indeed allow inferring causal mechanisms (e.g., body size 52 alters resource partitioning) that help understanding key ecosystem properties such as the 53 biodiversity-ecosystem functioning relationships. By determining biotic interactions in communities, the variability of functional traits affects species coexistence and matter fluxes 54 55 (i.e. chemical elements, including nutrients) in food webs, ultimately altering ecosystem 56 processes [5].

57 Nonetheless, research on the effects of individual trait variability on ecosystems still 58 rarely considers the spatial structure of the environment [6-8]. Food webs in local 59 communities can indeed be connected by spatial flows of organisms forming a food web 60 meta-community [7]. Dispersal can affect biotic interactions (e.g., predation) in food web 61 meta-communities, modifying species coexistence within communities [9,10]. These exchanges of organisms between local communities can modify nutrient fluxes within the 62 landscape that, added to abiotic energy and materials fluxes between and within local 63 64 ecosystems, form meta-ecosystems. Dispersal of organisms is a key process linking populations and communities, and the resulting fluxes of nutrients sequestered in organisms 65 among habitats form a central part of meta-ecosystem dynamics as they affect primary 66 67 production, consumption and decomposition [11–13].

68 While dispersal was mostly considered as a rate in meta-community and meta-ecosystem 69 literature, it is now widely acknowledged to be a non-random process resulting from several 70 environmental factors, phenotypic traits and their interactions [14]. For instance, niche

71 breadth and life-history traits are correlated with dispersal variability among species [15]. 72 Within species, dispersal decision of individuals can also depend upon their phenotype, involving morphological, physiological or behavioural characteristics correlated with 73 74 dispersal. For instance, in rodents, dispersers are often more active, bolder and explore more than residents [16]. Similarly, polymorphism (e.g. wing length of insects) is often associated 75 76 with dispersal distance [17]. Such correlation or co-occurrence between a suite of phenotypic 77 traits and dispersal forms a dispersal syndrome [14,16,18,19], that may result from multiple 78 ecological and evolutionary processes (Box 1).

79 Dispersal syndromes are known to affect the spatial heterogeneity of functional traits and 80 in turn mediate intra/interspecific interactions and meta-community dynamics [20-22]. 81 However, whether this variability in the movements of organisms and their phenotypic traits 82 in landscapes can in turn modify the flows of energy and materials and affect food web meta-83 community and meta-ecosystem functioning is rarely studied theoretically or empirically. 84 Here, we build upon empirical evidence on vertebrates, arthropods and microorganisms to 85 highlight that traits classically integrated into trait-based ecology and known for their role in 86 ecosystem functioning can be linked to dispersal propensity. Based on this evidence for dispersal syndromes as a linkage between trait-based ecology and ecosystem functioning, we 87 88 point out potential implications of these dispersal syndromes for meta-ecosystem functioning 89 (Figure 1). We explore the consequences of dispersal syndromes and their evolution for the 90 spatial heterogeneity of ecosystem functions.

91

92 On the ecosystem importance of dispersal-related traits

93 The phenotypic structure of populations has received strong consideration from ecologists, 94 and the description of functional effect traits has allowed a mechanistic understanding of the 95 effects of individuals on ecosystems [2,23]. The variability of functional traits within a 96 species can be large [24], and can modify the strength of trophic and non-trophic interactions, 97 such as nutrient recycling within an ecosystem [25]. For example, consistent differences in 98 foraging behaviour in pale chubs (*Zacco platypus*) alter trophic cascades [26]; morphology of 99 mandible in shredders (*Gammarus fossarum*) drives decomposition rate [27]. Functional traits 100 and their intraspecific variability have hence consequences for species coexistence, 101 community structure, and subsequently drive the flows of energy and materials within and 102 among ecosystems.

103 Key functional traits have been found to be related to individual dispersal propensity: 104 in Table 1, we provide a list of relationships within the same species between dispersal and 105 phenotypic traits on the one hand, and between these phenotypic traits and functional effect 106 traits (sometimes even ecosystem functions) on the other hand. As such, in a freshwater fish 107 (Salmo trutta), higher dispersal propensities are associated with larger body sizes [28], a trait 108 correlated in this species with nutrient excretion rate [29] and known as key for ecosystem 109 functioning [30]. Moreover, movements of dispersers can be associated with higher metabolic 110 costs compared to residents [31] - metabolism is a key trait for ecosystem functioning [3] -111 which can induce higher consumption rates to counterbalance the energetic expenditure (as 112 found in the butterfly Melitaea cinxia. [32,33]). Finally, dispersal is often part of a general behavioural syndrome involving multiple behavioral traits [34]. In the signal crayfish 113 114 (Pacifastacus leniusculus), individuals staying in core populations (i.e., residents) of an 115 invasion front are more aggressive [35], which can alter multiple dimensions of ecosystems 116 such as trophic interactions in food webs [36,37].

117 Because of dispersal syndromes, individuals moving within a landscape can carry 118 different functional traits from individuals staying locally, and spatially heterogeneous 119 distribution of environmental conditions (e.g., environmental gradients, source-sink systems) 120 can make the fluxes of individual phenotypes asymmetric. Therefore, spatial variability of

functional traits can be generated among landscapes, potentially modifying the interactions 121 122 within meta-communities and in turn material and energy fluxes in meta-ecosystems. These 123 altered fluxes can affect two essential and intertwined dimensions of ecosystems: the strength 124 of trophic interactions and nutrient recycling. Especially, trophic interactions govern food 125 web structure in meta-communities, with subsequent effects on biomass production that are 126 key for meta-ecosystems functioning. First, dispersal syndromes can modify the spatial heterogeneity of traits linked to energy and nutritional needs of organisms, consequently 127 128 modifying trophic interactions [3,36,38]. For instance, in decomposer species, dispersers may 129 display higher litter consumption, hence affecting the decomposition rate of organic matter, 130 although this effect varies among species [39]. In mosquitofish (Gambusia affinis), dispersers 131 are less sociable than residents, which affects prey biomass because sociability is correlated 132 with food intake [40]. Dispersal-related morphological traits can also be important for 133 ecosystem functioning. In pygmy grasshoppers (Tetrix subatala), a morphological 134 specialisation for dispersal (i.e., fully developed wings) is associated with a different diet 135 compared to wingless individuals [41]. This can potentially affect the recipient ecosystem 136 through altered trophic interactions. These examples show that dispersal syndromes can affect 137 material fluxes in food webs and thus ecosystem functions, such as decomposition of organic 138 matter, through changes in trophic interactions (Table 1) [42].

Second, dispersal syndromes can produce **nutrient-mediated effects**, modifying nutrient and detritus influxes in ecosystems, both qualitatively and quantitatively [22]. In a freshwater fish (*Salmo trutta*), larger individuals disperse farther than smaller individuals [28] and display higher nutrient excretion rates (i.e., N and P) [29]. Such intraspecific variability in nutrient excretion rate, resulting from catabolic and homeostatic mechanisms, is large enough to generate functional differences among ecosystems, notably concerning primary production [30,43]. Differences between residents and dispersers may affect the spatial variability of 146 productivity in meta-ecosystems. For example, in phosphorus-limited habitats, individuals 147 with a higher phosphorus excretion rate cause an increased biomass of primary producers 148 [44]. Organic material recycling might also be altered by differential mortality between 149 residents and dispersers induced by the costs of dispersal. For instance, dispersers can have a 150 higher parasite load than residents [45], which may increase mortality and thus alter the 151 stocks of dead organic matter. Moreover, the stoichiometry of organisms is an important factor governing ecosystem functions [4], and has recently been discussed as a key parameter 152 153 linking dispersal to meta-ecosystems [22]. Intraspecific variability of stoichiometry has been 154 documented [4], and several studies suggest that differences between residents and dispersers 155 are likely. For instance, differences in chemical composition (e.g., lipid, triglyceride reserves) 156 between residents and dispersers have been found in marine fish [46] and insects [47]. Since 157 chemical compounds within organisms consist of different proportions of the basic elements, 158 differences in molecular traits (e.g., RNA content) and key physiological functions are 159 expected to be associated with variability in organisms' stoichiometry [48,49]. The potential 160 for dispersal syndromes to include stoichiometric variability might thus result in altered 161 nutrient flows among local ecosystems. Studying the three-way association between dispersal, 162 stoichiometry and ecosystem functioning is an important future challenge [22], especially 163 since dispersal can couple distant (but often similar) ecosystems, while resource flows mostly 164 occur locally [50].

165

166 Implications of dispersal syndromes for meta-ecosystem functioning

Meta-community research has emphasized the central role of dispersal as a process linking biotic interactions, and global rates of material flows (through both abiotic and biotic fluxes) among local ecosystems are core to meta-ecosystem theory [10,51]. However, dispersal can be differenciated from abiotic fluxes as it can alter spatial distribution of organisms, 171 mediating directly biotic interactions, in addition to modify nutrient fluxes. For instance, 172 increasing dispersal rate tends to homogenize food webs and functions across space in a non-173 linear manner, above a certain threshold [9,10,51] (though increasing consumer dispersal can 174 also generate spatial heterogeneity, e.g., [52]). Yet, dispersal is more than just movement rate 175 or distance, it also includes the phenotypic characteristics of resident and disperser 176 individuals, and therefore a potential different package of flowed nutrients (i.e., dispersing 177 individuals). However, the potential for differences between dispersers and residents in 178 multiple functional traits is currently not integrated in meta-ecosystem theory.

179 As highlighted above, dispersal syndromes often involve functional traits of major 180 importance for ecosystem functioning (Table 1). The heterogeneity of phenotypic 181 distributions resulting from dispersal syndromes, i.e., when dispersers have different 182 phenotypes than residents in heterogeneous landscapes, may thus generate spatial 183 differentiation in ecosystem functioning. For instance, the establishment of individuals or 184 species in novel habitats as occurring during recolonization or range shifts may be associated 185 with a non-random subset of traits, such as body mass or diet. This generates spatial 186 heterogeneity in functional trait distribution [53] and in turn affecting resource fluxes and thus 187 ecosystem biomass. Therefore, any biased flow of functional traits carried by dispersers in 188 heterogeneous landscapes may modify the spatial heterogeneity of meta-ecosystems, whose 189 importance could depend upon nutrient flows (Box 2).

190 The effects of dispersal on meta-ecosystems are known to depend on the rate of 191 dispersal in classic theory. With dispersal syndromes, since dispersers differ from residents, 192 differences in dispersal rate do not only change the total flow of organisms within meta-193 ecosystems, but also mediate the spatial distribution of functional trait values (Box 2). For 194 instance, in a scenario where dispersers consume more resources than residents (as found in 195 [39]), intermediate dispersal rates would alter the heterogeneity of biomass consumption at

the meta-ecosystem scale compared to a scenario in which individuals disperse regardless of
their phenotype. Thus the heterogeneity in resource standing stock can be modified (Box 2).
Therefore, developing an integrative framework including dispersal syndromes in a metaecosystem might benefit our understanding of spatially structured environments.

200 Importantly, dispersal syndromes can differ among populations or species [14–16]. 201 Environmental conditions and evolutionary processes can strongly shape dispersal syndromes 202 [19]. The direction and the strength of covariations as well as the traits involved in dispersal 203 syndromes are the result of an evolutionary history where biotic interactions and landscape 204 configuration play a key role (e.g., [19,54], Box 1). The resulting variability in dispersal 205 syndromes and thus of flows of functional traits might alter meta-ecosystem dynamics 206 through trophic interactions and nutrient-mediated effects. For instance, when dispersal is 207 associated with high competitive abilities (e.g., due to higher aggressiveness as found in 208 bluebirds [55]), an increased dispersal rate would lead to an increase in competition strength 209 in colonized habitats. On the contrary, dispersers can often be poorer competitors (e.g., 210 competition-colonisation trade-off, costs of dispersal, local exclusion of poorer competitors) 211 [31,56]. If competitive interactions drive community composition, the consequences of dispersal for community composition, and subsequently the level and stability of ecosystem 212 213 functions are likely to depend on the form of dispersal syndromes and thus on their ecological 214 and evolutionary drivers.

The role of evolutionary processes for ecosystem functioning has been studied at the local scale [23]. At the meta-community level, Urban & Skelly [57] have drawn a framework integrating the evolution of intraspecific trait variation in meta-communities. They emphasized that genetically based trait variation might be a major component of metacommunity structure affecting species coexistence. Therefore, by extending this concept, dispersal syndromes can have two main roles in the evolutionary dynamics of meta-

221 communities and meta-ecosystems: eco-evolutionary dynamics and local adaptations. First, 222 since the evolution of intraspecific variability of dispersal and its associations with 223 phenotypic variability depend on biotic and abiotic conditions, the existence and form of 224 dispersal syndromes are likely to vary in space and time [19]. Therefore, eco-evolutionary 225 feedbacks between dispersal and meta-ecosystem functioning can arise because of 226 environmental fluctuations, due to the dependency of dispersal syndromes on abiotic 227 conditions and its effect on ecosystem functions. The consequences of dispersal for meta-228 ecosystems are expected to differ depending on the nature of the syndrome (above and Box 229 2). Therefore, integrating the evolutionary dynamics of dispersal-related traits into meta-230 ecosystem theories should help understand how ecosystem functioning varies in the face of 231 environmental changes.

232 Second, dispersal is generally expected to slow down adaptation by homogenizing 233 local gene pools, at least over a certain threshold. Nonetheless, theoretical and experimental 234 studies showed that it may instead promote local adaptation and thus population phenotypic 235 differentiation when individuals choose to disperse and settle in habitats that better suit their 236 phenotype [58]. Since dispersal syndromes are also expected to generate spatial heterogeneity 237 of phenotypic traits, the interaction between dispersal syndromes and habitat choice might alter the dynamics of trait variation within and between populations. Whether dispersal 238 239 syndromes are fixed at the scale of population or species or depend on environmental 240 conditions (Box 1) might generate dynamic phenotypic flows in meta-ecosystems according 241 to evolutionary dynamics (e.g., local adaptation) and ecological context. By modifying trait 242 dynamics within and among populations, dispersal syndromes might hence alter functional 243 divergences among food webs and ecosystems across generations. Indeed, functional traits linked to dispersal propensity may be inherited across generations and so may be the 244 245 consequences of these traits for ecosystem functioning [59]. Investigating the potential for

such eco-evolutionary dynamics of dispersal to affect biotic interactions and as a result foodwebs and ecosystems is of particular importance.

248

249 Concluding remarks

250 Dispersal syndromes mediate phenotypic distributions and hence interaction strength 251 and nutrient release in ecological networks and thus may play a major role in meta-ecosystem 252 functioning. We especially pointed out that links between dispersal and traits of key 253 importance for ecosystem functioning can modify trophic interactions and material fluxes. For 254 example, dispersal syndromes can make dispersal increase spatial heterogeneity in ecosystem 255 functioning relative to cases without dispersal syndromes. Predictions regarding spatial 256 dynamics of meta-ecosystems may hence benefit from the integration of dispersal syndromes. 257 Yet, dispersal syndromes can greatly vary across species in both direction and traits involved, 258 which might affect the consequences for meta-ecosystems as illustrated in Box 2. Improving 259 our understanding of the role of dispersal for the spatial dynamics of meta-ecosystems will 260 thus require further effort in integrating dispersal syndromes in meta-ecosystem theoretical 261 frameworks, but also increased investigation of the ecological and evolutionary drivers of 262 dispersal syndromes.

Modelling approaches can be a powerful method to evaluate the role of phenotypic-263 264 dependent dispersal for meta-ecosystem functioning. For instance, existing models (see for 265 example [22,52]) can be modified to implement dispersal syndromes. It would allow to 266 determine whether the phenotypic differences between dispersing and non-dispersing 267 individuals might result in an increased complexity in ecological interactions, potentially 268 quantitatively or qualitatively altering meta-ecosystems functioning and stability (e.g., [60]). 269 Such models should further allow assessing whether and how the evolution of dispersal 270 syndromes alter meta-ecosystem dynamics. The evolution of dispersal syndromes is important

to account for since anthropogenic pressures change the environmental conditions that areknown to shape dispersal syndromes (e.g., habitat fragmentation).

273 Transposing those predictions to nature is challenging due to the inherent large scale 274 of meta-ecosystem frameworks [8], but correlative approaches in the field coupled with 275 adequate statistics (e.g., structural equation modelling) can bring insights on the relationships 276 between dispersal syndromes, spatially structured diversity and ecosystem patterns. A further 277 necessary step to identify whether dispersal syndromes directly or indirectly affect meta-278 ecosystems will be to take advantage of the increasingly used micro/mesocosm experiments. 279 Manipulating dispersal syndromes (i.e., shape and variance) and key characteristics of the 280 environment (e.g., abiotic conditions, habitat fragmentation) in simplified meta-ecosystems is 281 an essential step forward for our comprehension of the effects of dispersal syndromes on 282 biodiversity, biomass production and stability of meta-ecosystems. Understanding the role of 283 variability of dispersal for meta-ecosystem functioning is an exciting and challenging topic 284 for years to come (see Outstanding Questions). In a world where human activities are 285 constantly shaping landscape structure, considering those issues might also help design 286 ecological applications, such as conservation strategies.

287

288 Acknowledgements

AR is supported by a F.R.S.-FNRS research project (PDR T.0211.19) awarded to NS in collaboration with SJ. NS is Senior Research Associate of the F.R.S.-FNRS and supported by an Action de Recherche Concertée grant (ARC 18/23-095). SJ, EB, BH and JC are part of TULIP (Laboratory of Excellence Grant ANR-10 LABX-41), SJ is supported by the Agence Nationale de la Recherche for the project CHOOSE (ANR-19-CE02-0016), and JC by the European Research Council (ERC) under the European Union's Horizon 2020 research and

- innovation programme (grant agreement No 817779). This paper is contribution BRCXXX of
- 296 the Biodiversity Research Center at UCLouvain.

- 298 References
- Mcgill, B. *et al.* (2006) Rebuilding community ecology from functional traits. *Trends Ecol. Evol.* 21, 178–185
- 301 2 Violle, C. et al. (2007) Let the concept of trait be functional! Oikos 116, 882–892
- 302 3 Brown, J.H. *et al.* (2004) Toward a metabolic theory of ecology. *Ecology* 85, 1771–1789
- Leal, M.C. *et al.* (2016) The ecology and evolution of stoichiometric phenotypes. *Trends Ecol. Evol.* DOI: 10.1016/j.tree.2016.11.006
- Díaz, S. *et al.* (2013) Functional traits, the phylogeny of function, and ecosystem service
 vulnerability. *Ecol. Evol.* 3, 2958–2975
- 307 6 Loreau, M. *et al.* (2003) Meta-ecosystems: a theoretical framework for a spatial
 308 ecosystem ecology. *Ecol. Lett.* 6, 673–679
- 309 7 Massol, F. *et al.* (2011) Linking community and ecosystem dynamics through spatial
 310 ecology: An integrative approach to spatial food webs. *Ecol. Lett.* 14, 313–323
- 311 8 Gonzalez, A. *et al.* (2020) Scaling-up biodiversity-ecosystem functioning research. *Ecol.* 312 *Lett.* 23, 757–776
- 313 9 Loreau, M. *et al.* (2003) Biodiversity as spatial insurance in heterogeneous landscapes.
 314 *Proc. Natl. Acad. Sci.* 100, 12765–12770
- Thompson, P.L. and Gonzalez, A. (2017) Dispersal governs the reorganization of
 ecological networks under environmental change. *Nat. Ecol. Evol.* 1, 0162
- Lundberg, J. and Moberg, F. (2003) Mobile link organisms and ecosystem functioning:
 implications for ecosystem resilience and management. *Ecosystems* 6, 0087–0098
- 319 12 Gravel, D. *et al.* (2010) Source and sink dynamics in meta-ecosystems. *Ecology* 91, 2172–
 320 2184
- 321 13 Gravel, D. *et al.* (2010) Patch dynamics, persistence, and species coexistence in
 322 metaecosystems. *Am. Nat.* 176, 289–302
- 14 Clobert, J. *et al.* (2009) Informed dispersal, heterogeneity in animal dispersal syndromes
 and the dynamics of spatially structured populations. *Ecol. Lett.* 12, 197–209
- 325 15 Stevens, V.M. *et al.* (2014) A comparative analysis of dispersal syndromes in terrestrial
 326 and semi-terrestrial animals. *Ecol. Lett.* 17, 1039–1052
- Le Galliard, J.-F. *et al.* (2012) Patterns and processes of dispersal behaviour in arvicoline
 rodents: dispersal mechanisms in microtine rodents. *Mol. Ecol.* 21, 505–523
- 329 17 Zera, A.J. and Denno, R.F. (1997) Physiology and ecology of dispersal polymorphism in
 330 insects. *Annu. Rev. Entomol.* 42, 207–230
- 331 18 Sih, A. *et al.* (2004) Behavioral syndromes: an integrative overview. *Q. Rev. Biol.* 79, 241–
 332 277
- 19 Cote, J. *et al.* (2017) Evolution of dispersal strategies and dispersal syndromes in
 fragmented landscapes. *Ecography* 40, 56–73
- 335 20 Jacob, S. *et al.* (2015) Habitat matching and spatial heterogeneity of phenotypes:
- implications for metapopulation and metacommunity functioning. *Evol. Ecol.* 29, 851–871

- Jacob, S. *et al.* (2019) Variability in dispersal syndromes is a key driver of metapopulation
 dynamics in experimental microcosms. *Am. Nat.* 194, 613–626
- Massol, F. *et al.* (2017) How life-history traits affect ecosystem properties: effects of
 dispersal in meta-ecosystems. *Oikos* 126, 532–546
- 342 23 Matthews, B. *et al.* (2011) Toward an integration of evolutionary biology and ecosystem
 343 science. *Ecol. Lett.* 14, 690–701
- Siefert, A. *et al.* (2015) A global meta-analysis of the relative extent of intraspecific trait
 variation in plant communities. *Ecol. Lett.* 18, 1406–1419
- Raffard, A. *et al.* (2019) The community and ecosystem consequences of intraspecific
 diversity: a meta-analysis. *Biol. Rev.* 94, 648–661
- 348 26 Katano, O. (2011) Effects of individual differences in foraging of pale chub on algal
 349 biomass through trophic cascades. *Environ. Biol. Fishes* 92, 101–112
- Rota, T. *et al.* (2018) Phenotypic determinants of inter-individual variability of litter
 consumption rate in a detritivore population. *Oikos* 127, 1670–1678
- Vøllestad, L.A. *et al.* (2012) Small-scale dispersal and population structure in streamliving brown trout (*Salmo trutta*) inferred by mark–recapture, pedigree reconstruction,
 and population genetics. *Can. J. Fish. Aquat. Sci.* 69, 1513–1524
- Villéger, S. *et al.* (2012) Intra- and interspecific differences in nutrient recycling by
 European freshwater fish. *Freshw. Biol.* 57, 2330–2341
- 30 Schmitz, O.J. *et al.* (2010) Predator control of ecosystem nutrient dynamics. *Ecol. Lett.*13, 1199–1209
- 359 31 Bonte, D. *et al.* (2012) Costs of dispersal. *Biol. Rev.* 87, 290–312
- 360 32 Niitepõld, K. *et al.* (2009) Flight metabolic rate and *Pgi* genotype influence butterfly
 361 dispersal rate in the field. *Ecology* 90, 2223–2232
- 33 Niitepõld, K. (2019) Effects of flight and food stress on energetics, reproduction, and
 lifespan in the butterfly *Melitaea cinxia*. *Oecologia* 191, 271–283
- 364 34 Reale, D. *et al.* (2010) Personality and the emergence of the pace-of-life syndrome
 365 concept at the population level. *Philos. Trans. R. Soc. B Biol. Sci.* 365, 4051–4063
- 35 Hudina, S. *et al.* (2015) Differences in aggressive behaviour along the expanding range of
 an invasive crayfish: an important component of invasion dynamics. *Biol. Invasions* 17,
 3101–3112
- 36 Toscano, B.J. *et al.* (2016) Personality, foraging behavior and specialization: integrating
 behavioral and food web ecology at the individual level. *Oecologia* 182, 55–69
- 37 Pintor, L.M. *et al.* (2009) Behavioral correlations provide a mechanism for explaining high
 invader densities and increased impacts on native prey. *Ecology* 90, 581–587
- 373 38 McCauley, S.J. *et al.* (2010) Foraging rates of larval dragonfly colonists are positively
 374 related to habitat isolation: results from a landscape-level experiment. *Am. Nat.* 175,
 375 E66–E73
- 376 39 Little, C.J. *et al.* (2019) Dispersal syndromes can impact ecosystem functioning in
 377 spatially structured freshwater populations. *Biol. Lett.* 15, 20180865
- 40 Cote, J. *et al.* (2017) Non-random dispersal mediates invader impacts on the
 invertebrate community. *J. Anim. Ecol.* 86, 1298–1307
- 41 Karpestam, E. and Forsman, A. (2013) Stable isotopes reveal dietary divergence between
 dispersal phenotypes in *Tetrix subulata* pygmy grasshoppers (Orthoptera: Tetrigidae).
 Eur. J. Entomol. 110, 65–70
- 383 42 Schmid, D.W. *et al.* (2019) Rapid divergence of predator functional traits affects prey
 384 composition in aquatic communities. *Am. Nat.* 193, 331–345

- 385 43 Bassar, R.D. *et al.* (2010) Local adaptation in Trinidadian guppies alters ecosystem
 386 processes. *Proc. Natl. Acad. Sci.* 107, 3616–3621
- 44 Evangelista, C. *et al.* (2017) Resource composition mediates the effects of intraspecific
 variability in nutrient recycling on ecosystem processes. *Oikos* 126, 1439–1450
- 389 45 Clobert, J. *et al.* (2001) *Dispersal*, Oxford University Press.
- 390 46 Shima, J.S. *et al.* (2015) Consequences of variable larval dispersal pathways and resulting
 391 phenotypic mixtures to the dynamics of marine metapopulations. *Biol. Lett.* 11,
 392 20140778
- 393 47 Zera, A.J. *et al.* (1994) Lipid, carbohydrate and nitrogen content of long- and short394 winged *Gryllus firmus*: Implications for the physiological cost of flight capability. *J. Insect*395 *Physiol.* 40, 1037–1044
- 48 Gillooly, J.F. *et al.* (2005) The metabolic basis of whole-organism RNA and phosphorus
 content. *Proc. Natl. Acad. Sci.* 102, 11923–11927
- 49 Jeyasingh, P.D. and Weider, L.J. (2007) Fundamental links between genes and elements:
 evolutionary implications of ecological stoichiometry. *Mol. Ecol.* 16, 4649–4661
- 400 50 Gounand, I. *et al.* (2018) Meta-ecosystems 2.0: rooting the theory into the field. *Trends*401 *Ecol. Evol.* 33, 36–46
- 402 51 Thompson, P.L. *et al.* (2020) A process-based metacommunity framework linking local
 403 and regional scale community ecology. *Ecol. Lett.* 23, 1314–1329
- 404 52 Gounand, I. *et al.* (2014) The Paradox of Enrichment in Metaecosystems. *Am. Nat.* 184,
 405 752–763
- 406 53 Messager, M.L. and Olden, J.D. (2019) Phenotypic variability of rusty crayfish (*Faxonius rusticus*) at the leading edge of its riverine invasion. *Freshw. Biol.* 64, 1196–1209
- 408 54 Legrand, D. *et al.* (2015) Ranking the ecological causes of dispersal in a butterfly.
 409 *Ecography* 38, 822–831
- 55 Duckworth, R.A. and Badyaev, A.V. (2007) Coupling of dispersal and aggression facilitates
 the rapid range expansion of a passerine bird. *Proc. Natl. Acad. Sci.* 104, 15017–15022
- 412 56 Cadotte, M.W. *et al.* (2006) On testing the competition-colonization trade-off in a
 413 multispecies assemblage. *Am. Nat.* 168, 704–709
- 414 57 Urban, M.C. and Skelly, D.K. (2006) Evolving metacommunities: toward an evolutionary
 415 perspective on metacommunities. *Ecology* 87, 1616–1626
- 416 58 Edelaar, P. *et al.* (2008) Matching habitat choice causes directed gene flow: a neglected
 417 dimension in evolution and ecology. *Evolution* 62, 2462–2472
- 418 59 Whitham, T.G. *et al.* (2006) A framework for community and ecosystem genetics: from
 419 genes to ecosystems. *Nat. Rev. Genet.* 7, 510–523
- 420 60 Gravel, D. *et al.* (2016) Stability and complexity in model meta-ecosystems. *Nat.*421 *Commun.* 7, 12457
- 422 61 Berggren, H. *et al.* (2012) Spatial sorting may explain evolutionary dynamics of wing
 423 polymorphism in pygmy grasshoppers. *J. Evol. Biol.* 25, 2126–2138
- 424 62 Cucherousset, J. *et al.* (2007) Stable isotope evidence of trophic interactions between
 425 introduced brook trout *Salvelinus fontinalis* and native brown trout *Salmo trutta* in a
 426 mountain stream of south-west France. *J. Fish Biol.* 71, 210–223
- 427 63 Bolnick, D.I. *et al.* (2009) Phenotype-dependent native habitat preference facilitates
 428 divergence between parapatric lake and stream stickleback. *Evolution* 63, 2004–2016
- 429 64 Matthews, B. *et al.* (2016) Experimental evidence of an eco-evolutionary feedback
 430 during adaptive divergence. *Curr. Biol.* 26, 483–489
- 16

431 65 Dingemanse, N.J. et al. (2003) Natal dispersal and personalities in great tits (Parus major 432). Proc. R. Soc. Lond. B Biol. Sci. 270, 741–747 433 66 Dingemanse, N.J. and de Goede, P. (2004) The relation between dominance and 434 exploratory behavior is context-dependent in wild great tits. Behav. Ecol. 15, 1023–1030 435 67 Ebenhard, T. (1987) High activity in bank voles in relation to colonization ability. Oikos 436 49, 297 437 68 Zera, A.J. and Zhao, Z. (2006) Intermediary metabolism and life-history trade-offs: 438 differential metabolism of amino acids underlies the dispersal-reproduction trade-off in 439 a wing-polymorphic cricket. Am. Nat. 167, 889–900 440 69 De Fraipont, M. et al. (2000) Increased pre-natal maternal corticosterone promotes 441 philopatry of offspring in common lizards Lacerta vivipara. J. Anim. Ecol. 69, 404–413 442 70 Meylan, S. et al. (2002) Stress and body condition as prenatal and postnatal 443 determinants of dispersal in the common lizard (Lacerta vivipara). Horm. Behav. 42, 444 319-326 445 71 Cote, J. et al. (2006) Experimental enhancement of corticosterone levels positively 446 affects subsequent male survival. Horm. Behav. 49, 320–327 447 72 Cote, J. et al. (2010) Food deprivation modifies corticosterone-dependent behavioural 448 shifts in the common lizard. Gen. Comp. Endocrinol. 166, 142–151 449 73 Shine, R. et al. (2011) An evolutionary process that assembles phenotypes through space 450 rather than through time. Proc. Natl. Acad. Sci. 108, 5708-5711 451 74 Jacob, S. and Legrand, D. (2021) Phenotypic plasticity can reverse the relative extent of 452 intra- and interspecific variability across a thermal gradient. Proc. R. Soc. B Biol. Sci. 288, 453 20210428

455 Glossary

456 **Dispersal**: Any movement of individuals from one population to another that can potentially lead to gene

457 flow. Dispersal must not be confounded with migration, i.e., a back-and-forth movement (often seasonal

458 but not only) between a reproduction site and a site where other parts of the life cycle are spent.

459 Dispersal syndrome: Suite of phenotypic traits correlated with dispersal (i.e., differentiating dispersers

- 460 from residents or along dispersal rate or distance).
- 461 Ecosystem functioning: Set of processes (or functions) describing changes in energy and matter dynamics462 due to biological, physical or geochemical factors.

463 Functional effect trait: Individual characteristics affecting community or ecosystem processes (also
464 referred to as functional traits in the text). Can be differentiated from functional response traits allowing
465 organisms to cope with environmental variability.

466 Individual trait variability (= intraspecific trait variability): Variability of trophic, physiological,
467 behavioral or morphological features displayed by individuals within a species.

468 Meta-community: Set of local communities linked by the dispersal of organisms. Multiple theoretical
 469 meta-communities have been studied, such as food web meta-communities or competitive meta 470 communities.

471 Meta-ecosystem: Set of local ecosystems connected by flows of energy, matter, and organisms.

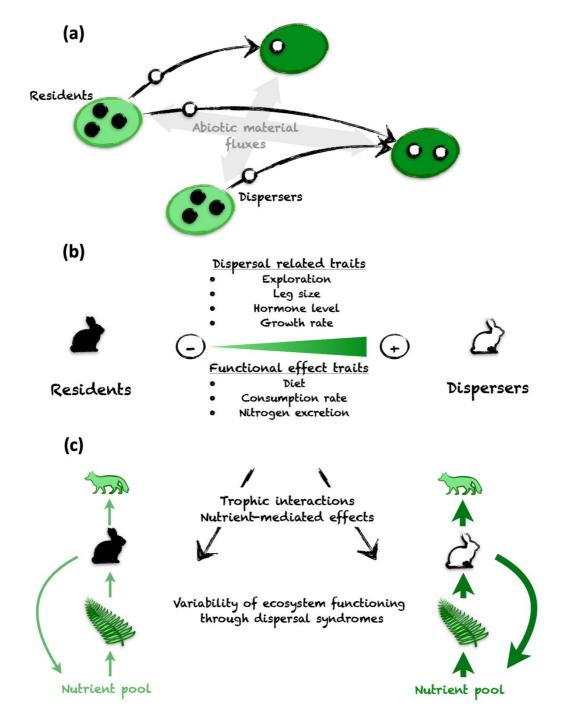
472 Nutrient-mediated effects: Modification of the dynamics of nutrient elements independently of

473 consumptive effects, for instance through excretion of nitrogen, phosphorus, or carbon.

474 **Trait-based ecology**: Study of the interactions between organisms' phenotype and their environment.

475 Trophic interactions: Interactions linked to the feeding habits and the consumption of organisms and

476 describing vertical matter fluxes.



478

Figure 1. Overview of the potential linkage between dispersal syndromes and meta-479 ecosystem functioning through covariations with functional effect traits. (a) Dispersal 480 syndromes consist of dispersers (white circles) with different phenotypes than residents (black 481 482 circles), potentially leading to a spatial heterogeneity in the distribution of phenotypic traits. Grey arrows represent abiotic fluxes (nutrients and material) which may interact with 483 484 dispersal in shaping meta-ecosystem functioning. (b) Dispersal syndromes can involve multiple phenotypic traits, such as morphology (e.g., leg size) or physiology (e.g., hormones 485 486 levels). These traits are known to be linked to key functional effect traits important for 487 ecosystem functions such as consumption rate, nitrogen excretion, and nutrient recycling. The figure illustrates an example where dispersers are more active explorers and consume more 488 resource than residents, but other relationships can exist (Table 1). (c) Dispersal syndromes 489 490 can therefore make local ecosystems differ in key properties such as biomass production,

- consumption rate, and nutrient recycling, hence increasing spatial heterogeneity of meta-ecosystem functioning.
- 494

495 Table 1. Traits involved in dispersal syndromes are often linked with functional traits of 496 key importance for ecosystem dynamics. We draw a non-exhaustive list of empirical 497 examples where a trait in a given species is involved in dispersal syndromes and where the 498 same trait (or dispersal directly) is linked to a functional effect trait, therefore potentially 499 sustaining dispersal syndrome effects on meta-ecosystems. Positive and negative correlations 500 are denoted by a (-) and a (+), respectively.

Trait category	Species	Dispersal-related traits	Functional effect traits	Expected relationship between dispersal and functional effect trait
Morphology	Pygmy grasshopper (<i>Tetrix subulate</i> , arthropod)	Wing length (+) [17,61]	Diet (+) [41]	Dispersal is positively correlated with trophic position
	Brown trout (Salmo trutta, fish)	Body length (-) [28]	Diet/ Excretion rate (+) [62] [·] [29]	Dispersal is negatively correlated with N- excretion rate and trophic position
	Threespine stickleback (<i>Gasterosteus</i> <i>aculeatus</i> , fish)	Stream morphology (+) [63]	Prey biomass (-) [64]	Dispersal reduces prey biomass
Behaviour	Mosquitofish (Gambusia affinis, fish)	Sociability (-) [40]	Prey biomass (+) [40]	Dispersal reduces prey density
	Signal crayfish (Pasifastacus lenisculus, arthropod)	Aggressiveness (-) [35]	Food consumption (+) [37]	Dispersal is negatively correlated with prey consumption
	Great tit (<i>Parus major</i> , bird)	Exploration (+) [65]	Competitive dominance (+) [66]	Dispersal is positively correlated with competitiveness
	Bank vole (<i>Myodes</i> glareolus, mammal)	Activity (+) [67]	Food consumption (+) [67]	Dispersal is positively correlated with consumption rate
	Dragonfly (<i>Libellula spp</i> ., arthropod)	Colonization distance (+) [38]	Food consumption (+) [38]	Dispersal is positively correlated with consumption rate
Physiology	Sand field cricket (<i>Gryllus firmus</i> , arthropod)	Lipid and amino acid metabolism (+) [17,68]	Nutrient content (+) [47]	Dispersal is positively correlated with lipid and triglyceride contend
	Common lizard (<i>Lacerta vivipara</i> , squamate)	Corticosterone (-) [69,70]	Food consumption (+) [71,72]	Dispersal is negatively correlated with food intake
	Glanville fritillary (<i>Melitaea cinxia</i> , arthropod)	Metabolic rate (+) [32]	Food consumption (+) [33]	Dispersal is positively correlated with food intake
Life history	Common triplefin (Forsterygion lapillum, fish)	Growth rate (-) [46]	Nutrient content (-) [46]	Dispersal is negatively correlated with lipid concentration

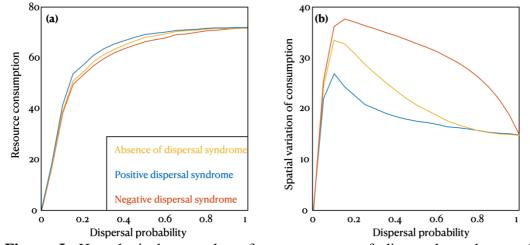
Box 1. Processes generating dispersal syndromes and their consequences for metaecosystems.

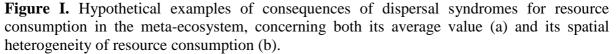
Dispersal is part of large association among suites of phenotypic traits (e.g., pace-of-life framework [34]) whose respective evolution can greatly influence each other. Multiple processes can explain these covariations between phenotype and dispersal [14,19,22], which may generate variability of dispersal syndromes within and between species. First, trade-offs may result in negative correlations between dispersal and other traits, as when allocation of time and energy to dispersal limits investment in other biological functions (e.g., foraging, immunity). Second, syndromes can emerge from structural links between dispersal and other traits, including gene pleiotropy or allometric scaling. Finally, dispersal syndromes can result from selection, when the environment favors both dispersal and other traits (co-selection) or when selection on dispersal affects the evolution of other traits or the reverse (joint-selection). In addition, both dispersal and related phenotypic traits can be determined by both genetic and environmental factors [19], which can generate different levels of spatial and temporal variability in dispersal syndromes. The level of heritability of traits involved in dispersal syndromes can modify the strength, direction, and variance of correlations between traits and dispersal across generations. Furthermore, plasticity in dispersal and related traits along environmental conditions can result in important and rapid changes in traits and their covariations, potentially generating high variability in dispersal syndromes.

Depending on the relative importance of processes generating dispersal syndromes and their variation across time and space, the extent of intraspecific variation and direction of correlations between dispersal and functional traits might change among localities. Investigating how much dispersal syndromes vary among localities is thus crucial to better understand their importance for example on meta-population dynamics [21], species range distribution [73], or the diversity and stability of meta-ecosystems [60]. For instance, landscape fragmentation usually increases dispersal costs and might exacerbate dispersal syndromes that result from trade-offs [19], ultimately potentially increasing the consequences for the spatial heterogeneity of meta-ecosystems. Furthermore, environmental changes can generate different levels of intra- and interspecific variability of dispersal syndromes when dispersal and related traits are plastic [74]. We might expect the resulting variability of dispersal syndromes to determine the strength and type of species interactions, thereby modifying patterns of diversity within communities and potentially meta-ecosystem stability and resilience. Identifying which mechanisms underlie variability of dispersal syndromes is thus one of the key challenges to better understand their effects on meta-ecosystem functioning.

Box 2. A mathematical illustration of the potential effects of dispersal syndromes on a key component of meta-ecosystems: consumption rate.

We investigated the consequences of dispersal for the spatial variability of consumption rate, a key component of meta-ecosystems, when dispersal is correlated positively or negatively to this functional trait, as found in many species (see for instance Table 1). To do so, we constructed a meta-population model with dispersal of a consumer in a landscape consisting of a 10-habitat patch network. Local environmental conditions varied randomly and temporally, leading to random local extinctions. We drew multiple scenarios involving dispersal syndromes (see Supplementary information). In a scenario of absence of a dispersal syndrome (i.e., residents and dispersers display equal consumption rates; yellow lines), increasing dispersal rate is expected to increase total resource consumption (left panel), and decrease its spatial heterogeneity (non-linearly; right panel) in meta-ecosystems. We then considered dispersal syndromes, with dispersers showing either higher (competitive advantage) or lower (competition-colonization trade-off) consumption rate compared to residents, while setting the mean consumption rate constant across different dispersal probabilities. In the case of a positive association of consumption rate and dispersal (blue lines), we observed a slight increase in total resource consumption at intermediate dispersal rates (Figure Ia), resulting from increased abundance of the disperser phenotype following recolonization of extinct patches. Although the effects on resource consumption at the landscape scale (left panel) are weak, they create an important spatial heterogeneity of resource consumption in the meta-ecosystem (Figure Ib). While increasing dispersal always has a homogenizing effect above a certain threshold, the inclusion of a dispersal syndrome where dispersers are weaker consumers than residents (red curve) could strongly moderate this effect resulting in higher heterogeneity than previously predicted. On the contrary, higher consumption in dispersers (blue curve) results in a decrease of spatial heterogeneity of ecosystem function and alleviates the effect of dispersal rate. The integration of abiotic nutrient fluxes will be an important next step since they may affect species persistence and interactions. Therefore, further studies should investigate whether abiotic fluxes interact with or blur the effects of dispersal syndromes on local biomass and nutrient recycling. This simple model highlights the potential for dispersal syndromes to significantly affect the spatial variability in ecosystem function, with direction of effects that depends on the type of dispersal syndrome considered, pointing out the potential for further investigation of the integration of dispersal syndromes in meta-ecosystem theory.





505 **Outstanding questions.**

506 Can landscape configuration and anthropogenic modifications of landscapes (e.g. 507 fragmentation) mediate dispersal syndromes effects on meta-ecosystems? How do different 508 regimes of spatial and temporal variability in environmental conditions affect dispersal 509 syndromes and their ecosystem consequences?

Marine, freshwater and terrestrial ecosystems often differ in their environmental variability
and constrains on dispersal movements. Do the evolution of dispersal syndromes and
consequences for meta-ecosystems differ across biomes?

513 In what ways do the mechanisms underlying dispersal syndromes (plastic or genetic) 514 determine the nature and timing of meta-ecosystem consequences? Do meta-ecosystem 515 dynamics affect in turn the evolution of dispersal syndromes? Do eco-evolutionary feedbacks 516 between dispersal syndromes evolution and ecosystem dynamics exist and how do they drive 517 long-term dynamics of ecosystem functioning?

518 How do differences of mechanisms underlying syndromes and the relative importance of 519 intra- and inter-specific variability affect meta-ecosystem dynamics? How to integrate such 520 variability within and among species in meta-ecosystem theoretical framework?

Invasion dynamics and range expansions of populations are currently occurring worldwide.
 Does integration of dispersal syndromes in these theories help predict future impacts on
 ecosystems?

- 524 How to decipher the effects of population density from that of phenotypic differentiation in 525 natural systems?
- 526 May dispersal syndromes change qualitatively or quantitatively the effects of dispersal for 527 spatial and temporal stability (including resilience and resistance) of meta-ecosystems?
- 528 What are the species characteristics (trophic level, functional role, passive or active dispersal, 529 dispersal distance) that make dispersal syndrome more or less important at the meta-530 community and meta-ecosystem scales?
- 531

532 Supplementary information

533 Model description (Box 2)

We model a meta-population consisting of M = 10 identical patches. Each patch can maintain a population of K = 100 individuals. The populations are composed of two types of individuals, residents and dispersers, which can differ in their resource consumption. In the case of a positive (negative) dispersal syndrome, dispersers consume more (less) resource than residents, while in the absence of a dispersal syndrome, dispersers and residents consume the same amount of resource.

We subject this meta-population to a random sequence of local extinctions, with $p_{\rm E} =$ 0.2 the extinction probability per patch and per generation. We study the response of the meta-population to these perturbations, in particular the spatial (and temporal) variation of resource consumption per patch. We are interested in how these quantities depend on the dispersal probability $p_{\rm D}$ (i.e., the fraction of disperses) and on the type of dispersal syndrome (no syndrome, positive and negative).

When varying dispersal probability p_D , we keep constant the mean resource consumption per individual. That is, denoting by c_D and c_R the resource consumption of a disperser and a resident, respectively, we keep $p_Dc_D + (1 - p_D) c_R = 1$ when varying p_D . The type of dispersal syndrome determines the ratio c_D / c_R (1, 5 or 1/5 for no, positive and negative syndrome, respectively), so that we get

551

$$c_{\rm D} = c_R = 1$$
 for no dispersal syndrome

$$c_D = 5 \ c_{\rm R} = \frac{1}{p_D + \frac{1 - p_D}{5}}$$
 for a positive dispersal syndrome

$$c_D = \frac{1}{5} \ c_{\rm R} = \frac{1}{p_D + 5(1 - p_D)}$$
 for a negative dispersal syndrome

554 Initially all patches are occupied by K/2 = 50 individuals.

- 555 1. Some of the patches become extinct. For each patch an extinction occurs with 556 probability $p_{\rm E} = 0.2$. This means that a patch undergoes extinction on average every 557 five generations.
- 558 2. For each individual the dispersal phenotype is determined with probability p_D a 559 disperser, or else a resident. Then the dispersers redistribute over the meta-560 population. The dispersal process is assumed to be spatially uniform: for each 561 disperser its new patch is randomly drawn from the set of M = 10 patches.

3. Individuals reproduce in a density-dependent way. For each parent the number of off- spring is Poisson distributed with mean $\frac{2K}{K+N}$, where *N* is the number of individuals (both dispersers and residents) in the patch. After reproduction the parent individuals die. Hence, the new number of individuals in the patch is on average $N \frac{2K}{K+N}$. This formula implies that the population is expected to double for a small population ($N \ll K$) and to remain constant for a population close to carrying capacity K = 100, as it should.

After this last step the simulation continues at step 1 for the next generation.

The resource consumption of an individual is assumed to be proportional to its number of offspring. Hence, denoting by $N_{\rm D}$ and $N_{\rm R}$ the number of offspring produced in a patch by dispersers and residents, respectively, the total resource consumption in that patch is given by $c_{\rm D}N_{\rm D} + c_{\rm R}N_{\rm R}$. Note that resource consumption does not affect the meta-population dynamics, so that the same simulations can be used to study different combinations $c_{\rm D}$ and $c_{\rm R}$ (i.e., different types of dispersal syndrome).

576 In each simulation we monitor the resource consumption during 1000 generations. 577 Using these monitored values (M = 10 patches \times 1000 generations), we compute the (spatiotemporal) mean resource consumption per patch and the (temporal) mean standard deviation of resource consumption between patches. We obtain similar results when considering the temporal rather than spatial variation of resource consumption. We repeat this procedure 10 times for each value of dispersal probability $p_{\rm D}$ ranging from 0 to 1 in steps of 0.05. The figure of Box 2 shows results averaged over the 10 replicates.