Powerful tests and reproducible benchmarks with pytest-cases

2021-07-28 – Sylvain Marié

Senior Group Expert, IoT & Digital Offers > Analytics & AI



EuroPython 2021 - Sylvain Marié, Schneider Electric

Agenda

- (reminder) pytest basics
- pytest-cases
- Under the hood
- Benchmarking



Agenda

- (reminder) pytest basics
- pytest-cases
- Under the hood
- Benchmarking



pytest **basics**

- « the » test framework for python, now far more widely used than unittest & nose
- Philosophy: you can reduce boilerplate and copy-paste code in tests to zero
 - A test is a plain old python function def test_foo():
 - A test parameter is a function argument

@pytest.mark.parametrize("param1",[0, 1])
def test_foo(param1):

• Tests can reuse shared tools, objects, features with setup/teardown mechanisms: « fixtures »

def test foo(tmpdir):

Creates a temporary directory before • test runs, and deletes it afterwards. The argument contains the path.

Life Is 🛈

> (+ Many other features + Great IDE integration) = Making tests becomes easy and fun !







pytest basics: misc

- Test configuration files named conftest.py can be placed in any test folder to declare common mechanisms (fixtures, custom hooks)
- A very wide range of customization hooks is available to plugins, so that they can modify almost everything. This is the reason why the ecosystem of plugin is so great ! (<u>https://docs.pytest.org/en/latest/reference/plugin_list.html</u>). For example distributed testing, etc.



Agenda

- (reminder) pytest basics
- pytest-cases
- Under the hood
- Benchmarking





- A plugin for pytest ③
- Main goal: make pytest easier to use in the context of data science (test data from files and simulation, benchmarks, etc.)
- Secondary goal: make pytest easier to use in general (propose innovative ideas that may end up in pytest in the future)
- A mature project, with active users:
 - 648 commits since June 2018
 - 103 version tags
 - Very low bugfix latency

pytest-cases	
Separate test code from test cases in pytest.	
python 2.7 3.5 3.6 3.7 3.8 pytest 2 3 4 5 6 💭 Build passing tests 1304 coverage 84.43%	
Codecov 81% flake8 0 C, 0 W, 47 I	
doc latest pypi v3.6.3 downloads 669k downloads/week 10k stars 165 DOI 10.5281/zenodo.3937829	



Initial use-case: testing Analytics & AI libraries

Tested code: analytics libraries

e.g. Machine Learning: Predictive Maintenance, Energy Cons/Prod Forecasting...

Typical inputs:

data frames (= 2-dimensional tables, n rows x m columns) > "complex" python objects

Test data used to create these inputs:

simulated (nominal, edge cases) + files/other storage (realistic nominal/customer feedback)

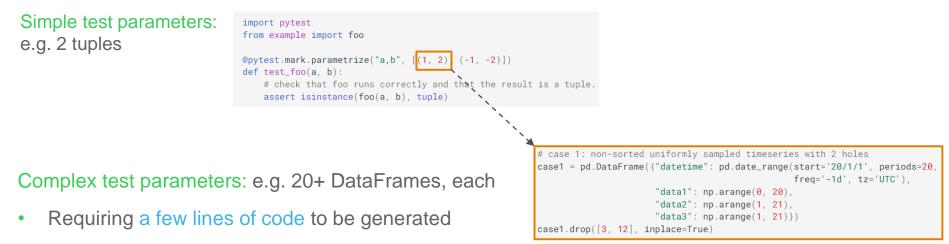
Extra need: benchmarking

compare several algorithms/versions on a reference collection of datasets



Initial use-case

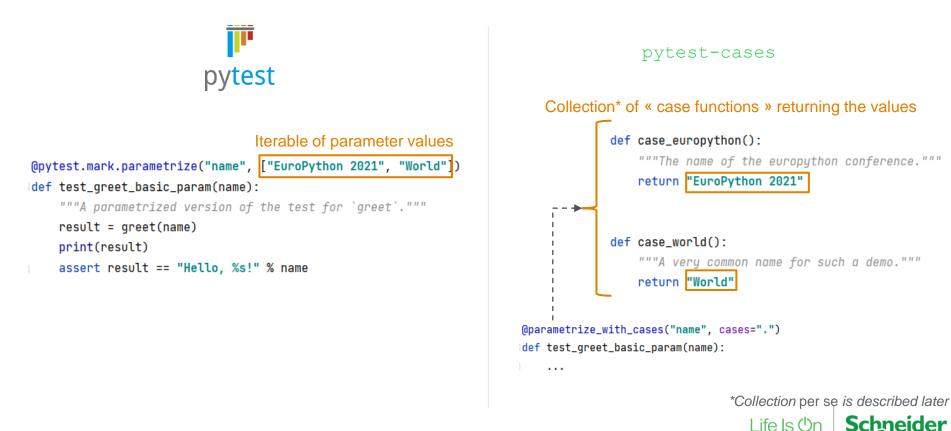
How to integrate complex test parameters in our tests ?



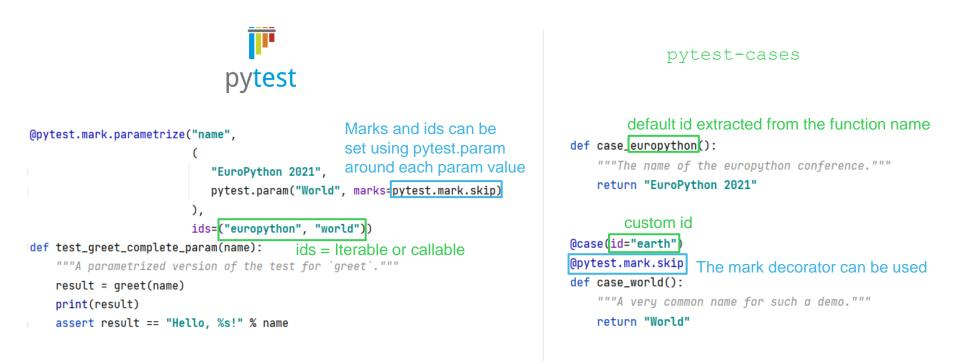
l ife ls (

- Requiring a detailed documentation for maintenance purposes
- Possibly parametrized (several simulation variants, several data files...)
- Possibly requiring resources (fixtures, but <u>used by a parameter</u> not by a test)
- Requiring a user-friendly readable test node id !

Proposed solution: case functions



Case functions – ids and marks





Case functions – parametrization and fixtures

In pytest, parameters can not be parametrized, and parameters can not use fixtures.

This is possible with pytest-cases.

@pytest.mark.parametrize("suffix", range(2))

def case_parametrized(suffix):

"""Let's add a suffix so that the name is less common."""
return f"World{suffix}"

parametrized case

def case_needing_fixture(tmpdir):

"""This case returns the name of the tmp dir created""" return tmpdir.basename

case requiring a fixture

Life Is On Schneider

Note: you can parametrize cases with cases (recursion)

Case functions – properties

Laziness

- All case functions are lazily called during the test node setup phase before the test is run
- Case functions that require fixtures are transformed into fixtures, which behave also this way.

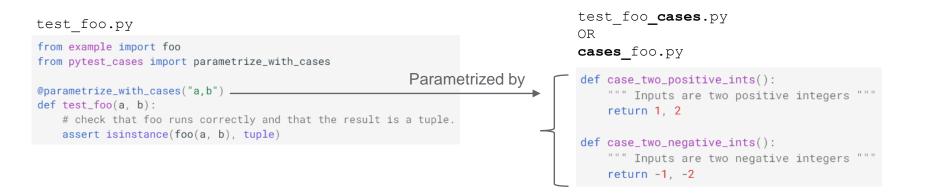
Caching

• if a case function result is needed several time during a single test node run (for example by plugins), the case function is guaranteed to be called only once.



Cases Collection – default

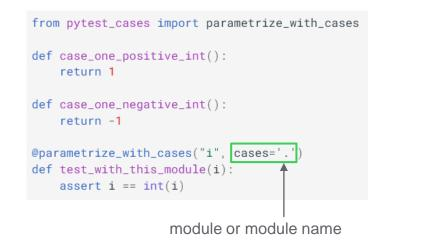
Initial idea: associate each test module with a separate cases module following a default naming convention. This is still the default behaviour (two naming schemes are supported).



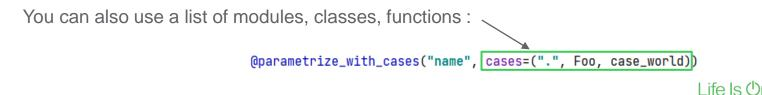


Cases Collection – explicit reference

Easier for daily use: simply reference some container explicitly and rely on

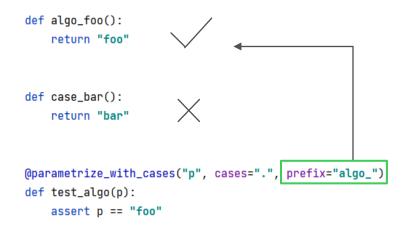






Cases Collection – prefixes, filters and tags

The case_ prefix can be changed to collect several « kind » of cases independently:





from pytest_cases.filters import id_match_regex

<pre>@parametrize_with_cases("p", cases=".",</pre>	filter=id_match_regex("t.*d"))
<pre>def test_filters(p):</pre>	
assert p == "w"	



Additional features

• @parametrize_with_cases can be used on fixtures too !
thanks to @fixture (see next part):

from pytest_cases import fixture, parametrize_with_cases

```
@fixture
@parametrize_with_cases("a,b")
def c(a, b):
    return a + b
```

• Built-in current_cases fixture for debugging/reasoning on the current case (id, function)

```
@parametrize_with_cases("name", cases=".")
idef test_greet_basic_param2(name, current_cases):
    print(current_cases['name'])
    # e.g. Case(id='world', func=<function case_world at 0x00000222D3E518C8>, params={})
```



Agenda

- (reminder) pytest basics
- pytest-cases
- Under the hood
- Benchmarking



Under the hood: pytest goodies

- pytest-cases features required a few major improvements in pytest mechanisms
- These are available independently of case functions: <u>documentation here</u>
- In particular
 - fixture_union creates a fixture that will alternate between several fixtures
 - @parametrize = @pytest.mark.parametrize++
 - Supports an alternate way to define argname/argvalue (keyword-way). If you use it, the ids will also be autogenerated in a more user-friendly way ©

Life Is O

- Supports lazy parameter values (=functions), supports using a fixture as a parameter value
- @fixture = @pytest.fixture++
 - Allows fixtures to be parametrized using <code>@pytest.mark.parametrize</code> (or <code>@parametrize</code>)
 - Correctly supports fixture unions.

One of the key tools of pytest-cases: makefun

Design choices at the beginning of pytest-cases:

- Do not try to do this as a pytest PR (too big, too blurry initially)
- Keep usage of pytest hooks to the bare minimum (too risky for compatibility with others)

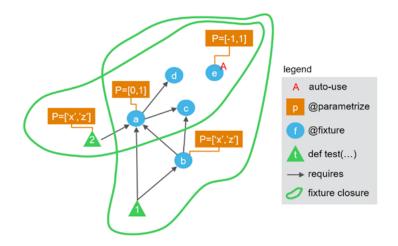
Idea: dynamically create functions that wrap the user-written test and fixture functions, possibly adding (injecting) or removing arguments. Since functools.wraps was not capable of this, I wrote makefun.

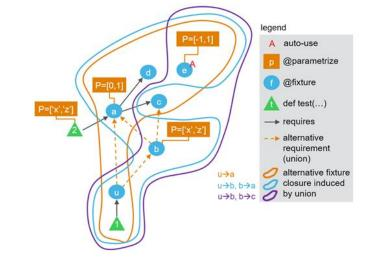


Life Is C

fixture_union

A glimpse on the challenge that was solved (detailed explanation on the documentation page)





No union: one test function = one fixture closure

With unions: one test function = several alternative fixture closures, unioned



Agenda

- (reminder) pytest basics
- pytest-cases
- Under the hood
- Benchmarking



Benchmarking - Does this look familiar ?

		*			
dataset	challenger	degree	status	duration_ms	cvrmse
Anscombe's quartet 1	polyfit(degree=1)	1	passed	1,9999	14,91%
Anscombe's quartet 1	polyfit(degree=2)	2	passed	1,0002	14,44%
Anscombe's quartet 2	polyfit(degree=1)	1	passed	0,9999	14,92%
Anscombe's quartet 2	polyfit(degree=2)	2	passed	0,9999	0,02%
Anscombe's quartet 3	polyfit(degree=1)	1	passed	0,0000	14,91%
Anscombe's quartet 3	polyfit(degree=2)	2	passed	0,9999	14,49%
Anscombe's quartet 4	polyfit(degree=1)	1	passed	0,0000	14,90%
Anscombe's quartet 4	polyfit(degree=2)	2	passed	0,9999	14,90%
Data file 'contant-1.csv'	polyfit(degree=1)	1	passed	0,0000	0,00%
Data file 'contant-1.csv'	polyfit(degree=2)	2	passed	0,9999	0,00%
Data file 'v-shape.csv'	polyfit(degree=1)	1	passed	0,0000	63,19%
Data file 'v-shape.csv'	polyfit(degree=2)	2	passed	0,0000	21,23%

evaluation protocol

Life Is Or

algorithms

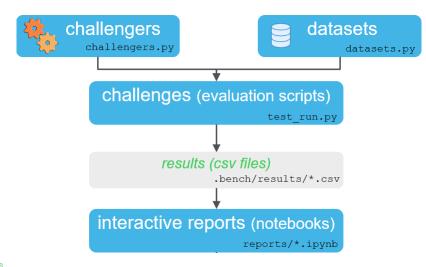
datasets

How to get there with pytest-cases

Two kind of case functions: challengers (prefix algo_) and datasets (prefix data_)

One test representing the evaluation protocol (typically doing train/score/evaluate)

Results can be dumped to file by each test node, or collected in a result_bag using pytest-harvest



Life Is Or

How to get there – multiple python environments

Sketch of design:

- Opytest.mark each « challenger » case function with a python virtual environment name
- For each virtual environment, only run the tests where the appropriate mark is set
- Combine results for all environments.

Useful tools:

- <u>pytest-pilot</u> to create a custom pytest mark and an easy to use CLI option to filter on it
- <u>doit-api</u> for nox-like orchestration of tasks using doit. (Unfortunately nox does not yet have all the features required for this, see nox issue tracker)



Thanks for watching ! Questions ?

pytest basics



case functions

def case_europython():
 """The name of the europython conference."""
 return "EuroPython 2021"

@case(id="earth")

@pytest.mark.skip
def case_world():
 """A very common name for such a demo."""

return "World"

pytest-cases

cases collection

@parametrize_with_cases("p", cases=".", prefix="algo_")
def test_algo(p):
 assert p == "foo"

Life Is Or

pytest-cases under the hood

@parametrize
@fixture
@fixture_ref
@lazy_value
fixture_union
....



Benchmarking



dataset	challenger	degree	status	duration_ms	cvrmse
Anscombe's quartet 1	polyfit(degree=1)	1	passed	1,9999	14,91%
Anscombe's quartet 1	polyfit(degree=2)	2	passed	1,0002	14,44%
Anscombe's quartet 2	polyfit(degree=1)	1	passed	0,9999	14,92%
Anscombe's quartet 2	polyfit(degree=2)	2	passed	0,9999	0,02%
Anscombe's quartet 3	polyfit(degree=1)	1	passed	0,0000	14,91%
Anscombe's quartet 3	polyfit(degree=2)	2	passed	0,9999	14,49%
Anscombe's quartet 4	polyfit(degree=1)	1	passed	0,0000	14,90%
Anscombe's quartet 4	polyfit(degree=2)	2	passed	0,9999	14,90%
Data file 'contant-1.csv'	polyfit(degree=1)	1	passed	0,0000	0,00%
Data file 'contant-1.csv'	polyfit(degree=2)	2	passed	0,9999	0,00%
Data file 'v-shape.csv'	polyfit(degree=1)	1	passed	0,0000	63,19%
Data file 'v-shape.csv'	polyfit(degree=2)	2	passed	0,0000	21,23%

Before leaving, if I may ask for a favor:

- if you like pytest-cases please give the github repo a star !
- if you use it for research, you may now cite it thanks to Zenodo (link on project web page)

Life Is On Schneider