

# The French CONSTANCES population-based cohort: design, inclusion and follow-up

Marie Zins, Marcel Goldberg

## ▶ To cite this version:

Marie Zins, Marcel Goldberg. The French CONSTANCES population-based cohort: design, inclusion and follow-up. European Journal of Epidemiology, 2015, 30 (12), pp.1317-1328. 10.1007/s10654-015-0096-4. hal-03595175

HAL Id: hal-03595175

https://hal.science/hal-03595175

Submitted on 6 Jun 2023

**HAL** is a multi-disciplinary open access archive for the deposit and dissemination of scientific research documents, whether they are published or not. The documents may come from teaching and research institutions in France or abroad, or from public or private research centers. L'archive ouverte pluridisciplinaire **HAL**, est destinée au dépôt et à la diffusion de documents scientifiques de niveau recherche, publiés ou non, émanant des établissements d'enseignement et de recherche français ou étrangers, des laboratoires publics ou privés.



#### **NEW STUDY**



## The French CONSTANCES population-based cohort: design, inclusion and follow-up

Marie Zins<sup>1,2</sup> · Marcel Goldberg<sup>1</sup> · CONSTANCES team

Received: 1 August 2015/Accepted: 22 October 2015/Published online: 31 October 2015 © The Author(s) 2015. This article is published with open access at Springerlink.com

The CONSTANCES general-purpose cohort is intended to serve as an epidemiological research infrastructure accessible to the epidemiologic research community with a focus on occupational and social factors, and on chronic diseases and aging. CONSTANCES will also provide useful public health information to the public health authorities since it was designed as a large representative sample of the general French adult population. CONSTANCES is designed as a randomly selected representative sample of French adults aged 18-69 years at inception; 200,000 subjects will be included over a fiveyear period. At inclusion, the selected subjects are invited to complete questionnaires and to attend a Health Screening Center (HSC) for a comprehensive health examination. A biobank will be set up. The follow-up includes a yearly self-administered questionnaire, and a periodic visit to an HSC. Social and health data are collected from the French national databases. Data collected for participants include social and demographic characteristics, socioeconomic status, life events, behaviors, and occupational factors. The health data cover a wide spectrum: self-reported health scales, reported prevalent and incident diseases, long-term chronic diseases and hospitalizations, sick-leaves, handicaps, limitations, disabilities and injuries, healthcare utilization and services provided, and causes of death. To take into account non-participation at inclusion and attrition throughout the longitudinal follow-up, a cohort of non-

**Keywords** Population-based cohort · Chronic diseases · Aging · Socioeconomic factors

#### **Background**

Research on the causes of diseases in the field of environmental, occupational, social, genetic or pharmacoepidemiology often reveals small relative risks for individual risk factors. Very large-scale cohorts, providing high quality phenotyping and long-term follow-up, are required to ensure sufficient statistical power to better understand the role of various personal and environmental factors and their interaction with complex genetic traits. For instance, known associations between genetic variants and chronic diseases show typical allelic odds ratios in the range 1.1-1.4 [1]. The reliable identification of such effects demands vast data sets [2]. Case-control studies show that thousands of cases are required even when interest focuses on the simplest situations, and when the research question focuses on the study of gene-environment and gene-gene interactions and the comprehensive exploration of causal pathways, tens of thousands of cases will often be required. Tens of thousands of subjects may also be required to study a quantitative phenotype (e.g., measured blood pressure), because allelic effect sizes may be as small as one-tenth of a standard deviation, or even less [3]. Beginning with the Framingham Study, which follows-up from 1948 on a few thousand volunteers [4], much larger prospective cohorts



participants was set up and will be followed through the same national databases as participants. Inclusion begun at the end of 2012 and more than 82,000 were already included by September 2015. A public call for nested research projects was launched.

Marcel Goldberg marcel.goldberg@inserm.fr

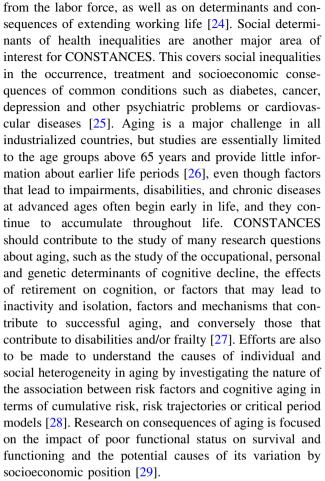
Population-based Epidemiological Cohorts Unit, Inserm UMS 011, 16 Avenue Paul Vaillant Couturier, 94807 Villejuif, France

Versailles-Saint Quentin University, Versailles, France

including hundreds of thousands of subjects were launched in different countries, such as the Nurses' Health Study [5], the One Million Women Study [6], the UK Biobank [7], the Kadoorie Study of Chronic Disease in China [8], the Norwegian CONOR Consortium [9], the EPIC European Prospective Investigation into Cancer and Nutrition [10] or LifeLines in the Netherlands [11]. Other very large population-based cohorts with hundreds of thousands of participants are currently being implemented in different countries, such as the German National Cohort [12], LifeGene in Sweden [13], or the Cartagene Cohort in Québec, Canada [14].

## Main objectives

The overarching objective of the CONSTANCES project is to establish a large population-based cohort to contribute to the development of epidemiologic research. It was designed as a general-purpose prospective cohort intended to serve as an open epidemiological research infrastructure accessible to the scientific community for conducting ancillary projects on a variety of research questions. It will serve as an important scientific instrument, in a similar manner to a telescope or a particle accelerator, for example, built not to answer a specific question but rather to help analyze a wide range of scientific problems. In this regard, the design of CONSTANCES relied on the experience of the GAZEL Cohort Study, an open general-purpose prospective cohort established in 1989 by our research group which is currently supporting more than 80 different nested research projects on very diverse scientific topics [15–17]. Although designed as a general-purpose cohort intended to host nested projects with a very broad scope, we have focused on specific areas. We are especially interested in occupational and social factors, on chronic diseases and aging. Regarding occupational factors, CONSTANCES should contribute to the study of occupational exposure in the etiology of cancer and in exploring the genetic polymorphisms that make individuals susceptible to these factors [18]. Musculoskeletal disorders in relation to working conditions and biomechanical and psychosocial factors at work are also a key topic of interest, focused on the short and long-term medical, social and professional major consequences of musculoskeletal disorders [19]. The effects of exposure to occupational chemicals on chronic respiratory diseases [20] and on neurodegenerative diseases [21] and cognitive functioning is an important concern. Psychosocial factors at work contribute to coronary heart disease [22], depression and mental health [23] and other outcomes. Due to the economic context in industrial countries, there is also a major interest in workability and other determinants of early exit



The second main objective of the CONSTANCES cohort is to provide useful public health information to the public health authorities and health care regulatory bodies in order to contribute to a better knowledge of the health and health care resource utilization of the French population. For this purpose CONSTANCES was designed as a large representative sample of the general French adult population, characterized by a broad coverage of health problems and health determinants.

## Design

## **Cohort composition**

Considering our objectives, CONSTANCES was designed as a sample representative for age, gender and socioeconomic status (SES) of the French adult population aged 18–69 at inception. However, due to our partnership with the National Health Insurance Fund administered by the "Caisse Nationale d'Assurance Maladie des travailleurs salaries" (CNAMTS), we had to restrict the source population of CONSTANCES to salaried workers, professionally active or retired and their family (more than 85 % of



the French population, i.e. approximately 50 million people), thus excluding agricultural and self-employed workers which are affiliated to other health insurance funds.

We plan to include 200,000 participants over a 5-year period. As CONSTANCES is a general-purpose cohort, we assessed the potential of CONSTANCES to conduct epidemiologic studies likely to have good statistical power. We estimated the number of some major health outcomes expected in the CONSTANCES cohort over a moderately long term in a cohort with an age and sex structure identical to that of the French general population aged 18-69 years at the last available national census. Table 1 presents the number of expected events at the end of 5, 10, and 15 years for events for which we have reliable national reference data [30–32]: deaths and incidence of cancer, ischemic heart disease, and Alzheimer disease. For these major outcomes, the number of these serious events is high and will make possible numerous studies with satisfactory power.

#### **Procedures for inclusion**

In France, everyone with health insurance from CNAMTS, as well as their dependents, is entitled to receive free health examinations that include extensive work-ups conducted in Health Screening Centers (HSCs). Overall the 110 HSCs

located in all France conduct approximately 500,000 health examinations annually. Thanks to our partnership with CNAMTS, we are including the cohort participants in 22 selected HSCs located in 19 "départements" in different regions of France (Fig. 1).

Randomly selected eligible persons (see below) receive at home an invitation to come to their HSC. We selected HSCs that have experience with the recruitment of large numbers of people and with participating in epidemiological studies. All are large, have a staff motivated to work in epidemiology, and use advanced medical equipment; their geographic distribution represents the principal regions of France. We are proceeding gradually to the establishment of the entire cohort which will last over a 5-year period. Inception started at the end of 2012, and the final cohort will be constituted by the end of 2017.

Those who volunteer receive questionnaires to complete at home before attending their HSC where they sign an informed consent and benefit for a health examination.

### Procedures for longitudinal follow-up

Participants are followed-up through "active" procedures (implying them directly). An annual self-administered questionnaire is completed by the subjects at home, using either a paper questionnaire or internet. They will also be

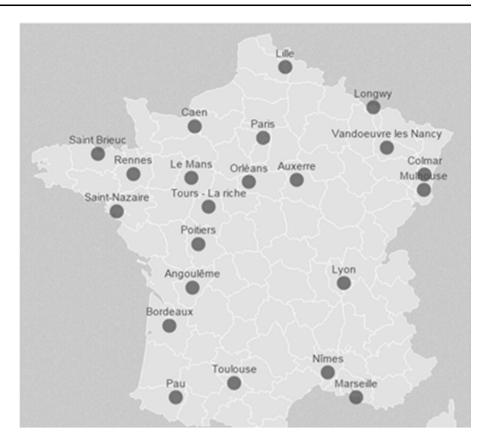
Table 1 Expected number of incident major health outcomes during the follow-up of the CONSTANCES cohort

	5-year follow-up		10-year follow-up			15-year follow-up			
	Men	Women	Total	Men	Women	Total	Men	Women	Total
Death, all causes	4131	2133	6264	9727	5502	15,229	16,983	10,736	27,719
Incident cases of ischemic heart disease (35-64 years)	681	138	819	1418	290	1708	2178	452	2630
Incident cases of Alzheimer disease	265	240	505	793	1007	1800	1548	2469	4018
Incident cancers	3162	2220	5381	7036	4855	11,892	11,444	7823	19,267
Lip, oral cavity, pharynx	306	47	353	644	103	747	1005	165	1170
Colon-Rectum	357	251	608	817	590	1407	1360	1011	2370
Liver	106	16	121	232	36	268	373	60	433
Pancreas	54	34	88	121	78	199	197	133	330
Larynx	89	7	96	189	16	205	298	26	324
Lung	502	91	593	1093	199	1292	1743	321	2064
Melanoma	66	86	152	139	180	319	216	278	494
Breast	0	900	900	0	1922	1922	0	3031	3031
Uterus	0	100	100	0	220	220	0	357	357
Ovary	0	91	91	0	196	196	0	312	312
Prostate	689	0	689	1627	0	1627	2755	0	2755
Bladder	166	22	188	380	55	435	633	98	730
Kidney	113	55	168	245	123	367	390	198	589
Thyroid	19	66	85	39	134	173	58	201	259

French national reference data come from [30–32]



Fig. 1 Geographical location of CONSTANCES recruitment centers in France



invited every 5 years for a new health examination in a HSC. Maximizing their personal participation rate is essential. Accordingly, regular contact with participants includes a CONSTANCES Cohort Journal, which will present results, nested projects, etc., and is sent regularly to participants. A website was also created (www.constances. fr). The subjects included in CONSTANCES are also followed up "passively" (so-called because this follow-up does not require the subjects' participation) by annual linkage with three national social and health data databases.

The National Retirement Insurance Fund administered by CNAV ensures the retirement pension for every individual in France who had health insurance from CNAMTS at least once during his or her life. CNAV has therefore set up a system that allows it to collect social and occupational data from different organisms and schemes that manage various forms of insurance and other social protection. The CNAV regularly receives for its databases employers' annual reports (occupation, salary), and information about periods of employment and unemployment from social welfare organizations (e.g., sick leave, maternity leave, unemployment, and diverse social benefits) [33].

The National Health Insurance Fund administered by CNAMTS manages the SNIIRAM database which covers the entire French population [34]. The SNIIRAM contains

exhaustive individual medical detailed data from different sources: reimbursement data (doctors and other health professionals visits, prescribed drugs, medical devices); so-called "long-term diseases" (serious chronic diseases exempt from co-payments and user fees); hospital discharge records, including for each hospitalization principal and associated diagnoses, medical and technical procedures. Table 2 shows the main data extracted from the SNIIRAM database.

Finally, vital status and causes of death are obtained from the National Death Registry-CepiDc [30].

#### Principal data collected from different sources

Here we summarize the main data to be collected from different sources (questionnaires, medical examination, national health and social databases), at each stage of the study; the detailed English version of the inclusion and follow-up data catalog can be downloaded from CON-STANCES' website [35, 36].

Social and demographic characteristics

Social position, educational and income level, employment and marital status, household composition, socioeconomic status of parents and spouse, material living conditions



Table 2 Main data extracted from the SNIIRAM national database

Recipient

Gender

Date of birth

Area of residence

Disability pension

Occupational injury

Benefits

Nature of the benefit (drugs, health professional visits, vaccination...)

Drug and medical device codes

Period

Date of treatment start and end

Hospitalization start date

Accident date

Prescription date

Recipient medical information

Disease codes

Presumed pregnancy start

Tooth

Performing and prescribing healthcare professional

ID, age, category, medical specialty

Activity type for non-physicians

Type of practice

Performing and prescribing professional establishment

Establishment number and category

Hospital medical data

Date and mode of entry and of exit

Total duration of stay

Weight at birth

Primary diagnosis

Secondary diagnoses

Severity indicator

Medical procedures

Cause of death/transfer code

(type of housing, household income, etc.), including geocoding of the residency address.

#### Health

Personal and family disease history; self-reported health scales (perceived health, quality of life, mental health, and specific scales for cardiovascular, musculoskeletal, and respiratory diseases); incident and prevalent diseases (from self-reports, social security long-term diseases and hospital discharge); sick leaves, handicaps, limitations, disabilities and injuries and healthcare utilization and management; and date and cause of death. In the HSC examination weight, height, waist-hip ratio, blood pressure,

electrocardiogram, vision, hearing, and lung function, laboratory tests (blood sugar level, lipid work-up, liver function tests, blood creatinine levels, complete blood cell counts, urine tests) are measured.

#### **Behaviors**

Smoking and alcohol consumption, dietary habits and physical activity, cannabis use, sexual orientation.

## Occupational factors

From questionnaires: lifelong and current occupational exposure to chemical, physical, and biological agents; postural, mechanical and organizational constraints; stress at work. Full job histories are coded for linkage with available job-exposure matrices developed by the Occupational Health Department of the National Institute for Health Surveillance [37].

Specific health problems of the elderly (45 years and older)

CONSTANCES collects detailed data on cognitive and physical performance from the age of 45, which is earlier in life than most of the available cohorts [38]. Neuropsychologists proceed to an evaluation of functional capacities: Instrumental Activities of Daily Living (IADL) scale [39]; cognitive functions are assessed through the MMSE [40], trail making A–B [41, 42], Wechsler's coding subtest [43]; digital finger tapping test [44], word fluency, formal lexical and semantic evocation [45, 46], RL/RI-16 memory test [47, 48]; physical functioning assessment includes walking speed [49], balance [50] and hand grip tests [51].

## Biobank

Due to budget restrictions we plan to collect biological samples (blood and urine) from only half of the cohort (n = 100,000) starting in 2016 during inclusion visits to the HSC of the new participants. For blood, we will store, total blood, plasma aliquots on EDTA plasma separator tube (PST), and plasma aliquots on Hep Li PST, serum aliquots (dry serum separator tube). For urine, we will keep aliquots. Standardized procedures for biological samples collection will be used, including standardized blood sampling (pre-treatment of the samples in each recruitment center within 30 mn after the collection), transport from each site to the central laboratory within the night (<24 h) at 4–8 °C, robotized aliquoting in cryotubes (2D barcodes) in the central biorepository, and storage in vapor phase nitrogen; sample retrieval will be automated. In addition to this basic biobanking program, CONSTANCES will offer optional programs for specific research projects on subsets



of participants, in which additional samples such as washed erythrocytes, RNA, proteins, mononuclear cells, saliva, or hair and nails may be collected.

#### Quality control and validation of health events

The self-administered questionnaires undergo the standard verifications: percentages of non-response, missing data, delay in return, etc.

For standardizing data collected in the study centers, we developed a quality program, including quality assurance and quality control procedures in order to obtain high quality medical examination data. We first organized working groups composed of personal from participating sites (MD and nurses), epidemiologists and quality assurance specialists supervised by experts of each domain concerned by the data measured or collected, in order to develop standard operating procedures (SOP), which detail the measurement method for each type of data. The SOPs also describe the materiel admissible for the study, the required annual certification, the periodic verifications or maintenance (all SOPs can be downloaded from the CON-**STANCES** website: http://www.constances.fr/espacescientifique/pos.php). For each measurement, all steps of the realization were detailed in order to minimize the inter-operator variation. Prior inclusion, we performed a physical inspection of each site and each site's employee involved in the study has been trained prior participation. The two first days of inclusions, a monitor was present on site to support the study staff. Any study site representative involved in the study has to be trained by a monitor. After training the practice of the trainees are regularly followed by a monitor in order to minimize drifts over time. Practices are monitored on site on a monthly basis. Practice of each study site member is followed at minimum once per year.

The quality control process includes a validation plan, tracking the missing data, the out of ranges or any warning waiting for predefined consistency check. Each month the data exported from the site and imported in the CON-STANCES database are sorted out from the database to perform quality controls. When discrepant data are encountered, the monitor identifies the origin of the discrepancy and the concerned data have to be corrected and reintegrated into the CONSTANCES database. For each category of data, the monitor identifies the source document (where the data has been recorded for the first time) and verifies the consistency between the site data and the CONSTANCES database extraction. Finally, we perform a permanent statistical monitoring of the inter-operator and inter-site variability.

As medical data extracted from the national databases are not always accurate, particular attention is paid to validation of the diagnoses extracted from the healthrelated administrative databases, which are routinely verified using a specific procedure. Potential cases are first identified from the available sources: self-reported diseases in the annual follow-up questionnaire, diagnoses extracted from the SNIIRAM database ("long-term diseases", hospital diagnoses). Participants having given a specific consent for being contacted or for contacting their doctor or hospital (97.4 % of the participants gave such a consent) are then contacted by telephone. A short questionnaire allows for confirming that the person really reported a disease and for collecting additional data (date of the occurrence of the disease for instance); the participant is asked to send medical documents allowing for collecting specific data and for diagnosis validation (pathology report, electrocardiogram...). When the subject cannot be reached or when he/she cannot provide the documents, the hospital or the general practitioner is contacted. Finally, the cases are adjudicated by specialized expert committees. Initially, we are particularly focusing on some major outcomes: cardiovascular events, cancers, and neurodegenerative diseases.

## Data management

CONSTANCES' data are centralized in a unique database stored in a highly secured environment. We describe here the main features of the data management process. The first step is sampling of the eligible people within the CNAV database (see below); after sampling, identification data (names, postal addresses, telephone numbers) are encrypted and kept by a thrusted third party, an independent organization in charge of sending the invitations to participate to CONSTANCES; thus only a study number is stored in the central CONSTANCES database. After the inclusion of the participants in the study medical centers, several data streams (where the participants are identified by their study number) coming from multiple sources feed regularly the database using different media: paper questionnaires are computerized; data from the study centers are sent to the CONSTANCES database through internet or by postal mail depending on their nature; data extracted from the administrative databases are encrypted and sent to CONSTANCES by internet by CNAMTS and CNAV; inclusion questionnaires are completed on paper, while for follow-up questionnaires participants can chose between paper or internet using a specific internet platform. Consent forms are stored by the thrusted third party. For the validation of the diagnoses, as it implies a direct contact with the participants and/or their doctor or hospital, the thrusted third party send the contact data (names, telephone, consent forms) to an external telephone platform.

The CONSTANCES database itself is divided into two parts. Raw data from the different sources are stored in a



working database where different controls and data cleaning are performed and the raw data are archived. Cleaned data are then transferred into the study database, which is used for research. Safety is ensured by various provisions (encryption of data, passwords, regular back-ups...). Encrypted data are transferred to external researchers for their studies by internet; data potentially allowing identification of the participants are impoverished (zip code instead of address, age group instead of date of birth, etc.).

The data management system of CONSTANCES was approved by CNIL, the national data protection authority.

## Periodicity of follow-up

The periodicity of follow-up varies according to the sources. A self-administered mail questionnaire is sent annually, thus allowing close follow-up, by collecting numerous data without asking subjects for too much work each year. At the same time, it will facilitate rapid response for setting up new studies and establish a sense of loyalty in the participants; too long a delay between two questionnaires is a factor that promotes dropping out [52]. Some data will be collected annually (health status and reported morbidity, life events and characteristics of place of residence, smoking, alcohol, etc.), while others will be collected at longer intervals, according to a planned calendar (health scales and questionnaires for a specific health area or specific risk factors). Because the national databases essentially record events continuously, the follow-up of the data they provide will be permanent. Finally, participants will also be asked to come to the HSC every 5 years for medical and laboratory examinations.

#### Control of selection effects

Selection effects are one of the major sources of bias in epidemiologic surveys. They can bias estimates of disease prevalence or incidence (or of prevalence of exposure to a risk factor) and of associations between exposures and diseases of interest. In longitudinal cohorts, selection effects may occur at inclusion and throughout follow-up because of cohort attrition.

The problem of biases linked to selection effects is very different depending on whether the objectives are analytic or descriptive [53]. In a cohort whose inclusion procedures are the same for all subjects (the case of CONSTANCES), in principle the exposure-disease relation does not differ between subjects who are included and those who are not [54–56]. Therefore, the selection procedures at inception for CONSTANCES participants should generate minimal bias in analytic studies, although the observed exposure effect relationships may be affected if the highest exposures are underrepresented, which often happens for factors

like alcohol or tobacco consumption. On the other hand, the problem of attrition during follow-up may cause substantial bias if the probability of continued follow-up is different in exposed and unexposed subjects or in those who do or do not become ill, as it is often the case [57].

For descriptive studies of the frequency of health problems and exposures, the parameters of interest must be estimated in a representative sample of the target population. In this regard, the potential concerns for CON-STANCES are mainly incomplete geographical coverage of the recruitment centers and factors associated with voluntary participation. We have verified that the structure of the population of the "départements" where the CON-STANCES HSCs are located is essentially identical to that for France as a whole for the principal demographic, social, and occupational characteristics; we should thus be able to generalize the CONSTANCES results to the French population (data not shown).

Using volunteer subjects inevitably produces selection effects, even in studies that use random drawing from an appropriate sampling base, as it is the case of CON-STANCES, as eligible individuals may refuse participation (become non-participants), a potential source of bias. To compensate, researchers usually attempt to collect a minimum data set for the non-participants (mainly age, sex, and social category), to facilitate subsequent adjustments for estimating the relevant parameters. This approach nonetheless has some limitations. First, it is not always possible to collect the adjustment data for non-participating subjects. Nor is it always clear whether these data are sufficient to control for potential bias, because we know, for example, that within the same socioeconomic category there are many important differences in terms of health, behavior, lifestyles, social networks, etc. [58, 59]. Finally, it is rarely possible to control completely for potential selection bias because it is rare to have the relevant data collected simultaneously for the participants and the nonparticipants.

To obtain a representative sample of the target population and to minimize the biases associated with selection effects at inclusion and during follow-up in CON-STANCES, we took the following steps. The sampling base at inclusion is composed of all persons aged 18–69 years and covered by CNAMTS in the catchment areas of the CONSTANCES HSCs. Sampling is done within the CNAV database which includes exhaustively all the persons in France affiliated to the CNAMTS. The random drawing is stratified according to unequal inclusion probabilities, based on data from participation in previous surveys involving invitations to HSCs [60]. We also drawn a "parallel cohort" from a random sample of 400,000 non-participants for whom we prospectively collect data from the same national databases than for the participants: social



and occupational characteristics (sex, age, work status, occupation, social category), through the CNAV database, health and health-care utilization from the SNIIRAM and the National Death Registry. Auxiliary data extracted from CNAV and SNIIRAM cover three years before inception for both the participants and the sample of non-participants. We are thus able to estimate the probabilities of participation in CONSTANCES associated with sociodemographic and health variables using logistic regression models, to compute weights for correcting unit nonresponse and to estimate adjusted prevalence of questionnaire variables. As in epidemiological surveys auxiliary health and social data are usually not available for nonrespondents, this approach has rarely been used to correct the prevalence estimates for nonresponse bias, with few exceptions which proved to effectively correct for nonresponse [61].

A major concern of long-term prospective cohorts is attrition, potentially inducing biases and affecting the power of the study [52]. We can assume that almost none of the people included in CONSTANCES will be permanently lost to follow-up, since the participants will be followed passively through the SNIIRAM, CNAV and National Death Registry files. There will nonetheless be attrition due to the failure to return the annual questionnaire. Coefficients of adjustment for attrition are calculated by a method similar to the one used to calculate the coefficient of adjustment for initial non-participation based on the data collected at inclusion for participants as well as the SNIIRAM and CNAV data.

#### Advancement

After a field pilot during a four to five-month period in seven centers, including about 3500 subjects [62], the recruitment started in late 2012. Currently (September 2015), more than 82,000 participants are included in the cohort. The participation rate to the annual follow-up questionnaire of subjects who were included in 2012, 2013 and 2014 was higher than 80 % each year.

The preliminary analysis of the available data showed that this sample is close to the general population of adults in France regarding the main socioeconomic variables (Table 3).

There was quite a diverse distribution of occupations and working conditions, lifestyle factors, and the prevalence rates of various diseases and symptoms were close to those from other available French surveys (data not shown).

We also verified that the use of auxiliary data from national databases on both respondents and non-respondents for correcting unit nonresponse and to estimate

Table 3 CONSTANCES cohort: main sociodemographic characteristics of the sample

	%
Age	
18–29	11.3
30–39	17.0
40–49	22.1
50–59	23.7
60+	25.8
Gender	
Men	46.1
Women	53.9
Education	
No diploma or lower than high school	27.4
High school	16.6
College	23.5
University	30.5
Missing	2.0
Marital status	
Single	23.7
Married, civil partnerships	60.1
Divorced, separated	10.9
Widower	2.4

Data available in July 2015 (n = 57,922)

adjusted prevalence of questionnaire variables was efficient. As shown in Table 4, reweighting techniques used in a previous work [61] proved to meaningfully improve the estimates of prevalence in the population of different conditions related to health and behaviors. When adjusting only for stratification variables (age, sex and socioeconomic status), changes were observed in the expected direction reflecting the classical underrepresentation of people with a poor health status (low self-rated health, alcohol abstinent which are often persons having a severe disease) or overweighed, and the over participation of exsmokers. We further adjusted on health data extracted from the SNIIRAM database for both participants and non-participants which were associated with the probability of participation in logistic regression models (disability, chronic diseases and hospital discharge diagnosis, number of visits to a doctor, expenses for ambulatory care). The changes observed with the first adjustments were markedly amplified, yielding more accurate estimates of the prevalences, showing that adjusting only on "classical" parameters (age, sex and socioeconomic status) as it is sometime done in health surveys, is not sufficient if not completely misleading, as it is the case for persons having a fasting plasma glucose >7 mmol: adjustment on the stratification variables resulted in a decrease of prevalence, reflecting the high participation of aged subjects, while adjustment on



Table 4 Crude and adjusted prevalence of selected reported conditions (percentage, 95 confidence intervals and percentage of change after adjustment)

	Crude prevalence	Adjusted on stratification variables (1)	Further adjustment on health variables (2)		
Low self-rated health	20.1 (18.0–22.2)	21.8 (19.3–24.2)	23.6 (20.6–26.6)		
		(+8.5 %)	(+17 %)		
Ex-smoker	28.6 (26.2–30.1)	26.0 (23.5–28.4)	25.2 (22.4–28.0)		
		(-10 %)	(-12 %)		
Alcohol abstinent	18.3 (16.3–20.3)	20.5 (18.0–22.9)	21.3 (18.3–24.2)		
		(+4 %)	(+16 %)		
Obesity	10.1 (8.5–11.6)	10.8 (9.0–12.7)	12.3 (9.8–14.7)		
		(+7 %)	(+21 %)		
Fasting plasma glucose >7 mmol	2.2 (1.5–3.0)	2.1 (1.3–2.6)	3.5 (2.0–5.0)		
		(-5 %)	(+59 %)		

<sup>1-</sup>Age, sex and socioeconomic status

diagnosed diabetes led on the contrary to a strong increase of prevalence reflecting the low participation of persons suffering from this condition.

#### **Research in CONSTANCES**

Every group in France or in other countries, public or private, is entitled to apply to develop a nested project within CONSTANCES and to access to its database. Projects are evaluated by the CONSTANCES Scientific Committee on feasibility and scientific quality criteria. A Charter describes the rules that have been established for using the CONSTANCES infrastructure, regarding legal aspects, data confidentiality and security, ethics, access to the database in the case where only available data are required or when the collection of supplementary data directly from the cohort participants is needed, as well as sharing of these supplementary data, access to the biological and genetic material, responsibilities of the CON-STANCES infrastructure and of external dissemination of data and results, publications and authorship, acknowledgments, follow-up of the project and funding. The material needed for applying can be downloaded from the CONSTANCES website (http://www.con stances.fr/index\_EN.php#propose).

A first call for proposals was launched in 2014 among a restricted set of French investigators who collaborated in the preparation of the protocol of CONSTANCES. More than 40 projects covering a wide range of topics were proposed and approved by the Scientific Committee; the list of accepted projects is available at: http://www.constances.fr/espace-scientifique/projets-valides.php. In May 2015, the public call for ancillary projects proposals was

launched; it is planned that the Scientific Committee will examine the applications twice a year.

#### Discussion

Considering its large size, the extensive coverage of the French adult population, the wealth of data collected from different sources, and its openness to the scientific community, the CONSTANCES cohort should constitute a powerful tool for public health information and epidemiologic research in many different fields.

CONSTANCES has several strengths. It was designed both to help answer research questions in diverse areas and to provide public health information needed by the health authorities. To facilitate the latter aim, we devised a specific sampling scheme including a non-participants cohort and developed complex statistical procedures in order to take into account selection effects at inception as well as during the follow-up of the cohort. Once completed CONSTANCES will be a large cohort, including persons living and working in diverse settings, from large cities to small villages in different regions of France, with a broad range of socioeconomic status and trades. Numerous data are collected at inception, including an extensive medical, physiological and biological examination, and a large biobank will be set up. The follow-up is extensive, relying both on active participation of the volunteers through annual questionnaires and regular visits to the HSCs, and on passive methods through the regular linkage to health and socioeconomic national exhaustive databases. Of particular importance is the high frequency of measurements from many different sources, allowing for analyses of life course trajectories of health in relation to personal, social,

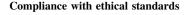


<sup>2—</sup>Disability, chronic diseases and hospital discharge diagnosis, number of visits to a doctor, expenses for ambulatory care

occupational factors and major life events. Specific efforts were put into the quality of data collection and the validation of main outcomes in order to provide a highly phenotyped cohort. A unique feature of CONSTANCES is also to include a comprehensive set of cognitive and physical tests starting as young as 45 years, which is earlier in the life course than most available studies on ageing.

The CONSTANCES has also some limitations. Due to the voluntary participation of cohort members, there will probably be an underrepresentation of hard-to-reach subjects, such as heavy drinkers or socially excluded persons. Comparisons between participants and non-participants at inclusion and during the follow-up through the "non-participants cohort" allow assessment of potential biases due to selection effects, but lack of sufficient numbers in some categories might be a problem. Even more importantly, despite its large size CONSTANCES will not offer sufficient power to study rare outcomes or exposures. Simulations under several hypotheses regarding the prevalence of exposure and expected relative risk and duration of followup since inception, showed that in most of the situations where the relative risk is below 2, especially when interactions have to be taken into account, power will be satisfactory after at least 5 years of follow-up for situations where the annual incidence of the outcome is over 10/100,000 and the prevalence of exposure over 10 % (data not shown). This limit is common to all longitudinal cohorts, which is why CONSTANCES participates in the Biobanking and Biomolecular Resources Research Infrastructure-Large Prospective Cohorts (BBMRI-LPC) consortium for networking of prospective studies in Europe [63].

**Acknowledgments** The CONSTANCES cohort is supported by the Caisse Nationale d'Assurance Maladie des travailleurs salariés-CNAMTS, and was funded in its pilot phase by the "Direction générale de la santé" of the Ministry of Health (CPO 2007-2009), and by the Institut de Recherche en Santé Publique-Institut Thématique Santé Publique, and the following sponsors: Ministère de la santé et des sports, Ministère délégué à la recherche, Institut national de la santé et de la recherche médicale, Institut national du cancer et Caisse nationale de solidarité pour l'autonomie (AMC10003LSA). CON-STANCES is accredited as a "National Infrastructure for Biology and health" by the governmental Investissements d'avenir program and was funded by the Agence nationale de la recherche (ANR-11-INBS-0002 Grant). CONSTANCES is conducted in partnership with the National Health Insurance Fund administered by CNAMTS, and with the National Retirement Insurance Fund administered by the Caisse nationale d'assurance vieillesse—CNAV. Quality control procedures are taken in charge by ClinSearch for the data collected in the HSCs, and by Asqualab and EuroCell for the biological data. We also gratefully acknowledge the major contribution to the protocol of numerous colleagues, in France and abroad, who helped in the general design of the cohort, and of the participating HSCs. The authors express also their thanks to Dominique Polton from the CNAMTS for her help, and to Christophe Albert and Joël Brulard for the drawing of eligible persons and the access to the CNAV database.



All confidentiality, safety and security procedures were approved by the French legal authorities. According to the French regulations, the CONSTANCES Cohort project has obtained the authorization of the National Data Protection Authority (Commission nationale de l'informatique et des libertés-CNIL). CNIL verified that before inclusion, clear information is provided to the eligible subjects (presentation of CONSTANCES, type of data to be collected, ability to refuse to participate, informed consent, etc.). Concrete procedures for setting up the two cohorts (participants and non-participants) ensure the confidentiality of the data at every point in its circulation as well as the anonymity of the cohort of non-participants. In addition, CONSTANCES was approved by the National Council for Statistical Information (Conseil national de l'information statistique—CNIS), the National Medical Council (Conseil national de l'Ordre des médecins—CNOM), the Institutional Review Board of the National Institute for Medical Research-INSERM and our local Committee for Persons Protection (Comité de protection des personnes).

**Conflict of interest** The authors declare that they have no conflict of interest.

**Open Access** This article is distributed under the terms of the Creative Commons Attribution 4.0 International License (http://creativecommons.org/licenses/by/4.0/), which permits unrestricted use, distribution, and reproduction in any medium, provided you give appropriate credit to the original author(s) and the source, provide a link to the Creative Commons license, and indicate if changes were made.

#### References

- 1. Burton PR, et al. Size matters: Just how big is BIG? Quantifying realistic sample size requirements for human genome epidemiology. Int J Epidemiol. 2009;38:263–73.
- 2. Collins FS. The case for a US prospective cohort study of genes and environment. Nature. 2004;429:475–7.
- 3. Newton-Cheh C, et al. Eight blood pressure loci identified by genomewide association study of 34,433 people of European ancestry. Nat Genet. 2009;41:666–76.
- Oppenheimer GM. Becoming the Framingham study. Am J Public Health. 2005;95:602–10.
- Egan KM, Stampfe MJ, Hunter D, Hankinson S, Rosner BA, Holmes M, Willett WC, Colditz GA. Active and passive smoking in breast cancer: prospective results from the Nurses' Health Study. Epidemiology. 2002;13:138–45.
- Darling GM, Johns JA, McCloud PI, Davis SR. Estrogen and progestin compared with simvastatin for hypercholesterolemia in postmenopausal women. N Engl J Med. 1998;338:64.
- Collins R, UK Biobank Steering Committee. UK Biobank: protocol for a large-scale prospective epidemiological resource. Manchester: UK Biobank Coordinating Centre; 2007.
- Chen Z, Lee L, Chen J, Collins R, Wu F, Guo Y, Linksted P, Peto R. Cohort profile: the Kadoorie study of chronic disease in China (KSCDC). Int J Epidemiol. 2005;34:1243–9.
- Naess O, et al. Cohort profile: cohort of Norway (CONOR). Int J Epidemiol. 2008;37(3):481–5.
- 10. Riboli E, Hunt KJ, Slimani N, Ferrari P, Norat T, Fahey M, Charrondière UR, Hémon B, Casagrande C, Vignat J, Overvad K, Tjønneland A, Clavel-Chapelon F, Thiébaut A, Wahrendorf J, Boeing H, Trichopoulos D, Trichopoulou A, Vineis P, Palli D, Bueno-De-Mesquita HB, Peeters PH, Lund E, Engeset D, González CA, Barricarte A, Berglund G, Hallmans G, Day NE, Key



- TJ, Kaaks R, Saracci R. European prospective investigation into cancer and nutrition (EPIC): study populations and data collection. Public Health Nutr. 2002;5:1113–24.
- Stolk RP, Rosmalen JG, Postma DS, de Boer RA, Navis G, Slaets JP, Ormel J, Wolffenbuttel BH. Universal risk factors for multifactorial diseases: lifeLines: a three-generation populationbased study. Eur J Epidemiol. 2008;23(1):67–74.
- German National Cohort (GNC) Consortium. The German National Cohort: aims, study design and organization. Eur J Epidemiol. 2014;29:371–82.
- 13. lifegene.ki.se. Accessed 31 July 2015.
- 14. http://cartagene.qc.ca/en. Accessed 31 July 2015.
- 15. GAZEL. http://www.gazel.inserm.fr.
- Goldberg M, Leclerc A, Bonenfant S, Chastang JF, Schmaus A, Kaniewski N, Zins M. Cohort profile: the GAZEL cohort study. Int J Epidemiol. 2007;36:32–9.
- Zins M, Leclerc A, Goldberg M. The French GAZEL cohort study: 20 years of epidemiologic research. Adv Life Course Res. 2009;14:135–46.
- Siemiatycki J, et al. Listing occupational carcinogens. Environ Health Perspect. 2004;112(15):1447–59.
- Kilbom S, Armstrong T, Buckle P, Fine L, Hagberg M, Haring-Sweeney M, Martin B, Punnett L, Silverstein B, Sjøgaard G, Theorell T, Viikari-Juntura E. Musculoskeletal disorders: workrelated risk factors and prevention. Int J Occup Environ Health. 1996;2(3):239–46.
- Roche N, Dalmay F, Perez T, Kuntz C, Vergnenègre A, Neukirch F, Giordanella JP, Huchon G. Impact of chronic airflow obstruction in a working population. Eur Respir J. 2008;31:1227–33.
- Brayne C. The elephant in the room—healthy brains in later life, epidemiology and public health. Nat Rev Neurosci. 2007;8(3): 233–9
- 22. Kivimaki M, Nyberg ST, Batty GD, Fransson EI, Heikkilä K, Alfredsson L, Bjorner JB, Borritz M, Burr H, Casini A, Clays E, De Bacquer D, Dragano N, Ferrie JE, Geuskens GA, Goldberg M, Hamer M, Hooftman WE, Houtman IL, Joensuu M, Jokela M, Kittel F, Knutsson A, Koskenvuo M, Koskinen A, Kouvonen A, Kumari M, Madsen IEH, Marmot MG, Nielsen ML, Nordin M, Oksanen T, Pentti J, Rugulies R, Salo P, Siegrist J, Singh-Manoux A, Suominen SB, Väänänen A, Vahtera J, Virtanen M, Westerholm PJM, Westerlund H, Zins M, Steptoe A, Theorell T, for the IPD-Work Consortium. Job strain as a risk factor for future coronary heart disease: collaborative analysis of 2358 events in 197,473 men and women. Lancet. 2012;. doi:10.1016/S0140-6736(12)60994-5.
- Niedhammer I, Goldberg M, Leclerc A, Bugel I, David S. Psychosocial factors at work and subsequent depressive symptoms in the GAZEL cohort. Scand J Work Environ Health. 1998;24: 197–205.
- 24. Schuring M, Robroek SJ, Lingsma HF, Burdorf A. Educational differences in trajectories of self-rated health before, during, and after entering or leaving paid employment in the European workforce. Scand J Work Environ Health. 2015;. doi:10.5271/ sjweh.3514.
- Marmot M, et al. Closing the gap in a generation: health equity through action on the social determinants of health. Lancet. 2008;372:1661–9.
- 26. Dartigues JF, Alpérovitch A. Épidémiologie et vieillissement. In: Valleron AJ, editor. Épidémiologie: conditions de son développement, et rôle des mathématiques. Rapport sur la Science et la Technologie n° 23, Comité RST de l'Académie des sciences. Éditions EDP Sciences, 2006.
- 27. Christensen K, Doblhammer G, Rau R, Vaupel JW. Ageing populations: the challenges ahead. Lancet. 2009;374:1196–208.
- Gill TM, Gahbauer EA, Han L, Allore HG. Trajectories of disability in the last year of life. N Engl J Med. 2010;362:1173–80.

- Jagger C, Gillies C, Moscone F, Cambois E, Van Oyen H, Nusselder W, Robine JM, EHLEIS team. Inequalities in healthy life years in the 25 countries of the European Union in 2005: a crossnational meta-regression analysis. Lancet. 2008;372:2124–31.
- 30. CepiDC. http://www.cepidc.vesinet.inserm.fr/.
- Remontet L, Buemi A, Velten M, Jougla E, Estève J. Évolution de l'incidence et de la mortalité par cancer en France de 1978 à 2000. InVS: Saint Maurice; 2002.
- ARME. Incidence et prévalence de différentes maladies. Bordeaux: ARME Pharmacovigilance; 2007.
- 33. CNAV. http://www.cnav.fr/.
- 34. Le Lenormand F. Système d'information de l'assurance maladie, le SNIIRAM et les échantillons de bénéficiaires. Courrier des statistiques. 2005;33:113–4.
- http://www.constances.fr/medias/base-documentaire/2015/14313
  38816-inclusion-data.pdf. Accessed 31 July 2015.
- http://www.constances.fr/medias/base-documentaire/2015/14313
  38760-follow-up-data.pdf. Accessed 31 July 2015.
- 37. Févotte J, Dananché B, Delabre L, Ducamp S, Garras L, Houot M, Luce D, Orlowski E, Pilorget C, Lacourt A, Brochard P, Goldberg M, Imbernon E. MATGENE: a program to develop jobexposure matrices in the general population in France. Ann Occup Hyg. 2011;55:865–78.
- 38. Finch CE. The neurobiology of middle-age has arrived. Neurobiol Aging. 2009;30:515–20.
- Lawton MP, Brody EM. Assessment of older people: self-maintaining and instrumental activities of daily living. Gerontologist. 1969;9:179–86.
- Folstein M, Anthony JC, Parhad I, Duffy B, Gruenberg EM. The meaning of cognitive impairment in the elderly. J Am Geriatr Soc. 1985;33:228–35.
- 41. Boll TJ, Reitan RM. Effect of age on performance of the Trail Making Test. Percept Mot Skills. 1973;36:691–4.
- Miner T, Ferraro FR. The role of speed of processing, inhibitory mechanisms, and presentation order in trail-making test performance. Brain Cogn. 1998;38:246–53.
- 43. Wechsler D. Manual for the Wechsler Adulte Intelligence Scale—revised. New-York: Psychological Corporation; 1981.
- Mitrushina MN, Boone KB, D'Elia LF. Handbook of normative data for neuropsychological assessment. New York: Oxford University Press; 1999.
- Borkowski JG, Benton AL, Spreen O. Word fluency and brain damage. Neuropsychologica. 1967;5:135–40.
- Cardebat D, Doyon B, Puel M, Goulet P, Joanette Y. Formal and semantic lexical evocation in normal subjects. Performance and dynamics of production as a function of sex, age and educational level. Acta Neurol Belg. 1990;90:207–17.
- 47. Grober E, Buschke H, Crystal H, Bang S, Dresner R. Screening for dementia by memory testing. Neurology. 1988;38:900–3.
- 48. Van der Linden M, Coyette F, Poitrenaud J, Kalafat M, Calicis F, Wyns C, Adam S et les membres du GREMEM. L'épreuve de rappel libre/rappel indicé à 16 items (RL/RI-16). L'évaluation des troubles de la mémoire. Van der Linden M et les membres du GREMEM, editors. Solal Éditeur, Marseille, 2004.
- Shkuratova N, Morris ME, Huxham F. Effects of age on balance control during walking. Arch Phys Med Rehabil. 2004;85:582–8.
- Horak FB, Shupert CL, Mirka A. Components of postural dyscontrol in the elderly: a review. Neurobiol Aging. 1989;10: 727–38.
- Giampaoli S, Ferrucci L, Cecchi F, LoNoce C, Poce A, Dima F, Santaquilani A, Vescio MF, Menotti A. Hand-grip strength predicts incident disability in non-disabled older men. Age Ageing. 1999;28:283–8.
- Goldberg M, Luce D. Les effets de sélection dans les cohortes épidémiologiques. Nature, causes et conséquences. Rev Epidemiol Santé Publique. 2001;49:477–92.



53. Groves RM. Nonresponse rates and nonresponse bias in household surveys. Public Opin Q. 2006;70:646–75.

- 54. Criqui MH. Response bias and risk ratios in epidemiologic studies. Am J Epidemiol. 1979;109:394–9.
- Austin MA, Criqui MH, Barrett-Connor E, Holdbrook MJ. The effect of response bias on the odds-ratio. Am J Epidemiol. 1981; 1981(114):137–43.
- 56. Groves RM, Peytcheva E. The impact of nonresponse rates on nonresponse bias. Public Opin Q. 2008;72:167–89.
- Goldberg M, Chastang JF, Zins M, Niedhammer I, Leclerc A. Health problems were the strongest predictors of attrition during follow up of the GAZEL cohort. J Clin Epidemiol. 2006;59:1213–21.
- 58. Goldberg M, Chastang JF, Leclerc A, Zins M, Bonenfant S, Bugel I, Kaniewski N, Schmaus A, Niedhammer I, Piciotti M, Chevalier A, Godard C, Imbernon E. Socioeconomic, demographic, occupational and health factors associated with participation in a long-term epidemiologic survey. A prospective study of the French GAZEL cohort and its target population. Am J Epidemiol. 2001;154:373–84.

- 59. Vercambre MN, Gilbert F. Respondents in an epidemiologic survey had fewer psychotropic prescriptions than nonrespondents: an insight into health-related selection bias using routine health insurance data. J Clin Epidemiol. 2012;65:1181–9.
- 60. Institut de veille sanitaire. Estimation des taux de prévalence des anticorps anti-VHC et des marqueurs du virus de l'hépatite B chez les assurés sociaux du régime général de France métropolitaine, 2003–2004. Analyse descriptive. Saint Maurice: Institut de veille sanitaire; 2005.
- 61. Santin G, Geoffroy B, Bénézet L, Delézire P, Chatelot J, Sitta R, Bouyer J, Gueguen A. SNIIRAM Cohorts Group. In an occupational health surveillance study, auxiliary data from administrative health and occupational databases effectively corrected for nonresponse. J Clin Epidemiol. 2014;67(6):722–30.
- 62. Zins M, Berkman LF, Goldberg M, The CONSTANCES team. The CONSTANCES cohort, an epidemiological research infrastructure. Methods and results of the pilot phase. Epidemiol Biostat Public Health. 2013;10:e8921-1. doi:10.2427/8921.
- 63. http://www.bbmri-lpc.org/.

